

# Prospectus

# Franklin Templeton Global Funds Plc

An investment company with variable capital incorporated with limited liability in Ireland with registered number 278601 and established as an umbrella fund with segregated liability between sub-funds.

21 February 2023

The Directors of the Company whose names appear on page vii accept responsibility for the information contained in this document. To the best of the knowledge and belief of the Directors (who have taken all reasonable care to ensure that such is the case) the information contained in this document is in accordance with the facts and does not omit anything likely to affect the import of such information.

A list of the Funds that are the subject of this Prospectus is set out in a Supplemental Prospectus, and details regarding each such Fund are set out in the relevant Supplement.

THIS DOCUMENT CONTAINS IMPORTANT INFORMATION ABOUT THE COMPANY AND THE FUNDS AND SHOULD BE READ CAREFULLY BEFORE INVESTING. IF YOU HAVE ANY QUESTIONS ABOUT THE CONTENTS OF THIS PROSPECTUS YOU SHOULD CONSULT YOUR BROKER, INTERMEDIARY, BANK MANAGER, LEGAL ADVISER, ACCOUNTANT OR OTHER FINANCIAL ADVISER.

Certain terms used in this Prospectus are defined under the "Definitions" section herein.

#### **CENTRAL BANK AUTHORISATION**

The Company has been authorised by the Central Bank as a UCITS within the meaning of the UCITS Regulations. The authorisation of the Company is not an endorsement or guarantee of the Company by the Central Bank nor is the Central Bank responsible for the contents of this Prospectus. Authorisation of the Company by the Central Bank does not constitute a warranty by the Central Bank as to the performance of the Company and the Central Bank shall not be liable for the performance or default of the Company.

#### **INVESTMENT RISKS**

There can be no assurance that the Funds will achieve their investment objectives. It should be noted that the value of Shares may go down as well as up. Investing in a Fund involves investment risks, including possible loss of the amount invested. The capital return and income of a Fund are based on the capital appreciation and income on its investments, less expenses incurred. Therefore, the Funds' returns may be expected to fluctuate in response to changes in such capital appreciation or income. An investment in the Funds should not constitute a substantial proportion of an investment portfolio and may not be appropriate for all investors. In view of the facts that a commission of up to 5% of the subscription monies may be payable on subscriptions for the A Share Class (excepting the Grandfathered Share Classes) and D Share Class, and of up to 2.5% of the subscription monies on subscriptions for E Share Classes, that a contingent deferred sales charge may be payable on redemptions of B Share Classes, C Share Classes and T Share Classes, and that a dilution adjustment may be applied to all Share Classes of all Funds (other than the Money Market Funds), an investment in such Shares should be regarded as a medium- to long-term investment. It should also be noted that the Distributing Plus (e) and Distributing Plus (u) Share Classes, which are offered by certain Funds, may charge certain fees and expenses to capital rather than income, and there is an increased risk that investors in these Share Classes may not receive back the full amount invested when redeeming their holding. It should also be noted that the Distributing Plus Share Classes, which are offered by certain Funds, may distribute dividends out of capital, and there is an increased risk that capital will be eroded and the distribution will be achieved by forgoing the potential for future capital growth of the investment of the Shareholders of these Share Classes. The value of future returns in such Share Classes may also be diminished. This cycle may continue until all capital is depleted. Investors' attention is drawn to the specific risk factors set out under the "Risk Factors" section herein.

#### **SELLING RESTRICTIONS**

**GENERAL**: The distribution of this Prospectus and the offering or purchase of the Shares may be restricted in certain jurisdictions. No persons receiving a copy of this Prospectus or the accompanying application form in any such jurisdiction may treat this Prospectus or such application form as constituting an invitation to them to subscribe for Shares, nor should they in any event use such application form, unless in the relevant jurisdiction such an invitation could lawfully be made to them and such application form could lawfully be used without compliance with any registration or other legal requirements. Accordingly, this Prospectus does not constitute an offer or solicitation by anyone in any jurisdiction in which such offer or solicitation is not lawful or in which the person making such offer or solicitation is not qualified to do so or to anyone to whom it is unlawful to make such offer or solicitation. It is the responsibility of any persons in possession of this Prospectus and any persons wishing to apply for Shares pursuant to this Prospectus to inform themselves of, and to observe, all applicable laws and regulations of any relevant jurisdiction. Prospective applicants for Shares should inform themselves as to the legal requirements of so applying and any applicable exchange control regulations and taxes in the countries of their respective citizenship, residence,

incorporation or domicile. The following paragraphs describe restrictions on offers and sales of the Shares in particular jurisdictions; however, the jurisdictions mentioned are not exhaustive, and offers and sales of Shares in other jurisdictions may be prohibited or restricted.

#### THE UNITED STATES OF AMERICA:

THE SHARES HAVE NOT BEEN REGISTERED UNDER THE US SECURITIES ACT OF 1933 (THE "1933 ACT"), AND THE COMPANY HAS NOT BEEN REGISTERED UNDER THE US INVESTMENT COMPANY ACT OF 1940 (THE "1940 ACT"). THE SHARES MAY NOT BE OFFERED, SOLD, TRANSFERRED OR DELIVERED DIRECTLY OR INDIRECTLY, IN THE UNITED STATES, ITS TERRITORIES OR POSSESSIONS OR TO US PERSONS. THE SHARES MAY ONLY BE OFFERED AND SOLD TO NON-UNITED STATES PERSONS.

#### **NOTICE TO RESIDENTS OF ARGENTINA:**

THE SHARES OF THE FUNDS OFFERED HEREIN HAVE NOT BEEN SUBMITTED TO THE COMISIÓN NACIONAL DE VALORES ("CNV") FOR APPROVAL. ACCORDINGLY, THE SHARES MAY NOT BE OFFERED OR SOLD TO THE PUBLIC IN ARGENTINA. THIS PROSPECTUS (AND ANY INFORMATION CONTAINED HEREIN) MAY NOT BE USED OR SUPPLIED TO THE PUBLIC IN CONNECTION WITH ANY PUBLIC OFFER OR SALE OF SHARES IN ARGENTINA.

#### NOTICE TO RESIDENTS OF AUSTRALIA:

THIS PROSPECTUS IS NOT A PROSPECTUS OR PRODUCT DISCLOSURE STATEMENT UNDER THE CORPORATIONS ACT 2001 (CTH) (CORPORATIONS ACT) AND DOES NOT CONSTITUTE A RECOMMENDATION TO ACQUIRE, AN INVITATION TO APPLY FOR, AN OFFER TO APPLY FOR OR BUY, AN OFFER TO ARRANGE THE ISSUE OR SALE OF, OR AN OFFER FOR ISSUE OR SALE OF, ANY SECURITIES IN AUSTRALIA, EXCEPT AS SET OUT BELOW. THE FUND HAS NOT AUTHORISED NOR TAKEN ANY ACTION TO PREPARE OR LODGE WITH THE AUSTRALIAN SECURITIES & INVESTMENTS COMMISSION AN AUSTRALIAN LAW COMPLIANT PROSPECTUS OR PRODUCT DISCLOSURE STATEMENT. ACCORDINGLY, THIS PROSPECTUS MAY NOT BE ISSUED OR DISTRIBUTED IN AUSTRALIA AND THE SHARES IN THE FUND MAY NOT BE OFFERED, ISSUED, SOLD OR DISTRIBUTED IN AUSTRALIA BY ANY PERSON UNDER THIS PROSPECTUS OTHER THAN BY WAY OF OR PURSUANT TO AN OFFER OR INVITATION THAT DOES NOT NEED DISCLOSURE TO INVESTORS UNDER PART 6D.2 OR PART 7.9 OF THE CORPORATIONS ACT, WHETHER BY REASON OF THE INVESTOR BEING A 'WHOLESALE CLIENT' (AS DEFINED IN SECTION 761G OF THE CORPORATIONS ACT AND APPLICABLE REGULATIONS) OR OTHERWISE. THIS PROSPECTUS DOES NOT CONSTITUTE OR INVOLVE A RECOMMENDATION TO ACQUIRE, AN OFFER OR INVITATION FOR ISSUE OR SALE, AN OFFER OR INVITATION TO ARRANGE THE ISSUE OR SALE, OR AN ISSUE OR SALE, OF SHARES TO A 'RETAIL CLIENT' (AS DEFINED IN SECTION 761G OF THE CORPORATIONS ACT AND APPLICABLE REGULATIONS) IN AUSTRALIA.

#### NOTICE TO RESIDENTS OF THE BAHAMAS:

SHARES SHALL NOT BE OFFERED OR SOLD INTO THE BAHAMAS EXCEPT IN CIRCUMSTANCES THAT DO NOT CONSTITUTE AN OFFER TO THE PUBLIC. SHARES MAY NOT BE OFFERED OR SOLD OR OTHERWISE DISPOSED OF IN ANY WAY TO PERSONS DEEMED BY THE CENTRAL BANK OF THE BAHAMAS (THE "BANK") AS RESIDENT FOR EXCHANGE CONTROL PURPOSES WITHOUT THE PRIOR WRITTEN PERMISSION OF THE BANK.

#### **NOTICE TO RESIDENTS OF BERMUDA:**

SHARES MAY BE OFFERED OR SOLD IN BERMUDA ONLY IN COMPLIANCE WITH THE PROVISIONS OF THE INVESTMENT BUSINESS ACT OF 2003 OF BERMUDA WHICH REGULATES THE SALE OF SECURITIES IN BERMUDA. ADDITIONALLY, NON-BERMUDIAN PERSONS (INCLUDING COMPANIES) MAY NOT CARRY ON OR ENGAGE IN ANY TRADE OR BUSINESS IN BERMUDA UNLESS SUCH PERSONS ARE PERMITTED TO DO SO UNDER APPLICABLE BERMUDA LEGISLATION.

#### **NOTICE TO RESIDENTS OF BRAZIL:**

THE SHARES OFFERED HEREIN MAY NOT BE OFFERED OR SOLD TO THE PUBLIC IN BRAZIL. ACCORDINGLY, THIS OFFERING OF SHARES HAS NOT BEEN SUBMITTED TO THE COMISSAO DE VALORES MOBILIÁRIOS ("CVM") FOR APPROVAL. DOCUMENTS RELATING TO SUCH OFFERING, AS WELL AS THE INFORMATION CONTAINED HEREIN AND THEREIN MAY NOT BE SUPPLIED TO THE PUBLIC, AS A PUBLIC OFFERING TO THE PUBLIC OR BE USED IN CONNECTION WITH ANY OFFER FOR SUBSCRIPTION OR SALE TO THE PUBLIC IN BRAZIL.

#### NOTICE TO RESIDENTS OF BRUNEI:

THIS PROSPECTUS RELATES TO A FOREIGN COLLECTIVE INVESTMENT SCHEME WHICH IS NOT SUBJECT TO ANY FORM OF DOMESTIC REGULATION BY THE AUTORITI MONETARY BRUNEI DARUSSALAM (THE "AUTHORITY"). THE AUTHORITY IS NOT RESPONSIBLE FOR REVIEWING OR VERIFYING ANY PROSPECTUS OR OTHER DOCUMENTS IN CONNECTION WITH THIS COLLECTIVE INVESTMENT SCHEME. THE AUTHORITY HAS NOT APPROVED THIS PROSPECTUS OR ANY OTHER ASSOCIATED DOCUMENTS NOR TAKEN ANY STEPS TO VERIFY THE INFORMATION SET OUT IN THIS PROSPECTUS AND IS NOT RESPONSIBLE FOR IT.

THE SHARES TO WHICH THIS PROSPECTUS RELATES MAY BE SUBJECT TO RESTRICTIONS ON THEIR RESALE. PROSPECTIVE PURCHASERS SHOULD CONDUCT THEIR OWN DUE DILIGENCE ON THE SHARES.

IF YOU DO NOT UNDERSTAND THE CONTENTS OF THIS PROSPECTUS YOU SHOULD CONSULT A LICENSED FINANCIAL ADVISER.

#### **NOTICE TO RESIDENTS OF CANADA:**

THE COMPANY IS NOT REGISTERED IN ANY PROVINCIAL OR TERRITORIAL JURISDICTION IN CANADA AND SHARES OF THE COMPANY HAVE NOT BEEN QUALIFIED FOR SALE IN ANY CANADIAN JURISDICTION UNDER APPLICABLE SECURITIES LAWS. THE SHARES MADE AVAILABLE UNDER THIS OFFER MAY NOT BE DIRECTLY OR INDIRECTLY OFFERED OR SOLD IN ANY PROVINCIAL OR TERRITORIAL JURISDICTION IN CANADA OR TO OR FOR THE BENEFIT OF RESIDENTS THEREOF, UNLESS SUCH CANADIAN RESIDENT IS, AND WILL REMAIN AT ALL TIMES DURING THEIR INVESTMENT, A "PERMITTED CLIENT" AS THAT TERM IS DEFINED IN CANADIAN SECURITIES LEGISLATION. PROSPECTIVE INVESTORS MAY BE REQUIRED TO DECLARE THAT THEY ARE NOT A CANADIAN RESIDENT AND ARE NOT APPLYING FOR SHARES ON BEHALF OF ANY CANADIAN RESIDENTS. IF AN INVESTOR BECOMES A CANADIAN RESIDENT AFTER PURCHASING SHARES OF THE COMPANY, THE INVESTOR WILL NOT BE ABLE TO PURCHASE ANY ADDITIONAL SHARES OF THE COMPANY.

#### NOTICE TO RESIDENTS OF CHILE:

THE SECURITIES OFFERED IN THIS PROSPECTUS ARE FOREIGN. SO THE RIGHTS AND OBLIGATIONS OF INVESTORS ARE SUBJECT TO THE LEGAL FRAMEWORK OF THE OF THE ISSUER'S COUNTRY OF ORIGIN, IRELAND, AND, THEREFORE, INVESTORS MUST INFORM THEMSELVES OF THE WAY AND MEANS THROUGH WHICH THEY CAN EXERCISE THEIR RIGHTS. LIKEWISE, GIVEN THE SECURITIES ARE FOREIGN, THE SUPERVISION BY THE COMISIÓN PARA EL MERCADO FINANCIERO OF CHILE ("CMF") WILL FOCUS **EXCLUSIVELY ON THE ADEQUATE PERFORMANCE OF THE INFORMATION DUTIES SET FORTH BY NORMA** DE CARÁCTER GENERAL 352 ("NCG 352") OF THE CMF AND, THEREFORE, THE SUPERVISION OF BOTH THE SECURITIES AND THEIR ISSUER WILL BE MAINLY EXERCISED BY THE FOREIGN REGULATOR, THE CENTRAL BANK OF IRELAND. THE PUBLIC INFORMATION THAT WILL BE PROVIDED FOR THE SECURITIES WILL BE EXCLUSIVELY THAT WHICH IS REQUIRED BY THE CENTRAL BANK OF IRELAND. THE ACCOUNTING PRINCIPLES AND AUDITING STANDARDS DIFFER FROM THE PRINCIPLES AND RULES APPLICABLE TO ISSUERS IN CHILE. ACCORDING TO SECTION 196 OF LAW NO. 18.045, FOREIGN ISSUERS, SECURITIES INTERMEDIARIES, FOREIGN SECURITIES DEPOSITORIES, AND ANY OTHER PERSON INVOLVED IN THE REGISTRATION, PLACEMENT, DEPOSIT, TRADING AND ANY OTHER AGREEMENTS RELATING TO FOREIGN SECURITIES OR SECURITIES DEPOSITARY CERTIFICATES (CDVS), WHICH ARE SUBJECT TO THE RULES SET FORTH UNDER TITLE XXIV OF SAID LAW AND THE REGULATIONS ENACTED BY THE CMF, THAT VIOLATE SUCH REGULATIONS, WILL BE HELD LIABLE PURSUANT TO LAW- DECREE NO. 3,538 OF 1980 AND LAW NO. 18.045. INVESTORS WILL BE ABLE TO OBTAIN MORE INFORMATION IN THE WEBSITE OF THE CMF.

#### NOTICE TO RESIDENTS OF COSTA RICA:

THIS IS AN INDIVIDUAL AND PRIVATE OFFER WHICH IS MADE IN COSTA RICA UPON RELIANCE ON AN EXEMPTION FROM REGISTRATION BEFORE THE GENERAL SUPERINTENDENCY OF SECURITIES ("SUGEVAL"), PURSUANT TO ARTICLE 6 OF THE REGULATIONS ON THE PUBLIC OFFERING OF SECURITIES ("REGLAMENTO SOBRE OFERTA PÚBLICA DE VALORES"). THIS INFORMATION IS CONFIDENTIAL, AND IS NOT TO BE REPRODUCED OR DISTRIBUTED TO THIRD PARTIES AS THIS IS NOT A PUBLIC OFFERING OF SECURITIES IN COSTA RICA. THE PRODUCT BEING OFFERED IS NOT INTENDED FOR THE COSTA RICAN PUBLIC OR MARKET AND NEITHER IS IT REGISTERED OR WILL BE REGISTERED BEFORE THE SUGEVAL, NOR CAN IT BE TRADED IN THE SECONDARY MARKET.

#### NOTICE TO RESIDENTS OF HONG KONG:

THIS PROSPECTUS HAS NOT BEEN REGISTERED BY THE REGISTRAR OF COMPANIES IN HONG KONG. THE FUNDS ARE COLLECTIVE INVESTMENT SCHEMES AS DEFINED IN THE SECURITIES AND FUTURES ORDINANCE (CHAPTER 571 OF THE LAWS OF HONG KONG) (THE "SFO"), HOWEVER ONLY CERTAIN FUNDS HAVE BEEN AUTHORISED BY THE SECURITIES AND FUTURES COMMISSION IN HONG KONG ("HKSFC") PURSUANT TO SECTION 104 OF THE SFO, FOR WHICH A SEPARATE HONG KONG OFFERING DOCUMENT HAS BEEN PREPARED. ACCORDINGLY, SHARES OF THE FUNDS THAT HAVE NOT BE SO AUTHORISED BY THE SFC MAY ONLY BE OFFERED OR SOLD IN HONG KONG TO PERSONS WHO ARE "PROFESSIONAL INVESTORS" AS DEFINED IN THE SFO (AND ANY RULES MADE UNDER THE SFO) OR IN OTHER CIRCUMSTANCES WHICH DO NOT OTHERWISE CONTRAVENE THE SFO.

IN ADDITION, THIS PROSPECTUS MAY ONLY BE DISTRIBUTED, CIRCULATED OR ISSUED TO PERSONS WHO ARE "PROFESSIONAL INVESTORS" UNDER THE SFO (AND ANY RULES MADE THEREUNDER) OR AS OTHERWISE PERMITTED UNDER THE HONG KONG LAWS.

#### NOTICE TO RESIDENTS OF INDIA:

THIS PROSPECTUS HAS NOT BEEN REGISTERED WITH THE SECURITIES AND EXCHANGE BOARD OF INDIA ("SEBI") AND MAY NOT BE DISTRIBUTED DIRECTLY OR INDIRECTLY IN INDIA OR TO INDIAN RESIDENTS AND PARTICIPATING SHARES ARE NOT BEING OFFERED AND MAY NOT BE SOLD DIRECTLY OR INDIRECTLY IN INDIA OR TO OR FOR THE ACCOUNT OF ANY RESIDENT OF INDIA.

#### **NOTICE TO RESIDENTS OF INDONESIA:**

THE OFFERING OF THE SHARES IS NOT REGISTERED UNDER THE INDONESIAN CAPITAL MARKETS LAW AND ITS IMPLEMENTING REGULATIONS, AND IS NOT INTENDED TO BECOME A PUBLIC OFFERING OF SHARES UNDER THE INDONESIAN CAPITAL MARKETS LAW AND REGULATIONS. THIS PROSPECTUS DOES NOT CONSTITUTE AN OFFER TO SELL NOR A SOLICITATION TO BUY SECURITIES IN INDONESIA.

#### **NOTICE TO RESIDENTS OF ISRAEL:**

THIS PROSPECTUS HAS NOT BEEN APPROVED BY THE ISRAEL SECURITIES AUTHORITY AND WILL ONLY BE DISTRIBUTED TO ISRAELI RESIDENTS IN A MANNER THAT WILL NOT CONSTITUTE "AN OFFER TO THE PUBLIC" UNDER SECTIONS 15 AND 15A OF THE ISRAEL SECURITIES LAW, 5728-1968 ("THE SECURITIES LAW") OR SECTION 25 OF THE JOINT INVESTMENT TRUSTS LAW, 5754-1994 ("THE JOINT INVESTMENT TRUSTS LAW"). AS APPLICABLE.)

THIS PROSPECTUS MAY NOT BE REPRODUCED OR USED FOR ANY OTHER PURPOSE, NOR BE FURNISHED TO ANY OTHER PERSON OTHER THAN THOSE TO WHOM COPIES HAVE BEEN SENT. ANY OFFEREE WHO PURCHASES SHARES IS PURCHASING SUCH SHARES FOR ITS OWN BENEFIT AND ACCOUNT AND NOT WITH THE AIM OR INTENTION OF DISTRIBUTING OR OFFERING SUCH SHARES TO OTHER PARTIES (OTHER THAN, IN THE CASE OF AN OFFEREE WHICH IS A SOPHISTICATED INVESTOR BY VIRTUE OF IT BEING A BANKING CORPORATION, PORTFOLIO MANAGER OR MEMBER OF THE TEL-AVIV STOCK EXCHANGE, AS DEFINED IN THE ADDENDUM, WHERE SUCH OFFEREE IS PURCHASING SHARES FOR ANOTHER PARTY WHICH IS A SOPHISTICATED INVESTOR). NOTHING IN THIS PROSPECTUS SHOULD BE CONSIDERED INVESTMENT ADVICE OR INVESTMENT MARKETING AS DEFINED IN THE REGULATION OF INVESTMENT COUNSELLING, INVESTMENT MARKETING AND PORTFOLIO MANAGEMENT LAW, 5755-1995.

INVESTORS ARE ENCOURAGED TO SEEK COMPETENT INVESTMENT COUNSELLING FROM A LOCALLY LICENSED INVESTMENT COUNSEL PRIOR TO MAKING THE INVESTMENT. AS A PREREQUISITE TO THE RECEIPT OF A COPY OF THIS PROSPECTUS A RECIPIENT MAY BE REQUIRED BY THE FUNDS TO PROVIDE CONFIRMATION THAT IT IS A SOPHISTICATED INVESTOR PURCHASING SHARES FOR ITS OWN ACCOUNT OR, WHERE APPLICABLE, FOR OTHER SOPHISTICATED INVESTORS.

THIS PROSPECTUS DOES NOT CONSTITUTE AN OFFER TO SELL OR SOLICITATION OF AN OFFER TO BUY ANY SECURITIES OTHER THAN THE SHARES OFFERED HEREBY, NOR DOES IT CONSTITUTE AN OFFER TO SELL TO OR SOLICITATION OF AN OFFER TO BUY FROM ANY PERSON OR PERSONS IN ANY STATE OR OTHER JURISDICTION IN WHICH SUCH OFFER OR SOLICITATION WOULD BE UNLAWFUL, OR IN WHICH THE PERSON MAKING SUCH OFFER OR SOLICITATION IS NOT QUALIFIED TO DO SO, OR TO A PERSON OR PERSONS TO WHOM IT IS UNLAWFUL TO MAKE SUCH OFFER OR SOLICITATION.

#### NOTICE TO RESIDENTS OF JAPAN:

THE SHARES HAVE NOT BEEN AND WILL NOT BE REGISTERED PURSUANT TO ARTICLE 4, PARAGRAPH 1 OF THE FINANCIAL INSTRUMENTS AND EXCHANGE LAW OF JAPAN (LAW NO. 25 OF 1948, AS AMENDED) AND, ACCORDINGLY, NONE OF THE SHARES NOR ANY INTEREST THEREIN MAY BE OFFERED OR SOLD, DIRECTLY OR INDIRECTLY, IN JAPAN OR TO, OR FOR THE BENEFIT, OF ANY JAPANESE PERSON OR TO OTHERS FOR RE-OFFERING OR RESALE, DIRECTLY OR INDIRECTLY, IN JAPAN OR TO ANY JAPANESE PERSON EXCEPT UNDER CIRCUMSTANCES WHICH WILL RESULT IN COMPLIANCE WITH ALL APPLICABLE LAWS, REGULATIONS AND GUIDELINES PROMULGATED BY THE RELEVANT JAPANESE GOVERNMENTAL AND REGULATORY AUTHORITIES AND IN EFFECT AT THE RELEVANT TIME. FOR THIS PURPOSE, A "JAPANESE PERSON" MEANS ANY PERSON RESIDENT IN JAPAN, INCLUDING ANY CORPORATION OR OTHER ENTITY ORGANISED UNDER THE LAWS OF JAPAN.

#### **NOTICE TO RESIDENTS OF MALAYSIA:**

NO ACTION HAS BEEN, OR WILL BE, TAKEN TO COMPLY WITH MALAYSIAN LAWS FOR MAKING AVAILABLE, OFFERING FOR SUBSCRIPTION OR PURCHASE, OR ISSUING ANY INVITATION TO SUBSCRIBE FOR OR PURCHASE OR SALE OF THE SHARES IN MALAYSIA OR TO PERSONS IN MALAYSIA AS THE SHARES ARE NOT INTENDED BY THE ISSUER TO BE MADE AVAILABLE, OR MADE THE SUBJECT OF ANY OFFER OR INVITATION TO SUBSCRIBE OR PURCHASE, IN MALAYSIA. NEITHER THIS PROSPECTUS NOR ANY DOCUMENT OR OTHER MATERIAL IN CONNECTION WITH THE SHARES SHOULD BE DISTRIBUTED, CAUSED TO BE DISTRIBUTED OR CIRCULATED IN MALAYSIA. NO PERSON SHOULD MAKE AVAILABLE OR MAKE ANY INVITATION OR OFFER OR INVITATION TO SELL OR PURCHASE THE SHARES IN MALAYSIA UNLESS SUCH PERSON TAKES THE NECESSARY ACTION TO COMPLY WITH MALAYSIAN LAWS.

#### **NOTICE TO RESIDENTS OF MEXICO:**

THE SHARES OFFERED HEREIN HAVE NOT BEEN AND WILL NOT BE REGISTERED WITH THE NATIONAL REGISTRY OF SECURITIES, MAINTAINED BY THE MEXICAN NATIONAL BANKING COMMISSION AND, AS A RESULT, MAY NOT BE OFFERED OR SOLD PUBLICLY IN MEXICO. THE FUNDS AND ANY DEALER MAY OFFER AND SELL THE SHARES IN MEXICO, TO INSTITUTIONAL AND ACCREDITED INVESTORS, ON A PRIVATE PLACEMENT BASIS, PURSUANT TO ARTICLE 8 OF THE MEXICAN SECURITIES MARKET LAW.

#### NOTICE TO RESIDENTS OF NEW ZEALAND:

THIS PROSPECTUS IS NOT A PRODUCT DISCLOSURE STATEMENT FOR THE PURPOSES OF THE FINANCIAL MARKETS CONDUCT ACT 2013 (THE FMCA) AND DOES NOT CONTAIN ALL THE INFORMATION TYPICALLY INCLUDED IN SUCH OFFERING DOCUMENTATION. THIS OFFER OF SHARES DOES NOT CONSTITUTE A "REGULATED OFFER" FOR THE PURPOSES OF THE FMCA AND, ACCORDINGLY, THERE IS NEITHER A PRODUCT DISCLOSURE STATEMENT NOR A REGISTER ENTRY AVAILABLE IN RESPECT OF THE OFFER. SHARES MAY ONLY BE OFFERED IN NEW ZEALAND IN ACCORDANCE WITH THE FMCA AND THE FINANCIAL MARKETS CONDUCT REGULATIONS 2014.

#### NOTICE TO RESIDENTS OF THE PEOPLE'S REPUBLIC OF CHINA:

THIS PROSPECTUS DOES NOT CONSTITUTE A PUBLIC OFFER OF THE SHARES, WHETHER BY SALE OR SUBSCRIPTION, IN THE PEOPLE'S REPUBLIC OF CHINA (EXCLUDING HONG KONG, MACAU AND TAIWAN) (THE"PRC"). THE SHARES ARE NOT BEING OFFERED OR SOLD DIRECTLY OR INDIRECTLY IN THE PRC TO OR FOR THE BENEFIT OF, LEGAL OR NATURAL PERSONS OF THE PRC.

FURTHER, NO LEGAL OR NATURAL PERSONS OF THE PRC MAY DIRECTLY OR INDIRECTLY PURCHASE ANY OF THE SHARES OR ANY BENEFICIAL INTEREST THEREIN WITHOUT OBTAINING ALL PRIOR PRC'S GOVERNMENTAL APPROVALS THAT ARE REQUIRED, WHETHER STATUTORILY OR OTHERWISE. PERSONS WHO COME INTO POSSESSION OF THIS PROSPECTUS ARE REQUIRED BY THE ISSUER AND ITS REPRESENTATIVES TO OBSERVE THESE RESTRICTIONS. THE INTERESTS OFFERED HEREBY HAVE NOT BEEN AND WILL NOT BE REGISTERED UNDER ANY LAWS OF THE PRC. IN ADDITION, NEITHER THIS PROSPECTUS NOR ANY MATERIAL OR INFORMATION CONTAINED OR INCORPORATED BY REFERENCE HEREIN RELATING TO THE INTERESTS IN THE FUND, WHICH HAVE NOT BEEN AND WILL NOT BE SUBMITTED TO OR APPROVED/VERIFIED BY OR REGISTERED WITH ANY RELEVANT GOVERNMENTAL AUTHORITIES IN THE PRC, MAY BE SUPPLIED TO THE PUBLIC IN THE PRC OR USED IN CONNECTION WITH ANY OFFER FOR THE SUBSCRIPTION OR SALE OF THE INTERESTS IN THE FUND IN THE PRC.

#### NOTICE TO RESIDENTS OF THE PHILIPPINES:

THE SHARES DESCRIBED IN THIS PROSPECTUS HAVE NOT BEEN REGISTERED WITH THE PHILIPPINE SECURITIES AND EXCHANGE COMMISSION (PSEC) UNDER THE SECURITIES REGULATION CODE (SRC). ANY OFFER OR SALE OF THE SHARES IS SUBJECT TO REGISTRATION REQUIREMENTS UNDER THE SRC UNLESS SUCH OFFER OR SALE QUALIFIES AS AN EXEMPT TRANSACTION.

#### NOTICE TO RESIDENTS OF SINGAPORE:

CERTAIN FUNDS OF THE COMPANY (THE "RESTRICTED FUNDS") HAVE BEEN ENTERED INTO THE LIST OF RESTRICTED SCHEMES MAINTAINED BY THE MONETARY AUTHORITY OF SINGAPORE (THE "MAS") FOR PURPOSE OF RESTRICTED OFFER IN SINGAPORE PURSUANT TO SECTION 305 OF THE SECURITIES AND FUTURES ACT, CHAPTER 289 OF SINGAPORE (THE "SFA"). THE LIST OF RESTRICTED FUNDS MAY BE ACCESSED AT: https://eservices.mas.gov.sg/cisnetportal/jsp/list.jsp or at such other Website as May be directed by the Mas.

IN ADDITION, CERTAIN FUNDS (WHICH MAY INCLUDE RESTRICTED FUNDS) HAVE BEEN RECOGNISED IN SINGAPORE FOR OFFER TO THE RETAIL PUBLIC (THE "RECOGNISED FUNDS"). PLEASE REFER TO THE SINGAPORE PROSPECTUS REGISTERED BY THE MAS RELATING TO THE RECOGNISED FUNDS (THE "SINGAPORE RETAIL PROSPECTUS") FOR THE LIST OF FUNDS WHICH ARE RECOGNISED FUNDS. THE SINGAPORE RETAIL PROSPECTUS MAY BE OBTAINED FROM THE RELEVANT APPOINTED DISTRIBUTORS.

THIS PROSPECTUS RELATES SOLELY TO THE RESTRICTED OFFER OR INVITATION OF THE SHARES OF THE RESTRICTED FUNDS. SAVE FOR THE RESTRICTED FUNDS WHICH ARE ALSO RECOGNISED FUNDS, THE RESTRICTED FUNDS ARE NOT AUTHORISED UNDER SECTION 286 OF THE SFA OR RECOGNISED UNDER SECTION 287 OF THE SFA BY THE MAS AND SHARES OF THE RESTRICTED FUNDS ARE NOT ALLOWED TO BE OFFERED TO THE RETAIL PUBLIC.

THIS PROSPECTUS AND ANY OTHER DOCUMENT OR MATERIAL ISSUED TO YOU IN CONNECTION WITH THE RESTRICTED OFFER OR SALE OF THE RESTRICTED FUNDS IS NOT A PROSPECTUS AS DEFINED IN THE SFA. ACCORDINGLY, STATUTORY LIABILITY UNDER THE SFA IN RELATION TO THE CONTENT OF PROSPECTUSES DOES NOT APPLY. YOU SHOULD CONSIDER CAREFULLY WHETHER THE INVESTMENT IS SUITABLE FOR YOU.

THIS PROSPECTUS HAS NOT BEEN REGISTERED AS A PROSPECTUS WITH THE MAS. ACCORDINGLY, THIS PROSPECTUS AND ANY OTHER DOCUMENT OR MATERIAL IN CONNECTION WITH THE RESTRICTED OFFER OR SALE, OR INVITATION FOR SUBSCRIPTION OR PURCHASE, OF SHARES OF THE RESTRICTED FUNDS MAY NOT BE CIRCULATED OR DISTRIBUTED, NOR MAY SHARES OF THE RESTRICTED FUNDS BE OFFERED OR SOLD, OR BE MADE THE SUBJECT OF AN INVITATION FOR SUBSCRIPTION OR PURCHASE PURSUANT TO THIS PROSPECTUS, WHETHER DIRECTLY OR INDIRECTLY, TO PERSONS IN SINGAPORE OTHER THAN:

- (I) TO AN INSTITUTIONAL INVESTOR (AS DEFINED IN THE SFA) UNDER SECTION 304 OF THE SFA,
- (II) TO A RELEVANT PERSON (AS DEFINED IN SECTION 305(5) OF THE SFA) PURSUANT TO SECTION 305(1), OR ANY PERSON PURSUANT TO SECTION 305(2), AND IN ACCORDANCE WITH THE CONDITIONS SPECIFIED IN SECTION 305 OF THE SFA, AND WHERE APPLICABLE, THE CONDITIONS SPECIFIED IN REGULATION 3 OF THE SECURITIES AND FUTURES (CLASSES OF INVESTORS) REGULATIONS 2018; OR
- (III) OTHERWISE PURSUANT TO, AND IN ACCORDANCE WITH THE CONDITIONS OF, ANY OTHER APPLICABLE PROVISION OF THE SFA.

ANY RESTRICTED OFFER OF A RECOGNISED FUND MADE TO YOU PURSUANT TO THIS PROSPECTUS IS MADE UNDER AND IN RELIANCE ON SECTION 304 OR SECTION 305 OF THE SFA, UNLESS OTHERWISE NOTIFIED TO YOU IN WRITING.

WHERE SHARES ARE SUBSCRIBED OR PURCHASED UNDER SECTION 305 OF THE SFA BY A RELEVANT PERSON WHICH IS:

(A) A CORPORATION (WHICH IS NOT AN ACCREDITED INVESTOR (AS DEFINED IN THE SFA )) THE SOLE BUSINESS OF WHICH IS TO HOLD INVESTMENTS AND THE ENTIRE SHARE CAPITAL OF WHICH IS OWNED BY ONE OR MORE INDIVIDUALS, EACH OF WHOM IS AN ACCREDITED INVESTOR; OR

(B) A TRUST (WHERE THE TRUSTEE IS NOT AN ACCREDITED INVESTOR) WHOSE SOLE PURPOSE IS TO HOLD INVESTMENTS AND EACH BENEFICIARY OF THE TRUST IS AN INDIVIDUAL WHO IS AN ACCREDITED INVESTOR,

SECURITIES (AS DEFINED IN SECTION 2(1) OF THE SFA) OF THAT CORPORATION OR THE BENEFICIARIES' RIGHTS AND INTEREST (HOWSOEVER DESCRIBED) IN THAT TRUST SHALL NOT BE TRANSFERRED WITHIN SIX MONTHS AFTER THAT CORPORATION OR THAT TRUST HAS ACQUIRED THE SHARES PURSUANT TO AN OFFER MADE UNDER SECTION 305 OF THE SFA EXCEPT:

- (1) TO AN INSTITUTIONAL INVESTOR OR TO A RELEVANT PERSON, OR TO ANY PERSON ARISING FROM AN OFFER REFERRED TO IN SECTION 275(1A) OR SECTION 305A(3)(I)(B) OF THE SFA;
- (2) WHERE NO CONSIDERATION IS OR WILL BE GIVEN FOR THE TRANSFER;
- (3) WHERE THE TRANSFER IS BY OPERATION OF LAW;
- (4) AS SPECIFIED IN SECTION 305A(5) OF THE SFA; OR
- (5) AS SPECIFIED IN REGULATION 36A OF THE SECURITIES AND FUTURES (OFFERS OF INVESTMENTS) (COLLECTIVE INVESTMENT SCHEMES) REGULATIONS 2005 OF SINGAPORE.

THE SHARES ARE CAPITAL MARKETS PRODUCTS OTHER THAN PRESCRIBED CAPITAL MARKETS PRODUCTS (AS DEFINED IN THE SECURITIES AND FUTURES (CAPITAL MARKETS PRODUCTS) REGULATIONS 2018) AND SPECIFIED INVESTMENT PRODUCTS (AS DEFINED IN MAS NOTICE SFA 04-N12: NOTICE ON THE SALE OF INVESTMENT PRODUCTS AND MAS NOTICE FAA-N16: NOTICE ON RECOMMENDATIONS ON INVESTMENT PRODUCTS).

#### IMPORTANT INFORMATION FOR RESIDENTS OF SINGAPORE

1. THE RESTRICTED FUNDS ARE REGULATED BY THE CENTRAL BANK OF IRELAND UNDER THE EUROPEAN COMMUNITIES (UNDERTAKINGS FOR COLLECTIVE INVESTMENT IN TRANSFERABLE SECURITIES) REGULATIONS 2011 AS AMENDED AND ANY RULES FROM TIME TO TIME ADOPTED BY THE CENTRAL BANK OF IRELAND PURSUANT THERETO. THE CONTACT DETAILS OF THE CENTRAL BANK OF IRELAND ARE AS FOLLOWS:

ADDRESS: CENTRAL BANK OF IRELAND, NEW WAPPING STREET, NORTH WALL QUAY,

**DUBLIN 1, IRELAND** 

TELEPHONE NO.: +353 1 224 6000 FACSIMILE NO.: +353 1 671 5550 2. FRANKLIN TEMPLETON INTERNATIONAL SERVICES S.À R.L IS INCORPORATED IN LUXEMBOURG AND REGULATED BY THE COMMISSION DE SURVEILLANCE DU SECTEUR FINANCIER. THE CONTACT DETAILS OF THE COMMISSION DE SURVEILLANCE DU SECTEUR FINANCIERARE AS FOLLOWS:

ADDRESS: COMMISSION DE SURVEILLANCE DU SECTEUR FINANCIER. 283. ROUTE

**D'ARLON L-1150 LUXEMBOURG** 

TELEPHONE NO.: (+352) 26 25 1 – 1 FACSIMILE NO.: (+352) 26 25 1 – 2601

3. THE BANK OF NEW YORK MELLON SA/NV, DUBLIN BRANCH, BEING THE DEPOSITARY OF THE FUNDS, INCLUDING THE RESTRICTED FUNDS, IS REGULATED BY THE EUROPEAN CENTRAL BANK, THE NATIONAL BANK OF BELGIUM, THE BELGIUM FINANCIAL SERVICES AND MARKETS AUTHORITY AND THE CENTRAL BANK OF IRELAND. THE CONTACT DETAILS OF THE CENTRAL BANK OF IRELAND ARE AS SET OUT ABOVE. THE CONTACT DETAILS OF THE EUROPEAN CENTRAL BANK, THE NATIONAL BANK OF BELGIUM AND THE BELGIUM FINANCIAL SERVICES AND MARKETS AUTHORITY ARE AS FOLLOWS:

#### **EUROPEAN CENTRAL BANK**

ADDRESS: SONNEMANNSTRAßE 20, 60314 FRANKFURT AM MAIN, GERMANY

TELEPHONE NO.: +49 69 1344 0 (SWITCHBOARD)

NATIONAL BANK OF BELGIUM

ADDRESS: BOULEVARD DE BERLAIMONT 14, 1000 BRUSSELS

TELEPHONE NO.: +32 2 221 21 11

BELGIUM FINANCIAL SERVICES AND MARKETS AUTHORITY

ADDRESS: RUE DU CONGRÈS/CONGRESSTRAAT 12-14, 1000 BRUSSELS

TELEPHONE NO.: +32 2 220 52 11 FACSIMILE NO.: +32 2 220 52 75

4. INFORMATION ON THE PAST PERFORMANCE AND ACCOUNTS OF THE RESTRICTED FUNDS, WHEN AVAILABLE, MAY BE OBTAINED FROM TEMPLETON ASSET MANAGEMENT LTD.

PLEASE NOTE THAT FUNDS OTHER THAN THE RESTRICTED FUNDS ARE NOT AVAILABLE TO INVESTORS IN SINGAPORE PURSUANT TO THIS PROSPECTUS AND REFERENCES TO SUCH FUNDS IN THIS PROSPECTUS ARE NOT AND SHOULD NOT BE CONSTRUED AS AN OFFER OF SHARES OF SUCH FUNDS IN SINGAPORE PURSUANT TO THIS PROSPECTUS.

#### **NOTICE TO RESIDENTS OF SOUTH AFRICA:**

THIS PROSPECTUS IS NOT INTENDED TO, AND DOES NOT, CONSTITUTE AN OFFER, INVITATION OR SOLICITATION BY ANY PERSON TO MEMBERS OF THE PUBLIC TO INVEST OR ACQUIRE SHARES IN THE FUNDS. THIS PROSPECTUS IS NOT AN OFFER IN TERMS OF THE COMPANIES ACT, 2008. ACCORDINGLY THIS PROSPECTUS DOES NOT, NOR IS IT INTENDED TO, CONSTITUTE A PROSPECTUS PREPARED AND REGISTERED UNDER THE COMPANIES ACT. THE COMPANY IS A FOREIGN COLLECTIVE INVESTMENT SCHEME AS CONTEMPLATED BY SECTION 65 OF THE COLLECTIVE INVESTMENT SCHEMES CONTROL ACT, 2002 AND IS NOT APPROVED IN TERMS OF THAT ACT.

#### **NOTICE TO RESIDENTS OF TAIWAN:**

THE CONTENTS OF THIS PROSPECTUS HAVE NOT BEEN REVIEWED BY ANY REGULATORY AUTHORITY IN TAIWAN. ONLY CERTAIN FUNDS REFERRED TO IN THIS PROSPECTUS HAVE BEEN APPROVED BY THE TAIWAN FINANCIAL SUPERVISORY COMMISSION (FSC) FOR OFFERING OR SALE TO THE RETAIL PUBLIC IN TAIWAN, PURSUANT TO A SEPARATE TAIWAN OFFERING DOCUMENT.

IN RELATION TO THE OTHER FUNDS THAT ARE NOT REGISTERED IN TAIWAN (THE "UNREGISTERED FUNDS"), SUCH UNREGISTERED FUNDS ARE NOT ALLOWED TO BE SOLD, ISSUED OR OFFERED TO ANY OTHER PERSONS IN TAIWAN, EXCEPT IN THE FOLLOWING CIRCUMSTANCES:

- 1) ON A PRIVATE PLACEMENT BASIS, TO CERTAIN "QUALIFIED INSTITUTIONS" AND OTHER ENTITIES OR INDIVIDUALS MEETING SPECIFIC CRITERIA PURSUANT TO THE PRIVATE PLACEMENT PROVISIONS UNDER THE TAIWAN RULES GOVERNING OFFSHORE FUNDS; OR
- 2) THROUGH OFFSHORE BANKING UNIT ("OBU")/OFFSHORE SECURITY UNIT ("OSU") IN TAIWAN TO "QUALIFIED OFFSHORE INVESTORS" ONLY (AS PERMITTED UNDER THE TAIWAN OFFSHORE BANKING ACT AND CORRESPONDING REGULATIONS), FOR WHICH CERTAIN FRANKLIN TEMPLETON ENTITIES HAVE BEEN AUTHORISED TO DISTRIBUTE THE FUNDS AS AN APPOINTED DISTRIBUTOR; SUCH FRANKLIN TEMPLETON ENTITY MAY NOT BE LICENSED OR REGISTERED IN TAIWAN DIRECTLY HOWEVER FRANKLIN TEMPLETON SECURITIES INVESTMENT CONSULTING (SINOAM) INC IS APPROVED BY THE FSC AS THE APPOINTED LOCAL SERVICE AGENT OF THESE FRANKLIN TEMPLETON ENTITIES IN RELATION TO OBU/OSU SERVICES.
- 3) BY FRANKLIN TEMPLETON SECURITIES INVESTMENT CONSULTING (SINOAM) INC (PURSUANT TO AN APPROVAL FROM THE FSC), TO "QUALIFIED PROFESSIONAL INSTITUTIONS" (WHO ARE QUALIFED UNDER ARTICLE 4 OF THE TAIWAN FINANCIAL CONSUMER PROTECTION ACT), WHERE SUCH UNREGISTERED FUND ALSO MEETS CERTAIN CRITERIA PRESCRIBED BY THE TAIWAN RULES AND REGULATIONS, FROM TIME TO TIME.

ACCORDINGLY, THIS PROSPECTUS IS INTENDED ONLY FOR THE CATEGORIES OF PERSONS STATED ABOVE AND SHOULD NOT BE DISTRIBUTED TO ANY MEMBER OF THE PUBLIC IN TAIWAN. IT DOES NOT CONSTITUTE A RECOMMENDATION, OFFER OR INVITATION TO THE PUBLIC TO PURCHASE ANY SHARES IN THE FUND(S) IN TAIWAN. ANY RESALE OR TRANSFER OF THE SHARES OF THE UNREGISTERED FUND(S) IS RESTRICTED EXCEPT AS OTHERWISE PERMITTED BY RELEVANT REGULATIONS.

#### NOTICE TO RESIDENTS OF THAILAND:

THIS PROSPECTUS HAS NOT BEEN APPROVED BY THE SECURITIES AND EXCHANGE COMMISSION OF THAILAND WHICH TAKES NO RESPONSIBILITY FOR ITS CONTENTS. NO OFFER TO THE PUBLIC TO PURCHASE THE INTERESTS WILL BE MADE IN THAILAND AND THIS PROSPECTUS IS INTENDED TO BE READ BY THE ADDRESSEE ONLY AND MUST NOT BE PASSED TO, ISSUED TO, OR SHOWN TO THE PUBLIC GENERALLY.

NOTICE TO RESIDENTS OF THE UNITED ARAB EMIRATES (INCLUDING THE DUBAI INTERNATIONAL FINANCIAL CENTRE):

A COPY OF THIS PROSPECTUS HAS BEEN SUBMITTED TO THE UAE SECURITIES AND COMMODITIES AUTHORITY (THE "AUTHORITY"). THE AUTHORITY ASSUMES NO LIABILITY FOR THE ACCURACY OF THE INFORMATION SET OUT IN THIS PROSPECTUS, NOR FOR THE FAILURE OF ANY PERSONS ENGAGED IN THE INVESTMENT FUND IN PERFORMING THEIR DUTIES AND RESPONSIBILITIES. THE RELEVANT PARTIES WHOSE NAMES ARE LISTED IN THIS PROSPECTUS SHALL ASSUME SUCH LIABILITY, EACH ACCORDING TO THEIR RESPECTIVE ROLES AND DUTIES.

THIS PROSPECTUS RELATES TO FUNDS WHICH ARE NOT SUBJECT TO ANY FORM OF REGULATION OR APPROVAL BY THE DUBAI FINANCIAL SERVICES AUTHORITY ("DFSA") AND IS NOT DIRECTED TO "RETAIL CLIENTS" AS DEFINED BY THE DFSA (EXCEPT FOR PUBLIC DISTRIBUTION OF FUNDS THROUGH INTERMEDIARIES IN ACCORDANCE WITH APPLICABLE LAWS). THE DFSA HAS NO RESPONSIBILITY FOR REVIEWING OR VERIFYING THIS PROSPECTUS OR OTHER DOCUMENTS IN CONNECTION WITH THESE FUNDS. ACCORDINGLY, THE DFSA HAS NOT APPROVED THIS PROSPECTUS OR ANY OTHER ASSOCIATED DOCUMENTS NOR TAKEN ANY STEPS TO VERIFY THE INFORMATION SET OUT IN THIS PROSPECTUS, AND HAS NO RESPONSIBILITY FOR IT. THE SHARES TO WHICH THIS PROSPECTUS RELATES MAY BE ILLIQUID AND/OR SUBJECT TO RESTRICTIONS ON THEIR RESALE. PROSPECTIVE PURCHASERS SHOULD CONDUCT THEIR OWN DUE DILIGENCE ON THE SHARES. IF YOU DO NOT UNDERSTAND THE CONTENTS OF THIS DOCUMENT YOU SHOULD CONSULT AN AUTHORISED FINANCIAL ADVISER.

SHARES IN MONEY MARKET FUNDS ARE NOT DEPOSITS OR OBLIGATIONS OF, OR GUARANTEED OR ENDORSED BY, ANY BANK, AND ARE NOT INSURED OR GUARANTEED BY ANY OTHER AGENCY OR REGULATORY BODY. THE VALUE OF SHARES HELD IN A MONEY MARKET FUND MAY FLUCTUATE.

NOTHING CONTAINED IN THIS PROSPECTUS IS INTENDED TO CONSTITUTE INVESTMENT, LEGAL, TAX, ACCOUNTING OR OTHER PROFESSIONAL ADVICE. THIS PROSPECTUS IS FOR YOUR INFORMATION ONLY AND NOTHING IN THIS PROSPECTUS IS INTENDED TO ENDORSE OR RECOMMEND A PARTICULAR COURSE OF ACTION. YOU SHOULD CONSULT WITH AN APPROPRIATE PROFESSIONAL FOR SPECIFIC ADVICE RENDERED ON THE BASIS OF YOUR SITUATION.

#### **NOTICE TO RESIDENTS OF URUGUAY:**

THE OFFERING OF SHARES OF THE FUNDS CONSTITUTES A PRIVATE PLACEMENT, AND THE SHARES WILL NOT BE REGISTERED WITH THE CENTRAL BANK OF URUGUAY. THE SHARES BEING DISTRIBUTED CORRESPOND TO THE INVESTMENT FUNDS THAT ARE NOT INVESTMENT FUNDS REGULATED BY URUGUAYAN LAW 16,674 DATED SEPTEMBER 27, 1996, AS AMENDED.

#### **NOTICE TO RESIDENTS OF VENEZUELA:**

UNDER THE LAWS OF THE REPÚBLICA BOLIVARIANA DE VENEZUELA, NO PUBLIC OFFER OF THE SECURITIES DESCRIBED IN THIS PROSPECTUS MAY TAKE PLACE WITHOUT THE PRIOR APPROVAL OF THE NATIONAL SECURITIES COMMISSION IN VENEZUELA. THIS PROSPECTUS MAY NOT BE PUBLICLY DISTRIBUTED WITHIN THE TERRITORY OF THE REPÚBLICA BOLIVARIANA DE VENEZUELA.

#### **MARKETING RULES**

Shares are offered only on the basis of the information contained in the current Prospectus, the latest audited annual accounts of the Company and the latest half-yearly report of the Company.

Any further information or representation given or made by any dealer, salesman or other person should be disregarded and accordingly should not be relied upon. Neither the delivery of this Prospectus nor the offer, issue or sale of Shares shall, under any circumstances, constitute a representation that the information given in this Prospectus is correct as of any time subsequent to the date of this Prospectus. Statements made in this Prospectus are based on the law and practice currently in force in Ireland and are subject to changes therein.

This Prospectus may be translated into other languages provided that any such translation shall be a direct translation of the English text. In the event of any inconsistency or ambiguity in relation to the meaning of any word or phrase in translation, the English text shall prevail and all disputes as to the terms thereof shall be governed by, and construed in accordance with, the law of Ireland. A country supplement, meaning a document used specifically for the offering of Shares of one or more Funds in a particular jurisdiction, may be available for certain jurisdictions where the Funds are offered for sale. Each such country supplement shall form part of, and should be read in conjunction with, this Prospectus.

This Prospectus should be read in its entirety before making an application for Shares.

#### FRANKLIN TEMPLETON GLOBAL FUNDS PLC

#### **MANAGER AND PROMOTER**

Franklin Templeton International Services S.à r.l 8A, rue Albert Borschette, L-1246 Luxembourg, Grand Duchy of Luxembourg

## BOARD OF DIRECTORS OF THE MANAGER

Craig Blair Bérengère Blaszczyk Martin Dobbins Jane Trust Ed Venner William Jackson Gwen Shaneyfelt

### BOARD OF DIRECTORS OF THE COMPANY

Joseph Carrier Fionnuala Doris Joseph Keane Joseph LaRocque William Jackson Jaspal Sagger Jane Trust

# REGISTERED OFFICE OF THE COMPANY

Riverside Two Sir John Rogerson's Quay Grand Canal Dock Dublin 2, Ireland

#### **DEPOSITARY**

The Bank of New York Mellon SA/NV, Dublin Branch Riverside Two Sir John Rogerson's Quay Dublin 2, D02 KV60 Ireland

#### **ADMINISTRATOR**

BNY Mellon Fund Services (Ireland)
Designated Activity Company
One Dockland Central
Guild Street
International Financial Services Centre
Dublin 1, Ireland

# MASTER DISTRIBUTOR AND MASTER SHAREHOLDER SERVICING AGENT

Franklin Distributors, LLC **Main Address:** 

One Franklin Parkway San Mateo, CA 94403

#### Mailing Address:

100 International Drive Baltimore, Maryland 21202

# ADDITIONAL DISTRIBUTORS AND SHAREHOLDER SERVICING AGENTS

Franklin Templeton International Services, S.À R.L. 8A, rue Albert Borschette, L-1246 Luxembourg, Grand Duchy of Luxembourg

Franklin Templeton Investments (Asia) Limited 17/F, Chater House, 8 Connaught Road Central, Hong Kong

Templeton Asset Management Ltd. 7 Temasek Boulevard, #38 03, Suntec Tower One, Singapore 038987

Franklin Templeton Securities Investment Consulting (SinoAm) Inc. 8F, No. 87, Sec.4, Zhong Xiao E. Rd., Taipei, Taiwan

#### **AUDITORS**

PricewaterhouseCoopers Chartered Accountants & Registered Auditors One Spencer Dock North Wall Quay Dublin 1, Ireland

#### **LEGAL ADVISERS**

Arthur Cox LLP Ten Earlsfort Terrace Dublin 2. Ireland

### **INDEX**

| DEFINITIONS   | 16   |
|---|--|
| INTRODUCTION Further Information on the Securities in Which the Funds May Invest Regulated Markets Adherence to Investment Objectives and Policies Use of Temporary Defensive Measures Distributions Investment Restrictions Investment Techniques and Instruments and Financial Derivative Instruments   | 26<br>27<br>34<br>34<br>35<br>35<br>37<br>37                               |
| RISK FACTORS  | 53   |
| FEES AND EXPENSES   | 77   |
| ADMINISTRATION OF THE COMPANY Determination of Net Asset Value Subscription Price Minimum Subscription Amounts and Initial Offer Prices Subscription Procedures Contract Notes and Certificates Redemption Procedures Contingent Deferred Sales Charges Mandatory Redemption of Shares and Forfeiture of Dividend Transfers of Shares Exchanges of Shares Umbrella Cash Accounts Publication of the Price of the Shares Settlement Procedures Temporary Suspension of Valuation of the Shares and Sales and Redemptions | 80<br>80<br>82<br>83<br>86<br>86<br>87<br>91<br>91<br>92<br>93<br>94<br>94 |
| MANAGEMENT AND ADMINISTRATION The Board of Directors The Manager The Investment Managers and Sub-Investment Managers The Administrator The Depositary The Shareholder Servicing Agents The Distributors   | 95<br>95<br>97<br>98<br>101<br>101<br>102<br>103                           |
| TAXATION Irish Tax Considerations Application of Fatca Under the Irish Iga Automatic Exchange of Information US Federal Tax Considerations Chinese Tax Considerations Other Tax Considerations  | 103<br>104<br>108<br>109<br>110<br>113<br>115                              |
| GENERAL Conflicts of Interest and Best Execution The Share Capital The Funds and Segregation of Liability Remuneration Policy of the Manager Minimum Viable Size Termination Meetings Reports   | 115<br>117<br>117<br>117<br>118<br>119<br>119<br>120<br>120                |

| Complaints Miscellaneous Material Contracts Supply and Inspection of Documents  | 120<br>120<br>121<br>121   |
|---|--|
| Schedule I – Paying Agents, Representative Agents and Facilities for Investors Schedule II – Investment Restrictions Schedule III – The Regulated Markets Schedule IV – Ratings of Securities Schedule V – Share Classes Offered Schedule VI – Definition of "Us Person" Schedule VIII – Definition of "Us Reportable Person" and "Us Taxpayer" Schedule VIII – Sub-Delegates Appointed by The Bank of New York Mellon SA/NV or The Bank of New York Mellon Schedule IX – Minimum Subscription Amounts Schedule X – Sustainability Information for Funds Registered for Public Offering in Sweden | 123<br>125<br>133<br>137<br>141<br>144<br>146<br>147<br>151<br>160 |

Enclosures: Application Form and Declaration Form

#### **DEFINITIONS**

In this Prospectus the following words and phrases shall have the meanings indicated below:

- "1933 Act" means the US Securities Act of 1933, as amended;
- "1940 Act" means the US Investment Company Act of 1940, as amended;
- "Accumulating Share Classes" means any Share Class that includes the term "Accumulating" in its name;
- "Administrator" means BNY Mellon Fund Services (Ireland) Designated Activity Company;
- "Administration Agreement" means the agreement dated 22 March 2019 between the Company, Legg Mason Investments (Ireland) Limited and BNY Mellon Fund Services (Ireland) Designated Activity Company, as transferred to the Manager by operation of law pursuant to the merger of Legg Mason Investments (Ireland) Limited into the Manager, and any subsequent amendments or novations thereto;
- "Affiliated Funds" means certain sub-funds not within the Company as determined by the Directors from time to time and that are managed by affiliates of the Investment Managers;
- "Articles of Association" means the articles of association of the Company;
- "AUD" means Australian Dollars, the lawful currency of Australia;
- "Australian Issuers" means issuers that have their seat or registered office is in Australia or that conduct a predominant portion of their activities in Australia;
- "Base Currency" means the base currency of a Fund as specified in the relevant Supplement;
- "Base Prospectus" means this prospectus relating to the Company, as amended from time to time;
- "Benchmarks Regulation" means Regulation (EU) 2016/1011 of the European Parliament and of the Council of 8 June 2016 on indices used as benchmarks in financial instruments and financial contracts or to measure the performance of investment funds and amending Directives 2008/48/EC and 2014/17/EU and Regulation (EU) No 596/2014;
- "Bloomberg 60/40 Sovereign Credit Index ex CNY" is an unhedged bespoke blend of the Bloomberg EM Local Currency Government Custom Index ex CNY and the Bloomberg Global Treasury Custom Index ex CNY. The weighting between the Bloomberg EM Local Currency Government Custom Index ex CNY and the Bloomberg Global Treasury Custom Index ex CNY are fixed at 60% and 40%, respectively, and the maximum weight per country is 10%. Non-investment grade countries are excluded from the index;
- "Bloomberg EM Local Currency Government Custom Index ex CNY" is an index that measures the performance of local currency emerging markets debt. Eligibility for this index is rules-based and reviewed annually using World Bank income groups, International Monetary Fund classifications and additional considerations such as market size and investability. The maximum weight per country is 16.6667%. CNY exposure is not permitted;
- "Bloomberg Global High Yield Index" is a multi-currency flagship measure of the global high yield debt market. The index represents the union of the US High Yield, the Pan-European High Yield and the Emerging Markets (EM) Hard Currency High Yield Indices;
- "Bloomberg Global Treasury Custom Index" is an index that tracks fixed-rate, local currency government debt of investment grade countries, including both developed and emerging markets. The index represents the treasury sector of the Bloomberg Global Aggregate Bond Index and excludes any emerging market countries. The three major components of this index are the US Treasury Index, the Pan-European Treasury Index and the Asian-Pacific Treasury Index. The maximum weight per country is 25%;

- "BRL" means Brazilian real, the lawful currency of Brazil;
- "Business Cycle" means the recurring and fluctuating levels of economic activity, including expansion and contraction, that an economy experiences over a long period of time. Business Cycles, and the phases within them, may be irregular, varying in frequency, magnitude and duration;
- "Business Day" means any such days as set out in the relevant Supplement;
- "BW LM Share Class" means any Share Class with "BW LM" in its name;
- "BW Premier Share Class" means any Share Class with "BW Premier" in its name;
- "CAD" means Canadian Dollars, the lawful currency of Canada;
- "Central Bank" means the Central Bank of Ireland or any successor regulatory authority with responsibility for the authorisation and supervision of the Company;
- "Central Bank Act" means the Central Bank (Supervision and Enforcement) Act 2013, as such may be amended, supplemented or replaced from time to time;
- "Central Bank Regulations" means the Central Bank (Supervision and Enforcement) Act 2013 (Section 48(1)) (Undertakings for Collective Investment in Transferable Securities) Regulations, 2019, as may be amended from time to time:
- "Central Bank Rules" means the UCITS Regulations, Central Bank Regulations and any regulations, guidance and conditions issued by the Central Bank from time to time pursuant to the UCITS Regulations, the Central Bank Regulations and/or the Central Bank Act regarding the regulation of undertakings for collective investment in transferable securities, as such may be amended, supplemented or replaced from time to time;
- "Class" or "Share Class" means any class of Shares of the Company offered or described in this Prospectus. Each Share Class is denominated by a letter type and is distinguishable by specific features with respect to currency, hedging, distributions, marketing target, performance fees or any other specific feature, as further described in Schedule V to this Base Prospectus;
- "Class A (PF) Share Class" means any Share Class with "Class A (PF)" in its name;
- "Class A (PF) Shares" means Shares of any Class A (PF) Share Class;
- "Class A Share Class" means any Share Class with "Class A" (but not "Class A (PF)") in its name;
- "Class A Shares" means Shares of any Class A Share Class;
- "Class B Share Class" means any Share Class with "Class B" in its name;
- "Class B Shares" means Shares of any Class B Share Class;
- "Class C Share Class" means any Share Class with "Class C" in its name;
- "Class C Shares" means Shares of any Class C Share Class;
- "Class K Share Class" means any Share Class with "Class K" in its name;
- "Class K Shares" means Shares of any Class K Share Class;
- "Class T Share Class" means any Share Class with "Class T" in its name;
- "Class T Shares" means Shares of any Class T Share Class;
- "CHF" means Swiss Francs, the lawful currency of Switzerland;

- "China" means the People's Republic of China;
- "CNH" means the offshore Chinese renminbi;
- "CNY" means the onshore Chinese renminbi;
- "Code" means the US Internal Revenue Code of 1986, as amended:
- "Collateral Manager" means The Bank of New York Mellon SA/NV;
- "Companies Acts" means the Companies Act 2014 as amended, all enactments which are to be read as one with, or construed or read together with or as one with, the Companies Act 2014 and every statutory modification and reenactment thereof for the time being in force;
- "Company" means Franklin Templeton Global Funds Plc, an investment company with variable capital, incorporated in Ireland pursuant to the Companies Acts and the UCITS Regulations;
- "Constitution" means the constitution of the Company, which includes its memorandum of association and Articles of Association;
- "Credit Institution" means an undertaking the business of which is to take deposits or other repayable funds from the public and to grant credits for its own account as defined in point (1) of article 4(1) of Regulation (EU) No 575/2013;
- "Currency Administrator" means The Bank of New York Mellon;
- "CZK" means the Czech Koruna, the lawful currency of the Czech Republic.
- "Data Protection Legislation" means the Irish Data Protection Acts, 1988 2018, the EU Data Protection Directive 95/46/EC, the EU ePrivacy Directive 2002/58/EC (as amended) and any relevant transposition of, or successor or replacement to, those laws (including, when it comes into force, the successor to the ePrivacy Directive);
- "Dealer" means an authorised dealer or sub-distributor of Shares of one or more of the Funds;
- "Dealing Day" means such Business Day or Business Days as the Directors from time to time may determine, provided that, unless otherwise determined and notified in advance to Shareholders, each Business Day shall be a Dealing Day and provided further that there shall be at least two Dealing Days per month;
- "Dealing Deadline" means for each Fund, the time set out in the relevant Supplement on the relevant Dealing Day;
- "Depositary" means The Bank of New York Mellon SA/NV, Dublin Branch;
- "Depositary Agreement" means the agreement dated 22 March 2019, between the Company, the Manager and BNY Mellon Trust Company (Ireland) Limited, as transferred to the Depositary by operation of law pursuant to the merger of BNY Mellon Trust Company (Ireland) Limited into the Depositary, and any subsequent amendments or novations thereto, pursuant to which the Depositary acts as depositary of the Company;
- "Developed Country" means any country that is not an Emerging Market Country;
- "Directive" means the Directive 2009/65/EC of the European Parliament and of the Council of 13 July 2009 on the coordination of laws, regulations and administrative provisions relating to undertakings for collective investment in transferable securities (UCITS);
- "Directors" means the directors of the Company for the time being and any duly constituted committee thereof;
- "Distributing Share Classes" means any Share Class that includes the term "Distributing" in its name;
- "Distributor" or "Distributors" means FT Luxembourg; the Master Distributor; FTIA; Templeton Asset Management Ltd; and Franklin Templeton Securities Investment Consulting (SinoAm) Inc.

- "Distribution Agreement" means an agreement appointing a Distributor as a distributor of the Company or any Fund;
- "Distributing Plus (e) Share Classes" means any Distributing Share Class that includes "Plus (e)" in its name;
- "Distributing Plus Share Classes" means any Distributing Share Class that includes "Plus", but not "Plus (e)" or "Plus (u)", in its name;
- "Distributing Plus (u) Share Classes" means any Distributing Share Class that includes "Plus (u)" in its name;
- "DKK" means Danish krone, the lawful currency of Denmark;
- "EEA" means the European Economic Area;
- "Emerging Asia/Pacific Country" means any country in the Asia/Pacific region which is not an OECD member state, including as of the date of this Prospectus, countries such as Bangladesh, China, Hong Kong, India, Indonesia, Kazakhstan, Laos, Macao, Malaysia, Pakistan, Philippines, Singapore, Sri Lanka, Thailand and Vietnam;
- "Emerging Market Corporate Bond" means a corporate debt security of an issuer whose domicile is in an Emerging Market Country or that conducts a predominant portion of its activities in an Emerging Market Country;
- "Emerging European Country" means any country in Europe which is not an OECD member state, including as of the date of this Prospectus, countries such as Bulgaria, Croatia, Estonia, Latvia, Lithuania, Romania, Russia and the Ukraine:

#### "Emerging Market Country" means:

for any Fund with "Western Asset" in its name:

- (i) any country included in the J.P. Morgan Emerging Market Bond Index Global (the "EMBI Global Index"), the J.P. Morgan Corporate Emerging Market Bond Index Broad (the "CEMBI Broad Index"); or
- (ii) any country that is classified by the World Bank as low or middle income in its annual classification of national incomes:

for any Fund for which ClearBridge Investments (North America) Pty Limited acts as investment manager: any country that is outside the European Union and not a member of the OECD. Countries within the European Union and OECD member countries may also be considered an Emerging Market Country if they are included in the MSCI Emerging Markets Index;

for any other Fund: any country in which, at the time of purchase of securities, the per capita income is in the low to upper middle ranges, as determined by the World Bank;

- "Equity Funds" means any Fund defined as an "Equity Fund" in the relevant Supplement;
- "Equity Income Funds" means any Fund defined as "Equity Income Fund" in the relevant Supplement;
- **"ESMA"** means the European Securities and Markets Authority, or such replacement or successor authority as may be appointed from time to time;
- **"ESMA Benchmark Register"** means the ESMA benchmark administrator register and the third country benchmark register;
- "EU" means the European Union;
- "Euro" or "€" means the euro:
- **"FATCA"** or the **"Foreign Account Tax Compliance Act"** means sections 1471 through 1474 of the Code, any current or future regulations or official interpretations thereof, and any agreement entered into pursuant to Section 1471(b) of the Code, or any fiscal or regulatory legislation, rules or practices adopted pursuant to any intergovernmental agreement entered into in connection with the implementation of these Sections of the Code;

- "FHLMC" means the Federal Home Loan Mortgage Corporation;
- "Financial Account" means a "Financial Account" as used in the Irish IGA;
- "Fixed Income Funds" means any Fund defined as a "Fixed Income Fund" in the relevant Supplement;
- "FNMA" means the Federal National Mortgage Association;
- "Franklin Templeton Investments" means Franklin Resources, Inc. and its subsidiaries and affiliates worldwide;
- "Franklin Templeton" means Franklin Templeton Investments and its affiliated companies (formerly "Legg Mason");
- **"Franklin Templeton Irish Domiciled Funds"** means Franklin Templeton Global Funds PLC, Franklin Templeton Global Solutions PLC, Franklin Templeton Qualified Investor Funds (II) PLC, Western Asset Liquidity Funds PLC, Franklin Emerging Market Debt Opportunities Fund plc and Franklin Floating Rate Fund Plc;
- "FTIA" means Franklin Templeton Investments (Asia) Limited;
- "FT Luxembourg" means Franklin Templeton International Services, S.À R.L.;
- "Fund" means any fund from time to time established by the Company with the prior approval of the Central Bank including the Funds, where appropriate;
- "Funds" means each fund for which there is a Supplement and as listed in a Supplemental Prospectus, and "Fund" means any one of them;
- "GBP" or "Pound Sterling" means Pound Sterling, the lawful currency of the United Kingdom;
- "GNMA" means the Government National Mortgage Association;
- "Grandfathered Share Classes" means A (G) US\$ Distributing (D), A (G) US\$ Distributing (A), A (G) US\$ Accumulating, B (G) US\$ Distributing (D), B (G) US\$ Distributing (A), B (G) US\$ Accumulating, L (G) US\$ Distributing (D), L (G) US\$ Distributing (A), L (G) US\$ Accumulating, GA US\$ Accumulating, GA Euro Distributing (A), GE US\$ Accumulating, GE US\$ Distributing (A), GE Euro Accumulating, GF US\$ Accumulati
- **"Hedged Share Class"** means any Share Class with the term "(Hedged)" in its name, including the Index Hedged Share Classes and the Portfolio Hedged Share Classes;
- "HKD" means Hong Kong Dollars, the lawful currency of Hong Kong;
- "Hong Kong" means Hong Kong Special Administrative Region of the People's Republic of China;
- "HUF" means Hungarian Forint, the lawful currency of Hungary;
- "Index Hedged Share Class" means any Share Class that includes "(IH)" in its name;
- "Initial Offer Period" means the period determined by the Directors during which Shares in a Fund or a particular Share Class of a Fund are first offered for subscription as specified in the relevant Supplement or on such other date or dates as the Directors may determine, having notified the Central Bank;
- "Investment Grade" in reference to a security means that the security has a rating of BBB- or higher from S&P or Baa3 or higher from Moody's or the equivalent or higher from another NRSRO;
- "Investment Manager" means such party appointed from time to time to act as investment manager in accordance with the requirements of the Central Bank and as set out in the relevant Supplement, provided that each Investment Manager may appoint sub-investment managers and/or sub-investment advisors to manage any portion of the assets of any Fund in accordance with the requirements of the Central Bank Rules;

- "Investment Management Agreement" means an agreement pursuant to which an Investment Manager is appointed as an investment manager of the Company or any Fund, including any subsequent amendments or novations thereto;
- "Investor Money Regulations" means the Central Bank (Supervision and Enforcement) Act 2013 (Section 48(1)) Investor Money Regulations 2015 for Fund Service Providers;
- "Investor Monies" means the subscription monies received from, and redemption monies due to, investors in the Funds and dividend monies due to Shareholders:
- "Irish IGA" means the intergovernmental agreement signed in December 2012 between Ireland and the US facilitating the implementation of FATCA;
- "Irish Resident" means, unless otherwise determined by the Directors, any person who is Ordinarily Resident in Ireland or Resident in Ireland, as defined in the "Taxation" section of the Prospectus;
- "IRS" means the US Internal Revenue Service:
- "J.P. Morgan Emerging Markets Bond Index Global" is a broad-based, unmanaged index which tracks total return for external currency denominated debt (loans, Eurobonds and US dollar-denominated local market instruments) in emerging markets;
- "JPY" or "Japanese Yen" means Japanese Yen, the lawful currency of Japan;
- "KRW" means Korean Won, the lawful currency of South Korea;
- "LM Share Class" means any Share Class with "LM" in its name;
- "Manager" means Franklin Templeton International Services S.à r.l.,;
- "Management Agreement" means the agreement between the Company and Legg Mason Investments (Ireland) Limited, as transferred to the Manager by operation of law pursuant to the merger of Legg Mason Investments (Ireland) Limited into the Manager, and any subsequent amendments or novations thereto:
- "Master Distribution Agreement" means the agreement dated 22 March 2019 between Legg Mason Investments (Ireland) Limited (as transferred to the Manager by operation of law pursuant to the merger of Legg Mason Investments (Ireland) Limited into the Manager), the Company and Franklin Distributors, LLC (formerly known as Legg Mason Investor Services, LLC), and any subsequent amendments or novations thereto;
- "Master Distributor" means Franklin Distributors, LLC;
- "Master Shareholder Servicing Agent" means Franklin Distributors, LLC;
- "Master Shareholder Servicing Agreement" means the agreement dated 22 March 2019 between Legg Mason Investments (Ireland) Limited (as transferred to the Manager by operation of law pursuant to the merger of Legg Mason Investments (Ireland) Limited into the Manager), the Company and Franklin Distributors, LLC (formerly known as Legg Mason Investor Services, LLC), and any subsequent amendments or novations thereto;
- **"MIFID II"** means Directive 2014/65/EU of the European Parliament and of the Council of 15 May 2014 on markets in financial instruments, as amended from time to time;
- "MLP" means master-limited partnership;
- "MMF Regulation" means Regulation (EU) 2017/1131 of the European Parliament and the Council of 14 June 2017 on money market funds, as amended;
- "Money Market Fund" means any fund designated as a "Money Market Fund" in the relevant Supplement and authorised as a money market fund under the MMF Regulation;

- "Money Market Instruments" means money market instruments that fall within one of the categories listed in Section A.1. of Schedule II of the Base Prospectus;
- "Moody's" means Moody's Investors' Services, Inc., the rating agency;
- "MSCI AC (All Country) Asia Pacific ex Japan Index" is a free float-adjusted market capitalisation weighted index that is designed to measure the equity market performance of Asia, excluding Japan. It is reviewed quarterly and rebalanced semi-annually;
- "MSCI Emerging Markets Index" is a free float-adjusted market capitalisation index that is designed to measure equity market performance of emerging markets. It is reviewed quarterly and rebalanced semi-annually.
- "MSCI Golden Dragon Index" captures the equity market performance of large and mid-cap China securities and non-domestic China securities listed in Hong Kong and Taiwan;
- "Multi-Asset Fund" means any Fund defined as a "Multi-Asset Fund" in the relevant Supplement;
- "MXN" means Mexican pesos, the lawful currency of Mexico;
- "NASDAQ" means the market regulated by the National Association of Securities Dealers in the US;
- "Net Asset Value" or "NAV" means the Net Asset Value of the Company, or of a fund, as appropriate, calculated as described herein;
- "Net Asset Value per Share" or "NAV per Share" means in respect of any Share the Net Asset Value attributable to the Shares issued in respect of a fund or a Share Class divided by the number of Shares in issue in respect of that fund or Share Class;
- "NOK" means Norwegian Kroner, the lawful currency of Norway;
- "Non-United States person" means any of the following: (a) a natural person who is not a resident of the US; (b) a partnership, corporation or other entity, other than an entity organised principally for passive investment, organised under the laws of a non-US jurisdiction and which has its principal place of business in a non-US jurisdiction; (c) an estate or trust, the income of which is not subject to US income tax regardless of source; (d) an entity organised principally for passive investment such as a pool, investment company or other similar entity, provided that units of participation in the entity held by persons who do not qualify as Non-United States persons or otherwise as qualified eligible persons represent in the aggregate less than 10% of the beneficial interest in the entity, and that such entity was not formed principally for the purpose of facilitating investment by persons who do not qualify as Non-United States persons in a pool with respect to which the operator is exempt from certain requirements of the US Commodity Futures Trading Commission's regulations by virtue of its participants being Non-United States persons; and (e) a pension plan for the employees, officers or principals of an entity organised and with its principal place of business outside of the US;
- "NRSRO" means Nationally Recognised Statistical Rating Organisation;
- "NZD" means New Zealand Dollars, the lawful currency of New Zealand;
- "Original Lender" means an entity which, itself or through related entities, directly or indirectly, concluded the original agreement which created the obligations or potential obligations of the debtor or potential debtor giving rise to the exposures being securitised:
- "Originator" means an entity which: (a) itself or through related entities, directly or indirectly, was involved in the original agreement which created the obligations or potential obligations of the debtor or potential debtor giving rise to the exposures being securitised; or (b) purchases a third party's exposures on its own account and then securitises them;
- "OECD" means the Organisation for Economic Co-Operation and Development;
- "PF Class Shares" means Shares of any PF Share Class;

- "PF Share Classes" means any Share Class with "(PF)" in its name; such Share Classes are subject to a performance fee payable to the Investment Manager;
- "PLN" means Polish zloty, the lawful currency of Poland;
- "Portfolio Hedged Share Class" means any Share Class with "(PH)" in its name;
- "PRC" means People's Republic of China;
- "Premier Class Shares" means Shares of any Premier Share Class;
- "Premier (PF) Class Shares" means Shares of any Premier (PF) Share Class;
- "Premier (PF) Share Class" means any Share Class with "Premier (PF)" in its name;
- "Premier Share Classes" means any Share Class with "Premier" (but not "Premier (PF)") in its name;
- "Professional Investor" means an investor who possesses the experience, knowledge and expertise to make its own investment decisions and properly assess the risks that it incurs. Professional investors include, among others, entities which are required to be authorised or regulated to operate in the financial markets, large undertakings, and other institutional investors whose main activity is to invest in financial instruments;
- "Prospectus" means the Base Prospectus, the Supplements and any Supplemental Prospectuses, as amended from time to time:
- "Regulated Market" means a stock exchange or regulated market which is set out in Schedule III;
- "REIT" means real estate investment trust;
- "Repurchase Agreement" means any agreement pursuant to which a Fund transfers securities, or any rights related to a title or security, to a counterparty subject to a commitment to repurchase them at a specified price on a future date specified or to be specified;
- "Revenue Commissioners" means the Office of the Revenue Commissioners of Ireland:
- "Reverse Repurchase Agreement" means any agreement pursuant to which a Fund receives securities, or any rights related to a title or security, from a counterparty subject to a commitment to sell them back at a specific price on a future date specified or to be specified;
- "Russian Issuers" means issuers that have their seat or registered office in Russia or that conduct a predominant portion of their activities in Russia;
- "SEC" means the Securities and Exchange Commission of the US;
- "Securities Financing Transactions Regulation" means Regulation (EU) 2015/2365 of the European Parliament and of the Council of 25 November 2015 on transparency of securities financing transactions and of reuse and amending Regulation (EU) No 648/2012;
- "Securities Financing Transaction" or "SFT" means any of the following: a repurchase transaction, securities lending and securities borrowing, a buy- sell back transaction or sell-buy back transaction;
- "Securitisation" means a transaction or scheme, whereby the credit risk associated with an exposure or a pool of exposures is tranched, having all of the following characteristics: (a) payments in the transaction or scheme are dependent upon the performance of the exposure or of the pool of exposures; (b) the subordination of tranches determines the distribution of losses during the ongoing life of the transaction or scheme; (c) the transaction or scheme does not create exposures which possess all of the characteristics listed in Article 147(8) of Regulation (EU) No 575/2013;
- "Securitisation Position" means an exposure to a Securitisation;

- "Securitisation Regulation" means Regulation (EU) 2017/2402 of the European Parliament and of the Council of 12 December 2017 laying down a general framework for securitisation and creating a specific framework for simple, transparent and standardised securitisation, and amending Directives 2009/65/EC, 2009/138/EC and 2011/61/EU and Regulations (EC) No 1060/2009 and (EU) No 648/2012, as such may be amended, supplement or replaced from time to time:
- "SEK" means Swedish Kronor, the lawful currency of Sweden;
- "SGD" means Singapore Dollars, the lawful currency of the Republic of Singapore;
- "Share" or "Shares" means any share or shares in the Company;
- "Shareholder" means a holder of Shares;
- "Shareholder Servicing Agent" or "Shareholder Servicing Agents" means the Master Shareholder Servicing Agent; FTIA; Templeton Asset Management Ltd; and Franklin Templeton Securities Investment Consulting (SinoAm) Inc;
- "Shareholder Servicing Agreement" means an agreement appointing a Shareholder Servicing Agent as a shareholder servicing agent of the Company or any Fund;
- "S&P" means Standard & Poor's Corporation, the rating agency;
- "Sponsor" means a Credit Institution, whether located in the EU or not, as defined in point (1) of Article 4(1) of Regulation (EU) No 575/2013, or an investment firm as defined in point (1) of Article 4(1) of Directive 2014/65/EU other than an Originator, that: (a) establishes and manages an asset-backed commercial paper programme or other securitisation that purchases exposures from third-party entities, or (b) establishes an asset-backed commercial paper programme or other securitisation that purchases exposures from third-party entities and delegates the day-to-day active portfolio management involved in that securitisation to an entity authorised to perform such activity in accordance with Directive 2009/65/EC, Directive 2011/61/EU or Directive 2014/65/EU;
- "STRIPS" means Separate Trading of Registered Interest and Principal of Securities as more particularly described in the "STRIPS" sub-section in the "Further Information on the Securities in Which the Funds May Invest" section;
- "Sub-Investment Manager" means for each Fund any sub-investment manager or sub-investment managers indicated in the relevant Supplement and any sub-investment manager that the relevant Investment Manager may appoint in the future to manage the Fund, provided that disclosure of any such sub-investment managers appointed by the Investment Managers will be provided to Shareholders upon request and details thereof will be disclosed in the periodic reports to Shareholders, and provided further that each Sub-Investment Manager may appoint a sub-investment manager/advisor to manage/advise any portion of the assets of any Fund to which it has been appointed Sub-Investment Manager in accordance with the requirements of the Central Bank Rules;
- "Sub-Investment Management Agreement" means a sub-investment management agreement pursuant to which a Sub-Investment Manager is appointed as a sub-investment manager of a Fund;
- "Subscriber Shares" means the initial share capital of the Company subscribed for at no par value;
- "Supplemental Prospectus" means any supplemental prospectus issued by the Company in connection with a fund from time to time;
- **"Supplement"** means a supplemental prospectus to this Base Prospectus which contains specific information in relation to the individual Funds approved by the Central Bank from time to time;
- "Taxonomy Regulation" means Regulation (EU) 2020/852 of the European Parliament and of the Council of 18 June 2020 on the establishment of a framework to facilitate sustainable investment, and amending Regulation (EU) 2019/2088, as may be amended from time to time;
- "Total Asset Value" means the Net Asset Value of a Fund plus the liabilities of such Fund;

- "UCITS" means an undertaking for collective investment in transferable securities established pursuant to the UCITS Regulations;
- "UCITS Regulations" means the European Communities (Undertakings for Collective Investment in Transferable Securities) Regulations 2011 as amended and any rules from time to time adopted by the Central Bank pursuant thereto which rules are referred to as the "Central Bank Rules";
- "Umbrella Cash Account" means any single umbrella cash account in the name of the Company;
- "Unhedged Share Class" means any Share Class that does not include "(Hedged)" in its name;
- "United Kingdom" or "UK" means England, Northern Ireland, Scotland and Wales;
- "US" or "United States" means the United States of America, its territories, possessions and all other areas subject to its jurisdiction;
- "US Companies" means companies whose seat or registered office is in the United States or that conduct a predominant portion of their activities in the United States;
- "US Issuers" means issuers that have their seat or registered office is in the United States or that conduct a predominant portion of their activities in the United States;
- "US\$" or "US Dollar" or "USD" means US Dollars, the lawful currency of the US;
- "US Person" has the meaning provided in Schedule VI herein;
- "US Reportable Account" means a Financial Account held by a US Reportable Person;
- "US Reportable Person" has the meaning provided in Schedule VII herein;
- "US Taxpayer" has the meaning provided in Schedule VII herein;
- "Valuation Point" means for each Fund, the time set out in the relevant Supplement;
- "Weighted Average Life" means the average length of time to legal maturity of all of the underlying assets in a Money Market Fund reflecting the relative holdings in each asset. It is used to measure the credit risk, as the longer the reimbursement of principal is postponed, the higher is the credit risk. It is also used to limit the liquidity risk of that relevant Money Market Fund;
- "Weighted Average Maturity" means the average length of time to legal maturity or, if shorter, to the next interest rate reset to a money market rate, of all of the underlying assets in a Money Market Fund reflecting the relative holdings in each asset. It is used to measure the sensitivity of a Money Market Fund to changing money market interest rates;
- "World Bank" means the International Bank for Reconstruction and Development;
- "ZAR" means South African Rand, the lawful currency of South Africa.

#### INTRODUCTION

The Company is an open-ended investment company with variable capital organised under the laws of Ireland as a public limited company pursuant to the Companies Acts and the UCITS Regulations. It was incorporated on 13 January 1998 under registration number 278601. Its object, as set out in Clause 2 of the Company's memorandum of association, is the collective investment in transferable securities and other liquid financial assets of capital raised from the public and which operates on the basis of risk spreading.

The Company is organised in the form of an umbrella fund with segregated liability between funds. The Articles of Association provide for separate funds, each representing interests in a defined portfolio of assets and liabilities, which may be established from time to time with the prior approval of the Central Bank. The Company may from time to time create additional funds with the prior approval of the Central Bank. The investment objective and policies of the funds are outlined in a Supplemental Prospectus or a separate Prospectus, together with details of the Initial Offer Period and such other relevant information as the Directors may deem appropriate, or the Central Bank require, to be included. Each Supplemental Prospectus forms part of, and should be read in conjunction with, this Prospectus. As of the date of this Prospectus, the Company has obtained the approval of the Central Bank for five other funds of the Company, the Legg Mason Brandywine Global – US High Yield Fund, FTGF Brandywine Global – EM Macro Bond Fund, FTGF Martin Currie European Unconstrained Fund, FTGF Multi-Asset Infrastructure Income Fund and Legg Mason Western Asset US Dollar Liquidity Fund, which are offered pursuant to a separate prospectus.

Within each fund, separate Share Classes may be issued as more fully described in this Prospectus or the relevant Supplemental Prospectus. A separate portfolio of assets shall not be maintained for a Share Class. The creation of additional Share Classes must be notified to, and cleared, in advance with the Central Bank. See Schedule V for more information on the Share Classes offered by each Fund and the "Distributions" section for more information on the distribution policies of each Share Class. Each Fund may offer Share Classes designated in currencies other than the Base Currency of the Fund (see the "Currency Transactions" section for more information). Schedule IX provides information about the minimums for initial investments in the various Share Classes.

Prospective investors should consult with their legal, tax and financial advisers in relation to which Share Class would best suit their investment needs.

Further information on the Company structure, detailed investment objectives, fees and expenses, investor restrictions, investment risks and taxation are contained elsewhere within this Prospectus. Please refer to the Index page for more information.

#### FURTHER INFORMATION ON THE SECURITIES IN WHICH THE FUNDS MAY INVEST

For each Fund, the information below regarding the securities in which the Fund may invest is subject to the limitations set forth for the Fund in the description of the Fund's investment objective and policies as set out in the relevant Supplement.

#### **ASSET-BACKED SECURITIES**

Certain of the Funds may invest in asset-backed securities, which are securities that directly or indirectly represent a participation in, or are secured by and payable from, assets such as motor vehicle instalment loan contracts, home equity lines of credit, student loans, small business loans, unsecured personal loans, leases on various types of real and personal property, receivables from revolving credit (credit card) agreements, and other loans, leases or receivables relating to consumers and businesses and collateralised debt obligations (CDO) such as collateralised loan obligations (CLO) and collateralised bond obligations (CBO). Such assets are securitised through the use of trusts or special purpose corporations. A pool of assets representing the obligations often of a number of different parties collateralises asset-backed securities. Certain asset-backed securities may embed derivatives, such as options.

#### **AUSTRALIAN TRUSTS**

Australian trusts are domiciled in Australia and/or constituted under the laws of Australia. Australian trusts include property trusts, infrastructure trusts and utility trusts. Property trusts hold a portfolio of real estate assets. Investors in property trusts gain exposure to the value of the real estate owned by the trust, and the rental income received by the trust is passed along by the trust to investors via distributions. Infrastructure trusts finance, construct, own, operate and maintain different infrastructure projects, such as roads, bridges and railways. The infrastructure trusts provide distribution payments to investors periodically. Utility trusts finance, construct, own, operate and maintain different utility projects, such as water systems and telecommunication projects. Utility trusts may receive interest, royalty or lease payments from an operating entity carrying on a business, as well as dividends and returns of capital. Australian trusts may be components of stapled securities.

#### **BUSINESS DEVELOPMENT COMPANIES**

Business development companies ("BDCs") are a type of US-domiciled, closed-end investment company regulated by the 1940 Act and publicly traded on US securities exchanges. BDCs typically invest in and lend to small- and medium-sized private companies that may not have access to public equity markets for capital raising and generally operate in the healthcare, chemical and manufacturing, technology and service industries. BDCs must invest at least 70% of the value of their total assets in certain asset types, which are typically the securities of private US businesses, and must make available significant managerial assistance to the issuers of such securities. BDCs often offer a yield advantage over other types of securities, which may result, in part, from the use of leverage through borrowings or the issuance of preferred stock. Similar to an investment in other investment companies, a Fund investing in BDCs will indirectly bear its proportionate share of any management fees and other expenses charged by the BDCs in which it invests.

#### **CONVERTIBLE SECURITIES**

Convertible securities are bonds, debentures, notes, preferred stock or other securities, which may be converted into or exchanged for a prescribed amount of common stock of the same or different issuer within a particular period of time at a specified price or formula. A convertible security entitles the holder to receive interest paid or accrued on debt or the dividend paid on preferred stock until the convertible security matures or is redeemed, converted or exchanged. Before conversion, convertible securities ordinarily provide a stream of income, which generate higher yields than those of common stocks of the same or similar issuers but lower than the yield on non-convertible debt. Convertible securities are usually subordinate to non-convertible securities but rank senior to common stock or shares in a company's capital structure. The value of a convertible security is a function of (1) its yield in comparison with the yields of other securities of comparable maturity and quality that do not have a conversion privilege and (2) its worth, at market value, if converted into the underlying common stock. Convertible securities are typically issued by smaller capitalised companies whose stock prices may be volatile. The price of a convertible security often reflects such variations in the price of the underlying common stock in a way that non-convertible debt does not. A convertible security may be subject to redemption at the option of the issuer at a price established in the convertible security's governing instrument. Certain convertible securities, known as contingent convertible securities, convert to equity only upon the occurrence of a specified event, such as the stock price of the company exceeding a particular level for a certain period of time.

#### **CORPORATE DEBT SECURITIES**

Corporate debt securities are bonds, notes or debentures issued by corporations and other business organisations, including business trusts, in order to finance their credit needs. Corporate debt securities include commercial paper, which consists of freely transferable, short-term (usually from 1 to 270 days) unsecured promissory notes issued by corporations in order to finance their current operations.

Corporate debt securities may pay fixed or variable rates of interest, or interest at a rate contingent upon some other factor, such as the price of some commodity. These securities may be convertible into preferred or common equity, or may be bought as part of a unit containing common stock. In selecting corporate debt securities for a fund, each Sub-Investment Manager reviews and monitors the creditworthiness of each issuer and issue. The Sub-Investment Managers also analyse interest rate trends and specific developments, which they believe may affect individual issuers. See Schedule IV of this Prospectus for more information on the ratings of the various NRSROs.

#### **DEBT SECURITIES**

Debt securities include, but are not limited to, fixed or floating rate debt securities, bonds issued or guaranteed by corporations or governments or governmental agencies or instrumentalities thereof, central banks or commercial banks, notes (including structured notes and freely transferable promissory notes), debentures, commercial paper, Eurobonds, and convertible securities. Fixed rate debt securities are securities, which carry a fixed rate of interest, which does not fluctuate with general market conditions. Floating rate debt securities are securities that carry a variable interest rate, which is initially tied to an external index such as US Treasury Bill rates.

#### **DEPOSITARY RECEIPTS**

Depositary receipts include sponsored and unsponsored depositary receipts that are or become available, including American Depositary Receipts ("ADRs"), Global Depositary Receipts ("GDRs"), International Depositary Receipts ("IDRs") and other depositary receipts. Depositary receipts are typically issued by a financial institution ("depositary") and evidence ownership interests in a security or a pool of securities ("underlying securities") that have been deposited with the depositary. The depositary for ADRs is typically a US financial institution and the underlying securities are issued by a non-US issuer. ADRs are publicly traded on exchanges or over-the-counter in the United States and are issued through "sponsored" or "unsponsored" arrangements. In a sponsored ADR arrangement, the non-US issuer assumes the obligation to pay some or all of the depositary's transaction fees, whereas under an unsponsored arrangement, the non-US issuer assumes no obligation and the depositary's transaction fees are paid by the ADR holders. In addition, less information is available in the United States about an unsponsored ADR than about a sponsored ADR, and the financial information about a company may not be as reliable for an unsponsored ADR as it is for a sponsored ADR. In the case of GDRs and IDRs, the depositary can be a non-US or a US financial institution and the underlying securities are issued by a non-US issuer. GDRs and IDRs allow companies in Europe, Asia, the United States and Latin America to offer shares in many markets around the world, thus allowing them to raise capital in these markets, as opposed to just in their home market. The advantage of GDRs and IDRs is that shares do not have to be bought through the issuing company's home exchange, which may be difficult and expensive, but can be bought on all major stock exchanges. In addition, the share price and all dividends are converted to the shareholder's home currency. As for other depositary receipts, the depositary may be a non-US or a US entity, and the underlying securities may have a non-US or a US issuer. For purposes of a Fund's investment policies, investments in depositary receipts will be deemed to be investments in the underlying securities. Thus, a depositary receipt representing ownership of common stock will be treated as common stock. Depositary receipts purchased by a Fund may not necessarily be denominated in the same currency as the underlying securities into which they may be converted, in which case the Fund may be exposed to relative currency fluctuations.

#### **DURATION**

Duration was developed as a more precise alternative to the concept of "maturity". Traditionally, a debt obligation's maturity has been used as a proxy for the sensitivity of the security's price to changes in interest rates (which is the "interest rate risk" or "price volatility" of the security). However, maturity measures only the time until a debt obligation provides its final payment, taking no account of the pattern of the security's payments prior to maturity. In contrast, duration incorporates a bond's yield, coupon interest payments, final maturity, call and put features and prepayment exposure into one measure. Duration is the magnitude of the change in the price of a bond relative to a given change in market interest rates. Duration management is one of the fundamental tools used by certain of the Sub-Investment Managers.

Duration is a measure of the expected life of a debt obligation on a present value basis. Duration takes the length of the time intervals between the present time and the time that the interest and principal payments are scheduled or, in the case of a callable bond, the time the principal payments are expected to be received, and weights them by the present values of the cash to be received at each future point in time. For debt obligations with interest payments occurring prior to the payment of principal, duration will usually be less than maturity. In general, all else being equal, the lower the stated or coupon rate of the interest of a fixed income security, the longer the duration of the security; conversely, the higher the stated or coupon rate of a fixed income security, the shorter the duration of the security.

Holding long futures or call option positions will lengthen the duration of a Fund's portfolio. Holding short futures or put options will shorten the duration of a Fund's portfolio.

A swap agreement on an asset or group of assets may affect the duration of the portfolio depending on the attributes of the swap. For example, if the swap agreement provides a Fund with a floating rate of return in exchange for a fixed rate of return, the duration of the Fund would be modified to reflect the duration attributes of a similar security that the fund is permitted to buy.

There are some situations where even the standard duration calculation does not properly reflect the interest rate exposure of a security. For example, floating- and variable-rate securities often have final maturities of ten or more years; however, their interest rate exposure corresponds to the frequency of the coupon reset. Another example where the interest rate exposure is not properly captured by maturity is mortgage pass-through securities. The stated final maturity of such securities is generally 30 years, but current prepayment rates are more critical in determining the securities' interest rate exposure. Finally, the duration of the debt obligation may vary over time in response to changes in interest rates and other market factors.

#### **EMERGING MARKET DEBT SECURITIES**

Certain of the Funds may invest in debt securities of issuers located in Emerging Market Countries including promissory notes, bonds, bills, debentures, convertible securities warrants, bank obligations, short-term paper, loans, and promissory notes, provided such securities are transferable securities that are listed on or traded on a Regulated Market as defined in Schedule III of this Prospectus. Other bonds in which the foregoing Funds may invest may be divided into three distinct groups:

- Bonds issued as a result of a Debt Restructuring Plan: These US Dollar-denominated bonds generally have an original term to maturity in excess of 10 years and include, among others, Brazil New Money Bonds and Mexican Aztec Bonds. The issuers of the bonds are always public sector entities.
- *Eurobonds:* These bonds generally have an original maturity of less than 10 years and may be issued by public and private sector entities.
- Domestic and International Bonds under the laws of an Emerging Market Country: Although these instruments are US Dollar-denominated, they are governed by the laws of the country in which they are issued.

#### **EQUITY SECURITIES**

Equity securities include common stocks and preferred shares.

#### **EQUITY-RELATED SECURITIES**

Equity-related securities may include warrants for the acquisition of stock of the same or of a different issuer, nil or partly paid shares, corporate fixed income securities that have conversion or exchange rights permitting the holder to convert or exchange the securities at a stated price within a specified period of time to a specified number of shares of common stock, notes or certificates whose value is linked to the performance of an equity security of an issuer other than the issuer of the participation, participations that are based on revenues, sales or profits of an issuer (i.e., fixed income securities, the interest on which increases upon the occurrence of a certain event (such as an increase in the price of oil)) and common stock offered as a unit with corporate fixed income securities.

#### **EUROBONDS**

Eurobonds are fixed income securities issued by corporations and sovereign entities for sale in the Euromarket.

#### **EURODOLLAR BONDS AND YANKEE DOLLAR INSTRUMENTS**

A Eurodollar bond is a Eurobond that is denominated in US Dollars. It is a US Dollar-denominated obligation issued outside the United States by non-US corporations or other entities. A Yankee dollar instrument is US Dollar-denominated obligation issued in the United States by non-US corporations or other entities.

#### **HIGH YIELD SECURITIES**

High yield securities are medium or lower rated securities and unrated securities of comparable quality, sometimes referred to as "junk bonds". Generally, medium or lower rated securities and unrated securities of comparable quality offer a higher current yield than is offered by higher rated securities but also (i) will likely have some quality and protective characteristics that, in the judgment of the rating organisations, are outweighed by large uncertainties or major risk exposures to adverse conditions and (ii) are predominantly speculative with respect to the issuer's capacity to pay interest and repay principal in accordance with the terms of the obligation. The market values of certain of these securities also tend to be more sensitive to individual corporate developments and changes in economic conditions than higher quality bonds. In addition, medium and lower rated securities and comparable unrated securities generally present a higher degree of credit risk. The risk of loss due to default by these issuers is significantly greater because medium and lower rated securities and unrated securities of comparable quality generally are unsecured and frequently are subordinated to the prior payment of senior indebtedness. In light of these risks, a Sub-Investment Manager in evaluating the creditworthiness of an issue, whether rated or unrated, will take various factors into consideration, which may include, as applicable, the issuer's financial resources, its sensitivity to economic conditions and trends, the operating history of and the community support for the facility financed by the issue, the ability of the issuer's management and regulatory matters. In addition, the market value of securities in lower rated categories is more volatile than that of higher quality securities, and the markets in which medium and lower rated or unrated securities are traded are more limited than those in which higher rated securities are traded. The existence of limited markets may make it more difficult for a Fund to obtain accurate market quotations for purposes of valuing its portfolio and calculating its NAV. Moreover, the lack of a liquid trading market may restrict the availability of securities for a Fund to purchase and may also have the effect of limiting the ability of a Fund to sell securities at their fair value either to meet redemption requests or to respond to changes in the economy or the financial markets.

Lower rated debt obligations also present risks based on payment expectations. If an issuer calls the obligation for redemption, a Fund may have to replace the security with a lower yielding security, resulting in a decreased return for investors. Also, as the principal value of bonds moves inversely with movements in interest rates, in the event of rising interest rates the value of the securities held by a Fund may decline proportionately more than a portfolio consisting of higher rated securities. If a Fund experiences unexpected net redemptions, it may be forced to sell its higher rated bonds, resulting in a decline in the overall credit quality of the securities held by the Fund and increasing the exposure of the Fund to the risks of lower rated securities.

#### INDEXED SECURITIES, CREDIT-LINKED NOTES AND STRUCTURED NOTES

Indexed securities, credit-linked notes and structured notes are securities whose prices are determined by reference to the prices of securities, interest rates, indices, currencies, or other financial statistics. Typically they are debt securities or deposits whose value at maturity and/or coupon rate is determined by reference to a specific instrument or statistic. The performance of such securities fluctuates (either directly or inversely, depending upon the instrument) with the performance of the index, security or currency. Sometimes the two are inversely related (i.e., as the index goes up, the coupon rate goes down). Inverse floaters are an example of this inverse relationship. A Fund will only purchase inverse floaters which are transferable securities and are rated Investment Grade at the time of purchase. Credit-linked notes and structured notes are over-the-counter debt instruments. The Funds will only invest in credit-linked notes or structured notes that are transferable securities dealt in or on a Regulated Market.

#### **INFLATION-PROTECTED SECURITIES**

Inflation-protected securities are transferable securities that are structured to provide protection against inflation. The principal or interest components of inflation-protected securities are adjusted periodically according to the general movements of inflation in the country of issue. US Treasury Inflation Protected Securities ("US TIPS") are freely transferable inflation-indexed debt securities issued by the US Department of Treasury that are structured to provide protection against inflation. The US Treasury Department currently uses the Consumer Price Index for Urban Consumers, non-seasonally adjusted, as its inflation measure. Inflation-indexed bonds issued by a non-US government are generally adjusted to reflect a comparable inflation index calculated by that government. "Real return" equals total return less the estimated cost of inflation, which is typically measured by the change in an official inflation measure.

#### **LOAN PARTICIPATIONS**

Certain Funds may invest in fixed and floating rate loans arranged through private negotiations between a corporation or other type of entity and one or more financial institutions ("Lender"). Such investments are expected to be in the form of participations in, or assignment of, the loans, which may or may not be securitised ("Participations"). The Participations shall be liquid and, if unsecuritised, provide for interest rate adjustments at least every 397 days. They

are subject to the risk of default by the underlying borrower and in certain circumstances to the credit risk of the Lender if the Participation only provides for the Fund having a contractual relationship with the Lender, not the borrower. In connection with purchasing Participations, the Funds may have no right to enforce compliance by the borrower with the terms of the loan agreement relating to the loan nor any rights of set-off against the borrower. Thus, the Funds may not directly benefit from any collateral supporting the loan in which they have purchased Participations. The Funds will purchase such Participations only through recognised, regulated dealers.

#### **MASTER-LIMITED PARTNERSHIPS**

MLPs are limited partnerships or limited liability companies that typically derive income and gains from the exploration, development, storage, gathering, mining, production, processing, refining, transportation (including pipelines transporting gas, oil or products thereof) or marketing of any mineral or natural resources. MLPs generally have two classes of owners, the general partner and the limited partners. The general partner typically controls the operations and management of the MLP through an equity interest of up to 2% in the MLP and, in many cases, ownership of common and subordinated units. Limited partners own the remainder of the partnership, through ownership of common units, and have a limited role in the partnership's operations and management. Unlike owners of common stock of a corporation, owners of common units have limited voting rights and no ability to elect directors annually. The Funds that invest in MLPs will do so by purchasing units issued to limited partners of the MLP that are publicly traded on regulated markets. Any distributions received from the MLP will be reflected in the NAV of the relevant Fund.

#### **MONEY MARKET INSTRUMENTS**

Each Fund may hold Money Market Instruments as ancillary liquid assets.

#### **MORTGAGE-BACKED SECURITIES**

Certain of the Funds may purchase mortgaged-backed securities. Mortgage-backed securities provide capital for mortgage loans to residential homeowners, including securities that represent interests in pools of mortgage loans made by lenders such as savings and loan institutions, mortgage banks, commercial banks and others. Pools of mortgage loans are assembled for sale to investors (such as the funds) by various governmental, government-related and private organisations, such as dealers. The market value of mortgage-backed securities will fluctuate as a result of changes in interest rates and mortgage loans.

Interests in pools of mortgage loans generally provide a monthly payment that consists of both interest and principal payments. In effect, these payments are a "pass through" of the monthly payments made by the individual borrowers on their residential mortgage loans, net of any fees paid to the issuer or guarantor of such securities. Additional payments are caused by repayments of principal resulting from the sale of the underlying residential property, refinancing or foreclosure, net of fees or costs that may be incurred. Some mortgage-backed securities (such as securities issued by GNMA) are described as "modified pass through" because they entitle the holder to receive all interest and principal payments owed on the mortgage pool, net of certain fees, regardless of whether the mortgagor actually makes the payment. Certain mortgage-backed securities may embed derivatives, such as options.

Mortgage-backed securities include collateralised mortgage obligations ("CMOs"), which are a type of bond secured by an underlying pool of mortgages or mortgage pass-through certificates that are structured to direct payments on underlying collateral to different series or classes of the obligations. Such investments may include, but are not limited to, one or more of the following classes of CMOs:

ADJUSTABLE RATE BONDS (ARMS): Interest rates on these classes of CMOs may increase or decrease at one or more dates in the future according to the documentation governing their issuance.

FLOATING RATE BONDS (FLOATERS): Interest rates on these classes of CMOs vary directly or inversely (although not necessarily proportionately, and may contain a degree of leverage) to an interest rate index. The interest rate is usually capped to limit the extent to which the issuer is required to over-collateralise the CMOs in the series with mortgage-related securities in order to ensure that there is sufficient cash flow to service all the classes of CMOs in that series.

PLANNED AMORTISATION BONDS OR TARGETED AMORTISATION BONDS: These classes of CMOs receive payments of principal according to a planned schedule to the extent that prepayments on the underlying mortgage-related securities occur within a broad time period ("Protection Period"). The principal is reduced only in specified amounts at specified times resulting in greater predictability of payment for the Planned Amortisation Bonds or Targeted Amortisation Bonds. If prepayments on the underlying mortgage-related securities occur at a rate greater or less than that provided for by the Protection Period, then the excess or deficiency of cash flows generated is absorbed by the

other classes of CMOs in the particular series until the principal amount of each of the other classes has been paid in full, resulting in less predictability for those other classes. The principal reduction schedule of the Planned Amortisation Bonds or Targeted Amortisation Bonds may be determined according to an interest rate index. If the index rises or falls, then more or less, respectively, of the payments on the underlying mortgage-related securities will be applied to amortise the Planned Amortisation Bonds or Targeted Amortisation Bonds. Stripped securities are created by separating bonds into their principal and interest components and selling each piece separately (commonly referred to as IOs and POs). Stripped securities are more volatile than other fixed income securities in their response to change in market interest rates. The value of some stripped securities moves in the same direction as interest rates, further increasing their volatility. The following are examples of stripped securities.

PRINCIPAL ONLY BONDS: This class of stripped CMO has the right to all principal payments from the underlying mortgage-related securities. Principal Only Bonds sell at a deep discount. The return on a Principal Only Bond increases the faster prepayments are received at par. The return on a Principal Only Bond decreases if the rate of prepayment is slower than anticipated.

INTEREST ONLY BONDS: This class of CMOs has the right to receive only payments of interest from the pool of underlying mortgage-related securities. Interest Only Bonds have only a notional principal amount and are entitled to no payments of principal. Interest Only Bonds sell at a substantial premium and therefore the return on an Interest Only Bond increases as the rate of prepayment decreases because the notional amount upon which interest accrues remains larger for a longer period of time.

A real estate mortgage investment conduit ("REMIC") is a special purpose entity that holds fixed pools of commercial or residential mortgages in trust and issues multiple classes of interests in itself and is treated like a partnership for US Federal income tax purposes with its income passed through to its interest holders. A Re-REMIC is an entity formed by the contribution of mortgage-backed securities into a new special purpose entity, which then issues securities in various tranches. A Fund may participate in the creation of a Re-REMIC as permitted by the Securitisation Regulation by contributing assets to the entity and receiving securities in return.

In the case of structured mortgage-backed securities, the interest rate or, in some cases, the principal payable at the maturity of a structured mortgage-backed security may change positively or inversely in relation to one or more interest rates, financial indices or other financial indicators ("reference prices"). A structured mortgage-backed security may be leveraged to the extent that the magnitude of any change in the interest rate or principal payable on a structured security is a multiple of the change in the reference price. Thus, structured mortgage-backed securities may decline in value due to adverse market changes in reference prices. Structured mortgage-backed securities may or may not be guaranteed by government-sponsored entities. The structured mortgage-backed securities purchased by a Fund may include interest only ("IO") and principal only ("PO") bonds (as described above), floating rate securities linked to the Cost of Funds Index ("COFI floaters"), other "lagging rate" floating rate securities, floating rate securities that are subject to a maximum interest rate ("capped floaters"), leveraged floating rate securities ("super floaters"), leveraged inverse floating rate securities ("inverse floaters"), leveraged or super IOs and POs, inverse IOs, dual index floaters and range floaters. They may also include mortgage servicing rights securities, which entitle the holder to a portion of revenue derived by companies that service mortgages.

#### **NON-PUBLICLY TRADED SECURITIES**

Non-publicly traded securities are transferable securities that are neither listed nor traded on a Regulated Market, including privately placed securities. A Fund can invest no more than 10% of its net assets in such securities. A Fund's investments in such illiquid securities are subject to the risk that should the Fund desire to sell any of these securities when a ready buyer is not available at a price that the Fund deems representative of its value, the value of the Fund's net assets could be adversely affected.

#### **PAYMENT-IN-KIND BONDS**

Payment-in-kind bonds are bonds that pay interest in the form of additional bonds of the same type.

#### **PREFERRED SHARES**

Preferred shares may pay dividends at a specific rate and generally have preference over common stock in the payment of dividends in a liquidation of assets but rank after debt securities. Unlike interest payments on debt securities, dividends on preferred shares are generally payable at the discretion of the board of directors of the issuer. The market prices of preferred shares are subject to changes in interest rates and are more sensitive to changes in the issuer's creditworthiness than are the prices of debt securities.

#### **REAL ESTATE INVESTMENT TRUSTS**

REITs are pooled investment vehicles that invest primarily in income producing real property or real property related loans or interests and are generally listed, traded or dealt in on Regulated Markets. REITs are generally classified as equity REITs, mortgage REITs or a combination of equity and mortgage REITs. Equity REITs invest their assets directly in real property and derive income primarily from the collection of rents. Equity REITs can also realise capital gains by selling properties that have appreciated in value. Mortgage REITs invest their assets in real property mortgages and derive income from the collection of interest payments.

#### **REGULATIONS SECURITIES**

Regulation S of the 1933 Act is a "safe harbour" that defines when an offering of securities is deemed to be executed outside the United States and, therefore, not subject to the registration requirement under Section 5 of the 1933 Act.

#### **ROYALTY TRUSTS**

Royalty trusts are investment vehicles that typically own rights or interests in a property that produces oil or natural gas, and typically rely on an outside company to extract the oil or gas. Royalty trusts typically have no physical operations and no management or employees. Royalty trusts generally pay out to unit holders the majority of the cash flow received from the production and sale of underlying oil or natural gas reserves. The amount of distributions paid on royalty income trust units will vary based on production levels, commodity prices and certain expenses.

#### **RULE 144A SECURITIES**

Rule 144A securities are securities that are not registered under the 1933 Act, but that can be sold to certain institutional buyers in accordance with Rule 144A under the 1933 Act.

#### **SENIOR SECURITIES**

Senior securities are those belonging to an issuance or class of debt securities that is expected by the relevant Sub-Investment Manager to rank at least senior unsecured corporate debt securities of the relevant issuer. The issue of seniority, however, may be contentious between holders of various securities in the event of claims against or the bankruptcy of an issuer, and there can be no guarantee that securities believed by the relevant Sub-Investment Manager to be senior at the time of investment will ultimately be upheld as senior. Moreover, unsecured senior securities, even if upheld as senior to other classes of debt securities, may be subordinate to general creditors and secured debt of an issuer pursuant to applicable law.

#### **STAPLED SECURITIES**

Stapled securities consist of two or more securities contractually bound together. The component securities cannot be bought or sold separately and are usually in companies and/or trusts that are related to each other. Different types of securities may be stapled together. A common type of stapled security consists of two parts: a unit in a property trust, and a share in the company that manages the trust's assets in exchange for a fee from the trust. A stapled security may also consist of a debt security and an equity security issued by the same entity. Stapled securities may provide some minor tax advantages to foreign investors over unstapled securities.

#### STEP-UP SECURITIES

Step-up securities are securities, which pay no interest initially but eventually begin to pay a coupon rate prior to maturity, which may increase at stated intervals during the life of the security. Step-up securities allow an issuer to avoid or delay the need to generate cash to meet current interest payments and, as a result, may involve greater credit risk than bonds that pay interest currently or in cash.

#### **STRIPS**

STRIPS is the acronym for Separate Trading of Registered Interest and Principal of Securities. STRIPS allow investors to hold and trade, as separate securities, the individual interest and principal components of fixed-principal notes or bonds or inflation-linked securities issued by the US Treasury. STRIPS are not issued by the US Treasury, however, but rather can be purchased through financial institutions. STRIPS are zero-coupon securities.

For example, a US Treasury note with 10 years remaining to maturity consists of a single principal payment, due at maturity, and 20 interest payments, one due every six months over a 10-year duration. When this note is converted to STRIPS form, each of the 20 interest payments and the principal payment becomes a separate security.

#### SUPRANATIONAL ORGANISATIONS

Certain Funds may invest in debt securities issued by supranational organisations such as freely transferable promissory notes, bonds and debentures. Supranational organisations are entities designated or supported by a government or governmental entity to promote economic development, and include, among others, the Asian Development Bank, the European Communities, the European Investment Bank, the Inter-American Development Bank, the International Monetary Fund, the United Nations, the World Bank and the European Bank for Reconstruction and Development. These organisations have no taxing authority and are dependent upon their members for payments of interest and principal. Moreover, the lending activities of such supranational entities are limited to a percentage of their total capital (including "callable capital" contributed by members at an entity's call), reserves and net income.

#### **VARIABLE RATE AND FLOATING RATE SECURITIES**

Variable and floating rate securities are obligations that possess a floating or variable interest rate adjustment formula. The terms of the variable or floating rate securities that a Fund may purchase provide that interest rates are adjustable at intervals ranging from daily up to six months, and the adjustments are based upon current market levels, the prime rate of a bank or other appropriate interest rate adjustment index as provided in the respective securities. Some of these securities are payable on a daily basis or on not more than seven days' notice. Others such as securities with quarterly or semi-annual interest rate adjustments may be redeemed on designated days on not more than thirty days' notice.

#### **WARRANTS AND RIGHTS**

Warrants give a Fund the right to subscribe to or purchase securities in which a Fund may invest. Rights are available to existing shareholders of a security, to enable them to maintain proportionate ownership in the security by being able to buy newly issued shares before they are offered to the public. Warrants and rights may be actively traded on secondary markets.

#### **ZERO COUPON BONDS**

Zero coupon bonds pay no interest in cash to their holder during their life, although interest is accrued during that period. Its value to an investor consists of the difference between its face value at the time of maturity and the price for which it was acquired, which is generally an amount significantly less than its face value (sometimes referred to as a "deep discount" price). Because zero coupon bonds usually trade at a deep discount, they will be subject to greater fluctuations in market value in response to changing interest rates than debt obligations of comparable maturities which make periodic distributions of interest. On the other hand, because there are no periodic interest payments to be reinvested prior to maturity, zero coupon securities eliminate reinvestment risk and lock in a rate of return to maturity.

#### **REGULATED MARKETS**

Except to the extent permitted by the UCITS Regulations, the securities in which the Funds will invest will be traded on a Regulated Market. The Regulated Markets in which the Funds may trade are listed in Schedule III hereto.

#### ADHERENCE TO INVESTMENT OBJECTIVES AND POLICIES

Any change in investment objectives and any material change in investment policies will be subject to prior written approval of all Shareholders or approval by the majority of votes of Shareholders passed at a general meeting. In accordance with the Articles of Association, Shareholders will be given twenty-one days' notice (excluding the day of posting and the day of the meeting) of such general meeting. The notice shall specify the place, day, hour, and nature of business of such meeting, as well as the proposed effective date of any changes to the investment objectives and policies. If a change in investment objectives and policies is approved by Shareholders, the change will become effective on the second Dealing Day following the approval of the change by Shareholders, or on such other date as indicated in the notice to Shareholders proposing the change.

#### INTEGRATION OF SUSTAINABILITY RISKS

The Manager has implemented a policy in respect of the integration of sustainability risks in its investment decision making-process. The Manager and/or Investment Manager(s) integrate sustainability risks and opportunities into their research, analysis and investment decision-making processes. In circumstances where an Investment Manager is appointed in respect of a particular Fund, the Manager adopts the sustainable investment policy of the relevant Investment Manager in respect of that Fund, unless the supplement for a Fund states otherwise.

Sustainability risk means an environmental, social, or governance ("ESG") event or condition, that, if it occurs, could potentially or actually cause a material negative impact on the value of a Fund's investment. Sustainability risks can

either represent a risk of their own or have an impact on other risks and may contribute significantly to risks, such as market risks, operational risks, liquidity risks or counterparty risks.

Sustainability risks, as further described in the section "Risk Factors" are important elements to consider in order to enhance long-term risk adjusted returns for investors and determine a specific Fund's strategy risks and opportunities. The Investment Manager(s) integrates sustainability risk in its investment process in respect of each Fund, unless otherwise noted in the supplement for a specific Fund. Integration of sustainability risk may vary depending on the Fund's strategy, assets and/or portfolio composition. The Manager and/or relevant Investment Managers make use of specific methodologies and databases into which ESG data from external research companies, as well as own research results, are incorporated. Assessment of sustainability risks is complex and may be based on ESG data which is difficult to obtain and incomplete, estimated, out of date or otherwise materially inaccurate. Even when identified, there can be no guarantee that these data will be correctly assessed.

To the extent that a sustainability risk occurs, or occurs in a manner that is not anticipated by the Manager and/or the relevant Investment Manager/Investment Manager's models, there may be a sudden, material negative impact on the value of an investment, and hence on the Net Asset Value of a Fund. Except where sustainability risk is not deemed relevant for a particular Fund, in which case further explanation can be found in the supplement of such Fund, such negative impact may result in an entire loss of value of the relevant investment(s) and may have an equivalent negative impact on the Net Asset Value of the Fund.

The Taxonomy Regulation is limited in its application on an initial basis to only two of the six environmental objectives – climate change mitigation and climate change adaptation, as defined under the Taxonomy Regulation.

Unless otherwise stated in a Fund's specific information sub-section below, the investments underlying a Fund do not take into account the EU criteria for environmentally sustainable economic activities, including enabling or transitional activities, within the meaning of the Taxonomy Regulation.

For each ESG-focused Fund subject to Article 8 or Article 9 of the SFDR, the Manager is integrating into investment decisions consideration of the principal adverse impacts ("PAIs") on ESG factors of each investment. Due to the size, nature and scale of the Funds not subject to Article 8 or Article 9 of the SFDR, the Manager is not integrating into investment decisions consideration of PAIs on ESG factors of each investment. Additional information on the consideration of PAIs can be found in the document "SFDR entity level statement on i) integration of sustainability risks and ii) non-consideration of principal adverse impacts of investment decisions on sustainability factors" which is available on the website: <a href="https://www.franklintempleton.lu/about-us/sustainable-investing">https://www.franklintempleton.lu/about-us/sustainable-investing</a>. The Manager will keep its position under review, on at least an annual basis.

#### **USE OF TEMPORARY DEFENSIVE MEASURES**

With respect to each Fund, in certain circumstances, on a temporary and exceptional basis, when the relevant Investment Manager or Sub-Investment Manager deems it to be in the best interests of Shareholders, the Fund may not adhere to its investment policies as disclosed in the relevant Supplement. Such circumstances include, but are not limited to, (1) when the Fund has high levels of cash as a result of subscriptions or earnings; (2) when the Fund has a high level of redemptions; (3) when the relevant Sub-Investment Manager takes temporary action to try to preserve the value of the Fund or limit losses in emergency market conditions or in the event of movements in interest rates; or (4) when all Shares of the Fund are due to be mandatorily redeemed and this has been notified to Shareholders of the Fund. In such circumstances, a Fund may hold cash or invest in Money Market Instruments, short-term debt securities issued or guaranteed by national governments located globally; short-term corporate debt securities such as freely transferable promissory notes, debentures, bonds (including zero coupon bonds), convertible and non-convertible notes, commercial paper, certificates of deposits, and bankers acceptances issued by industrial, utility, finance, commercial banking or bank holding company organizations. The Fund will only invest in debt securities that are rated at least investment grade by an NRSRO. During such circumstances, the Fund may not be pursuing its principal investment strategies and may not achieve its investment objective. The foregoing does not relieve the Funds of the obligation to comply with the regulations set forth in Schedule II.

#### **DISTRIBUTIONS**

#### **Distributing Share Classes**

The letter in parentheses at the end of the name of each Distributing Share Class indicates the frequency of dividend declarations and dividend payments, as detailed in the following table.

| Distributing Share Class Designation | Frequency of Dividend Declarations | Frequency of Dividend Payments               |
|--------------------------------------|------------------------------------|--|
| (D)                                  | Daily                              | Monthly                                      |
| (M)                                  | Monthly                            | Monthly                                      |
| (Q)                                  | Quarterly                          | Quarterly (March, June, September, December) |
| (S)                                  | Semi-Annually                      | Semi-Annually (March, September)             |
| (A)                                  | Annually                           | Annually (March)                             |

# <u>Distributing Share Classes (other than Distributing Plus (e), Distributing Plus (u) Share Classes and Distributing Plus Share Classes):</u>

For each Distributing Share Class of each Fixed Income Fund, Money Market Fund and Equity Income Fund, at the time of each dividend declaration: (1) all, or some portion of, net investment income, if any, will be declared as a dividend; and (2) all, or some portion of, realised capital gains net of realised and unrealised capital losses may be, but is not required to be, declared as a dividend.

For each Distributing Share Class of each Equity Fund (other than the Equity Income Funds) and Multi-Asset Fund, at the time of each dividend declaration: net investment income, if any, will be declared as a dividend.

#### Distributing Plus (e) and Distributing Plus (u) Share Classes:

For FTGF Brandywine Global Credit Opportunities Fund, Legg Mason Brandywine Global Sovereign Credit Fund, FTGF Western Asset Macro Opportunities Bond Fund, FTGF Western Asset US Mortgage-Backed Securities Fund, Legg Mason ClearBridge Emerging Markets Infrastructure Fund and FTGF ClearBridge Infrastructure Value Fund:

For each Distributing Plus (e) and Distributing Plus (u) Share Class: (1) all, or some portion of, net investment income, if any, will be declared as a dividend at the time of each dividend declaration; and (2) all, or some portion of, realised capital gains net of realised and unrealised capital losses may be, but is not required to be, declared as a dividend at the time of each dividend declaration; and (3) certain fees and expenses may be charged to capital rather than income.

#### For each other Fund:

For each Distributing Plus (e) and Distributing Plus (u) Share Class: (1) all, or some portion of, net investment income, if any, will be declared as a dividend at the time of each dividend declaration; and (2) all, or some portion, of, realised and unrealised capital gains net of realised and unrealised capital losses may be, but is not required to be, declared as a dividend at the time of each dividend declaration; and (3) certain fees and expenses may be charged to capital rather than income.

It should be noted that the declaration of distributions in the Distributing Plus (e) and Distributing Plus (u) Share Classes, which may charge certain fees and expense to capital rather than income, could result in the erosion of capital for investors in those Distributing Plus (e) and Distributing Plus (u) Share Classes and increased income to Shareholders will be achieved by forgoing some of the potential for future capital growth.

#### **Distributing Plus Share Classes:**

For each Distributing Plus Share Class, at the time of each dividend declaration: (1) all, or some portion of, net investment income, if any, will be declared as a dividend; and (2) all, or some portion of, realised and unrealised capital gains net of realised and unrealised capital losses may be, but is not required to be, declared as a dividend; and (3) a portion of capital may be, but is not required to be, declared as a dividend.

It should be noted that the declaration of distributions in the Distributing Plus Share Classes, which may distribute dividends out of capital, could result in the erosion of capital for investors in those Distributing Plus Share Classes and that the distributions will be achieved by forgoing the potential for future capital growth of the investment of the Shareholders of the Distributing Plus Share Classes. The value of future returns may also be diminished. This cycle may continue until all capital is depleted.

Shareholders of each Distributing Share Class may elect on the application whether or not to invest distributions in additional Shares. Distributions that are paid will be in the currency in which the Shareholder subscribed for Shares, unless the Shareholder requests otherwise. Payments will be made by wire transfer to a Shareholder's account.

## **Accumulating Share Classes**

With respect to Accumulating Share Classes, it is intended that, in the normal course of business, distributions will not be declared and that any net investment income and net gains attributable to each Accumulating Share Class will be accumulated daily in the respective NAV per Share of each respective Share Class. For each Fund, if distributions are declared and paid with respect to Accumulating Share Classes, such distributions may be made from net investment income and also, in the case of Fixed Income Funds<sup>1</sup>, Money Market Funds and Equity Income Funds,<sup>2</sup> from realised capital gains net of realised and unrealised capital losses. Shareholders will be notified in advance of any change in distribution policy for the Accumulating Share Classes.

### **INVESTMENT RESTRICTIONS**

Each Fund's investments will be limited to investments permitted by the UCITS Regulations, and if applicable, the Hong Kong regulations, the Taiwanese regulations and/or the Korean regulations, as set out in Schedule II. Each Fund is also subject to the relevant investment policies as stated in the relevant Supplement and, in the case of a conflict between such policies and the UCITS Regulations, the Hong Kong regulations, the Taiwanese regulations and/or the Korean regulations, the more restrictive limitation shall apply. In any event, the Company will comply with all the Central Bank Rules.

If the UCITS Regulations, the Hong Kong regulations, the Taiwanese regulations and/or the Korean regulations are altered during the life of the Company, the investment restrictions may be changed to take account of any such alterations and Shareholders will be advised of such changes in the next succeeding annual or half-yearly report of the relevant Fund.

Any change in the above investment restrictions shall be subject to the prior approval of the Central Bank.

The investment policies of each Fund permit investments in units or shares of other collective investment schemes within the meaning of Regulation 68(1)(e) of the UCITS Regulations. No Fund will invest in another collective investment scheme that charges a management fee of greater than 5% per annum or a performance fee of greater than 30% of the increase in the net asset value of the scheme. Such permitted investment includes investing in other funds of the Company. Notwithstanding the foregoing, no Fund may invest in another fund of the Company if the latter fund itself holds shares in other funds of the Company. If a Fund invests in another fund of the Company, no annual management or investment management fee may be charged to the investing Fund with respect to that portion of its assets invested in the other fund of the Company.

When a Fund invests in the units or shares of another collective investment scheme that is managed, directly or by delegation, by the Manager or the Fund's Investment Manager or Sub-Investment Manager (collectively the "Investment Adviser") or by any other company with which the Manager or the Fund's Investment Adviser is linked by common management or control, or by a direct or indirect holding of more than 10% of the share capital or voting rights, the Manager or Investment Adviser or other company may not charge management, subscription, conversion or redemption fees on account of the Fund's investment in the units or shares of such other collective investment scheme.

## INVESTMENT TECHNIQUES AND INSTRUMENTS AND FINANCIAL DERIVATIVE INSTRUMENTS

Subject to the conditions and within the limits from time to time laid down by the Central Bank, and except where otherwise stated in the investment objective and policies of a Fund, each Fund may engage in transactions in financial derivative instruments ("FDIs"), whether for efficient portfolio management purposes (i.e., hedging, reducing risks or costs, or increasing capital or income returns) and/or investment purposes. A list of the Regulated Markets on which the FDIs may be quoted or traded is set out in Schedule III.

<sup>1</sup> This does not apply for the FTGF Brandywine Global Credit Opportunities Fund, Legg Mason Brandywine Global Sovereign Credit Fund, FTGF Western Asset Macro Opportunities Bond Fund and FTGF Western Asset US Mortgage-Backed Securities Fund, which may only make distributions from net investment income.

<sup>&</sup>lt;sup>2</sup> This does not apply for the Legg Mason ClearBridge Emerging Markets Infrastructure Fund and FTGF ClearBridge Infrastructure Value Fund, which may only make distributions from net investment income.

The policy that will be applied to collateral arising from OTC derivative transactions or efficient portfolio management techniques relating to the Funds is to adhere to the requirements set out in "Investment Techniques and Instruments and Financial Derivative Instruments" section herein. This sets out the permitted types of collateral, level of collateral required and haircut policy and, in the case of cash collateral, the re-investment policy prescribed by the Central Bank pursuant to the UCITS Regulations. The categories of collateral which may be received by the Funds include cash and non-cash assets such as equities, debt securities and money market instruments. From time to time and subject to the requirements set out in the "Investment Techniques and Instruments and Financial Derivative Instruments" section herein, the policy on levels of collateral required and haircuts may be adjusted, at the discretion of the Investment Manager/Sub-Investment Manager, where this is determined to be appropriate in the context of the specific counterparty, the characteristics of the asset received as collateral, market conditions or other circumstances. The haircuts applied (if any) by the Investment Manager/Sub-Investment Manager are adapted for each class of assets received as collateral, taking into account the characteristics of the assets such as the credit standing and/or the price volatility, as well as the outcome of any stress tests performed in accordance with the requirements in "Investment Techniques and Instruments and Financial Derivative Instruments" section herein. Each decision to apply a specific haircut, or to refrain from applying any haircut, to a certain class of assets should be justified on the basis of this policy.

If cash collateral received by a Fund is re-invested, the Fund is exposed to the risk of loss on that investment. Should such a loss occur, the value of the collateral will be reduced and the Fund will have less protection if the counterparty defaults. The risks associated with the re-investment of cash collateral are substantially the same as the risks which apply to the other investments of the Fund. For further details see the "Risk Factors" section herein.

Direct and indirect operational costs and fees arising from the efficient portfolio management techniques of stock lending, repurchase and reverse repurchase arrangements may be deducted from the revenue delivered to the Funds (e.g., as a result of revenue sharing arrangements). All the revenues arising from such efficient portfolio management techniques, net of direct and indirect operational costs, will be returned to the relevant Fund. The entities to which direct and indirect costs and fees may be paid include banks, investment firms, broker-dealers, securities lending agents or other financial institutions or intermediaries and may be parties related to the Depositary. The revenues arising from such efficient portfolio management techniques for the relevant reporting period, together with the direct and indirect operational costs and fees incurred and the identity of the counterparty(ies) to these efficient portfolio management techniques, will be disclosed in the annual and half-yearly reports of the Funds.

# PERMITTED FDI

A Fund may invest in FDI provided that:

- (i) the relevant reference items or indices, consist of one or more of the following:
  - instruments referred to in Regulation 68(1)(a) (f) and (h) of the UCITS Regulations, including financial instruments having one or several characteristics of those assets;
  - financial indices:
  - interest rates;
  - foreign exchange rates; or
  - currencies; and
- (ii) the FDI do not expose the Fund to risks which it could not otherwise assume (e.g., gain exposure to an instrument/issuer/currency to which the Fund cannot have a direct exposure);
- (iii) the FDI do not cause the Fund to diverge from its investment objectives;
- (iv) the reference in (i) above to financial indices shall be understood as a reference to indices which fulfil the following criteria and the provisions of the Central Bank Rules:
  - (a) they are sufficiently diversified, in that the following criteria are fulfilled:
    - (i) the index is composed in such a way that price movements or trading activities regarding one component do not unduly influence the performance of the whole index;

- (ii) where the index is composed of assets referred to in Regulation 68(1) of the UCITS Regulations, its composition is at least diversified in accordance with the Regulation 71 of the UCITS Regulations; and
- (iii) where the index is composed of assets other than those referred to in Regulation 68(1) of the UCITS Regulations, it is diversified in a way which is equivalent to that provided for in Regulation 71 of the UCITS Regulations;
- (b) they represent an adequate benchmark for the market to which they refer, in that the following criteria are fulfilled:
  - (i) the index measures the performance of a representative group of underlyings in a relevant and appropriate way;
  - (ii) the index is revised or rebalanced periodically to ensure that it continues to reflect the markets to which it refers following criteria which are publicly available; and
  - (iii) the underlyings are sufficiently liquid, which allows users to replicate the index, if necessary; and
- (c) they are published in an appropriate manner, in that the following criteria are fulfilled:
  - (i) their publication process relies on sound procedures to collect prices and to calculate and to subsequently publish the index value, including pricing procedures for components where a market price is not available; and
  - (ii) material information on matters such as index calculation, rebalancing methodologies, index changes or any operational difficulties in providing timely or accurate information is provided on a wide and timely basis; and
- (v) where a Fund enters into a total return swap or invests in other financial derivative instruments with similar characteristics, the assets held by the Fund must comply with Regulations 70, 71, 72, 73 and 74 of the UCITS Regulations.

Where the composition of assets which are used as underlyings by FDI does not fulfil the criteria set out in (a), (b) or (c) above, those FDI shall, where they comply with the criteria set out in Regulation 68(1)(g) of the UCITS Regulations, be regarded as financial derivatives on a combination of the assets referred to in Regulation 68(1)(g)(i) of the UCITS Regulations, excluding financial indices.

Credit derivatives are permitted where:

- (i) they allow the transfer of the credit risk of an asset as referred to above, independently from the other risks associated with that asset;
- (ii) they do not result in the delivery or in the transfer, including in the form of cash, of assets other than those referred to in Regulation 68(1) and (2) of the UCITS Regulations;
- (iii) they comply with the criteria for OTC derivatives set out below; and
- (iv) their risks are adequately captured by the risk management process of the Fund, and by its internal control mechanisms in the case of risks of asymmetry of information between the Fund and the counterparty to the credit derivative resulting from potential access of the counterparty to non-public information on firms the assets of which are used as underlyings by credit derivatives. The Fund must undertake the risk assessment with the highest care when the counterparty to the FDI is a related party of the Fund or the credit risk issuer.

FDIs must be dealt in on a market that is regulated, operates regularly, is recognised and is open to the public in a Member State or a non-Member State, but notwithstanding this, a Fund may invest in FDI dealt in over-the-counter, "OTC derivatives" provided that:

- (i) the counterparty is (a) a Credit Institution listed in Regulation 7(2)(a) to (c) of the Central Bank Regulations; (b) an investment firm, authorised in accordance with the Markets in Financial Instruments Directive; or (c) a group company of an entity issued with a bank holding company licence from the Federal Reserve of the United States of America where that group company is subject to bank holding company consolidated supervision by the Federal Reserve;
- (ii) where a counterparty within sub-paragraphs (b) or (c) of paragraph (i): (a) was subject to a credit rating by an agency registered and supervised by ESMA that rating shall be taken into account by the Company in the credit assessment process; and (b) where a counterparty is downgraded to A-2 or below (or comparable rating) by the credit rating agency referred to in subparagraph (a) of this paragraph (ii) this shall result in a new credit assessment being conducted of the counterparty by the Company without delay;
- (iii) in the case of subsequent novation of the OTC derivative contract, the counterparty is one of: the entities set out in paragraph (i); or a CCP authorised, or recognised by ESMA, under EMIR; or, pending recognition by ESMA under Article 25 of EMIR, an entity classified as a derivatives clearing organisation by the Commodity Futures Trading Commission or a clearing agency by the SEC (both CCP);
- (iv) risk exposure to the counterparty does not exceed the limits set out in Regulation 70(1)(c) of the UCITS Regulations. The Fund shall calculate the counterparty exposure using the positive mark-to-market value of the OTC derivative with that counterparty. The Fund may net its derivative positions with the same counterparty, provided that the Fund is able to legally enforce netting arrangements with the counterparty. Netting is only permissible with respect to OTC derivative instruments with the same counterparty and not in relation to any other exposures the Fund may have to that counterparty. The Fund may take account of collateral received by the Fund in order to reduce the exposure to the counterparty, provided that the collateral meets with the requirements specified in paragraphs (3), (4), (5), (6), (7), (8), (9) and (10) of Regulation 24 of the Central Bank Regulations; and
- (v) the OTC derivatives are subject to reliable and verifiable valuation on a daily basis and can be sold, liquidated or closed by an offsetting transaction at any time at their fair value at the Fund's initiative.

Collateral received must at all times meet with the requirements set out in the Central Bank Rules.

Collateral passed to an OTC derivative counterparty by or on behalf of a Fund must be taken into account in calculating exposure of the Fund to counterparty risk as referred to in Regulation 70(1)(c) of the UCITS Regulations. Collateral passed may be taken into account on a net basis only if the Fund is able to legally enforce netting arrangements with this counterparty.

## Calculation of issuer concentration risk and counterparty exposure risk

Each Fund must calculate issuer concentration limits as referred to in Regulation 70 of the UCITS Regulations on the basis of the underlying exposure created through the use of FDI pursuant to the commitment approach. The risk exposures to a counterparty arising from OTC FDI transactions and efficient portfolio management techniques must be combined when calculating the OTC counterparty limit as referred to in Regulation 70(1)(c) of the UCITS Regulations. A Fund must calculate exposure arising from initial margin posted to and variation margin receivable from a broker relating to exchange-traded or OTC derivatives, which is not protected by client money rules or other similar arrangements to protect the Fund against the insolvency of the broker, and that exposure cannot exceed the OTC counterparty limit referred to in Regulation 70(1)(c) of the UCITS Regulations.

The calculation of issuer concentration limits as referred to in Regulation 70 of the UCITS Regulations must take account of any net exposure to a counterparty generated through a stocklending or Repurchase Agreement. Net exposure refers to the amount receivable by a Fund less any collateral provided by the Fund. Exposures created through the reinvestment of collateral must also be taken into account in the issuer concentration calculations. When calculating exposures for the purposes of Regulation 70 of the UCITS Regulations, a Fund must establish whether its exposure is to an OTC counterparty, a broker or a clearing house.

Position exposure to the underlying assets of FDI, including embedded FDI in transferable securities, money market instruments or collective investment schemes, when combined where relevant with positions resulting from direct investments, may not exceed the investment limits set out in Regulations 70 and 73 of the UCITS Regulations. When calculating issuer-concentration risk, the financial derivative instrument (including embedded financial derivative instruments) must be looked through in determining the resultant position exposure. This position exposure must be

taken into account in the issuer concentration calculations. Issuer concentration must be calculated using the commitment approach when appropriate or the maximum potential loss as a result of default by the issuer if more conservative. It must also be calculated by all Funds, regardless of whether they use VaR for global exposure purposes. This provision does not apply in the case of index based FDI provided the underlying index is one which meets with the criteria set out in Regulation 71(1) of the UCITS Regulations.

A transferable security or money market instrument embedding a FDI shall be understood as a reference to financial instruments which fulfil the criteria for transferable securities or money market instruments set out in the UCITS Regulations and which contain a component which fulfils the following criteria:

- (i) by virtue of that component some or all of the cash flows that otherwise would be required by the transferable security or money market instrument which functions as host contract can be modified according to a specified interest rate, financial instrument price, foreign exchange rate, index of prices or rates, credit rating or credit index, or other variable, and therefore vary in a way similar to a stand-alone derivative;
- (ii) its economic characteristics and risks are not closely related to the economic characteristics and risks of the host contract; and
- (iii) it has a significant impact on the risk profile and pricing of the transferable security or money market instrument.

A transferable security or a money market instrument shall not be regarded as embedding a FDI where it contains a component which is contractually transferable independently of the transferable security or the money market instrument. Such a component shall be deemed to be a separate financial instrument.

## **Risk Management and Cover Requirements**

Certain of the Funds using FDI, as indicated in the relevant Supplement, employ the "commitment approach" to measure global exposure. Each such Fund must ensure that its global exposure relating to FDI does not exceed its total NAV. Each such Fund may not therefore be leveraged, including any short positions, in excess of 100% of its NAV. To the extent permitted under the Central Bank Rules, these Funds may take account of netting and hedging arrangements when calculating global exposure. The commitment approach is detailed in these Funds' risk management procedures for FDI, which are described below under "Risk Management Process and Reporting".

Certain of the Funds using FDI, as indicated in the relevant Supplement, employ the Value-at-Risk ("VaR") method in measuring global exposure and adheres to a limit on the absolute VaR of the Fund of 20% of the Fund's NAV, or lower if so provided in the relevant Supplement. In applying the VaR method, unless otherwise provided in the relevant Supplement, the following quantitative standards are used:

- the "one-tailed" confidence level is 99%;
- the holding period is 20 days; and
- the historical observation period is longer than one year.

Each of the Funds utilising the VaR method must employ back testing and stress testing and comply with other regulatory requirements regarding the use of VaR. The VaR method is detailed in the Funds' risk management procedures for FDI, which are described below under "Risk Management Process and Reporting".

## Cover Requirements

A Fund must, at any given time, be capable of meeting all its payment and delivery obligations incurred by transactions involving FDI. Monitoring of FDI transactions to ensure they are adequately covered must form part of the risk management process of the Fund.

A transaction in FDI which gives rise, or may give rise, to a future commitment on behalf of a Fund must be covered as follows:

(i) in the case of FDI which automatically, or at the discretion of the Fund, are cash settled a Fund must hold, at all times, liquid assets which are sufficient to cover the exposure;

- (ii) in the case of FDI which require physical delivery of the underlying asset, the asset must be held at all times by a Fund. Alternatively a Fund may cover the exposure with sufficient liquid assets where:
  - the underlying assets consists of highly liquid fixed income securities; and/or
  - the Fund considers that the exposure can be adequately covered without the need to hold the underlying assets, the specific FDI are addressed in the risk management process, which is described under "Risk Management Process and Reporting" below, and details are provided in the prospectus.

## Risk Management Process and Reporting

- (i) The Funds must employ a risk management process to enable them to accurately measure, monitor and manage the risks attached to FDI positions;
- (ii) The Funds must provide the Central Bank with details of their risk management process in respect of FDI activity. The initial filing is required to include the following information:
  - permitted types of FDI, including embedded derivatives in transferable securities and money market instruments;
  - details of the underlying risks;
  - relevant quantitative limits and how these will be monitored and enforced;
  - methods for estimating risks.

A Fund must submit a report to the Central Bank on its FDI positions on an annual basis. The report, which must contain information which reflects a true and fair view of the types of FDI used by the Fund, the underlying risks, the quantitative limits and the methods used to estimate those risks, must be submitted with the annual report of the Company. The Company must, at the request of the Central Bank, provide this report at any time.

The use of these strategies involves certain special risks, including: (1) dependence on the ability to predict movements in the prices of securities being hedged and movements in interest rates; (2) imperfect correlation between the hedging instruments and the securities or market sectors being hedged; (3) the fact that skills needed to use these instruments are different from those needed to select the Fund's securities; (4) the possible absence of a liquid market for any particular instrument at any particular time; and (5) possible impediments to effective portfolio management or the ability to meet redemption requests or other short-term obligations because of the percentage of a Fund's assets segregated to cover its obligations.

The Company shall supply to a Shareholder upon request supplementary information in relation to the quantitative risk management limits applied by it, the risk management methods used by it and any recent developments in the risk and yield characteristics for the main categories of investment.

## **INVESTMENTS IN SECURITISATIONS**

A Fund shall not invest in a Securitisation Position unless, where required by the Securitisation Regulation, the Originator, Sponsor or Original Lender retains on an ongoing basis a material net economic interest of not less than 5% in accordance with the Securitisation Regulation. Where a Fund is exposed to a Securitisation that no longer meets the requirements provided for in the Securitisation Regulation, the Manager or relevant Investment Manager shall, in the best interest of the investors in the relevant Fund, act and take corrective action, if appropriate.

#### TYPES AND DESCRIPTION OF FDI

Below are examples of the types of FDI in which the Funds may invest from time to time:

**Options:** Subject to the requirements laid down by the Central Bank, certain Funds (as indicated in the relevant Supplement) may purchase or sell exchange-traded option contracts. (including plain vanilla bond options, plain vanilla equity options, plain vanilla interest rate options, plain vanilla currency options and plain vanilla index options). "Plain vanilla" means the option is a put or call option with standard features allowing it to be traded on exchange, as opposed to options that have exotic, non-standard, features and which are typically traded over-the-counter due to their

bespoke nature. The following disclosure in this section explains how various plain vanilla options work, and also how optional delivery standby commitments and straddles work. The fact that an option is "plain vanilla" does not necessarily mean it is lower risk than a more exotic derivative.

A call option on a security (whether a bond or equity), which may be considered a "plain vanilla" bond or equity option, is a contract under which the purchaser, in return for a premium paid, has the right to buy the securities underlying the option at the specified exercise price either at expiry (European option) or at any time during the term of the option (American option). The writer (seller) of the call option, who receives the premium, has the obligation, upon exercise of the option, to deliver the underlying securities against payment of the exercise price. A put option is a contract that gives the purchaser, in return for a premium paid, the right to sell the underlying securities at the specified exercise price during the term of the option. The writer of the put, who receives the premium, has the obligation to buy the underlying securities, upon exercise, at the exercise price. Put options may be written on condition that the relevant Fund complies with the cover requirements described above under "Cover Requirements".

Certain Funds (as indicated in the relevant Supplement) may also enter into options traded over-the-counter (or OTC options). Unlike exchange-traded options, which are standardised, or "plain vanilla" as described above, with respect to the underlying instrument, expiration date, contract size, and strike price, the terms of OTC options generally are established through negotiation with the other party to the option contract. While this type of arrangement allows a Fund great flexibility to tailor the option to its needs, OTC options generally involve greater risk than exchange-traded options, which are guaranteed by clearing organisations of the exchanges where they are traded.

The purchase of call options can serve as a long hedge, and the purchase of put options can serve as a short hedge. Writing put or call options can enable a Fund to enhance yield by reason of the premiums paid by the purchasers of such options. Writing call options can serve as a limited short hedge, because declines in the value of the hedged investment would be offset to the extent of the premium received for writing the option. However, the Fund may also suffer a loss as a result of writing options. For example, if the market price of the security underlying a put option declines to less than the exercise price of the option, minus the premium received, the Fund would suffer a loss.

A Fund may effectively terminate its right or obligation under an option by entering into a closing transaction. For example, the Fund may terminate its obligation under a call or put option that it had written by purchasing an identical call or put option – this is known as a closing purchase transaction. Conversely, the Fund may terminate a position in a put or call option it had purchased by writing an identical put or call option – this is known as a closing sale transaction. Closing transactions permit the Fund to realise profits or limit losses on an option position prior to its exercise or expiration. There can be no assurance that it will be possible for a Fund to enter into any closing transaction.

A type of put is an "optional delivery standby commitment", which is entered into by parties selling debt securities to the Fund. An optional delivery standby commitment gives the Fund the right to sell the security back to the seller on specified terms. This right is provided as an inducement to purchase the security.

Certain Funds (as indicated in the relevant Supplement) may purchase and write covered straddles on securities, currencies or bond indices. A long straddle is a combination of a call and a put option purchased on the same security, index or currency where the exercise price of the put is less than or equal to the exercise price of the call. The Fund would enter into a long straddle when its Sub-Investment Manager believes that it is likely that interest rates or currency exchange rates will be more volatile during the term of the options than the option pricing implies. A short straddle is a combination of a call and a put written on the same security, index or currency where the exercise price of the put is less than or equal to the exercise price of the call. In a covered short straddle, the same issue of security or currency is considered cover for both the put and the call that the Fund has written. The Fund would enter into a short straddle when the Sub-Investment Manager believes that it is unlikely that interest rates or currency exchange rates will be volatile during the term of the option as the option pricing implies. In such cases, the Fund will segregate cash and/or appropriate liquid securities equivalent in value to the amount, if any, by which the put is "in the money", that is, the amount by which the exercise price of the put exceeds the current market value of the underlying security.

Puts and calls on indices, which may be considered "plain vanilla" index options due to their standardised nature, are similar to puts and calls on securities (described above) or futures contracts (described below), except that all settlements are in cash and gain or loss depends on changes to the index in question rather than on price movements in individual securities or futures contracts. When a Fund writes a call on an index, it receives a premium and agrees that, prior to the expiration date, the purchase of the call, upon exercise of the call, will receive from the Fund an amount of cash if the closing level of the index upon which the call is based is greater than the exercise price of the call. The amount of cash is equal to the difference between the closing price of the index and the exercise price of the

call times a specified multiple ("multiplier"), which determines the total cash value for each point of such difference. When a Fund buys a put on an index, it pays a premium and has the right, prior to the expiration date, to require the seller of the put, upon the Fund's exercise of the put, to deliver to the Fund an amount of cash if the closing level of the index upon which the put is based is less than the exercise price of the put, which amount of cash is determined by the multiplier, as described above for calls. When the Fund writes a put on an index, it receives a premium and the purchaser of the put has the right, prior to the expiration date, to require the Fund to deliver to it an amount of cash equal to the difference between the closing level of the index and exercise price times the multiplier if the closing level is less than the exercise price.

A call option on an interest rate, which may be considered a plain vanilla interest rate option, gives the holder the right, but not the obligation, to benefit from rising interest rates. A put option on an interest rates gives the holder the right, but not the obligation, to benefit from falling interest rates. Interest rate options are cash settled.

Puts and calls on currencies may be transacted either on exchanges or the OTC market. A put option on a currency gives the purchaser of the option the right to sell a currency at the exercise price until the option expires. A call option on a currency gives the purchaser of the option the right to purchase the currency at the exercise price until the option expires.

Futures and Options on Futures: Subject to the requirements laid down by the Central Bank, certain Funds (as indicated in the relevant Supplement) may enter into certain types of futures contracts or options on futures contracts. The sale of a futures contract creates an obligation by the seller to deliver the type of financial instrument called for in the contract in a specified delivery month for a stated price. The purchase of a futures contract creates an obligation by the purchaser to pay for and take delivery of the type of financial instrument called for in the contract in a specified delivery month, at a stated price. The purchase or sale of a futures contract differs from the purchase or sale of a security or option in that no price or premium is paid or received. Instead, an amount of cash, US Government Securities or other liquid assets generally not exceeding 5% of the face amount of the futures contract must be deposited with the broker. This amount is known as initial margin. Subsequent payments to and from the broker, known as variation margin, are made on a daily basis as the price of the underlying futures contract fluctuates making the long and short positions in the futures contract more or less valuable, a process known as "marking to market." In most cases futures contracts are closed out before the settlement date without the making or taking of delivery. Closing out a futures contract sale is effected by purchasing a futures contract for the same aggregate amount of the specific type of financial instrument or commodity and the same delivery date. If the price of the initial sale of the futures contract exceeds the price of the offsetting purchase, the seller is paid the difference and realises a gain. Conversely, if the price of the offsetting purchase exceeds the price of the initial sale, the seller realises a loss. Similarly, the closing out of a futures contract purchase is effected by the purchaser entering into a futures contract sale. If the offsetting sale price exceeds the purchase price, the purchaser realises a gain, and if the purchase price exceeds the offsetting sale price, a loss will be realised.

Futures strategies can be used to change the duration of a Fund's portfolio. If the relevant Sub-Investment Manager wishes to shorten the duration of the Fund's portfolio, the Fund may sell an interest rate, index or debt futures contract or a call option thereon, or purchase a put option on that futures contract. If the Sub-Investment Manager wishes to lengthen the duration of the Fund's portfolio, the Fund may buy a debt futures contract or call option thereon, or sell a put option thereon.

An interest rate, currency, or index futures contract provides for the future sale or purchase of a specified quantity of a financial instrument, currency or the cash value of an index at a specified price and time. A futures contract on an index is an agreement pursuant to which a party agrees to pay or receive an amount of cash equal to the difference between the value of the index at the close of the last trading day of the contract and the price at which the index contract was originally written. In variance futures contracts, the counterparties' obligation is based upon the volatility of a reference index. These futures are similar to volatility or variance swaps, as discussed below under "Swaps".

Futures contracts may also be used for other purposes such as to simulate full investment in underlying securities while retaining a cash balance for efficient portfolio management purposes, as a substitute for direct investment in a security, to facilitate trading, to reduce transaction costs, or to seek higher investment returns when a futures contract or option is priced more attractively than the underlying security or index.

**Swaps:** Subject to the requirements laid down by the Central Bank, certain Funds (as indicated in the relevant Supplement) may enter into transactions in swaps (including credit default swaps, interest rate swaps (including non-deliverable), inflation swaps, total return swaps, swaptions, currency swaps (including non-deliverable), contracts for differences, volatility swaps and spread locks) or options on swaps. An interest rate swap involves the exchange by a

Fund with another party of their respective commitments to pay or receive cash flows (e.g., an exchange of floating rate payments for fixed-rate payments). The purchase of a cap entitles the purchaser, to the extent that a specified index exceeds a predetermined value, to receive payments on a notional principal amount from the party selling the cap. The purchase of a floor entitles the purchaser, to the extent that a specified index falls below a predetermined value, to receive payments on a notional principal amount from the party selling the floor. A collar combines elements of buying a cap and selling a floor. A collar is created by purchasing a cap or floor and selling the other. The premium due for the cap (or floor as appropriate) is partially offset by the premium received for the floor (or cap as appropriate), making the collar an effective way to hedge risk at low cost. Spread locks are contracts that guarantee the ability to enter into an interest rate swap at a predetermined rate above some benchmark rate. A non-deliverable swap is one in which the payments to be exchanged are in different currencies, one of which is a thinly traded or non-convertible currency, and the other is a freely convertible, major currency. At each payment date, the payment due in the non-convertible currency is exchanged into the major currency at a daily reference rate, and net settlement is made in the major currency. A swaption is a contract that gives a counterparty the right (but not the obligation) in return for payment of a premium, to enter into a new swap agreement or to shorten, extend, cancel or otherwise modify an existing swap agreement, at some designated future time on specified terms.

Certain Funds (as indicated in the relevant Supplement) may enter into credit default swap agreements, provided that (i) the credit default swap agreement must be subject to daily valuation by the Funds and independently verified at least weekly, and (ii) the risks attached to the credit default swap must be independently assessed on a half-yearly basis and the report must be submitted to the Directors for review. A Fund may be either the buyer or seller in a credit default swap transaction. The "buyer" in a credit default contract is obligated to pay the "seller" a periodic stream of payments over the term of the contract provided that no event of default on an underlying reference obligation has occurred. If a Fund is a buyer and no event of default occurs, the Fund will lose its investment and recover nothing. On the other hand, if the Fund is a buyer and an event of default does occur, the Fund (the buyer) will receive the full notional value of the reference obligation that may have little or no value. Conversely, if the Fund is a seller and an event of default occurs, the Fund (the seller) must pay the buyer the full notional value, or "par value", of the reference obligation in exchange for the reference obligation. As a seller, a Fund receives a fixed rate of income throughout the term of the contract, which typically is between six months and ten years, provided that there is no default event. If an event of default occurs, the seller must pay the buyer the full notional value of the reference obligation.

Total return swaps are derivative agreements under which one counterparty transfers the total economic performance, including income from interest and fees, gains and losses from price movements, and credit losses of a reference obligation to another counterparty for investment and efficient portfolio management purposes. Through the swap the Fund may take a long or short position in the underlying asset(s), which may constitute a single security or a basket of securities. Exposure through the swap closely replicates the economics of physical shorting (in the case of short positions) or physical ownership (in the case of long positions), but in the latter case without the voting or beneficial ownership rights of direct physical ownership. If a Fund invests in total return swaps or other FDI with the same characteristics, the underlying asset or index may be comprised of equity or debt securities, money market instruments or other eligible investments which are consistent with the investment objective and policies of the Fund. The counterparties to such transactions are typically banks, investment firms, broker-dealers, collective investment schemes or other financial institutions or intermediaries. The risk of the counterparty defaulting on its obligations under the total return swap and its effect on investor returns are described in the section entitled "Risk Factors". The counterparties to total return swaps entered into by a Fund will not assume any discretion over the composition or management of the Fund's investment portfolio or over the underlying of the FDIs, and the counterparty's approval is not required in relation to any portfolio transactions by the Fund.

In a volatility swap, also known as a forward volatility agreement, the counterparties agree to make payments in connection with changes in the volatility (*i.e.*, the magnitude of change over a specified period of time) of an underlying reference instruments, such as a currency, rate, index, security or other financial instrument. Volatility swaps permit the parties to attempt to hedge volatility risk and/or take positions on the projected future volatility of an underlying reference instrument. For example, a Fund may enter into a volatility swap in order to take the position that the reference instrument's volatility will increase over a particular period of time. If the reference instrument's volatility increases over the specified time period, the Fund will receive a payment from its counterparty based upon the amount by which the reference instrument's realised volatility level exceeds a volatility level agreed between the parties. If the reference instrument's volatility does not increase over the specified time period, the Fund will make a payment to the counterparty based upon the amount by which the reference instrument's realised volatility level falls below the volatility level agreed upon by the parties. Payments on a volatility swap will be greater if they are based upon the mathematical square of volatility (i.e., the measured volatility multiplied by itself, which is referred to as "variance"). This type of volatility swap is frequently referred to as a variance swap.

A contract for difference ("CFD") is an agreement between a buyer and a seller to exchange the difference between the current price of an underlying asset (a security, currency, index, etc.) and its price when the contract is closed. If the difference is negative when the contract is closed, the buyer pays to the seller.

Swap agreements, including caps, floors and collars, can be individually negotiated and structured to include exposure to a variety of different types of investments or market factors. Depending on their structure, swap agreements may increase or decrease the overall volatility of a Fund's investments and its share price and yield because, and to the extent, these agreements affect the Fund's exposure to long- or short-term interest rates, foreign currency values, mortgage-backed securities values, corporate borrowing rates or other factors such as security prices or inflation rates. Swap agreements will tend to shift a Fund's investment exposure from one type of investment to another. For example, if a Fund agrees to exchange payments in US Dollars for payments in the currency of another country, the swap agreement would tend to decrease the Fund's exposure to US interest rates and increase its exposure to the other country's currency and interest rates. Caps and floors have an effect similar to buying or writing options.

Forward Currency Exchange Contracts: Certain Funds (as indicated in the relevant Supplement) using FDI may employ techniques and instruments that are intended to provide protection against exchange risks in the context of the management of its assets and liabilities (i.e., currency hedging) by gaining an exposure to one or more foreign currencies or otherwise altering the currency exposure characteristics of securities held by a Fund (i.e., active currency positions). Certain Funds (as indicated in the relevant Supplement) may also employ such techniques and instruments for the purpose of attempting to enhance the Fund's return.

A forward currency exchange contract, which involves an obligation to purchase or sell a specific currency at a future date at a price set at the time of the contract, reduces a Fund's exposure to changes in the value of the currency it will deliver and increases its exposure to changes in the value of the currency it will receive for the duration of the contract. The effect on the value of a Fund is similar to selling securities denominated in one currency and purchasing securities denominated in another currency. A contract to sell currency would limit any potential gain, which might be realised if the value of the hedged currency increases. A non-deliverable forward currency exchange contract (a "non-deliverable forward") is a cash-settled contract on a thinly traded or non-convertible currency. The latter currency is specified against a freely convertible, major currency, and the contract is for a fixed amount of the non-convertible currency, on a specified due date, and at an agreed forward rate. At maturity, the daily reference rate is compared with the agreed forward rate, and the difference must be paid in the convertible currency on the value date.

Certain Funds (as indicated in the relevant Supplement) may enter into forward currency exchange contracts, both deliverable and non-deliverable, to hedge against exchange risk, to increase exposure to a currency, to shift exposure to currency fluctuations from one currency to another, or to enhance return. Each Fixed Income Fund may also enter into options on forward currency exchange contracts, both deliverable and non-deliverable, which in exchange for a premium gives the Fund the option, but not the obligation, to enter into such a contract at some time before a specified date.

Suitable hedging transactions may not be available in all circumstances and there can be no assurance that a Fund will engage in such transactions at any given time or from time to time. Also, such transactions may not be successful and may eliminate any chance for a Fund to benefit from favourable fluctuations in relevant foreign currencies. A Fund may use one currency (or a basket of currencies) to hedge against adverse changes in the value of another currency (or a basket of currencies) when exchange rates between the two currencies are positively correlated.

Asset-Backed Securities, Convertible Securities, Mortgage-Backed Securities, Structured Notes, Warrants and Rights: Please see the section entitled "Further Information on the Securities in Which the Funds May Invest" for further information in relation to these securities.

Low Exercise Price Warrants ("LEPWs"): LEPWs are equity call products with an exercise price that is very low relative to the market price of the underlying instrument at the time of issue. The buyer of an LEPW effectively pays the full value of the underlying instrument at the outset. LEPWs are designed to replicate the economic exposure of buying a security directly in certain emerging markets. They are typically used where local market access via a local securities account is not available or desirable.

**Financial Indices:** Certain Funds (as indicated in the relevant Supplement) may use FDI which relate to indices meeting the eligibility requirements of the Central Bank. Details of the eligible indices to which the Funds have exposure shall be available at the Investment Manager's websitehttps://www.franklinresources.com/all-sites. Additional information on such indices is available on request from the Investment Manager.

#### **TBA ROLL TRANSACTIONS**

A Fund may enter into to-be-announced ("TBA") roll transactions with respect to mortgage-backed securities issued by GNMA, FNMA and FHLMC. In a TBA roll transaction, a Fund sells a mortgage security to a financial institution, such as a bank or broker-dealer, and simultaneously agrees to purchase a similar security from the institution at a later date at an agreed upon price. While having similar traits, such as coupon rate, the securities purchased are determined by the counterparty in the transaction and will not necessarily be the same securities sold. During the period between the sale and repurchase, the relevant Fund will not be entitled to receive interest and principal payments on the securities sold. Proceeds of the sale will be invested in short-term instruments, and the income from these instruments, together with any additional fee income received on the sale, will generate return for the relevant Fund exceeding the yield on the securities sold. TBA roll transactions include the risk that the quality of the securities received (purchased) is worse than those sold. A Fund may not enter into TBA roll transactions with respect to securities which it does not own.

A Fund may enter into a TBA roll transaction only in accordance with normal market practice and provided that consideration obtained under the transaction is in the form of cash. A Fund may only enter into a TBA roll transaction with counterparties which are rated A-2 or P-2 or better by S&P or Moody's or given an equivalent rating by any other NRSRO. Until settlement of a TBA roll transaction, the repurchase price for the underlying security must at all times be in the custody of the Depositary.

## WHEN-ISSUED, DELAYED DELIVERY AND FORWARD COMMITMENT SECURITIES

A Fund may purchase securities on a "when-issued" basis and may purchase or sell securities on a "forward commitment" basis. The price, which is generally expressed in yield terms, is fixed at the time the commitment is made, but delivery and payment for the securities take place at a later date.

When-issued securities and forward commitments may be sold prior to the settlement date, but a Fund will usually enter into when-issued and forward commitments, only with the intention of actually receiving or delivering the securities or to avoid currency risk, as the case may be. No income accrues on securities, which have been purchased pursuant to a forward commitment or on a when-issued basis prior to delivery of the securities. Due to fluctuations in the value of securities purchased or sold on a when-issued or delayed-delivery basis, the yields obtained on such securities may be higher or lower than the yields available in the market on the dates when the securities are actually delivered to the buyers. If a Fund disposes of the right to acquire a when-issued security prior to its acquisition or disposes of its right to deliver or receive against a forward commitment, the Fund may incur a gain or loss. There is a risk that the securities may not be delivered and that the Fund may incur a loss.

#### REPURCHASE AGREEMENTS, REVERSE REPURCHASE AGREEMENTS AND STOCKLENDING AGREEMENTS

A portion of each Fund's assets may be held in ancillary liquid assets. Where indicated in the investment policies of a Fund, for efficient portfolio management purposes, a Fund may enter into Repurchase Agreements, Reverse Repurchase Agreements and stocklending agreements subject to the conditions and limits set out in the Central Bank Rules. A Fund may also lend securities to a counterparty approved by the Investment Manager or Sub-Investment Manager. The Funds may enter into Repurchase Agreements, Reverse Repurchase Agreements and stocklending agreements for efficient portfolio management purposes.

Techniques and instruments which relate to transferable securities or money market instruments and which are used for the purpose of efficient portfolio management shall be understood as a reference to techniques and instruments which fulfil the following criteria:

- (i) they are economically appropriate in that they are realised in a cost-effective way;
- (ii) they are entered into for one or more of the following specific aims:
  - (a) reduction of risk;
  - (b) reduction of cost;
  - (c) generation of additional capital or income for the Fund with a level of risk which is consistent with the risk profile of the Fund and the risk diversification rules set out in Regulation 71 of the UCITS Regulations;
- (iii) their risks are adequately captured by the risk management process of the Fund; and

(iv) they cannot result in a change to the Funds' declared investment objective or add substantial supplementary risks in comparison to the general risk policy as described in its sales documents.

Repurchase Agreements and Reverse Repurchase Agreements (collectively, "repo agreements") and stocklending agreements may only be effected in accordance with normal market practice.

All assets received by a Fund (other than a Money Market Fund) in the context of efficient portfolio management techniques should be considered as collateral and should comply with the criteria set down below. Specific rules apply to Money Market Funds and are set out in each Money Market Fund's Supplement.

Collateral must, at all times, meet with the following criteria:

- (i) **Liquidity:** collateral received other than cash should be highly liquid and traded on a regulated market or multilateral trading facility with transparent pricing in order that it can be sold quickly at a price that is close to pre-sale valuation. Collateral received should also comply with the provisions of Regulation 74 of the UCITS Regulations.
- (ii) **Valuation:** collateral that is received should be valued on at least a daily basis and assets that exhibit high price volatility should not be accepted as collateral unless suitably conservative haircuts are in place.
- (iii) Issuer credit quality: collateral received should be of high quality. The Fund shall ensure that:
  - (a) where the issuer was subject to a credit rating by an agency registered and supervised by ESMA that rating shall be taken into account by the Company in the credit assessment process; and
  - (b) where an issuer is downgraded below the two highest short-term credit ratings by the credit rating agency referred to in sub-paragraph (a) this shall result in a new credit assessment being conducted of the issuer by the Fund without delay;
- (iv) **Correlation:** collateral received should be issued by an entity that is independent from the counterparty. There should be a reasonable ground for the Fund to expect that the collateral would not display a high correlation with the performance of the counterparty.

### (v) Diversification (asset concentration):

- (a) Subject to sub-paragraph (b) below, collateral should be sufficiently diversified in terms of country, markets and issuers with a maximum exposure to a given issuer of 20% of the Fund's NAV. When Funds are exposed to different counterparties, the different baskets of collateral should be aggregated to calculate the 20% limit of exposure to a single issuer;
- (b) it is intended that a Fund may be fully collateralised in different transferable securities and money market instruments issued or guaranteed by a Member State, one or more of its local authorities, a third country, or a public international body to which one or more Member States belong. The Fund should receive securities from at least six different issues, but securities from any single issue should not account for more than 30% of the Fund's NAV. The Member States, local authorities, third countries, or public international bodies or issuing or guaranteeing securities which the Fund is able to accept as collateral for more than 20% of its NAV shall be drawn from the following list:
  - OECD Governments (provided the relevant issues are investment grade), Government of the People's Republic of China, Government of Brazil (provided the issues are of investment grade), Government of India (provided the issues are of investment grade), Government of Singapore, European Investment Bank, European Bank for Reconstruction and Development, International Finance Corporation, IMF, Euratom, The Asian Development Bank, ECB, Council of Europe, Eurofima, African Development Bank, the World Bank, The Inter American Development Bank, EU, Federal National Mortgage Association (Fannie Mae), Federal Home Loan Mortgage Corporation (Freddie Mac), Government National Mortgage Association (Ginnie Mae), Student Loan Marketing Association (Sallie Mae), Federal Home Loan Bank, Federal Farm Credit Bank, Tennessee Valley Authority and Straight-A Funding LLC; and
- (vi) **Immediately available:** collateral received should be capable of being fully enforced by the Fund at any time without reference to or approval from the counterparty.

Risks linked to the management of collateral, such as operational and legal risks, should be identified, managed and mitigated by the risk management process.

Collateral received on a title transfer basis should be held by the Depositary. For other types of collateral arrangement, the collateral can be held by a third party custodian which is subject to prudential supervision, and which is unrelated and unconnected to the provider of the collateral.

Non-cash collateral cannot be sold, pledged or re-invested.

Cash collateral may not be invested other than in the following:

- (a) deposits with a Credit Institution referred to in Regulation 7 of the Central Bank Regulations;
- (b) high-quality government bonds;
- (c) Repurchase Agreements provided the transactions are with a Credit Institution referred to in Regulation 7 of the Central Bank Regulations and the Fund is able to recall at any time the full amount of cash on an accrued basis;
- (d) short-term money market funds as defined in Article 2(14) of the MMF Regulation or as defined in Regulation 89 of the Central Bank Regulations where such investment was made prior to 21 January 2019.

Invested cash collateral should be diversified in accordance with the diversification requirement applicable to non-cash collateral. Invested cash collateral may not be placed on deposit with the counterparty or with any entity that is related or connected to the counterparty.

A Fund receiving collateral for at least 30% of its assets should have an appropriate stress testing policy in place to ensure regular stress tests are carried out under normal and exceptional liquidity conditions to enable the Fund to assess the liquidity risk attached to the collateral. The liquidity stress testing policy should at least prescribe the following:

- (a) design of stress test scenario analysis including calibration, certification and sensitivity analysis;
- (b) empirical approach to impact assessment, including back-testing of liquidity risk estimates;
- (c) reporting frequency and limit/loss tolerance threshold/s; and
- (d) mitigation actions to reduce loss including haircut policy and gap risk protection.

The haircut policies to be applied by the Investment Manager/Sub-Investment Manager are adapted for each class of assets received as collateral. The haircut policies will take into account the characteristics of the assets such as the credit standing or the price volatility, as well as the outcome of the stress tests performed in accordance with requirements of the Central Bank. The haircut policies are documented and each decision to apply a specific haircut, or to refrain from applying any haircut, to a certain class of assets should be justified on the basis of the relevant policy.

Where a counterparty to a repo agreement or a securities lending agreement which has been entered into by a Fund: (a) was subject to a credit rating by an agency registered and supervised by ESMA that rating shall be taken into account by the Company in the credit assessment process; and (b) where a counterparty is downgraded to A-2 or below (or comparable rating) by the credit rating agency referred to in sub-paragraph (a) this shall result in a new credit assessment being conducted of the counterparty by the Fund without delay.

A Fund should ensure that it is able at any time to recall any security that has been lent out or terminate any securities lending agreement into which it has entered.

A Fund that enters into a Reverse Repurchase Agreement should ensure that it is able at any time to recall the full amount of cash or to terminate the Reverse Repurchase Agreement on either an accrued basis or a mark-to-market basis. When the cash is recallable at any time on a mark-to-market basis, the mark-to-market value of the Reverse Repurchase Agreement should be used for the calculation of the NAV of the Fund.

A Fund that enters into a Repurchase Agreement should ensure that it is able at any time to recall any securities subject to the repurchase agreement or to terminate the repurchase agreement into which it has entered.

Repo agreements and stocklending agreements do not constitute borrowing or lending for the purposes of Regulation 103 and Regulation 111 respectively of the UCITS Regulations.

It is intended that no Fund will enter into a stocklending transaction which would cause, at the time of the loan, more than 20% of the Fund's NAV (including the value of the loans' collateral) being outstanding on loan. Up to 25% of any Fund's income from stocklending may be paid as a fee to the Company's stocklending agent.

It is intended that no Fund (other than the Money Market Funds) will enter into a repo agreement which would cause, at the time of entering into the contract, more than 25% of the Fund's NAV to be subject to repo agreements. All income from repo agreements will accrue to the relevant Fund. Specific requirements in relation to repo agreements apply to Money Market Funds, as set out in each Money Market Fund's Supplement.

#### **CURRENCY TRANSACTIONS**

Certain Funds (as indicated in the relevant Supplement) using FDI may employ techniques and instruments that are intended to provide protection against exchange risks in the context of the management of its assets and liabilities (i.e., currency hedging) by gaining an exposure to one or more foreign currencies or otherwise altering the currency exposure characteristics of securities held by a Fund (i.e., active currency positions). Certain Funds (as indicated in the relevant Supplement) may also employ such techniques and instruments for the purpose of attempting to enhance the Fund's return. The Funds may (unless otherwise indicated in the relevant Supplement) implement currency hedging strategies by using spot and forward foreign exchange contracts and currency futures, options and swap contracts. More information concerning these types of permitted FDI and the limits thereon is set forth above in the section entitled "Types and Description of FDI" and "Investment Techniques and Instruments and Financial Derivative Instruments".

For each Fund, with respect to Share Classes denominated in a currency other than the relevant Fund's Base Currency and that do not include "(Hedged)" in their name, the relevant Investment Manager and Sub-Investment Manager will not employ any techniques to hedge these Share Classes' exposure to changes in exchange rates between the Base Currency and the currency of the Share Class. As such, the NAV per Share and investment performance of such Share Classes may be affected, positively or negatively, by changes in the value of the Base Currency relative to the value of the currency in which the relevant Share Class is denominated. Similarly, performance of a Share Class may be strongly influenced by movements in currency rates because currency positions held by a Fund may not correspond with the securities positions held by the Fund. Currency conversion will take place on subscriptions, redemptions, exchanges and distributions at prevailing exchange rates.

For each Fund, it is intended, subject to the UCITS Regulations and interpretations issued by the Central Bank from time to time and except for the Index Hedged Share Classes and Portfolio Hedged Share Classes, to hedge each Hedged Share Class against movements in exchange rates between the currency of the Hedged Share Class, on the one hand, and the Base Currency, on the other hand. Such hedging administration may be carried out by the relevant Investment Manager, Sub-Investment Manager or Currency Administrator and will include the use of forward currency exchange transactions.

Notwithstanding the foregoing, there are special hedged share classes available for certain Funds managed by Brandywine Global Investment Management, LLC ("Brandywine") and the Funds managed by ClearBridge Investments (North America) Pty Limited, namely the Index Hedged Share Classes and the Portfolio Hedged Share Classes. With respect to the Index Hedged Share Classes of the Funds managed by Brandywine, it is intended to hedge back to the currency of the Share Class any exposure to a particular currency, to the extent of the latter currency's weighting in the relevant index for such Share Class as described below. To the extent that the Fund's weighted exposure to that currency is greater or less than the relevant index for such share class as described below, such relative over- or under-exposure will remain in place and be unhedged. These Index Hedged Share Classes retain a degree of exposure to the currencies that are significant to the Fund's investment strategy, which may result in performance better or worse than that of the other Hedged Share Classes, depending on changes in the market value of such currencies.

Portfolio Hedged Share Classes are offered by the FTGF ClearBridge Infrastructure Value Fund and FTGF ClearBridge Global Infrastructure Income Fund managed by ClearBridge Investments (North America) Pty Limited and each Fund managed by Brandywine.

For each such Portfolio Hedged Share Class, Brandywine, ClearBridge Investments (North America) Pty Limited or their respective delegates intend to hedge any currency exposure between the currency of the Share Class and the currencies of the investments of the Fund(s).

For each Index Hedged Share Class of the FTGF Brandywine Global High Yield Fund and the FTGF Brandywine Global Defensive High Yield Fund, the relevant index is the Bloomberg Global High Yield Index, hedged to the currency of the Index Hedged Share Class.

For each Index Hedged Share Class of the Legg Mason Brandywine Global Sovereign Credit Fund other than the BW Premier Share Classes and BW LM Share Classes, the relevant index is the Bloomberg 60/40 Sovereign Credit Index ex CNY, hedged to the currency of the Index Hedged Share Class.

For the BW Premier Share Classes and BW LM Share Classes of the Legg Mason Brandywine Global Sovereign Credit Fund that are Index Hedged Share Classes, the relevant index is the Bloomberg Global Treasury Custom Index. For these Share Classes, Brandywine will not hedge any positions held by the Fund in currencies represented in the Bloomberg EM Local Currency Government Custom Index ex CNY. If a currency is represented in both the Bloomberg EM Local Currency Government Custom Index ex CNY and the Bloomberg Global Treasury Custom Index, then for purposes of the hedging described in this paragraph, it will be considered represented in the Bloomberg EM Local Currency Government Custom Index ex CNY, and therefore positions in that currency will not be hedged.

Over-hedged and under-hedged positions, while not intended, may arise due to factors outside the control of the relevant Investment Manager, Sub-Investment Manager or Currency Administrator. Over-hedged positions shall not exceed 105% of the NAV of a particular Hedged Share Class, while under-hedged positions shall not fall short of 95% of the portion of the NAV of the Hedged Share Class which is to be hedged. Hedged positions will be monitored to ensure that hedged positions do not materially exceed or fall below the permitted level. This review will also incorporate procedures to ensure that under-hedged positions and positions materially in excess of 100% will not be carried forward month-to-month. Otherwise, a Fund will not be leveraged as a result of the transactions entered into for the purposes of hedging.

While the relevant Investment Manager, Sub-Investment Manager or Currency Administrator will attempt to hedge the risk of changes in value between the currency of the relevant Hedged Share Class, on the one hand, and the Base Currency and/or the currencies that are significant to the Fund's investment strategy depending on the strategy followed by the Investment Manager or Sub-Investment Manager with respect to the relevant Fund, on the other hand, there can be no guarantee that it will be successful in doing so. To the extent that the hedging is successful, the performance of the Hedged Share Class (either in absolute terms or relative to its hedged index) is likely to move in line with the performance of the underlying assets. Hedging transactions will be clearly attributable to a specific Share Class. All costs and gains or losses of such hedged transactions shall be borne exclusively by the relevant Hedged Share Class in a manner whereby such costs and gains or losses shall not impact the NAV of the Share Classes other than the relevant Hedged Share Class. In the case of Hedged Share Classes other than the Index Hedged Share Classes and Portfolio Hedged Share Classes, the use of Share Class hedging strategies may substantially limit Shareholders in the relevant Hedged Share Class from benefiting if the currency of the Hedged Share Class falls against the Base Currency. In the case of Index Hedged Share Classes, the use of Share Class hedging strategies may substantially limit shareholders in the relevant Hedged Share Class from benefiting if the value of the currency of the Hedged Share Class falls against the currencies that are significant to the Fund's investment strategy. In the case of Portfolio Hedged Share Classes, the Share Class hedging may substantially limit Shareholders in the relevant Hedged Share Class from benefiting if the value of the currency of the Hedged Share Class falls against the currencies to which the Fund's portfolio is exposed (other than the Share Class currency).

#### SECURITIES FINANCING TRANSACTIONS REGULATION

Where indicated in the investment policies of a Fund, each Fund may enter into total return swaps (including contracts for differences) ("TRS") for investment and efficient portfolio management purposes, and may enter into other SFTs for efficient portfolio management purposes only. In this context, efficient portfolio management purposes include: hedging, the reduction of risk, the reduction of cost and the generation of additional capital or income for a Fund with a level of risk that is consistent with the risk profile of the relevant Fund.

If a Fund invests in TRS or SFTs, the relevant asset or index may be comprised of equity or debt securities, money market instruments or other eligible investments which are consistent with the investment objective and policies of the relevant Fund. For all the Funds which are allowed to invest in TRS or SFTs under their investment policies and intend to do so, the maximum proportion and expected proportion of their NAV that may be invested in these instruments is disclosed in the relevant Supplement.

A Fund shall only enter into TRS and SFTs with counterparties that satisfy the criteria (including those relating to legal status, country of origin and minimum credit rating) as set out in of Schedule II and adopted by the Investment Manager or Sub-Investment Manager.

The categories of collateral which may be received by a Fund is set out in Schedule II and includes cash and non-cash assets such as equities, debt securities and money market instruments. Collateral received by a Fund will be valued in accordance with the valuation methodology set out under the section entitled "Determination of Net Asset Value". Collateral received by a Fund will be marked-to-market daily and daily variation margins will be used.

Where a Fund receives collateral as a result of entering into TRS or SFTs, there is a risk that the collateral held by a Fund may decline in value or become illiquid. In addition, there can also be no assurance that the liquidation of any collateral provided to a Fund to secure a counterparty's obligations under a TRS or SFT would satisfy the counterparty's obligations in the event of a default by the counterparty. Where a Fund provides collateral as a result of entering into TRS or SFTs, it is exposed to the risk that the counterparty will be unable or unwilling to honour its obligations to return the collateral provided.

For a summary of certain other risks applicable to TRS and SFTs, see the sections entitled "Risks of Using Swaps", "Repurchase and Reverse Repurchase Agreements" and "Securities Lending Agreements under the "Risk Factors" section.

A Fund may provide certain of its assets as collateral to counterparties in connection with TRS and SFTs. If a Fund has over-collateralised (i.e., provided excess collateral to the counterparty) in respect of such transactions, it may be an unsecured creditor in respect of such excess collateral in the event of the counterparty's insolvency. If the Depositary or its sub-custodian or a third party holds collateral on behalf of a Fund, the relevant Fund may be an unsecured creditor in the event of the insolvency of such entity.

There are legal risks involved in entering into TRS or SFTs which may result in loss due to the unexpected application of a law or regulation or because contracts are not legally enforceable or documented correctly.

Subject to the restrictions laid down by the Central Bank as set out in Schedule II, a Fund may re-invest cash collateral that it receives. If cash collateral received by a Fund is re-invested, a Fund is exposed to the risk of loss on that investment. Should such a loss occur, the value of the collateral will be reduced and a Fund will have less protection if the counterparty defaults. The risks associated with the re-investment of cash collateral are substantially the same as the risks which apply to the other investments of the relevant Fund.

Direct and indirect operational costs and fees arising from TRS or SFTs may be deducted from the revenue delivered to the relevant Fund. All the revenues arising from such efficient portfolio management techniques, net of direct and indirect operational costs, will be returned to the relevant Fund. The entities to which direct and indirect costs and fees may be paid include banks, investment firms, broker-dealers, securities lending agents or other financial institutions or intermediaries and may be related parties to the Investment Manager a Sub-Investment Manager or the Depositary.

## **EUROPEAN BENCHMARKS REGULATION**

In respect of those Funds using benchmarks within the meaning of the Benchmarks Regulations, the Company can confirm that the benchmark administrator for each benchmark used by a Fund is included in the register maintained by ESMA under the Benchmarks Regulation. Generally, a benchmark is only deemed to be used by a fund within the meaning of the Benchmarks Regulation if it measures the performance of the fund with the purpose of tracking the return of the Benchmark (which none of the Funds do), or for purposes of defining the asset allocation of the fund.

A plan has been adopted by the Manager to address the contingency of a benchmark, which is being used within the meaning of the Benchmarks Regulation, changing materially or ceasing to be provided in accordance with the Benchmarks Regulation. Under this plan, each Investment Manager of a Fund using a benchmark is responsible for monitoring any material change to or cessation of the benchmark and for providing an alternative benchmark in advance of any contingency. Any new benchmark proposed by an Investment Manager is reviewed by the Manager to assess the benchmark's suitability for the Fund. The proposed new benchmark, if suitable, will be presented to the Manager for approval. The Company will notify Shareholders of the Fund of any change to the benchmark that has an impact on a Fund's investment policy and submit it for Shareholders' approval if this change is material. The Prospectus will be updated accordingly.

## **RISK FACTORS**

Investors' attention is drawn to the following risk factors. This does not purport to be an exhaustive list of the risk factors relating to investment in the Funds and investors' attention is drawn to the description of the instruments set out in the section entitled "Further Information on the Securities in Which the Funds May Invest".

INVESTMENT RISK: There can be no assurance that the Funds will achieve their investment objectives. The value of Shares may rise or fall, as the capital value of the securities in which a Fund invests may fluctuate. The investment income of the Funds is based on the income earned on the securities it holds, less expenses incurred. Therefore, the Funds' investment income may be expected to fluctuate in response to changes in such expenses or income. In view of the facts that a commission of up to 5% of the subscription monies may be payable on subscriptions for Shares of each of the A Share Classes (excepting the Grandfathered Share Classes) and D Share Classes and of up to 2.5% of the subscription monies of each of the E Share Classes, that a contingent deferred sales charge may be payable on redemptions of B Share Classes and C Share Classes, and that a dilution adjustment may be applied to all Share Classes of all Funds (other than Money Market Funds), the difference at any one time between the subscription and redemption price of Shares means that an investment in such Shares should be viewed as a medium- to long-term investment. Specific liquidity management procedures apply to Money Market Funds, as set out in each Money Market Fund's Supplement.

#### **RISKS OF DEBT SECURITIES:**

**Interest Rate Risk:** The value of debt securities is likely to decline in times of rising interest rates. Conversely, when rates fall, the value of these investments is likely to rise. The longer the time to maturity the greater are such variations.

**Liquidity Risk:** Debt securities may become less liquid or illiquid after purchase, particularly during periods of market turmoil. When a Fund holds illiquid investments, the Fund's portfolio may become harder to value, and if the Fund is forced to sell these investments to meet redemption requests or for other cash needs, the Fund may suffer a loss.

**Credit Risk:** The Funds are subject to credit risk (i.e., the risk that an issuer of securities will be unable to pay principal and interest when due, or that the value of a security will suffer because investors believe the issuer is less able to pay). This is broadly gauged by the credit ratings of the securities in which a Fund invests. However, ratings are only the opinions of the agencies issuing them and are not absolute guarantees as to quality.

Risk of Government Securities: Government-issued debt securities are sensitive to changes in macro policy and associated interest rate trends, political and economic instability, social unrest and potentially default. Not all government debt securities are backed by the full faith and credit of the relevant government. Some are backed only by the credit of the issuing agency, instrumentality or sponsored entity, although they may be implicitly guaranteed by the relevant government. There is a chance of default on all government securities, particularly those not backed by the full faith and credit of the relevant government.

Risk of High Yield Securities: To the extent a Fund invests in medium or low-rated securities and unrated securities of comparable quality, the Fund may realise a higher current yield than the yield offered by higher-rated securities, but investment in such securities involves greater volatility of price and risk of loss of income and principal, including the probability of default by or bankruptcy of the issuers of such securities. Low-rated and comparable unrated securities (collectively referred to as "low-rated" securities) likely have quality and protective characteristics that, in the judgment of a rating organisation, are outweighed by large uncertainties or major risk exposures to adverse conditions, and are predominantly speculative with respect to an issuer's capacity to pay interest and repay principal in accordance with the terms of the obligation. Although the prices of low-rated securities are generally less sensitive to interest rate changes than are higher-rated securities, the prices of low-rated securities may be more sensitive to adverse economic changes and developments regarding the individual issuer.

When economic conditions appear to be deteriorating, medium or low-rated securities may decline in value due to heightened concern over credit quality, regardless of the prevailing interest rates. Investors should carefully consider the relative risks of investing in high yield securities and understand that such securities are not generally meant for short-term investing.

Adverse economic developments can disrupt the market for low-rated securities, and severely affect the ability of issuers, especially highly leveraged issuers, to service their debt obligations or to repay their obligations upon maturity, which may lead to a higher incidence of default on such securities. Low-rated securities are especially affected by adverse changes in the industries in which the issuers are engaged and by changes in the financial condition of the issuers.

Highly leveraged issuers may also experience financial stress during periods of rising interest rates. In addition, the secondary market for low-rated securities, which is concentrated in relatively few market makers, may not be as liquid as the secondary market for more highly rated securities. As a result, a Fund could find it more difficult to sell these securities or may be able to sell the securities only at prices lower than if such securities were widely traded. Therefore, prices realised upon the sale of such low-rated securities, under these circumstances, may be less than the prices used in calculating the Fund's NAV.

Low-rated securities also present risks based on payment expectations. If an issuer calls an obligation for redemption, the Fund may have to replace the security with a lower yielding security, resulting in a decreased return for investors. If the Fund experiences unexpected net redemptions, it may be forced to sell its higher-rated securities, resulting in a decline in the overall credit quality of the Fund's investment portfolio and increasing the exposure of the Fund to the risks of low-rated securities.

Changes in economic conditions or developments regarding individual issuers of medium or low-rated securities are more likely to cause price volatility and weaken the capacity of such securities to make principal and interest payments than is the case for higher grade debt securities. Investment in such lower rated debt securities may limit a Fund's ability to sell such securities at fair value. Judgment plays a greater role in pricing such securities than in the case of securities having more active markets. Adverse publicity and investor perceptions, whether or not based on fundamental analysis, may also decrease the values and liquidity of lower rated debt securities, especially in a thinly traded market.

Risk of Rated and Unrated Securities: The ratings of NRSROs represent the opinions of those agencies. Such ratings are relative and subjective, and are not absolute standards of quality. Unrated debt securities are not necessarily of lower quality than rated securities, but they may not be attractive to as many buyers. The NRSROs may change, without prior notice, their ratings on particular debt securities held by a Fund, and downgrades in ratings are likely to adversely affect the price of the relevant debt securities. Investment Grade securities may be subject to the risk of being downgraded to below Investment Grade. As discussed above, such low-rated securities would generally be considered to have a higher credit risk and a greater possibility of default than more highly rated securities. If the issuer defaults, or such securities cannot be realised, or perform badly, the Fund and its shareholders may suffer substantial losses. In addition, the market for securities which are rated below Investment Grade and/or have a lower credit rating generally is of lower liquidity and less active than that for higher rated securities and a Fund's ability to liquidate its holdings in response to changes in the economy or the financial markets may be further limited by factors such as adverse publicity and investor perception.

Risk of Unsecured European Bank Debt Instruments: Certain Funds may invest in capital or senior unsecured debt issued by EU domiciled financial institutions (banks) that are being affected by the Banking Recovery & Resolution Directive (Directive 2015/59/EU, "BRRD"). The BRRD is designed to remove implicit government support and protections for credits and investors in banks capital and debt instruments and other unsecured bank financial instruments and provide resolution tools and powers when these financial institutions are failing. Unsecured debt instruments of these financial institutions are subject to the BRRD resolution regime and in the event of resolution:

- 1. the outstanding amount may be reduced to zero or the security may be converted into ordinary shares or other instruments of ownership for the purpose of stabilisation and loss absorption:
- 2. a transfer of assets to a bridge bank or in a sale of business may limit the capacity of the financial institution to meet repayment obligations;
- 3. the maturity of instruments or the interest rate under these instruments can be altered and the payments may be suspended for a certain period.

#### In addition:

 the liquidity of the secondary market in any unsecured debt instruments may be sensitive to changes in financial markets;

- existing liquidity arrangements (for example, Repurchase Agreements by the issuing financial institution) might
  not protect the relevant Funds from having to sell these instruments at substantial discount below their principal
  amount, in case of financial distress of the issuing financial institutions;
- liability holders have a right to compensation if the treatment they receive in resolution is less favourable than the treatment they would have received under normal insolvency proceedings. This assessment must be based on an independent valuation of the financial institution. Compensation payments, if any, may be considerably later than contractual payment dates (in the same way that there may be a delay in recovering value in the event of an insolvency).

RISKS OF EMERGING MARKETS: Certain of the Funds will invest in securities of companies domiciled in or conducting their principal business activities in Emerging Market Countries. Investing in Emerging Market Countries poses certain risks, some of which are set out below.

**Economic & Political Factors:** Investments in securities of issuers located in Emerging Market Countries involve special considerations and risks, including the risks associated with high rates of inflation and interest with respect to the various economies, the limited liquidity and relatively small market capitalisation of the securities markets in Emerging Market Countries, relatively higher price volatility, large amounts of external debt and political, economic and social uncertainties, including the possible imposition of exchange controls or other foreign governmental laws or restrictions which may affect investment opportunities. In addition, with respect to certain Emerging Market Countries, there is the possibility of expropriation of assets, confiscatory taxation, political or social instability or diplomatic developments that could affect investments in those countries. Moreover, individual Emerging Market economies may differ favourably or unfavourably from the economies of developed nations in such respects as growth of gross national product, rates of inflation, capital investment, resources, self-sufficiency and the balance of payments position. Certain emerging market investments may also be subject to foreign withholding taxes. These and other factors may affect the value of a Fund's shares.

The economies of some Emerging Market Countries have experienced considerable difficulties in the past. Although in certain cases there have been significant improvements in recent years, many such economies continue to experience significant problems, including high inflation and interest rates. Inflation and rapid fluctuations in interest rates have had and may continue to have very negative effects on the economies and securities markets of certain Emerging Market Countries. The development of certain emerging market economies and securities markets will require continued economic and fiscal discipline, which has been lacking at times in the past, as well as stable political and social conditions. Recovery may also be influenced by international economic conditions, particularly those in the US and by world prices for oil and other commodities. There is no assurance that economic initiatives will be successful. Certain of the risks associated with international investments and investing in smaller capital markets are heightened for investments in Emerging Market Countries. For example, some of the currencies of Emerging Market Countries have experienced steady devaluations relative to the US Dollar, and major adjustments have been made in certain of such currencies periodically. In addition, governments of certain Emerging Market Countries have exercised and continue to exercise substantial influence over many aspects of the private sector. In certain cases, the government owns or controls many companies, including the largest in the country. Accordingly, government actions in the future could have a significant effect on economic conditions in such countries, which could affect private sector companies and the value of securities in a Fund's portfolio.

Market Liquidity & Volatility: The securities markets in Emerging Market Countries are substantially smaller, less liquid and more volatile than the major securities markets in the United States and Europe. A limited number of issuers in most, if not all, securities markets in Emerging Market Countries may represent a disproportionately large percentage of market capitalisation and trading volume. Such markets may, in certain cases, be characterised by relatively few market makers, participants in the market being mostly institutional investors including insurance companies, banks, other financial institutions and investment companies. The combination of price volatility and the less liquid nature of securities markets in Emerging Market Countries may, in certain cases, affect a Fund's ability to acquire or dispose of securities at the price and time it wishes to do so, and consequently may have an adverse impact on the investment performance of the Fund.

**Information Standards:** In addition to their smaller size, lesser liquidity and greater volatility, securities markets in Emerging Market Countries are less developed than the securities markets in the US and Europe with respect to disclosure, reporting and regulatory standards. There is less publicly available information about the issuers of securities in these markets than is regularly published by issuers in the United States and in Europe. Further, corporate laws regarding fiduciary responsibility and protection of stockholders may be considerably less developed than those in the United States and Europe. Emerging market issuers may not be subject to the same accounting, auditing and

financial reporting standards as US and European companies. Inflation accounting rules in some Emerging Market Countries require, for companies that keep accounting records in the local currency for both tax and accounting purposes, that certain assets and liabilities be restated on the company's balance sheet in order to reflect the high rates of inflation to which those companies are subject. Inflation accounting may indirectly generate losses or profits for certain companies in Emerging Market Countries. Thus, statements and reported earnings may differ from those of companies in other countries, including the United States.

Custodial Risks: As the Company may invest in markets where custodial and/or settlement systems are not fully developed, the assets of the Company which are traded in such markets and which have been entrusted to subcustodians may be exposed to risk in circumstances whereby the Depositary would have no liability. The Depositary has a sub-custodial network in certain Emerging Market Countries. The Company has agreed that it will not invest in securities issued or corporations located in Emerging Market Countries until the Depositary is satisfied that it has subcustodial arrangements in place in respect of such countries. However, there is no guarantee that any arrangements made, or agreements entered into, between the Depositary and any sub-custodian will be upheld by a court of any Emerging Market Country or that any judgment obtained by the Depositary or the Company against any such subcustodian in a court of any competent jurisdiction will be enforced by a court of any Emerging Market Country.

**SAUDI ARABIA RISKS:** The ability of foreign investors (such as the Funds) to invest in Saudi Arabian issuers is relatively new and untested. Such ability could be restricted or revoked by the Saudi Arabian government at any time, and unforeseen risks could materialize due to foreign ownership in such securities. The economy of Saudi Arabia is dominated by oil exports. A sustained decrease in oil prices could negatively impact the entire Saudi economy. Investments in securities of Saudi Arabian issuers involves risks not typically associated with investments in securities of issuers in more developed countries that may negatively affect the value of the Fund's investments. Such risks include the expropriation and/or nationalisation of assets, restrictions on and government intervention in international trade, confiscatory taxation, political instability, including authoritarian and/ or military involvement in governmental decision making, armed conflict, and instability as a result of religious, ethnic and/or socioeconomic unrest. Saudi Arabia has a less developed securities market and therefore may be more likely to experience problems with the clearing and settling of trades, as well as the holding of securities by local banks, agents and depositories.

**EQUITY RISKS:** Investments in equity securities offer the potential for substantial capital appreciation. However, such investments also involve risks, including issuer, industry, market and general economic related risks. Although the Investment Manager or relevant Sub-Investment Manager will attempt to reduce these risks by utilizing various techniques described herein, adverse developments or perceived adverse developments in one or more of these areas could cause a substantial decline in the value of equity securities owned by a Fund.

**CHINA MARKET RISKS:** Certain Funds may invest in securities or instruments which have exposure to the Chinese market. The Funds may invest directly in China B-Shares or in eligible China A-Shares or eligible Chinese bonds via Shanghai-Hong Kong Stock Connect or Shenzhen-Hong Kong Stock Connect or Bond Connect as discussed below.

Investing in Chinese securities markets is subject to emerging market risks and China-specific risks, including the risk of significant change in Chinese political, social or economic policy, which may adversely affect the capital growth and performance of such investments. The Chinese legal and regulatory framework for capital markets and joint stock companies is less developed than in Developed Countries.

In addition, special risks associated with investing in Chinese securities include (a) a lower level of liquidity in China A- and B-Share markets, which are relatively smaller in terms of both combined market value and the number of A- and B-Shares available for investment as compared with other markets, which may lead to severe price volatility, (b) differences between China's accounting standards applicable to Chinese issuers and international accounting standards, (c) China's taxes, including withholding and other taxes imposed by Chinese authorities which may change from time to time (and in some cases, may have retrospective effects), and the availability of tax incentives, which may impact the financial results of Chinese issuers and the Funds' investments in such issuers, and (d) controls imposed by the Chinese authorities on foreign exchange and movements in exchange rates may impact on the operations and financial results of Chinese companies invested in by the Funds.

The Shanghai-Hong Kong Stock Connect is a securities trading and clearing linked program developed by the Stock Exchange of Hong Kong ("SEHK"), Shanghai Stock Exchange ("SSE"), China Securities Depositary and Clearing Corporation Limited ("ChinaClear") and Hong Kong Securities Clearing Company Limited ("HKSCC"). The Shenzhen-HK Stock Connect is a securities trading and clearing links program developed by SEHK, Shenzhen Stock Exchange

("SZSE"), ChinaClear and HKSCC. Shanghai-Hong Kong Stock Connect and Shenzhen-HK Stock Connect (the "Stock Connects") aim to achieve mutual stock market access between Mainland China and Hong Kong.

The Shanghai-Hong Kong Stock Connect comprises a Northbound Trading Link and a Southbound Trading Link. Under the Northbound Trading Link, Hong Kong and overseas investors (including the relevant Funds), through their Hong Kong brokers and a securities trading service company set up by SEHK, can trade eligible China A-Shares listed on the SSE ("SSE securities") by routing orders to SSE. Under the Southbound Trading Link, investors in Mainland China can trade certain SEHK-listed stocks. The two links are subject to separate daily trading quotas, limiting the maximum net buy value of cross-boundary trades on the Shanghai-Hong Kong Stock Connect each day.

The Shenzhen-Hong Kong Stock Connect comprises a Northbound Shenzhen Trading Link and a Southbound Hong Kong Trading Link. Under the Northbound Shenzhen Trading Link, Hong Kong and overseas investors (including the relevant Funds), through their Hong Kong brokers and a securities trading service company established by SEHK, can trade eligible China A-Shares listed on the SZSE ("SZSE securities") by routing orders to SZSE. Under the Southbound Hong Kong Trading Link under Shenzhen-Hong Kong Stock Connect, investors in Mainland China can trade certain SEHK-listed stocks. The two trading links are subject to separate daily trading quotas, which limit the maximum net buy value of cross-boundary trades under the Shenzhen-Hong Kong Stock Connect each day.

HKSCC and ChinaClear will be responsible for the clearing, settlement and the provision of nominee and other related services of the trades executed by their respective market participants and investors. The SSE securities and SZSE securities traded through the Stock Connects are issued in scripless form.

Although HKSCC does not claim proprietary interests in the SSE securities and SZSE securities held in its omnibus stock account, ChinaClear as the share registrar for SSE and SZSE listed companies will still treat HKSCC as a shareholder when it handles corporate actions in respect of such securities. Failure or delay by HKSCC in the performance of its duties may result in failed settlement, or the loss, of such securities and/or monies in connection with them.

Under the Stock Connects, the relevant Funds will be subject to the fees and levies imposed by SSE, SZSE, ChinaClear, HKSCC or the relevant Mainland Chinese authority when they trade and settle SSE securities and SZSE securities.

The following additional risks apply to investing via Stock Connects:

- Quota Limitations. The Stock Connects are subject to quota limitations, as detailed above. In particular, the Stock Connects are subject to a daily quota which does not relate to the relevant Funds and can only be utilised on a first-come-first-served basis. Once the remaining balance of the Northbound daily quota drops to zero or is exceeded, new buy orders will be rejected (although investors will be permitted to sell their cross-boundary securities regardless of the quota balance). Therefore, quota limitations may restrict the relevant Fund's ability to invest in SSE securities and SZSE securities through the Stock Connects on a timely basis.
- Taxation Risk. The Ministry of Finance ("MOF"), State Administration of Taxation ("SAT") and China Securities Regulatory Commission ("CSRC") jointly issued Circular Caishui [2014] No.81 ("Circular 81") and Circular Caishui [2016] No.127 ("Circular 127") on 14 November 2014 and 1 December 2016 respectively that gains derived by Hong Kong market investors (including the Funds) from China A-Shares traded through the Stock Connects would be temporarily exempted from PRC corporate income tax ("CIT") with effect from 17 November 2014 and 5 December 2016 respectively. The duration of the exemption has not been stated and is subject to termination without notice and, in the worst case, retrospectively. If the temporary exemption is withdrawn the relevant Funds would be subject to PRC CIT (generally on a withholding basis at the rate of 10%) on gains on the trading of China A-Shares through the Stock Connects, unless reduced or exempted under the relevant tax treaty. Foreign investors (including the Funds) investing in China A-Shares will be subject to a withholding income tax of 10% on all dividends or distributions received from China A-Shares companies. The PRC entity distributing the dividend is required to withhold such tax. There is no assurance that the tax policy in relation to withholding tax will not change in the future. The MOF and SAT jointly released Caishui [2016] No. 36 ("Circular 36") on 24 March 2016, which provides gains realised by foreign investors (including the Funds) from the trading of China A Shares through the Shanghai-Hong Kong Stock Connect would be exempted from Value-added Tax ("VAT"). Gains realised by foreign investors (including the Funds) from the trading of China A-shares through the Shenzhen-Hong Kong Stock Connect is also exempted from VAT pursuant to Circular 127. There is no assurance that the tax policy in relation to VAT will not change in the future. The PRC tax authorities may implement other tax rules with retrospective effect which may adversely affect the relevant Funds. The above

does not constitute tax advice and investors should consult their independent tax advisors regarding the possible tax implications with regard to their investments in the relevant Funds.

- Legal / Beneficial Ownership. The SSE securities and SZSE securities acquired by the relevant Funds via Stock Connects will be recorded in a nominee account opened by HKSCC with ChinaClear. The precise nature and rights of the relevant Funds as the beneficial owner through HKSCC as nominee is not well defined under PRC law. The exact nature and methods of enforcement of the rights and interests of the relevant Funds under PRC law are also not clear. Investors should note that HKSCC as nominee holder does not guarantee the title to the SSE securities and SZSE securities acquired via Stock Connects held through it and shall have no obligation to take any legal action to enforce any rights on behalf of the relevant Funds in the PRC or elsewhere. The relevant Funds may suffer losses in the event of insolvency of HKSCC.
- Participation in corporate actions and shareholders' meetings. HKSCC will keep participants of Central Clearing and Settlement System established and operated by HKSCC ("CCASS") informed of corporate actions of SSE securities and/or SZSE securities. Hong Kong and overseas investors (including the relevant Funds) will need to comply with the arrangement and deadline specified by their respective brokers or custodians/sub-custodians who are CCASS participants. The time for them to take actions for some types of corporate actions of SSE securities or SZSE securities (as the case may be) may be as short as one business day only. Therefore, the relevant Funds may not be able to participate in some corporate actions in a timely manner. Hong Kong and overseas investors (including the relevant Funds) will hold SSE securities and/or SZSE securities traded via the Stock Connects through their brokers or custodians/sub-custodians. According to existing Mainland China practice, multiple proxies are not available. Therefore, the relevant Funds may not be able to appoint proxies to attend or participate in shareholders' meetings in respect of the SSE securities and/or SZSE securities.
- Clearing and Settlement Risk. Should ChinaClear default, HKSCC's liabilities in Northbound trades under its
  market contracts with clearing participants will be limited to assisting clearing participants in pursuing claims
  against ChinaClear, and the relevant Funds may suffer delay in recovery or may not fully recover its losses from
  ChinaClear.
- Suspension Risk. SEHK, SSE and SZSE may suspend trading of SSE securities and SZSE securities
  purchased on the Stock Connects if necessary to ensure an orderly and fair market and that risks are managed
  prudently. Suspending Northbound trading through Stock Connects would prevent the relevant Funds from
  accessing the Mainland China market through Stock Connects.
- Differences in Trading Day. The Stock Connects will only operate on days when both the Mainland China and Hong Kong markets are open for trading and when banks in both markets are open on the corresponding settlement days. Thus, there may be occasions when it is a normal trading day for the SSE or SZSE market but the relevant Funds cannot carry out any SSE securities or SZSE securities trading via Stock Connects. The relevant Funds may be subject to a risk of price fluctuations in SSE securities and SZSE securities during such times.
- Restrictions on Selling Imposed by Front-end Monitoring. PRC regulations require that before an investor sells any share, there should be sufficient shares in the account otherwise the SSE or SZSE will reject the sell order concerned. SEHK will carry out pre-trade checking on SSE securities and SZSE securities sell orders of its participants to ensure there is no over-selling. If a Fund intends to sell certain SSE securities and SZSE securities, to the extent such securities are not kept in the Special Segregated Account (SPSA) maintained with the Central Clearing and Settlement System established and operated by HKSCC ("CCASS"), it must ensure the availability of those securities is confirmed by its broker(s) before the market opens on the day of selling ("trading day"). If not, it will not be able to sell those shares on the trading day.
- Operational Risk. The securities regimes and legal systems of the Mainland China and Hong Kong markets
  differ significantly and market participants may need to address issues arising from the differences on an ongoing basis. There is no assurance that the systems of the SEHK and market participants will function properly
  or will continue to be adapted to changes and developments in both markets. If the relevant systems fail to
  function properly, trading in both markets through the Stock Connects could be disrupted.
- Regulatory Risk. The current regulations relating to the Stock Connects are untested and there is no certainty
  as to how they will be applied. Using Stock Connects as a means of investment will result in trades being subject
  to additional restrictions to those usually traded directly on exchange, which may result to greater or more

frequent fluctuations in investment value, and the investments may be harder to liquidate. The current regulations are subject to change and there can be no assurance that the Stock Connects will not be abolished.

- Recalling of Eligible Stocks. When a stock is recalled from the scope of eligible stocks for trading via the Stock
  Connects, the stock can only be sold but is restricted from being bought. This may affect the investment portfolio
  or strategies of the relevant Funds.
- No Protection by Investor Compensation Fund. Investment in SSE securities and SZSE securities via the Stock Connects is conducted through brokers, and is subject to the risks of default by such brokers in their obligations. Investments of the relevant Funds under the Stock Connects are not covered by the Hong Kong Investor Compensation Fund.

Certain Funds may invest, directly or indirectly (including through Bond Connect), in the China Interbank Bond Market ("CIBM"). The China bond market mainly consists of the CIBM and the exchange listed bond market. The CIBM is an over-the-counter (OTC) market established in 1997. The majority of China Yuan Renminbi bond trading activity takes place in the CIBM. Products traded in this market include bonds issued both by the Chinese government and Chinese corporations. Primary risks of investing in the CIBM include price volatility and the potential lack of liquidity due to low trading volume of certain debt securities traded on such market. Funds investing in such market are therefore subject to liquidity and volatility risks and may suffer losses in trading on-shore China bonds.

To the extent that a Fund transacts in the CIBM, the Fund may also be exposed to risks associated with settlement procedures and default of counterparties. The counterparty which has entered into a transaction with the Fund may default in its obligation to settle the transaction by delivery of the relevant security or by payment for value.

Bond Connect is a cross-border bond trading and settlement system between mainland China and Hong Kong. Bond Connect comprises a Northbound Trading Link. Under the Northbound Trading Link, Hong Kong and eligible overseas investors (including the relevant Funds), may trade eligible bonds via Hong Kong.

Under the Bond Connect system, a trading order can only be executed with onshore market makers approved by the Chinese regulators as the counterparty. The debt securities purchased through Bond Connect generally may not be sold, purchased or otherwise transferred other than through Bond Connect in accordance with applicable rules. This may expose the Fund to settlement risks if its counterparty defaults. The counterparty which has entered into a transaction with the relevant Fund may default in its obligation to settle the transaction by delivery of the relevant security or by payment for value. Since the account opening for investment in the CIBM via Bond Connect has to be carried out via an offshore custody agent, the relevant Fund is subject to the risks of default or errors on the part of the offshore custody agent.

Bond Connect will be subject to regulatory risks. The relevant rules and regulations on investment via Bond Connect are subject to change which may have potential retrospective effect. In the event that the relevant Chinese authorities suspend account opening or trading via Bond Connect, the relevant Fund's ability to invest in CIBM will be limited and may have an adverse effect on the relevant Fund's performance as the relevant Fund may be required to dispose of its CIBM holdings. The relevant Fund may also suffer substantial losses as a result.

The securities acquired by the relevant Funds via Bond Connect will be recorded in a nominee account opened by the Central Moneymakers Unit of the Monetary Authority of Hong Kong ("CMU") with Shanghai Clearing House and/or China Central Depositary & Clearing. The precise nature and rights of the relevant Funds as the beneficial owner through CMU as nominee is not well defined under PRC law. The exact nature and methods of enforcement of the rights and interests of the relevant Funds under PRC law are also not clear. Investors should note that CMU as nominee holder does not guarantee title to the securities acquired via Bond Connect or held through it and shall have no obligation to take any legal action to enforce any rights on behalf of the relevant Funds in the PRC or elsewhere. The relevant Funds may suffer losses in the event of insolvency of CMU.

**RISKS RELATING TO PRC DEBT SECURITIES:** Where a Fund may invest in PRC debt securities, such investments are subject to, inter alia, the following risks:

PRC Debt Securities Market Risk: Investment in the Chinese debt securities market may have higher volatility and price fluctuation than investment in debt securities in more developed markets.

Credit Risk of Counterparties to CNY Denominated Debt Securities: Investors should note that as China's financial market is nascent, most of the CNY denominated debt securities are and will be unrated. CNY denominated debt

securities can be issued by a variety of issuers inside or outside China including commercial banks, state policy banks, corporations etc. These issuers may have different risk profiles and their credit quality may vary. Furthermore, CNY denominated debt securities are generally unsecured debt obligations not supported by any collateral. The Funds may be fully exposed to the credit/insolvency risk of its counterparties as an unsecured creditor.

*Liquidity Risk*: CNY denominated debt securities may not be regularly traded and may have lower trading volumes than other more developed markets. An active secondary market for these securities is yet to be developed.

Interest Rate Risk: Changes in macroeconomic policies of China (i.e. monetary policy and fiscal policy) will have an influence over capital markets affecting the pricing of the debt securities and thus, the return of the Funds. The value of CNY denominated debt securities held by a Fund generally will vary inversely with changes in interest rates and such variation may affect value of the Fund's assets accordingly. Typically, when interest rates increase, the value of fixed income assets tend to depreciate. On the contrary, when interest rates decrease, the value of fixed income assets tend to appreciate.

Valuation Risk: CNY denominated debt securities are subject to the risk of mispricing or improper valuation, i.e. operational risk that the debt securities are not priced properly. Valuations are primarily based on the valuations from independent third party sources where the prices are available, accordingly valuations may sometimes involve uncertainty and judgemental determination and independent pricing information may not be available at all times.

Credit Rating Risk: Many of the debt securities in China do not have rating assigned by international credit agencies. The credit appraisal system in China is at an early stage of development; there is no standard credit rating methodology used in investment appraisal and the same rating scale may have a different meaning in different agencies. The assigned ratings may not reflect the actual financial strength of the appraised debt securities or asset.

Rating agencies are private services that provide ratings of the credit quality of debt securities. Ratings assigned by a rating agency are not absolute standards of credit quality and do not evaluate market risks. Rating agencies may fail to make timely changes to credit ratings and an issuer's current financial condition may be better or worse than a rating indicates.

Credit Rating Downgrading Risk: An issuer of CNY denominated debt securities may experience an adverse change in its financial condition which may in turn result in a decrease in its credit rating. The adverse change in financial condition or decrease in credit rating of an issuer may result in increased volatility in, and adverse impact on, the price of the relevant CNY denominated debt securities and negatively affect liquidity, making any such debt securities more difficult to sell.

LEGAL AND REGULATORY RISKS RELATING TO INVESTMENT STRATEGY: Legal, tax and regulatory changes could occur during the term of the Funds that may adversely affect a Fund. New (or revised) laws or regulations may be imposed by the Commodity Futures Trading Commission ("CFTC"), the SEC, the US Federal Reserve or other banking regulators, other governmental regulatory authorities or self-regulatory organisations that supervise the financial markets that could adversely affect a Fund. In particular, these agencies are empowered to promulgate a variety of new rules pursuant to financial reform legislation in the US. The Funds may also be adversely affected by changes in the enforcement or interpretation of existing statutes and rules by these governmental regulatory authorities or self-regulatory organisations. The regulatory environment for funds is evolving, and changes in the regulation of funds may adversely affect the value of the investments held by the Funds and the ability of a Fund to execute its investment strategy. In addition, the securities and futures markets are subject to comprehensive statutes, regulations and margin requirements. The China Securities Depositary and Clearing Corporation Limited, including any of its branch offices ("CSDCC"), the China Securities Regulatory Commission ("CSRC"), CFTC, the SEC, the Federal Deposit Insurance Corporation, other regulators and self-regulatory organisations and exchanges are authorised to take extraordinary actions in the event of market emergencies. The regulation of derivatives transactions and funds that engage in such transactions is an evolving area of law and is subject to modification by government and judicial action.

The US government enacted legislation which includes provisions for new regulation of the derivatives market, including new clearing, margin, reporting and registration requirements. Because the legislation leaves much to rule making, its ultimate impact remains unclear. The regulatory changes could, among other things, restrict a Fund's ability to engage in derivatives transactions (including because certain types of derivatives transactions may no longer

be available to the Fund) and/or increase the costs of such derivatives transactions (including through increased margin requirements), and the Fund may be unable to execute its investment strategy as a result. Additionally, the new requirements may result in increased uncertainty about counterparty credit risk. The regulation of derivatives transactions and funds that engage in such transactions is an evolving area of law and is subject to modification by government and judicial action.

The CFTC and certain futures exchanges have established limits, referred to as "position limits," on the maximum net long or net short positions which any person may hold or control in particular options and futures contracts. All positions owned or controlled by the same person or entity, even if in different accounts, may be aggregated for purposes of determining whether the applicable position limits have been exceeded. Thus, even if a Fund does not intend to exceed applicable position limits, it is possible that different clients managed by the Investment Manager or Sub-Investment Manager(s) and their affiliates may be aggregated for this purpose. Although it is possible that the trading decisions of the Investment Manager or Sub-Investment Manager(s) may have to be modified and that positions held by the Fund may have to be liquidated in order to avoid exceeding such limits, the Investment Manager or Sub-Investment Manager(s) believe that this is unlikely. The modification of investment decisions or the elimination of open positions, if it occurs, may adversely affect the profitability of the Fund.

The SEC has in the past adopted interim rules requiring reporting of all short positions above a certain de minimis threshold and is expected to adopt rules requiring monthly public disclosure in the future. In addition, other non-US jurisdictions where a Fund may trade have adopted reporting requirements. If a Fund's short positions or their strategies become generally known, it could have a significant effect on the Investment Manager's or Sub-Investment Manager(s)' ability to implement their investment strategies. In particular, it would make it more likely that other investors could cause a "short squeeze" in the securities held short by the Fund forcing the Fund to cover its positions at a loss. Such reporting requirements may also limit the Investment Manager's or Sub-Investment Manager or Sub-Investment Manager or Sub-Investment Manager(s) seeks to take a short position. In addition, if other investors engage in copycat behaviour by taking positions in the same issuers as the Fund, the cost of borrowing securities to sell short could increase drastically and the availability of such securities to the Fund could decrease drastically. Such events could make the Fund unable to execute their investment strategies. In addition, the SEC recently proposed additional restrictions on short sales. If the SEC were to adopt additional restrictions regarding short sales, they could restrict the Fund's ability to engage in short sales in certain circumstances, and the Fund may be unable to execute its investment strategy as a result.

The SEC and regulatory authorities in other jurisdictions may adopt (and in certain cases, have adopted) bans on short sales of certain securities in response to market events. Bans on short selling may make it impossible for the Funds to execute certain investment strategies and may have a material adverse effect on the Funds' ability to generate returns.

Pending federal legislation would require the adoption of regulations that would require any creditor that makes a loan and any securitiser of a loan to retain at least 5% of the credit risk on any loan that is transferred, sold or conveyed by such creditor or securitiser. It is currently unclear how these requirements would apply to loan participations, syndicated loans, and loan assignments. The Funds that invest in loans could be affected by the regulation, which in turn could adversely affect such Funds. The effect of any future regulatory change on the Funds could be substantial and adverse.

PRC LEGAL AND REGULATORY SYSTEM: The PRC legal system is a codified legal system. Unlike common law jurisdictions decided cases do not form part of the legal structure of the PRC and prior court decisions may be cited for reference but have no binding effect. Experience in the implementation, interpretation and enforcement of the laws and regulations and of commercial contracts, undertakings and commitments entered into is also limited. As such, the administration of the PRC laws and regulations may be subject to a certain degree of discretion by the authorities. The outcome of dispute resolutions may not have the level of consistency or predictability as in other countries with more developed legal systems. Due to such inconsistency and unpredictability, if the Company should be involved in any legal dispute in the PRC, it may experience difficulties in obtaining legal redress or in enforcing its legal rights. Thus, there is no assurance that such inconsistency or future changes in legislation or the interpretation thereof may not have any adverse impact upon the investments of the Company in the PRC.

Since 1979, the PRC government has been developing a comprehensive system of commercial laws, and considerable progress has been made in introducing laws and regulations dealing with economic matters such as foreign investment, corporate organisation and governance, commerce taxation and trade. Despite the PRC government's effort in improving commercial laws and regulations, many of these laws and regulations remain unclear. The PRC government is still in the process of developing a comprehensive set of laws and regulations in the course

of PRC's transformation from a centrally planned economy to a more free market oriented economy. Along the developing process of the PRC legal and regulatory system, there is no assurance that any future changes in such laws and regulations or their interpretation or their enforcement thereof will not have any material adverse effect on the Company's investments in the PRC.

CSRC is responsible for supervising the national securities markets and producing relevant regulations in the PRC. The securities market and the regulatory framework for the securities industry in the PRC is still at an early stage of development as compared with those of developed countries, there may be lower level of regulatory monitoring system of the activities in an emerging securities market.

**INFLATION/DEFLATION RISK:** Inflation risk is the risk that the value of assets or income from a Fund's investments will be worth less in the future as inflation decreases the value of payments at future dates. As inflation increases, the real value of the Fund's portfolio could decline. Deflation risk is the risk that prices throughout the economy decline over time. Deflation may have an adverse effect on the creditworthiness of issuers and may make issuer default more likely or materially impair the ability of distressed issuers to restructure, which may result in a decline in the value of the Fund's portfolio.

In accordance with the UCITS requirements, the Depositary shall provide for the safekeeping of the Fund's assets in the PRC through its global custody network. Such safekeeping requires the Depositary to retain control over Chinese securities at all times.

MARKET RISK: Market risk is the possibility of an investor experiencing losses due to factors that affect the overall performance of financial markets, including: changes in interest rates; trade, fiscal, monetary and exchange controls programmes and policies of governments; national and international political and economic events; the global and domestic effects of a pandemic; and any other failure of markets to function. Economies and financial markets throughout the world are increasingly interconnected. Economic, financial or political events, trading and tariff arrangements, public health events, terrorism, natural disasters and other circumstances in one country or region could have profound impact on global economies or markets. Whether or not a Fund invests in securities of issuers located in or with significant exposure to countries experiencing economic, political or financial difficulties, the value and liquidity of the Fund's investments may be negatively affected.

BREXIT RISKS: On 31 January 2020, the UK formally left the EU ("Brexit"). Under the terms of the withdrawal agreement a transition period ran to 31 December 2020, during which EU law continued to apply in the UK while the UK government and the EU continued to negotiate the terms of their future relationship. On 30 December 2020, the UK and the EU signed an EU-UK Trade and Cooperation Agreement, which applied from 1 January 2021 and sets out the foundation of the economic and legal framework for trade between the UK and the EU. Notwithstanding this, political and economic uncertainty and periods of exacerbated volatility in both the UK and in wider European markets may continue for some time. In particular, the UK's decision to leave the EU may lead to a call for similar referendums in other European jurisdictions, which may cause increased economic volatility in the European and global markets. This long-term uncertainty may have an adverse effect on the economy generally and on the ability of the Company to successfully execute its strategy and to earn attractive returns.

The ongoing consequences of Brexit could result in significant market dislocation, heightened counterparty risk, an adverse effect on the management of market risk and increased legal, regulatory or compliance burden for investors, the Manager and/or the Company, each of which could have a negative impact on the operations, financial condition, returns or prospects of the Company. Brexit could also have an adverse effect on the tax treatment of the Company and its investments, in particular where reliance might have been placed on a UK entity's status as being in an EU member state for the purposes of determining eligibility for benefits under domestic legislation or under a double tax treaty.

At some point, the Funds may no longer be permitted to maintain registration for public sale of the Shares in the UK, which could mean that the Funds will no longer be available for investment by certain UK investors.

In particular, currency volatility may mean that the returns of certain positions of the Company are adversely affected by market movements and may make it more difficult, or more expensive, for the Company execute prudent currency hedging policies. Potential decline in the value of the Pound Sterling and/or the Euro against other currencies, along with the potential downgrading of the UK's sovereign credit rating, may also have an impact on the performance of certain investments made in the UK or Europe. In light of the above uncertainties, no definitive assessment can currently be made regarding the impact that Brexit will have on the Company and its investments.

**EUROZONE RISKS:** A number of countries in Europe have experienced severe economic and financial difficulties, including defaults by non-governmental issuers and even certain governments. Financial markets in Europe and elsewhere have experienced extreme volatility and declines in asset values and liquidity. These difficulties may continue, worsen or spread within and outside Europe. Whether or not a Fund invests in securities of issuers located in Europe or with significant exposure to European issuers or countries, these events could negatively affect the value and liquidity of the Fund's investments.

RISKS OF EQUITY-RELATED SECURITIES: Equity-related securities ("ERS") are generally subject to the same risks as the equity securities or baskets of equity securities to which they relate. Upon the maturity of the ERS, the Fund generally receives a return of principal based on the capital appreciation of the underlying securities. If the underlying securities decline in value, the ERS may return a lower amount at maturity. The trading price of an ERS also depends on the value of the underlying securities. ERS involve further risks associated with purchases and sales of notes, including the exchange rate fluctuations and a decline in the credit quality of the ERS issuer. ERS may be secured by collateral. If an issuer defaults, the Fund would look to any underlying collateral to recover its losses. Rating of issuers of ERS refer only to the issuers' creditworthiness and the related collateral. They provide no indication of the potential risks of the underlying securities.

Warrants and rights, which provide rights to buy securities, can provide a greater potential for profit or loss than an equivalent investment in the underlying security. Prices of warrants and rights do not necessarily move in tandem with the prices of the underlying securities and may be volatile. Warrants and rights have no voting rights, pay no dividends and offer no rights with respect to the assets of the issuer other than a purchase option. If a warrant or right held by a Fund is not exercised by the date of its expiration, the Fund would lose the entire purchase price of the warrant or right.

LEPWs may be affected by certain market disruption events, such as difficulties relating to currency exchange, the imposition of capital controls by a local jurisdiction or changes in the laws relating to foreign investments. These events could lead to a change in the exercise date or settlement currency of the LEPWs, or postponement of the settlement date. In some cases, if the market disruption events continue for a prolonged period of time, the value of the LEPW may be severely impacted.

Whilst the Fund will only select LEPWs issued by entities deemed to be creditworthy, investment in any LEPW involves the risk that the issuer of the instrument may default on its obligation to deliver the cash on exercise or sale. If the issuer experiences financial difficulties, the value of the LEPW may drop below the value of the underlying equity, in which case the Fund may recover only part or none of their initial investment.

There may be no secondary market, or a small secondary market, for particular LEPWs.

RISKS OF CONVERTIBLE SECURITIES: Although to a lesser extent than with debt securities generally, the market value of convertible securities tends to decline as interest rates increase and, conversely, tends to increase as interest rates decline. In addition, because of the conversion feature, the market value of convertible securities tends to vary with fluctuations in the market value of the underlying common stocks and, therefore, also will react to variations in the general market for equity securities.

As debt securities, convertible securities are investments which provide for income with generally higher yields than common stocks. Like all debt securities, there can be no assurance of current income because the issuers of the convertible securities may default on their obligations. Convertible securities generally offer lower interest or dividend yields than non-convertible securities of similar quality – this is because of the potential for capital appreciation through the conversion feature, which enables the holder to benefit from increases in the market price of the underlying common stock. However, there can be no assurance of capital appreciation because securities prices fluctuate.

Convertible securities generally are subordinated to other similar but non-convertible debt securities of the same issuer. Because of the subordination feature, convertible securities typically have lower ratings than similar non-convertible securities.

Contingent convertible securities (or "CoCos") are subject to additional risks. They may be difficult to value, due to the need to evaluate the probability of the conversion event occurring. Coupon payments on CoCos are discretionary and may be cancelled by the issuer, and such cancellations do not constitute default by the issuer. Investors in CoCos may suffer a loss of capital when holders of equity in the same issuer do not. CoCos are issued as perpetual instruments, callable at pre-determined levels only with the approval of the relevant authority. The investor may not

receive return of principal if expected on a call date or indeed at any date. The CoCo structure is innovative but untested in stressed market environments.

**CONCENTRATION RISK:** As disclosed in the Supplements, certain of the Investment Managers and Sub-Investment Managers may make investment decisions primarily on the basis of company-specific factors, which may result in a substantial portion of a Fund's investments consisting of securities of companies doing business in one industry or product field. Other Funds may concentrate investments in securities of issuers from a particular country or geographic region. Such concentrations of assets could increase the potential for volatility and risk of loss, especially in periods of pronounced market volatility.

**INVESTMENT STYLE RISK:** As disclosed in the Supplements, certain of the Funds may take significant, long-term positions that the relevant Investment Manager or Sub-Investment Manager believes are undervalued by the market. Companies in which such Funds invest may remain out of favour with the market for extended periods of time. Such Funds may continue to hold, and in some cases add to, a declining position so long as the relevant Investment Manager or Sub-Investment Manager continues to view the market as incorrectly valuing the security. As a result, such Funds face the risk of mis-estimation by the Investment Manager or Sub-Investment Manager in its fundamental analysis regarding the companies in which the Fund invests. The performance of such Funds may not closely correlate to specific market indices over time and may include extended periods of underperformance as compared to the broader market.

RISKS OF MICRO, SMALL AND MID-SIZED COMPANY STOCKS: As described in the Supplements, certain of the Funds may invest in equity securities of micro-sized, small and mid-sized companies. Investment in such securities involves special risks. Among other things, the prices of securities of micro, small and mid-sized companies generally are more volatile than those of larger companies; the securities of smaller companies generally are less liquid; and smaller companies generally are more likely to be adversely affected by poor economic or market conditions. The prices of micro-sized companies generally are even more volatile and their markets are even less liquid relative to both small and larger companies. Investments in securities of companies with smaller market capitalisations are generally considered to offer greater opportunity for appreciation but also may involve greater risks than customarily are associated with more established companies. The securities of smaller companies may be subject to more abrupt fluctuations in market price than larger, more established companies. Smaller companies may have limited product lines, markets or financial resources, or they may be dependent upon a limited management group. In addition to exhibiting greater volatility, smaller company stocks may, to a degree, fluctuate independently of larger company stocks (i.e., small and/or micro company stocks may decline in price as the prices of large company stock rise or vice versa).

**INFRASTRUCTURE RISKS:** Securities and instruments of infrastructure companies are susceptible to adverse economic or regulatory occurrences affecting their industries.

Infrastructure companies may be subject to a variety of factors that may adversely affect their business or operations, including high interest costs in connection with capital construction programs, high leverage, costs associated with environmental and other regulations, the effects of economic slowdown, surplus capacity, increased competition from other providers of services, uncertainties concerning the availability of fuel at reasonable prices, the effects of energy conservation policies and other factors.

Where investment is made in new infrastructure projects during the construction phase, some residual risk will remain that the project will not be completed within budget, within the agreed timeframe or to the agreed specifications. The operations of infrastructure projects are exposed to unplanned interruptions caused by significant catastrophic events, such as cyclones, earthquakes, landslides, floods, explosion, fire, terrorist attack, major plant breakdown, pipeline or electricity line rupture or other disaster. Operational disruption, as well as supply disruption, could adversely impact the cashflows available from these assets.

Infrastructure companies also may be affected by or subject to, among other factors, laws and regulations by various government authorities, including rate regulation and service interruption due to environmental, operational or other mishaps. Standards set by these laws and regulations are imposed regarding certain aspects of health and environmental quality, and they provide for penalties and other liabilities for the violation of such standards, and establish, in certain circumstances, obligations to remediate and rehabilitate current and former facilities and locations where operations are, or were, conducted. These laws and regulations may have a detrimental impact on the financial performance of infrastructure projects.

**CUSTODY AND SETTLEMENT RISKS:** As a Fund may invest in markets where custodial and/or settlement systems are not fully developed, the assets of the Funds which are traded in such markets and which have been entrusted to sub-custodians, in circumstances where the use of such sub-custodians is necessary, may be exposed to risks in circumstances where by the Depositary will have no liability. Such markets include, among others, Indonesia, Korea and India, and such risks include (i) a non-true delivery versus payment settlement, (ii) a physical market, and as a consequence the circulation of forged securities, (iii) poor information in regards to corporate actions, (iv) registration process that impacts the availability of the securities, (v) lack of appropriate legal/fiscal infrastructure advices, and (vi) lack of compensation/risk fund with the relevant Central Depositary. Furthermore, even when a Fund settles trades with counterparties on a delivery-versus-payment basis, it may still be exposed to credit risk to parties with whom it trades.

Certain markets in Central and Eastern Europe present specific risks in relation to the settlement and safekeeping of securities. These risks result from the fact that physical securities may not exist in certain countries (such as Russia); as a consequence, the ownership of securities is evidenced only on the issuer's register of shareholders. Each issuer is responsible for the appointment of its own registrar. In the case of Russia, this results in a broad geographic distribution of several thousand registrars across Russia. Russia's Federal Commission for Securities and Capital Markets (the "Commission") has defined the responsibilities for registrar activities, including what constitutes evidence of ownership and transfer procedures. However, difficulties in enforcing the Commission's regulations mean that the potential for loss or error still remains and there is no guarantee that the registrars will act according to the applicable laws and regulations. Widely accepted industry practices are still in the process of being established. When registration occurs, the registrar produces an extract of the register of shareholders as at that particular point in time. Ownership of shares is evidenced by the records of the registrar, but not by the possession of an extract of the register of shareholders. The extract is only evidence that registration has taken place. It is not negotiable and has no intrinsic value. In addition, a registrar will typically not accept an extract as evidence of ownership of shares and is not obligated to notify the Depositary, or its local agents in Russia, if or when it amends the register of shareholders. As a consequence of this Russian securities are not on physical deposit with the Depositary or its local agents in Russia. Therefore, neither the Depositary nor its local agents in Russia can be considered as performing a physical safekeeping or custody function in the traditional sense. The registrars are neither agents of, nor responsible to, the Depositary or its local agents in Russia. Investments in securities listed or traded in Russia will only be made in securities that are listed or traded on the Moscow Central Exchange. The Depositary's liability extends to its negligent or intentional failure to perform its obligations and does not extend to losses due to the liquidation, bankruptcy, negligence or wilful default of any registrar. In the event of such losses the relevant Fund will have to pursue its rights directly against the issuer and/or its appointed registrar. The aforesaid risks in relation to safekeeping of securities in Russia may exist, in a similar manner, in other Central and Eastern European countries in which a Fund may invest.

**FAIR VALUE PRICING RISKS:** Details of the method of calculation of the NAV per Share of a Fund are set out in the section of the Prospectus entitled "Determination of Net Asset Value". Normally assets listed or traded on a Regulated Market or certain over-the-counter markets for which market quotations are readily available shall be valued at the latest available mid price as at the Valuation Point on the Dealing Day. However, the Administrator may use a systematic fair valuation model provided by an independent third party to value equity securities and/or fixed income securities traded on such markets in order to adjust for stale pricing which may occur between the close of foreign exchanges and the Valuation Point on the relevant Dealing Day. If a security is valued using fair value pricing, a Fund's value for that security is likely to be different than the latest available mid price for that security.

RISKS OF INDEXED SECURITIES, CREDIT-LINKED NOTES AND STRUCTURED NOTES: Investment in indexed securities, credit-linked notes and structured notes involves certain risks, including the credit risk of the issuer and the normal risks of price changes in response to changes in interest rates. Further in the case of certain of these instruments, a decline in the reference instrument may cause the interest rate to be reduced to zero, and any further declines in the reference instrument may then reduce the principal amount payable on maturity. These instruments may be less liquid than other types of securities, and may be more volatile than their underlying reference instruments.

RISKS OF INFLATION-PROTECTED SECURITIES: Inflation-protected securities are special types of indexed securities that are tied to indices that are calculated based on the rates of inflation for prior periods. The value of inflation-protected securities, including US TIPS, generally fluctuates in response to changes in real interest rates. Real interest rates are tied to the relationship between nominal interest rates and the rate of inflation. If nominal interest rates increase at a faster rate than inflation, real interest rates might rise, leading to a decrease in value of inflation-protected securities. Conversely, if inflation rises at a faster rate than nominal interest rates, real interest rates might decline, leading to an increase in value of inflation-protected securities.

If the Fund purchases inflation-protected securities in the secondary market whose principal values have been adjusted upward due to inflation since issuance, the Fund may experience a loss if there is a subsequent period of deflation. Additionally, if the Fund purchases inflation-protected securities in the secondary market whose price has been adjusted upward due to real interest rates increasing, the Fund may experience a loss if real interest rates subsequently increase. If inflation is lower than expected during the period the Fund holds an inflation-protected securities, the Fund may earn less on the security than on a conventional bond. If the Fund sells US TIPS in the secondary market prior to maturity however, the Fund may experience a loss.

If real interest rates rise (i.e., if interest rates rise for reasons other than inflation (for example, due to changes in currency exchange rates)), the value of the inflation-protected securities in the Fund's portfolio will decline. Moreover, because the principal amount of inflation-protected securities would be adjusted downward during a period of deflation, the Fund will be subject to deflation risk with respect to its investments in these securities. There can be no assurance that such indices will accurately measure the real rate of inflation.

Additionally, the market for inflation-protected securities may be less developed or liquid, and more volatile, than certain other securities markets. Although the US Treasury is contemplating issuing additional inflation-protected securities, there is no guarantee that it will do so. There are a limited number of inflation-protected securities that are currently available for the Fund to purchase, thus making the market less liquid and more volatile than the US Treasury and agency markets.

The US Treasury currently issues US TIPS in only ten-year maturities, although it is possible that US TIPS with other maturities will be issued in the future. Previously, US TIPS have been issued with maturities of five, ten or thirty years. Repayment of the original bond principal upon maturity (as adjusted for inflation) is guaranteed even during a period of deflation. However as with inflation-protected securities generally, because the principal amount of US TIPS would be adjusted downward during a period of deflation, the Fund will be subject to deflation risk with respect to its investments in these securities. In addition, the current market value of the bonds is not guaranteed, and will fluctuate. If the Fund purchases US TIPS in the secondary market whose principal values have been adjusted upward due to inflation since issuance, the Fund may experience a loss if there is a subsequent period of deflation. If inflation is lower than expected during the period the Fund holds a US TIPS, the Fund may earn less on the security than on a conventional bond.

RISKS OF SECURITIES OF SUPRANATIONAL ORGANISATIONS: Supranational organisations are entities designated or supported by governments or governmental entities to promote economic development, and include, among others, the Asian Development Bank, the European Community, the European Investment Bank, the Inter-American Development Bank, the International Monetary Fund, the United Nations, the World Bank and the European Bank for Reconstruction and Development. These organisations have no taxing authority and are dependent upon their members for payments of interest and principal. Moreover, the lending activities of such supranational entities are limited to a percentage of their total capital (including "callable capital") contributed by members at an entity's call, reserves and net income.

**CURRENCY RISKS:** Each Fund that invests in securities denominated in currencies other than the Fund's Base Currency, or that invests in debt securities and holds active currency positions that are denominated in currencies other than its Base Currency, may be exposed to currency exchange risk. For example, changes in exchange rates between currencies or the conversion from one currency to another may cause the value of a Fund's investments to diminish or increase. Currency exchange rates may fluctuate over short periods of time. They generally are determined by supply and demand in the currency exchange markets and the relative merits of investments in different countries, actual or perceived changes in interest rates and other complex factors. Currency exchange rates can be affected unpredictably by intervention (or the failure to intervene) by governments or central banks, or by currency controls or political developments.

If the currency in which a Fund's portfolio security is denominated appreciates against the Fund's Base Currency, the Base Currency value of the security will increase. Conversely, a decline in the exchange rate of the currency would adversely affect the value of the security expressed in the Base Currency of the Fund. A Fund may engage in foreign currency transactions in order to hedge against currency fluctuations between its underlying investments and its Base Currency. A Fund's hedging transactions, while potentially reducing the currency risks to which the Fund would otherwise be exposed, involve certain other risks, including the risk of a default by a counterparty, and the risk that the relevant Sub-Investment Manager's forecast with respect to currency movements is incorrect.

With respect to Share Classes denominated in a currency other than the relevant Fund's Base Currency and that do not include "(Hedged)" in their name, the relevant Investment Manager and Sub-Investment Manager will not employ any techniques to hedge these Share Classes' exposure to changes in exchange rates between the Base Currency and the currency of the Share Class. As such, the NAV per Share and investment performance of such Shares Classes may be affected, positively or negatively, by changes in the value of the Base Currency relative to the value of the currency in which the relevant Share Class is denominated.

With respect to Share Classes denominated in a currency other than the relevant Fund's Base Currency and that do include "(Hedged)" in their name, while the relevant Investment Manager, Sub-Investment Manager or Currency Administrator will attempt to hedge the risk of changes in value between the Base Currency and the currency of the relevant Hedged Share Class, and in the case of the Index Hedged Share Class the currencies that are significant to the relevant Fund's investment strategy, and in the case of the Portfolio Hedged Share Classes the currencies to which the Fund's portfolio is exposed. There can be no guarantee that the relevant Investment Manager, Sub-Investment Manager or Currency Administrator will be successful in doing so. The use of Share Class hedging strategies may substantially limit Shareholders in the relevant Hedged Share Class from benefiting if the currency of the Hedged Share Class falls against the Base Currency, the currencies that are significant to the relevant Fund's strategy, and/or the currencies to which the relevant Fund's portfolio is exposed, as applicable.

RISKS OF LOAN PARTICIPATIONS AND ASSIGNMENTS: Securitised loan participations typically will result in a Fund having a contractual relationship only with the lender, not with the borrower. A Fund will have the right to receive payments of principal, interest and any fees to which it is entitled only from the lender selling the participation and only upon receipt by the lender of the payments from the borrower. In connection with purchasing participations, a Fund generally will have no right to enforce compliance by the borrower with the terms of the loan agreement relating to the loan, nor any rights of set-off against the borrower, and a Fund may not directly benefit from any collateral supporting the loan in which it has purchased the participation. As a result, a Fund will assume the credit risk of both the borrower and the lender that is selling the participation. In the event of the insolvency of the lender selling a participation, a Fund may be treated as a general creditor of the lender and may not benefit from any set-off between the lender and the borrower.

A Fund may have difficulty disposing of securitised and unsecuritised loan participations or loans. The liquidity of such instruments is limited, and they may be sold only to a limited number of institutional investors. This could have an adverse impact on the value of such securities and on a Fund's ability to dispose of particular participations when necessary to meet its liquidity needs or in response to a specific economic event, such as a deterioration in the creditworthiness of the borrower, and also may make it more difficult to assign a value to the participations or loans for the purposes of valuing a Fund's portfolio and calculating its NAV.

RISKS OF MORTGAGE-BACKED SECURITIES: Mortgage-backed securities provide a monthly payment consisting of interest and principal payments. Additional payments may be made out of unscheduled repayments of principal resulting from the sale of the underlying property, refinancing or foreclosure, net of fees or costs that may be incurred. Prepayments of principal on mortgage-backed securities may tend to increase due to refinancing of mortgages as interest rates decline. Prepayments may be passed through to the registered holder with the regular monthly payments of principal and interest, and have the effect of reducing future payments. In the event of prepayments, the Funds may experience a loss (if the price at which the respective security was acquired by the fund was at a premium over par, which represents the price at which the security will be redeemed upon repayment) or a gain (if the price at which the respective security was acquired by the Fund was at a discount from par). To the extent that a Fund purchases mortgage-backed securities at a premium, mortgage foreclosures and prepayments of principal by mortgagors (which may be made at any time without penalty) may result in some loss of the Fund's principal investment to the extent of the premium paid. Prepayments may occur with greater frequency in periods of declining mortgage rates because, among other reasons, it may be possible for mortgagors to refinance their outstanding mortgages at lower interest rates. When market interest rates increase, the market values of mortgage-backed securities decline. At the same time, however, mortgage refinancing slows, which lengthens the effective maturities of these securities. As a result, the negative effect of the rate increase on the market value of mortgage-backed securities is usually more pronounced than it is for other types of fixed-income securities.

Mortgage pools created by private organisations generally offer a higher rate of interest than governmental and government-related pools because there are no direct or indirect guarantees of payments in the former pools. Timely payment of interest and principal in private organisation pools, however, may be supported by various forms of private insurance or guarantees, including individual loan, title, pool and hazard insurance. There can be no assurance that

the private insurers can meet their securities under the policies. The Funds' yields may be affected by reinvestment of prepayments at higher or lower rates than the original investment. In addition, like those of other debt securities, the values of mortgage-related securities, including government and government-related mortgage pools, generally will fluctuate in response to market interest rates.

Structured mortgage-backed securities may be leveraged and are subject to different combinations of prepayment, extension, interest rate and/or other market risks. Conventional mortgage pass-through securities and CMOs are subject to all of these risks, but are typically not leveraged. Planned amortisation bonds, targeted amortisation bonds and other senior classes of sequential and parallel pay CMOs involve less exposure to prepayment, extension and interest rate risk than other mortgage-backed securities, provided that prepayment rates remain within expected prepayment ranges or collars. The risk of early prepayments is the primary risk associated with mortgage IOs, super floaters and other leveraged floating rate mortgage-backed securities. The primary risks associated with COFI floaters, other "lagging rate" floaters, capped floaters, inverse floaters, POs and leveraged inverse IOs are the potential extension of average life and/or depreciation due to rising interest rates. The residual classes of CMOs are subject to both prepayment and extension risk. Other types of floating rate derivative debt securities present more complex types of interest rate risks. For example, range floaters are subject to the risk that the coupon will be reduced to below market rates if a designated interest rate floats outside of a specified interest rate band or collar. Dual index or yield curve floaters are subject to depreciation in the event of an unfavourable change in the spread between two designated interest rates. In addition to the interest rate, prepayment and extension risks described above, the risks associated with transactions in these securities may include: (1) leverage and volatility risk and (2) liquidity and valuation risk.

RISKS OF STRIPPED SECURITIES: The yield to maturity on an Interest Only or Principal Only class of stripped mortgage-backed securities is extremely sensitive not only to changes in prevailing interest rates but also to the rate of principal payments (including prepayments) on the underlying assets. A rapid rate of principal prepayments may have a measurably adverse effect on the Funds' yields to maturity to the extent it invests in Interest Only Bonds. If the assets underlying the Interest Only Bond experience greater than anticipated prepayments of principal, the Funds may fail to recoup fully their initial investments in these securities. Conversely, Principal Only Bonds tend to increase in value if prepayments are greater than anticipated and decline if prepayments are slower than anticipated. The secondary market for stripped mortgage-backed securities may be more volatile and less liquid than that for other mortgage-backed securities, potentially limiting the Funds' ability to buy or sell those securities at any particular time.

RISKS OF ASSET-BACKED SECURITIES: The principal of asset-backed securities may be prepaid at any time. As a result, if such securities were purchased at a premium, a prepayment rate that is faster than expected will reduce yield to maturity, while a prepayment rate that is slower than expected will have the opposite effect. Conversely, if the securities are purchased at a discount, prepayments faster than expected will increase yield to maturity and prepayments slower than expected will decrease it. Accelerated prepayments also reduce the certainty of the yield because the Funds must reinvest the assets at the then-current rates. Accelerated prepayments on securities purchased at a premium also impose a risk of loss of principal because the premium may not have been fully amortised at the time the principal is repaid in full.

RISKS OF NON-PUBLICLY TRADED SECURITIES: Non-publicly traded securities may involve a high degree of business and financial risk and may result in substantial losses. Non-publicly traded securities may be less liquid than publicly traded securities, and a Fund may take longer to liquidate these positions than would be the case for publicly traded securities. Although these securities may be resold in privately negotiated transactions, the prices realised from these sales could be less than those originally paid by a Fund. Further, companies whose securities are not publicly traded may not be subject to the disclosure and other investor protection requirements that would be applicable if their securities were publicly traded. A Fund's investment in illiquid securities is subject to the risk that should the Fund desire to sell any of these securities when a ready buyer is not available at a price that is deemed to be representative of their value, the NAV of the Fund could be adversely affected.

RISKS OF REITs: Investments in REITs and other issuers that invest, deal or otherwise engage in transactions in or hold real estate or interests therein expose a Fund to risks similar to investing directly in real estate. For example, real estate values may fluctuate as a result of general and local economic conditions, overbuilding and increased competition, increases in property taxes and operating expenses, changes in zoning laws, casualty or condemnation losses, regulatory limitations on rents, changes in neighbourhood values, changes in how appealing properties are to tenants and increases in interest rates. As well as changes in the value of their underlying properties, the value of REITs may also be affected by defaults by borrowers or tenants.

Furthermore, REITs are dependent on specialised management skills. Some REITs may have limited diversification and may be subject to risks inherent in financing a limited number of properties. REITs depend generally on their ability to generate cash flows to make distributions to shareholders or unitholders, and may be subject to defaults by borrowers and to self-liquidations. In addition, the performance of a US-domiciled REIT may be adversely affected if it fails to qualify for tax-free pass-through of income under US tax law or if it fails to maintain exemption from registration under the 1940 Act.

RISKS OF AUSTRALIAN TRUSTS: Units in listed Australian trusts may rise and/or fall in value. Returns may be affected by various factors, including issues relating to an individual trust or its management, its industry, the broader economy, relevant legislative or regulatory changes, or changes in investor sentiment. Australian trusts may also be impacted by economic conditions or developments in other asset classes, particularly those that compete for income investors. For example, an increase in interest rates or government bond yields may reduce the relative yields of Australian trusts, decreasing their appeal and value. Depending on the particular Australian trust, distributions from the Australian trust may include a return of capital to unitholders of the Australian trust, including the relevant Fund. Such distributions that are returns of capital may impact the potential for future capital growth of the Australian trust.

RISKS OF STAPLED SECURITIES: Investments in stapled securities present risks that are similar to those of unstapled securities in the same sector. A disadvantage of stapled securities is that their components cannot be bought or sold separately. Stapled securities are only common in certain jurisdictions; investors outside those jurisdictions may not be comfortable trading in stapled securities, which means they may be less liquid than other securities.

RISKS OF SECURITIES OF OTHER INVESTMENT COMPANIES AND EXCHANGE-TRADED FUNDS: Investing in securities issued by other investment companies or exchange-traded funds ("ETFs") involves risks similar to those of investing directly in the securities and other assets held by the investment company or ETF. In addition, a Fund would bear, along with other shareholders, its *pro rata* portion of the expenses of the other investment company or ETF, including management and/or other fees. These fees would be in addition to the management fees and other expenses which a Fund bears directly in connection with its own operations. Investing in hedge funds and other privately offered funds involves the additional risk of potentially significant volatility. Like any security that trades on an exchange, the prices of ETFs and closed-end funds are subject to supply and demand and therefore may not trade at their underlying net asset value. Investments in funds that are not registered with regulatory authorities may be riskier than investments in regulated funds, because they are subject to less regulation and regulatory oversight.

BDCs typically invest in small and medium-sized companies; thus, a BDC's portfolio is subject to the risks inherent in investing in smaller companies, including that portfolio companies may be dependent on a small number of products or services and may be more adversely affected by poor economic or market conditions. Some BDCs invest substantially, or even exclusively, in one sector or industry group and therefore the BDC may be susceptible to adverse conditions and economic or regulatory occurrences affecting the sector or industry group. Investments made by BDCs are generally subject to legal and other restrictions on resale and are otherwise less liquid than publicly traded securities. The illiquidity of these investments may make it difficult for the BDC to sell such investments if the need arises and may result in selling such investments at a loss. BDC shares may trade in the secondary market at a discount to their net asset value. BDCs may have relatively concentrated investment portfolios and as a result the aggregate returns realised may be disproportionately impacted by the poor performance of a small number of investments. BDCs are subject to management risk, including the ability of the BDC's management to meet the BDC's investment objective, and the ability of the BDC's management to manage the BDC's portfolio when the underlying securities are redeemed or sold, during periods of market turmoil and as investors' perceptions regarding a BDC or its underlying investments change. Managers of BDCs may be entitled to compensation based on the BDC's performance, which may result in a manager of a BDC making riskier or more speculative investments in an effort to maximise incentive compensation and higher fees. Additionally, BDCs may employ the use of leverage which may subject a BDC to increased volatility and the possibility that the BDC's common share income will fall if the dividend rate of the preferred shares or the interest rate on any borrowings rises.

**DERIVATIVES RISKS:** Derivatives, in general, involve special risks and costs and may result in losses to the Funds. Some Funds may hold short positions on securities exclusively through derivatives, and the risks inherent in the investment strategies of such Funds are not typically encountered in more traditional "long only" funds. The successful use of derivatives requires sophisticated management, and a Fund will depend on the ability of the Fund's Investment Manager or Sub-Investment Manager to analyse and manage derivatives transactions. The prices of derivatives may move in unexpected ways, especially in abnormal market conditions. In addition, correlation between the particular

derivative and an asset or liability of a Fund may prove not to be what the Fund's Investment Manager or Sub-Investment Manager expected. Some derivatives are "leveraged" and therefore may magnify or otherwise increase investment losses to the Fund, creating conceptually the risk of unlimited loss.

Other risks arise from the potential inability to terminate or sell derivatives positions. A liquid secondary market may not always exist for the Funds' derivatives positions at any time. In fact, many over-the-counter instruments will not be liquid and may not be able to be "closed out" when desired. Over-the-counter instruments such as swap transactions also involve the risk that the other party will not meet its obligations to the Funds. The participants in "over-the-counter" markets are typically not subject to credit evaluation and regulatory oversight as are members of "exchange based" markets, and there is no clearing corporation which guarantees the payment of required amounts. This exposes the Funds to risk that a counterparty will not settle a transaction in accordance with its terms and conditions because of a dispute over the terms of the contract (whether or not bona fide) or because of a credit or liquidity problem, thus causing the relevant Fund to suffer a loss. Derivative contracts may also involve legal risk which may result in loss due to the unexpected application of a law or regulation or because contracts are not legally enforceable or documented correctly.

**Risk Measurement:** Each Fund using FDI will seek to limit the market risk and leverage created through the use of derivatives by using either the commitment approach or by using a sophisticated risk measurement technique known as "value-at-risk" (the "VaR approach"). The relevant Supplement indicates for each Fund whether it is using the commitment approach or the VaR approach.

The Manager employs a risk management process to enable it to accurately measure, monitor and manage the risks attached to FDI positions.

The commitment approach calculates leverage by measuring the market value of the underlying exposures of derivatives relative to the relevant Fund's NAV. VaR is a statistical methodology that seeks to predict, using historical data, the likely maximum loss that a Fund could suffer, calculated to a specific (e.g., "one tailed" 99%) confidence level. Each of the Funds using a VaR model will use an "absolute" VaR model where the measurement of VaR is relative to the NAV of the Fund. A VaR model has certain inherent limitations and it cannot be relied upon to predict or guarantee that the size or frequency of losses incurred by a Fund will be limited to any extent. As the VaR model relies on historical market data as one of its key inputs, if current market conditions differ from those during the historical observation period, the effectiveness of the VaR model in predicting the VaR of a Fund may be materially impaired. Investors may suffer serious financial consequences under abnormal market conditions.

The effectiveness of the VaR model could be impaired in a similar fashion if other assumptions or components comprised in the VaR model prove to be inadequate or incorrect.

In accordance with the requirements of the Central Bank and as set out above, unless otherwise set out in the relevant Supplement, each Fund using an absolute VaR model is subject to an absolute VaR limit of 20% of the Fund's NAV, based on a 20 day holding period and a "one tailed" 99% confidence interval. However, each of these Funds may from time to time experience a change in NAV over a 20 day holding period greater than 20% of NAV.

In addition to using the VaR approach, the Manager will monitor leverage levels on a daily basis to monitor changes due to market movements.

**Risks of Using Options:** Because option premiums paid or received by a Fund will be small in relation to the market value of the investment underlying the options, trading in options could cause the Fund's NAV to be subject to more frequent and wider fluctuations than would be the case if the Fund did not use options.

Upon the exercise of a put option written by a Fund, the Fund may suffer a loss equal to the difference between the price at which the Fund is required to purchase the underlying asset and its market value at the time of the option exercise, less the premium received for writing the option. Upon the exercise of a call option written by a Fund, the Fund may suffer a loss equal to the excess of the market value of the asset at the time of the option's exercise over the price at which the Fund is obliged to sell the asset, less the premium received for writing the option.

The value of an option position will reflect, among other things, the current market value of the underlying investment, the time remaining until expiration, the relationship of the exercise price to the market price of the underlying investment, the historical price volatility of the underlying investment and general market conditions. Options purchased by a Fund that expire unexercised have no value, and the Fund will realise a loss in the amount of the premium paid plus any transaction costs.

No assurance can be given that the Funds will be able to effect closing transactions at a time when they wish to do so. If a Fund cannot enter into a closing transaction, the Fund may be required to hold assets that it might otherwise have sold, in which case it would continue to be at market risk on such assets and could have higher transaction costs, including brokerage commissions. In addition, options that are not exchange traded will subject a Fund to risks relating to its counterparty, such as the counterparty's bankruptcy, insolvency, or refusal to honour its contractual obligations.

Options on indices may, depending on the circumstances, involve greater risk than options on securities. A Fund can offset some of the risk of writing a call index option by holding a diversified portfolio of securities similar to those on which the underlying index is based. However, the Fund cannot, as a practical matter, acquire and hold a portfolio containing exactly the same securities as underlie the index and, as a result, bears a risk that the value of the securities held will vary from the value of the index.

The Funds are prohibited from writing uncovered options.

Risks of Using Futures and Options on Futures: If a Fund were unable to liquidate a futures contract or an option on a futures position due to the absence of a liquid market, the imposition of price limits or otherwise, it could incur substantial losses. The Fund would continue to be subject to market risk with respect to the position. In addition, except in the case of purchased options, the Fund would continue to be required to make daily variation margin payments and might be required to maintain the position being hedged by the future or option or to maintain cash or securities in a segregated account.

If an index future is used for hedging purposes, the risk of imperfect correlation between movements in the price of index futures and movements in the price of the securities that are the subject of the hedge increase as the composition of the Fund's portfolio diverges from the securities included in the applicable index. The price of the index futures may move more than or less than the price of the securities being hedged. To compensate for the imperfect correlation of movements in the price of the securities being hedged and movements in the price of the index futures, the Fund may buy or sell index futures in a greater currency amount than the currency amount of the securities being hedged if the historical volatility of the prices of such securities being hedged is more than the historical volatility of the prices of the securities included in the index. It is also possible that, where the Fund has sold index futures contracts to hedge against a decline in the market, the market may advance and the value of the securities held in the Fund may decline. If this occurs, the Fund will lose money on the futures contract and also experience a decline in the value of its portfolio securities.

Where index futures are purchased to hedge against a possible increase in the price of securities before the Fund is able to invest in them in an orderly fashion, it is possible that the market may decline instead. If the relevant Sub-Investment Manager then decides not to invest in the securities at that time because of concern about possible further market decline or for other reasons, the Fund will realise a loss on the futures contract that is not offset by a reduction in the price of the securities it had anticipated purchasing.

Risks of Using Swaps: Certain Funds may enter into transactions in swaps (including credit default swaps, interest rate swaps (including non-deliverable), total return swaps, swaptions, currency swaps (including non-deliverable), contracts for differences and spread locks), options on swaps, caps, floors and collars. An interest rate swap involves the exchange by a Fund with another party of their respective commitments to pay or receive cash flows (e.g., an exchange of floating rate payments for fixed-rate payments). The purchase of a cap entitles the purchaser, to the extent that a specified index exceeds a predetermined value, to receive payments on a notional principal amount from the party selling the cap. The purchase of a floor entitles the purchaser, to the extent that a specified index falls below a predetermined value, to receive payments on a notional principal amount from the party selling the floor. A collar combines elements of buying a cap and selling a floor. A collar is created by purchasing a cap or floor and selling the other. The premium due for the cap (or floor as appropriate) is partially offset by the premium received for the floor (or cap as appropriate), making the collar an effective way to hedge risk at low cost. Spread locks are contracts that guarantee the ability to enter into an interest rate swap at a predetermined rate above some benchmark rate. A nondeliverable swap is one in which the payments to be exchanged are in different currencies, one of which is a thinly traded or non-convertible currency, and the other is a freely convertible, major currency. At each payment date, the payment due in the non-convertible currency is exchanged into the major currency at a daily reference rate, and net settlement is made in the major currency.

Certain Funds may also enter into credit default swap agreements. The Funds may be either the buyer or seller in a credit default swap transaction. The "buyer" in a credit default contract is obligated to pay the "seller" a periodic stream

of payments over the term of the contract provided that no event of default on an underlying reference obligation has occurred. If a Fund is a buyer and no event of default occurs, the Fund will lose its investment and recover nothing. On the other hand, if the Fund is a buyer and an event of default does occur, the Fund (i.e., the buyer) will receive the full notional value of the reference obligation that may have little or no value. Conversely, if the Fund is a seller and an event of default occurs, the Fund (i.e., the seller) must pay the buyer the full notional value, or "par value", of the reference obligation in exchange for the reference obligation. As a seller, a Fund receives a fixed rate of income throughout the term of the contract, which typically is between six months and three years, provided that there is no default event. If an event of default occurs, the seller must pay the buyer the full notional value of the reference obligation.

Total return swaps are agreements whereby the Fund agrees to pay a stream of payments based on an agreed interest rate in exchange for payments representing the total economic performance, over the life of the swap, of the asset or assets underlying the swap. Through the swap the Fund may take a long or short position in the underlying asset(s), which may constitute a single security or a basket of securities. Exposure through the swap closely replicates the economics of physical shorting (in the case of short positions) or physical ownership (in the case of long positions), but in the latter case without the voting or beneficial ownership rights of direct physical ownership. If a Fund invests in total return swaps or other FDI with the same characteristics, the underlying asset or index may be comprised of equity or debt securities, Money Market Instruments or other eligible investments which are consistent with the investment objective and policies of the Fund. The counterparties to such transactions are typically banks, investment firms, broker-dealers, collective investment schemes or other financial institutions or intermediaries. The counterparties to total return swaps entered into by a Fund will not assume any discretion over the composition or management of the Fund's investment portfolio or over the underlying of the FDIs, and the counterparty's approval is not required in relation to any portfolio transactions by the Fund.

Swap agreements, including caps, floors and collars, can be individually negotiated and structured to include exposure to a variety of different types of investments or market factors. Depending on their structure, swap agreements may increase or decrease the overall volatility of a Fund's investments and its share price and yield because, and to the extent, these agreements affect the Fund's exposure to long- or short-term interest rates, foreign currency values, mortgage-backed securities values, corporate borrowing rates or other factors such as security prices or inflation rates. Swap agreements will tend to shift a Fund's investment exposure from one type of investment to another. For example, if a Fund agrees to exchange payments in US Dollars for payments in the currency of another country, the swap agreement would tend to decrease the Fund's exposure to US interest rates and increase its exposure to the other country's currency and interest rates. Caps and floors have an effect similar to buying or writing options.

Payments under a swap contract may be made at the conclusion of the contract or periodically during its term. If there is a default by the counterparty to a swap contract, a Fund will be limited to contractual remedies pursuant to the agreements related to the transaction. There is no assurance that swap contract counterparties will be able to meet their obligations pursuant to swap contracts or that, in the event of default, the Fund will succeed in pursuing contractual remedies. The Fund thus assumes the risk that it may be delayed in or prevented from obtaining payments owed to it pursuant to swap contracts.

In addition, because swap contracts are individually negotiated and ordinarily non-transferable, there also may be circumstances in which it would be impossible for a Fund to close out its obligations under the swap contract. Under such circumstances, a Fund might be able to negotiate another swap contract with a different counterparty to offset the risk associated with the first swap contract. Unless a Fund is able to negotiate such an offsetting swap contract, however, it could be subject to continued adverse developments, even after the Fund's portfolio manager has determined that it would be prudent to close out or offset the first swap contract.

The use of swaps involves investment techniques and risks different from and potentially greater than those associated with ordinary portfolio securities transactions. If the Fund's portfolio manager is incorrect in its expectations of market values or interest rates the investment performance of a Fund would be less favourable than it would have been if this efficient portfolio management technique were not used.

**REPURCHASE AND REVERSE REPURCHASE AGREEMENTS:** Repurchase Agreements create the risk that the market value of the securities sold by a Fund may decline below the price at which the Fund is obliged to repurchase such securities under the agreement. If the buyer of securities under a Repurchase Agreement files for bankruptcy or proves insolvent, the Fund's use of proceeds from the agreement may be restricted pending the determination by the other party or its trustee or receiver whether to enforce the obligation to repurchase the securities.

If the seller of a Reverse Repurchase Agreement fails to fulfill its commitment to repurchase the security in accordance with the terms of the agreement, the relevant Fund may incur a loss to the extent that the proceeds realised on the sale of the securities are less than the repurchase price. If the seller becomes insolvent, a bankruptcy court may determine that the securities do not belong to the Fund and order that the securities be sold to pay off the seller's debts. There may be both delays in liquidating the underlying securities and losses during the period while the Company on behalf of the Fund seeks to enforce its rights, including possible sub-normal level of income and lack of access to income during the period and expenses in enforcing its rights.

**SECURITIES LENDING AGREEMENTS:** A Fund will be exposed to credit risk presented by the counterparty to any securities lending contract, similar to Repurchase and Reverse Repurchase Agreements. The risks associated with lending portfolio securities include the possible loss of rights against the collateral for the securities should the borrower fail financially.

**EUROPEAN MARKET INFRASTRUCTURE REGULATION ("EMIR"):** A Fund entering into OTC derivative contracts must comply with EMIR requirements including mandatory clearing, bilateral risk management and reporting. These obligations may result in additional costs for the Fund and sanctions by the Central Bank in the event of noncompliance.

**EUROPEAN BENCHMARKS REGULATION:** The Benchmarks Regulation imposes obligations on administrators, contributors and certain users of benchmarks such as some of the Funds. There is a risk that benchmarks used by certain Funds be changed or discontinued, or that the Funds may no longer be permitted to use them.

**SECURITISATION REGULATION:** The Securitisation Regulation (Regulation EU 2017/2402) (the "Securitisation Regulation") applies across the EU from 1 January 2019. The Securitisation Regulation applies to EU-regulated institutional investors investing in Securitisations. Fund management companies such as the Manager, and accordingly the Funds, are within scope of the Securitisation Regulation. The definition of "Securitisation" is intended to capture any transaction or scheme where the credit risk associated with an exposure or a pool of exposures is transhed. Essentially, the definition includes any investment with transhes or classes where payments in the transaction or scheme are dependent on the performance of the exposure or of the pool of exposures and the participation in losses differs between the transhes during the life of the transaction or scheme.

Fund management companies such as the Manager must ensure that the originator, sponsor or original lender of a Securitisation retains at least a 5% net economic interest in the Securitisation. These rules mean that the Manager or the relevant Investment Manager will need to conduct due diligence before a Fund invests in a Securitisation Position and continue to perform due diligence during the period the investment continues in a Securitisation. Where a Fund is exposed to a Securitisation Position which does not meet the requirements of the Securitisation Regulation, the Manager or the relevant Investment Manager is required to, in the best interests of the investors in the relevant Fund, act and take corrective action, if appropriate.

The Securitisation Regulation applies to Securitisations the securities of which are issued on or after 1 January 2019 or which create new Securitisation Positions on or after that date. Certain Securitisations which were eligible for purchase by the Funds before that date are no longer eligible.

**UMBRELLA STRUCTURE OF THE COMPANY AND CROSS-LIABILITY RISK:** The Company is an umbrella fund with segregated liability between Funds and under Irish law the Company generally will not be liable as a whole to third parties and there generally will not be the potential for cross liability between the Funds. Each Fund will be responsible for paying its fees and expenses regardless of the level of its profitability. Notwithstanding the foregoing, there can be no assurance that, should an action be brought against the Company in the courts of another jurisdiction, the segregated nature of the Funds would necessarily be upheld.

RISKS ASSOCIATED WITH UMBRELLA CASH ACCOUNTS: The Umbrella Cash Account will operate in respect of the Company rather than a relevant Fund and the segregation of Investor Monies from the liabilities of Funds other than the relevant Fund to which the Investor Monies relate is dependent upon, among other things, the correct recording of the assets and liabilities attributable to individual Funds by or on behalf of the Company.

In the event of an insolvency of the Fund, there is no guarantee that the Fund will have sufficient monies to pay unsecured creditors (including the investors entitled to monies held in the Umbrella Cash Account) in full.

Monies attributable to other Funds within the Company will also be held in the Umbrella Cash Accounts. In the event of the insolvency of a Fund (an "Insolvent Fund"), the recovery of any amounts to which another Fund (the "Beneficiary Fund") is entitled, but which may have transferred in error to the Insolvent Fund as a result of the operation of the Umbrella Cash Account, will be subject to applicable law and the operational procedures for the Umbrella Cash Account. There may be delays in effecting, and/or disputes as to the recovery of, such amounts, and the Insolvent Fund may have insufficient funds to repay amounts due to the Beneficiary Fund. If the Beneficiary Fund is unable to recoup such amounts, it may incur losses or expenses in anticipation of receiving such amounts, which in turn may adversely affect its NAV.

If an investor fails to provide the subscription monies within the timeframe stipulated in the Prospectus, the investor may be required to indemnify the Fund against the liabilities that may be incurred by it. The Company may cancel any Shares that have been issued to the investor and charge the investor interest and other expenses incurred by the relevant Fund. If the Company is unable to recoup such amounts from the defaulting investor, the relevant Fund may incur losses or expenses in anticipation of receiving such amounts, for which the relevant Fund, and consequently its Shareholders, may be liable.

It is not expected that any interest will be paid on the amounts held in the Umbrella Cash Account. Any interest earned on the monies in the Umbrella Cash Account will be for the benefit of the relevant Fund and will be allocated to the Fund on a periodic basis for the benefit of the Shareholders at the time of the allocation.

**INVESTMENTS IN MONEY MARKET FUNDS:** The purchase of Shares in a Money Market Fund is not the same as placing funds on deposit with a bank or deposit-taking company. The Money Market Funds are not a guaranteed investment and there is a risk that Shareholders might not recover their initial investment. They do not rely on external support to guarantee their liquidity or stabilise their constant Net Asset Value per Share. The Company has no obligation to redeem shares at the subscription price.

**INVESTMENTS IN ABSOLUTE FUNDS:** Certain Funds (as disclosed in the relevant Supplement) seek to generate absolute returns over a specified time horizon or independent of market cycles. Investors should not interpret the investment objectives for these Funds to imply that positive returns, that are independent of market cycles, are guaranteed. Each Fund pursuing an absolute return objective may be unsuccessful in achieving its objective and may have negative returns. Each such Fund will seek to mitigate downside risk (although this may not be successful) and therefore is unlikely to participate fully in the upside of a market in the short- and medium-term.

RISK OF TERMINATION OF THE FUNDS: In the event of the termination of any Fund, the Fund would have to distribute to the Shareholders their pro rata interest in the assets of the Fund. It is possible that at the time of such sale or distribution, certain investments held by the Fund may be worth less than the initial cost of such investments, resulting in a substantial loss to the Shareholders. Moreover, any organisational expenses with regard to the Shares and Funds that had not yet become fully amortised would be debited against the applicable Fund's capital at that time. Where one or a few Shareholders own a significant percentage of the outstanding Shares of a Fund, redemptions by such Shareholders may make the continuing operation of the Fund not viable and/or not in the best interests of remaining Shareholders, thereby leading to the termination of the Fund.

**DISTRIBUTIONS FROM CAPITAL:** The Distributing Plus Share Classes may declare and pay distributions out of capital. Investors in these Share Classes should be aware that payment of dividends out of capital amounts to a return or withdrawal of part of an investor's original investment or of capital gains attributable to that original investment, and such distributions will result in a corresponding immediate decrease in the NAV per Share of the Share Class. The payment of distributions out of capital will accordingly lead to capital erosion and may be achieved by forgoing the potential for future capital growth. This cycle may continue until all capital is depleted. Distributions out of capital may have different tax implications to distributions of income. Investors are recommended to seek advice in this regard.

CHARGING FEES AND EXPENSES TO CAPITAL: The Distributing Plus (e) and Distributing Plus (u) Share Classes offered by certain of the Funds may charge certain fees and expenses to capital rather than income. Charging all or part of the fees and expenses to capital will result in income being increased for distribution; however, the capital that these Distributing Plus (e) and Distributing Plus (u) Share Classes have available for investment in the future, and capital growth, may be reduced. Shareholders should note that there is an increased risk that on the redemption of Shares of Distributing Plus (e) and Distributing Plus (u) Share Classes, Shareholders may not receive back the full amount invested. For investors in Distributing Plus (e) and Distributing Plus (u) Share Classes, this may result in the erosion of investors' capital investment notwithstanding the performance of the relevant Fund, or capital gains

attributable to that original investment, which will likely diminish the value of future returns. The increased dividend payout as a result of charging fees and expenses to capital effectively amounts to a return or withdrawal of an investor's original capital investment or of capital gains attributable to that original investment. The higher level of dividend payout under this charging mechanism will result in a corresponding immediate decrease in the NAV of the Share Classes on the ex-dividend date. Shareholders should note that to the extent expenses are charged to capital, some or all of the distributions made by the Distributing Plus (e) and Distributing Plus (u) Share Classes should be considered to be a form of capital reimbursement.

RISKS OF PERFORMANCE FEES: For certain Share Classes of certain Funds, performance fees may be payable. It should be noted that performance fee calculations are based on net realised and net unrealised gains and losses as at the end of each calculation period. As such, performance fees may be paid on unrealised gains which may subsequently never be realised. Performance fees may create an incentive for the Investment Manager or Sub-Investment Manager to take risks in managing the Funds that they would not otherwise take. The performance fee methodology for certain Share Classes may not require equalisation, which may result in certain Shareholders in such Share Classes paying performance fees relating to periods of time prior to their investment in the Fund. Performance fees may accrue due to widespread increases in value in the market(s) in which the relevant Fund invests, rather than resulting specifically from the performance of the Investment Manager in selecting investments for the Fund.

RISKS OF US WITHHOLDING TAX: The Company is required to comply (or be deemed compliant) with extensive reporting and withholding requirements (known as "FATCA") designed to inform the US Department of the Treasury of US-owned foreign investment accounts. Pursuant to an intergovernmental agreement between the United States and Ireland, the Company (or each Fund) may be deemed compliant, and therefore not subject to the withholding tax, if it identifies and reports US Taxpayer information directly to the Irish government. Shareholders may be requested to provide additional information to the Company to enable the Company (or each Fund) to satisfy these obligations. Failure to provide requested information may subject a Shareholder to liability for any resulting US withholding taxes, US tax information reporting and/or mandatory redemption, transfer or other termination of the Shareholder's interest in its Shares. Detailed guidance as to the mechanics and scope of this new reporting and withholding regime is continuing to develop. There can be no assurance as to the timing or impact of any such guidance on future operations of the Company (or each Fund). See "Application of FATCA under the Irish IGA" under "Taxation – Irish Tax Considerations", and "Taxation of the Company" and "Taxation of Shareholders" under "Taxation – US Federal Tax Considerations" below.

RISKS OF MASTER LIMITED PARTNERSHIPS AND ROYALTY TRUSTS: The risks of investing in an MLP are generally those involved in investing in a partnership as opposed to a corporation. For example, the law governing partnerships is often less restrictive than the law governing corporations. Accordingly, there may be fewer protections afforded to investors in an MLP than investors in a corporation. Investments held by MLPs may be relatively illiquid, limiting the MLPs' ability to vary their portfolios promptly in response to changes in economic or other conditions. MLPs may have limited financial resources, their securities may trade infrequently and in limited volume, and they may be subject to more abrupt or erratic price movements than securities of larger or more broadly-based companies.

Another risk of investing in an MLP is that the US federal regulations governing MLPs change in a manner that is adverse to US investors in MLPs, which would likely cause the value of investments in MLPs to drop significantly.

The value of an investment in an MLP focused on the energy sector may be directly affected by the prices of natural resources commodity prices. The volatility and interrelationships of commodity prices can also indirectly affect certain MLPs due to the potential impact on the volume of commodities transported, processed, stored or distributed. A Fund's investment in an MLP may be adversely affected by market perceptions that the performance and distributions or dividends of MLPs are directly tied to commodity prices. Investments in MLPs will require Funds to prepare and file certain tax filings, and the additional cost of preparing and filing tax returns and paying the related taxes may adversely impact the Fund's return on its investment in MLPs.

MLPs generally make distributions to unitholders out of operating cash flow. Depending on the particular MLP, some or all of such distributions may be a return of capital to unitholders of the MLP, including the Fund. Such distributions that are returns of capital may impact the potential for future capital growth of the MLP.

Royalty trusts are exposed to many of the same risks as energy and natural resources companies, such as commodity pricing risk, supply and demand risk and depletion and exploration risk. Royalty trusts are, in some respects, similar to certain MLPs and include risks similar to those MLPs.

**ESG RISKS:** Where a Fund follows an environmental, social and governance ("ESG") investment strategy, this may limit the number of investment opportunities available to the Fund and, as a result, the Fund may underperform funds that are not subject to such criteria. For example, a Fund's ESG investment strategy may cause it to: (1) forgo opportunities to purchase certain securities it might otherwise be advantageous to buy; or (2) sell certain securities it might otherwise be disadvantageous to sell. The Investment Manager or Sub-Investment Manager determines whether issuers meet ESG criteria based on the Investment Manager's or Sub-Investment Manager's assessment, which includes a subjective component and will be made based on the information available to the Investment Manager or Sub-Investment Manager. Investors may not agree with such assessments.

**SUSTAINABILITY RISK:** The Investment Manager considers that sustainability risks are relevant to the returns of the Fund. The integration of sustainability risks in the investment decision process may have the effect of excluding profitable investments from the investment universe of the Fund and may also cause the Fund to sell investments that will continue to perform well. Appreciation of sustainability risk is to a degree subjective and there is no guarantee that all investments made by the Fund will reflect beliefs or values of any particular investor on sustainable investments.

A sustainability risk could materialise as the occurrence of an environmental, social or governance event or condition causing material negative impact on the value of one or several investments and thus negatively affecting the returns of the Fund.

Sustainability risks can manifest themselves in different ways, such as but not limited to:

- failure to comply with environmental, social or governance standards resulting in reputational damage, causing fall in demand for products and services, or loss of business opportunities for a company or industry group,
- changes in laws, regulations or industry norms giving rise to possible fines, sanctions or change in consumer behavior affecting a company or an entire industry's prospects for growth and development,
- changes in laws or regulations, may generate higher demand for, and thus undue increase in prices of securities of companies perceived as meeting higher ESG standards. Prices of such securities may become more volatile if perception from market participants about companies adherence to ESG standards changes, and
- changes in laws or regulations, may incentivize companies to provide misleading information about their environmental, social or governance standards or activities.

Commonly considered sustainability risk factors are split into "Environment, Social, and Governance" (ESG), such as but not limited to the following topics:

## Environment

- Climate mitigation
- Adjustment to climate change
- Protection of biodiversity
- Sustainable use and protection of water and maritime resources
- Transition to a circular economy, avoidance of waste, and recycling
- The avoidance and reduction of environmental pollution
- Protection of healthy ecosystems
- Sustainable land use

#### Social affairs

- Compliance with recognized labor law standards (no child and forced labor, no discrimination)
- Compliance with employment safety and health protection
- Appropriate remuneration, fair working conditions, diversity, and training and development opportunities
- Trade union rights and freedom of assembly
- Guarantee of adequate product safety, including health protection
- Application of the same requirements to entities in the supply chain
- Inclusive projects or consideration of the interests of communities and social minorities

# Corporate Governance

- Tax honestv
- Anti-corruption measures
- Sustainability management by the board
- Board remuneration based on sustainability criteria

- The facilitation of whistle-blowing
- Employee rights guarantees
- Data protection guarantees

Sustainability risks can lead to a significant deterioration in the financial profile, profitability or reputation of an underlying investment and thus may materially impact its market price or liquidity.

**DILUTION ADJUSTMENTS:** For each Fund except the Money Market Funds, a dilution adjustment may be applied to the Net Asset Value per Share of a Fund on a Dealing Day (i) if net subscriptions or redemptions exceed certain pre-determined percentage thresholds relating to a Fund's Net Asset Value (where such percentage thresholds have been pre-determined for each Fund from time to time by the Directors or by a committee nominated by the Directors) or (ii) in any other cases where there are net subscriptions or redemptions in the Fund and the Directors or their delegate reasonably believes that imposing a dilution adjustment is in the best interests of existing Shareholders.

Where a dilution adjustment is applied, it will increase the NAV per Share of a Fund when there are net inflows and decrease the NAV per Share of a Fund when there are net outflows. The NAV per Share, as adjusted by any dilution adjustment, will be applicable to all transactions in Shares or the relevant Fund on the relevant Dealing Day. Therefore, for an investor who subscribes to a Fund on a Dealing Day when the dilution adjustment increases the NAV per Share, the cost per Share to the investor will be greater than it would have been absent the dilution adjustment. For an investor who redeems a certain number of Shares from a Fund on a Dealing Day when the dilution adjustment decreases the NAV per Share, the amount received by the investor in redemption proceeds for the Shares redeemed will be less than it would have been absent the dilution adjustment.

CYBER SECURITY RISKS: With the increased use of technologies such as the Internet and other electronic media and technology to conduct business, the Company, each Fund and the Company's service providers and their respective operations are is susceptible to operational, information security and related risks including cyber security attacks or incidents. In general, cyber incidents can result from deliberate attacks or unintentional events. Cyber attacks include, but are not limited to, gaining unauthorised access to digital systems, networks or devices (e.g., through "hacking" or malicious software coding) for purposes of misappropriating assets or sensitive information, corrupting data, or causing operational disruption. Cyber attacks may also be carried out in a manner that does not require gaining unauthorised access, such as causing denial-of-service attacks on websites (i.e., efforts to make network services unavailable to intended users). In addition to intentional cyber-events, unintentional cyber-events can occur, such as, for example, the inadvertent release of confidential information. Cyber security failures or breaches by affecting the Company, a Fund and/or the Company's service providers, and the issuers of securities in which the Funds invest, have the ability to cause disruptions and impact business operations, potentially resulting in financial losses, shutting down, disabling, slowing or otherwise disrupting operations, business process or website access functionality, interference with a Fund's ability to calculate its NAV, impediments to trading, the inability of Fund shareholders to transact business, violations of applicable privacy and other laws, regulatory fines, penalties, reputational damage, reimbursement or other compensation costs, or additional compliance costs, the loss of propriety information, suffer data corruption. Among other potentially harmful effects, cyber-events also may result in theft, unauthorised monitoring and failures in the physical infrastructure or operating systems that support the Company and the Company's service providers. Similar adverse consequences could result from cyber security attacks, failures or breaches affecting issuers of securities in which the Funds invest, counterparties with which the Funds engage in transactions, governmental and other regulatory authorities, exchange and other financial market operators, banks, brokers, dealers, insurance companies and other financial institutions (including financial intermediaries and service providers for Fund shareholders) and other parties. In addition, substantial costs may be incurred in order to try to prevent any cyber incidents in the future.

## **FEES AND EXPENSES**

Each Fund shall pay all of its expenses and its due proportion of any expenses allocated to it. These expenses may include the costs of (i) establishing and maintaining the Company, the relevant Fund and any subsidiary company (established for efficient portfolio management purposes only), trust or collective investment scheme approved by the Central Bank and registering the Company, the relevant fund and the Shares with any governmental or regulatory authority or with any regulated market, (ii) management, administration, custodial and related services (which may include networking fees paid to entities, including Dealers, that provide recordkeeping and related services), (iii) preparation, printing and posting of prospectuses, sales literature and reports to Shareholders, the Central Bank and

governmental agencies, (iv) taxes, (v) commissions and brokerage fees, (vi) auditing, tax and legal fees, (vii) insurance premiums, and (viii) other operating expenses. Other operating expenses may include, but are not limited to, fees payable to companies of Franklin Templeton Investments or other service providers for the provision of: governance support and reporting to the Board; an anti-money laundering reporting officer to the Company; insurance services to the Board; and ongoing registration services for jurisdictions where the Funds are publicly offered. Such expenses are in addition to the shareholder services, management and performance fees.

Each Director who is not an employee of a Franklin Templeton Investments company shall be entitled to receive fees by way of remuneration for his or her services at a rate to be determined from time to time by the Directors, provided that the annual fees paid to each Director shall not exceed Euro 200,000. The foregoing limit shall not be increased without Shareholders' prior approval. In addition, each Director shall be entitled to reimbursement for any out-of-pocket expenses.

At the discretion of the Directors, the Distributing Plus (e) and Distributing Plus (u) Share Classes may charge certain fees and expenses to capital. There is an increased risk that on redemption of this Share Class, Shareholders may not receive back the full amount invested. The reason for charging fees and expenses to capital is to increase the amount of distributable income. It should be noted that the distribution of income from this Share Class may result in the erosion of capital, thus some of the potential for future capital growth will be lost as a consequence of seeking to increase the amount that can be distributed by this Share Class. Although this share class type is permitted to charge certain fees and expenses to capital, they may choose not to do so. The Funds' annual and semi-annual reports will disclose whether such Share Classes have charged fees and expenses to capital and the amount of such fees and expenses.

At the discretion of the Directors, the Distributing Plus Share Classes may distribute from capital. There is an increased risk that on redemption of this Share Class, Shareholders may not receive back the full amount invested. The reason for allowing distributions from capital is to maintain a more consistent rate of distribution. It should be noted that the distribution of capital from this Share Class may result in the erosion of capital, thus some of the potential for future capital growth will be lost as a consequence of seeking to increase the amount that can be distributed by this Share Class. Although these Funds are permitted to distribute from capital, they may choose not to do so. The Funds' annual and semi-annual reports will disclose whether such Share Classes have distributed capital and the amount of such capital.

All expenses relating to the establishment of a Fund will be borne by such Fund. These organisational costs are not expected to exceed US\$50,000 and will be expensed in full during the first year of the Fund's operation. In addition, the Funds shall pay the following expenses:

MANAGEMENT FEES: Pursuant to the Management Agreement, the Manager shall be entitled to receive a management fee out of the assets of the relevant Fund for its investment management and distribution services, which shall accrue on each Dealing Day and be payable monthly in arrears (the "Management Fees"). The Manager shall also be entitled to receive a supplemental fee out of the assets of the Class T Shares offered by certain Funds for distributing these Class T Shares (the "Annual Supplemental Distribution Fee"). Pursuant to that Management Agreement, the Manager shall also be entitled to receive a shareholder services fee for its shareholder services as set out below under "Shareholder Services Fees". The Company shall also be responsible for the prompt payment or reimbursement to the Manager of any commissions, transfer fees, registration fees, taxes and similar liabilities, costs and out-of-pocket expenses properly payable or incurred by the Manager.

The Supplements indicate the maximum Management Fee and Shareholder Services Fee for each Share Class (expressed as a percentage of the relevant Fund's NAV attributable to such Share Class). There are no Management Fees payable by the Funds with respect to the BW LM Share Classes and LM Share Classes. Investors in the BW LM Share Classes and/or LM Share Classes may include clients of the Manager, Investment Managers, the Sub-Investment Managers or their affiliates, and the Manager, Investment Managers and/or Sub-Investment Managers may receive, directly or indirectly, compensation outside of the Funds from those investors with respect to the assets invested in the BW LM Share Classes and LM Share Classes.

For certain Share Classes of certain Funds, the Manager may be entitled to receive a fee depending on the performance of the Share Classes. Such fees are called "performance fees" – more information is provided in the Supplements for Funds offering such Share Classes.

**COMPENSATION OF INVESTMENT MANAGERS AND SUB-INVESTMENT MANAGERS:** Pursuant to each Investment Management Agreement, each Investment Manager is entitled to receive an investment management fee and each Investment Manager shall be responsible for paying the fees and out-of-pocket expenses of any Sub-Investment Managers out of its own Investment Management Fee (which may include the Performance Fee).

COMPENSATION OF DISTRIBUTORS: Pursuant to the Master Distribution Agreement, the Manager has delegated to the Master Distributor certain responsibilities associated with marketing and distributing the Funds. The Manager shall pay the Master Distributor a portion of the Management Fees and/or the Annual Supplemental Distribution Fee as agreed between the parties from time to time (the "distribution fee"). The Master Distributor has entered into separate Distribution Agreements with FTIA and Templeton Asset Management Ltd, under which the Master Distributor has delegated to these Distributors certain responsibilities associated with marketing and distributing each of the Funds. The Master Distributor shall pay to these Distributors a portion of its distribution fee as agreed between the parties from time to time. The Manager has also appointed FT Luxembourg as an additional Distributor. The Manager has appointed Franklin Templeton Securities Investment Consulting (SinoAm) Inc as the Master Agent of the Fund in Taiwan, and Franklin Templeton Securities Investment Consulting (SinoAm) Inc shall provide certain marketing and distribution services in this respect.

The Manager and the Distributors may appoint one or more Dealers to serve as dealers of the Funds and assist them with marketing and distributing the Funds. The Manager and each Distributor, in its own discretion, may pay such Dealers based on gross sales, current assets or other measures and the Distributors shall be responsible for paying these Dealers for marketing and distributing the Funds. The amount of compensation paid by the Manager and Distributors may be substantial and may differ between different Dealers. The minimum aggregate sales required for eligibility for such compensation, and the factors in selecting and approving Dealers to which they will be made, are determined from time to time by the Manager and the Distributors. The receipt of (or prospect of receiving) payments described above may serve as an incentive to a Dealer or its salespersons to favour sales of the Shares over sales of other funds (or other investments) in which the selling agent does not receive such payments or receives them in a lower amount. These payment arrangements will not, however, change the price at which Shares are issued by the Funds or the amount that a Fund receives to invest on behalf of the Shareholder. A Shareholder may wish to consider such payment arrangements when evaluating any recommendations of the Funds.

SHAREHOLDER SERVICES FEE: Pursuant to the Management Agreement, the Manager shall be entitled to receive a shareholder services fee out of the assets of the relevant Funds for its services, which shall accrue on each Dealing Day and be payable monthly in arrears (the "Shareholder Services Fees"). The Shareholder Services Fees shall be payable monthly in arrears and shall accrue on each Dealing Day. Under the Master Shareholder Servicing Agreement between the Manager, the Company and the Master Shareholder Servicing Agent, the Master Shareholder Servicing Agent shall be entitled to receive from the Manager a shareholder services fee from certain of the Share Classes for their services as shareholder servicing agent. The relevant Supplement for each Fund shows the maximum annual shareholder services fees paid by each Share Class.

The Manager, the Master Shareholder Servicing Agent and the Franklin Templeton Investments entities appointed by the Master Shareholder Servicing Agent may compensate out of the shareholder services fees or other resources one or more selling or shareholder servicing agents that provide shareholder services to certain Shareholders, including selling agents that have been appointed to market and distribute the Funds.

**ADMINISTRATION FEE:** The Administrator is entitled to receive from each Fund an administration fee in the amount set out below. The Company will pay the Administrator this administration fee for and on behalf of the Funds. The fees and expenses of the Administrator accrue on each Dealing Day and are payable monthly in arrears.

**DEPOSITARY FEE:** The Depositary is entitled to receive from each Fund a depositary fee in the amount set out below. The Company shall pay the Depositary this depositary fee for and on behalf of the Funds.

The combined administration and depositary fee will not exceed 0.15% per annum of the NAV of each Fund or such other fee as may be agreed in writing between the Administrator, the Depositary and the Funds and notified to Shareholders. The Administrator and Depositary are responsible for certain categories of their out-of-pocket expenses as specified in an agreement with the Company – the Company will be responsible for reimbursing the Administrator and the Depositary for other out-of-pocket expenses. The Company shall also reimburse the Depositary for subcustodian fees which shall be charged at normal commercial rates.

**CURRENCY ADMINISTRATION FEE:** For all Unhedged Share Classes denominated in a currency other than the relevant Fund's Base Currency, the Currency Administrator is entitled to receive fees for the conversion of currencies on subscriptions, exchanges and distributions on such Share Classes which shall be at prevailing commercial rates. Where the Currency Administrator has been appointed to provide hedging administration services to a Hedged Share Class, the Currency Administrator is entitled to receive fees for such services which shall be at prevailing commercial rates. Such fees, and any other fees payable in respect of the hedging of any of the Hedged Share Classes, shall be borne exclusively by the relevant Hedged Share Class. Where the Currency Administrator has been appointed to provide hedging administration services for particular Funds to hedge exposure to various currencies, the Currency Administrator is entitled to receive fees for such services which shall be at prevailing commercial rates.

**COLLATERAL MANAGEMENT FEE:** For all Funds offering Hedged Share Classes, the Collateral Manager is entitled to receive fees for its management of the collateral that may be obliged to be posted by the Funds or by their counterparties to the forward currency exchange contracts through which currency hedging is implemented for such Hedged Share Classes. The fees for such services shall not exceed GBP 340 per month for each Fund, and shall be charged only to the relevant Hedged Share Classes.

**INITIAL CHARGE AND OTHER FEES OR EXPENSES**: Investors in Class A Shares may be required to pay a Distributor or Dealer an initial charge of up to 5%. Investors in Class E Shares may be required to pay a Distributor or Dealer an initial charge of up to 2.5%. Investors in Class K Shares may be required to pay a Distributor or Dealer an initial charge of up to 1%. In the event an investor purchases or redeems Shares through a paying agent, the investor may also be charged the fees and expenses of the paying agent in the applicable jurisdiction. The Company has appointed paying agents and local representative agents and may appoint additional paying agents and local representative agents upon prior approval of the Central Bank. Under the terms of agreements between the Company and each such paying agent or representative agent, the Company may be obligated to pay the paying agent or local representative agent a fee for its services as paying agent or local representative agent for the Company in the particular country, which fee shall be at normal commercial rates for the relevant jurisdiction and shall be set forth in the Company's accounts.

Upon redemption of Shares, investors in certain of the Share Classes may be required to pay a contingent deferred sales charge ("CDSC") – see "Contingent Deferred Sales Charges" under "Administration of the Company" as well as the relevant Supplement for more information.

## ADMINISTRATION OF THE COMPANY

## **DETERMINATION OF NET ASSET VALUE**

The NAV for each Fund shall be expressed in its respective Base Currency as set out in the relevant Supplement. The Administrator shall determine the NAV per Share for each Share Class of each Fund on each Dealing Day as at the Valuation Point in accordance with the Articles of Association and by reference to the latest available mid prices (for bonds and equities) on the relevant market on the Dealing Day. The NAV per Share in each Fund shall be calculated by dividing the assets less its liabilities, by the number of Shares in issue in respect of that Fund. Any liabilities of the Company which are not attributable to any Fund shall be allocated pro rata amongst all of the Funds. Where a Fund is made up of more than one Share Class, the NAV of each Share Class shall be determined by calculating the amount of the NAV of the Fund attributable to that Share Class. The amount of the NAV of a Fund attributable to a Share Class shall be determined by establishing the number of shares in issue in the Share Class as at the close of business on the Dealing Day immediately preceding the Dealing Day on which the NAV of the Share Class is being determined or in the case of the first Dealing Day as at the close of the Initial Offer Period and by allocating relevant Share Class expenses to the Share Class and making appropriate adjustments to take account of distributions paid out of the Fund, if applicable, and apportioning the NAV of the Fund accordingly. The NAV per Share of a Share Class shall be calculated by dividing the NAV of the Fund attributable to the Share Class by the number of Shares in issue in that Share Class (calculated and expressed to up to three decimal places of the currency in which the Share Class is denominated) as at the close of business on the Dealing Day immediately preceding the Dealing Day on which the NAV per Share is being calculated or in the case of the first Dealing Day as of the close of the Initial Offer Period.

In determining the value of the assets of a Fund, each security which is traded on a Regulated Market will be valued on the Regulated Market which is normally the principal market for such security on the basis of the latest available mid price on the Dealing Day.

In the case of unlisted securities or any assets traded on a Regulated Market, but in respect of which a price or quotation is not available at the time of valuation which would provide a fair valuation, the value of such asset shall be estimated with care and in good faith by a competent person selected by the Directors and approved for that purpose by the Depositary and such value shall be determined on the basis of the probable realisation value of the investment.

Notwithstanding the foregoing, the Administrator may use a systematic fair valuation model provided by an independent third party approved by the Depositary to value equity securities and/or fixed income securities in order to adjust for stale pricing which may occur between the close of foreign exchanges and the Valuation Point on the relevant Dealing Day.

Cash and other liquid assets will be valued at their face value with interest accrued (if any) to the close of business on the Dealing Day. Investments in collective investment schemes shall be valued on the basis of the latest available redemption price for the shares or units in the collective investment scheme.

Exchange-traded derivative instruments shall be valued at the relevant settlement price on the applicable exchange. Derivative instruments not traded on an exchange shall be valued daily using a valuation calculated by a competent person, which may include an independent pricing vendor, appointed by the Directors and approved for that purpose by the Depositary. Such valuation shall be reconciled on a monthly basis to the valuation provided by the counterparty to such instrument. Forward foreign exchange contracts shall be valued by reference to the price at which a new forward contract of the same size and maturity could be undertaken as of the close of business on the Dealing Day.

In determining the value of the assets there shall be added to the assets any interest or dividends accrued but not received and any amounts available for distribution but in respect of which no distribution has been made.

Where applicable, values shall be converted into its respective base currency at the exchange rate applicable as of the close of business on the Business Day preceding the Dealing Day.

## **Dilution Adjustments**

For any Fund except the Money Market Funds, in calculating the NAV per Share for each Fund on any Dealing Day, the Company may, at its discretion, adjust the NAV per Share for each Share Class by applying a dilution adjustment: (1) if net subscriptions or redemptions exceed certain pre-determined percentage thresholds relating to a Fund's NAV (where such percentage thresholds have been pre-determined for each Fund from time to time by the Directors or by a committee nominated by the Directors) or (2) in any other cases where there are net subscriptions or redemptions in the Fund and the Directors or their delegate reasonably believes that imposing a dilution adjustment is in the best interests of existing Shareholders.

Absent a dilution adjustment, the price at which the subscriptions or redemptions are effected would not reflect the costs of dealing in the underlying investments of the Fund to accommodate large cash inflows or outflows, including dealing spreads, market impact, commissions and transfer taxes. Such costs could have a materially disadvantageous effect on the interests of existing Shareholders in the Fund.

The dilution adjustment amount for each Fund will be calculated on a particular Dealing Day by reference to the estimated costs of dealing in the underlying investments of that Fund, including any dealing spreads, market impact, commissions and transfer taxes and will be applied to each Share Class in an identical manner. Where there are net inflows into a Fund, the dilution adjustment will increase the NAV per Share. Where there are net outflows from a Fund, the dilution adjustment will decrease the NAV per Share. The NAV per Share, as adjusted by any dilution adjustment, will be applicable to all transactions in Shares in the relevant Fund on the relevant Dealing Day. More information about the dilution adjustments can be obtained by Shareholders upon request to any Distributor.

Specific liquidity management procedures apply to the Money Market Funds. They are set out in each Money Market Fund's Supplement.

## **Valuation of Money Market Funds**

The NAV of the Money Market Funds is calculated daily as follows:

- using the mark-to-market<sup>3</sup> method whenever possible; or
- using the mark-to-model<sup>4</sup> where the mark-to-market method is not possible or the market is not of sufficient quality.

In addition, the assets of short-term public debt constant NAV (CNAV) Money Market Funds are valued using the amortised cost method<sup>5</sup>. The assets of low volatility NAV (LVNAV) Money Market Funds having a residual maturity of up to 75 days are also valued using the amortised cost method. If the valuation of an asset of an LVNAV Money Market Fund with the amortised cost method deviates by more than 0.10% from its valuation using the mark-to-market method or mark-to-model method, the price of that asset will be valued using one of the two latter methods.

The Directors monitor the use of the amortised cost method of valuation to ensure that this method continues to be in the best interests of the Shareholders and provides a fair valuation of a public debt CNAV or LVNAV Money Market Fund's assets. There may be periods during which the value of an asset determined under the amortised cost method is higher or lower than the price which the relevant Fund would receive if the asset were sold, and the accuracy of the amortised cost method of valuation can be affected by changes in interest rates and the credit standing of issuers of the Fund's investments.

For each public debt CNAV Money Market Fund and LVNAV Money Market Fund, the Administrator reviews daily any discrepancies between the value of the Fund's assets calculated using the amortised cost and the value calculated using the mark-to-market or mark-to-model method. In the event of a discrepancy, the Administrator will apply the following escalation procedure:

- a deviation by more than 0.1% will be escalated to the Directors and the Investment Manager;
- a deviation by more than 0.2% will be escalated to the Directors, the Investment Manager and the Depositary;
- a deviation by more than 0.3% will be escalated to the Directors, the Investment Manager and the Depositary and will be reviewed daily.

These daily reviews and any engagement of the escalation procedures will be documented.

#### SUBSCRIPTION PRICE

Following the relevant Initial Offer Period, the subscription price per Share for all Share Classes shall be the NAV per Share next determined plus, in the case of any of the A Share Classes (excluding the Grandfathered Share Classes) and D Share Classes, an initial charge of up to 5%, and in the case of any of the E Share Classes, an initial charge of up to 2.5%. The initial charge shall be payable to the Distributors or such person as they may direct, including Dealers. For any Fund except the Money Market Funds, on any Dealing Day a dilution adjustment may be made, which will be reflected in the NAV per Share.

Any Fund may operate an equalisation account and therefore if Shares are acquired otherwise than at the beginning of an account period, the first distribution after acquisition will include a refund of capital, referred to as an equalisation payment, which is not subject to tax as income. The amount of the equalisation payment must be deducted from the original purchase cost of the Shares in computing the allowable costs of the shares for capital gains purposes.

<sup>&</sup>lt;sup>3</sup> "Mark-to-market" means the valuation of positions at readily available close out prices that are sourced independently, including exchange prices, screen prices or quotes from several independent reputable brokers. When using mark-to-market, the assets of the Money Market Funds shall be valued at the more prudent side of bid and offer unless the assets can be closed out at mid-market.

<sup>&</sup>lt;sup>4</sup> "Mark-to-model" means any valuation which is benchmarked, extrapolated or otherwise calculated from one or more market input.

<sup>&</sup>lt;sup>5</sup> "Amortised cost method" means a valuation method that takes the acquisition cost of an asset and adjusts that value for amortisation of premiums or discounts until maturity.

#### MINIMUM SUBSCRIPTION AMOUNTS AND INITIAL OFFER PRICES

The minimum subscription amounts are set out in Schedule IX of this Prospectus.

|   | Share Classes (as listed in the Supplement for each Fund) | Currencies (as listed in the Supplement for each Fund) | Initial offer price per<br>Share (in units of the<br>relevant currency) |
|---|---|--|---|
| FTGF Western Asset US<br>Government Liquidity<br>Fund | Distributing  | US\$   | 1   |
|   | Accumulating  | US\$   | 100   |
| FTGF ClearBridge<br>Infrastructure Value Fund         | All   | All (except JPY and SGD)                               | 10  |
|   |   | JPY and HUF  | 1,000   |
|   |   | SGD  | 1   |
| All other Funds                                       | AII   | All (except JPY, SGD,<br>KRW, BRL and ZAR)             | 100   |
|   |   | JPY, KRW and HUF                                       | 10,000  |
|   |   | SGD  | 1   |
|   |   | BRL  | 100 (US\$ equivalent)   |
|   |   | ZAR and CZK  | 1,000   |

The Company may decide to extend the Initial Offer Period of a Share Class and leave it open until a sufficient number of Shares have been subscribed for to allow for efficient management of the Share Class. Any extension of the Initial Offer Period will be notified to the Central Bank where required.

#### SUBSCRIPTION PROCEDURES

Existing and prospective Shareholders may place orders to purchase Shares of the Funds up to the Dealing Deadline on any Dealing Day. Orders received by the Funds or a Dealer prior to the Dealing Deadline on a Dealing Day will, if accepted, be dealt with at the subscription price calculated on that Dealing Day. Orders received by the Funds or a Dealer after the Dealing Deadline on a Dealing Day will, if accepted, be dealt with at the subscription price calculated on the next succeeding Dealing Day. Shares of the Funds may be purchased by subscribing for Shares directly with the Administrator, through Euroclear or through a Dealer. Certain Dealers may impose a deadline for receipt of orders that is earlier than the Dealing Deadline.

SUBSCRIPTION THROUGH A DEALER: Dealers who enter into agreements with the Distributors in relation to the Funds may make offers of Shares. Orders to subscribe for Shares made through an account maintained at a Dealer or bank intermediary of record generally are deemed received in proper form on the date and at the time on which the order is received by the Dealer, its agent or the bank intermediary of record (which shall not be later than the Dealing Deadline) on the relevant Dealing Day subject to final acceptance by the Administrator. Subscription orders received by a Dealer prior to the Dealing Deadline on a Dealing Day shall be dealt with at the subscription price calculated on such Dealing Day, provided that certain Dealers may impose a deadline for receipt of orders that is earlier than the Dealing Deadline. Orders received by a Dealer after the Dealing Deadline on a Dealing Day shall be dealt with at the subscription price calculated on the next succeeding Dealing Day.

Dealers in Europe who trade via platforms and who do not have a contractual arrangement with a Distributor or other contractual nexus to a Distributor are deemed through their dealing with the Company to have accepted the platform terms of business that are located at https://www.franklintempleton.co.uk/download/en-gb/NOTICES/fc4e970e-baa2-4297-b0e5-8b82be3523ea/terms-of-business-platform-users-en-gb.pdf, as may be amended from time to time. Such Dealers should check the website from time to time for the current terms of business that apply to them.

**SUBSCRIPTIONS THROUGH THE FUND:** Existing and prospective Shareholders may place orders to purchase Shares of the Funds directly with the Administrator. Initial applications may be made to the Administrator up to the Dealing Deadline on any Dealing Day in the relevant location by placing a purchase order by way of a properly completed application form to the Administrator. To facilitate prompt investment, an initial subscription may be processed upon receipt of a faxed instruction and Shares may be issued. However, the original application form must be received promptly. No redemption payment may be made from that holding until the original application form has been received by the Administrator and all of the necessary anti-money laundering checks have been completed.

Before subscribing for Shares an investor will be required to complete a declaration as to the investor's tax residency or status in the form prescribed by the Revenue Commissioners.

Applications received by the Administrator prior to the Dealing Deadline on a Dealing Day will, if accepted, be dealt with at the subscription price calculated on that Dealing Day. Applications received by the Administrator after the Dealing Deadline will, if accepted, be dealt with at the subscription price calculated on the next succeeding Dealing Day.

A Shareholder may purchase additional Shares of the Funds by submitting a subscription instruction by mail, fax or such other means as may be permitted by the Directors (where such means are in accordance with the requirements of the Central Bank). Such instructions shall contain such information as may be specified by time to time by the Directors or their delegate. Existing Shareholders who wish to subscribe by fax or other means should contact the Administrator or relevant Distributor for further details.

**SUBSCRIPTIONS THROUGH EUROCLEAR:** For investors wishing to hold Shares through Euroclear, settlement must be effected through Euroclear. Investors must ensure that they have cleared funds and/or credit arrangements in their Euroclear account sufficient to pay the full subscription monies on the Dealing Day on which they wish to subscribe for Shares.

Euroclear Bank, as operator of the Euroclear System ("Euroclear Operator"), holds securities on behalf of participants of the Euroclear System. Euroclear eligible securities are freely transferable in the Euroclear System. Therefore, the Euroclear Operator does not monitor any ownership or transfer restrictions on behalf of the Fund, but will provide the Administrator with the name and contact address of each person who purchases Shares.

Fractional Shares will not be issued for purchases which are settled through Euroclear.

Investors wishing to hold Shares through Euroclear may obtain the Euroclear Common Code for the Fund and settlement procedures by contacting the Administrator in Dublin via telephone at +353 53 914 9999 or via facsimile at +353 53 914 9710.

**ORDER ACCEPTANCE:** The Company and the Administrator reserve the right to reject in whole or in part any application for Shares or to request further details or evidence of identity from an applicant for, or transferee of, Shares. Where an application for Shares is rejected, the subscription monies shall be returned to the applicant without interest within fourteen days of the date of such application. Any charges incurred will be borne by the applicant.

The Company reserves the right to refuse any prospective investor or reject any purchase order for shares (including exchanges) for any reason or without reason, including but not limited to any order placed by or on behalf of an investor whom the Company or the Administrator determines to have engaged in a pattern of short-term or excessive trading in any of the Funds or other funds. Short-term or excessive trading into and out of a Fund may harm performance by disrupting portfolio management strategies and/or by increasing Fund expenses.

Each Shareholder must notify the Administrator in writing of any change in the information contained in the application form and furnish the Administrator or Dealer with whatever additional documents relating to such change as it may request.

Measures aimed at the prevention of money laundering may require an applicant to provide verification of identity to the Administrator. The Administrator will notify applicants if proof of identity is required. By way of example, an individual may be required to produce a copy of a passport or identification card duly certified by a public authority such as a notary public, the police or the ambassador in his country of residence, together with evidence of the applicant's address, such as a utility bill or bank statement. In the case of corporate applicants, this may require production of a certified copy of the certificate of incorporation (and any change of name), bye-laws, memorandum and articles of association (or equivalent), and the names and addresses of all directors and beneficial owners.

Shares will not be issued until the Administrator has received and is satisfied with all the information and documentation required to verify the identity of the applicant. This may result in shares being issued on a Dealing Day subsequent to the Dealing Day on which an applicant initially wished to have Shares issued to him.

It is further acknowledged that the Administrator shall be held harmless by the applicant against any loss arising as a result of a failure to process the subscription if such information as has been requested by the Administrator has not been provided by the applicant.

The Articles of Association provide that the Company may issue Shares at their NAV in exchange for securities which a Fund may acquire in accordance with its investment objectives and policies and may hold or sell, dispose of or otherwise convert such securities into cash. No Shares shall be issued until ownership of the securities has been transferred to the Company for the account of the relevant Fund. The value of the securities shall be determined by the Administrator on the relevant Dealing Day in accordance with the methodology outlined in the section entitled "Determination of Net Asset Value".

**DATA PROTECTION NOTICE:** Prospective investors should note that by completing the application form they are providing personal information, which may constitute "personal data" within the meaning of the Data Protection Legislation.

The following indicates the purposes for which investors' personal data may be used by the Company and the legal bases for such uses:

- to manage and administer the investor's holding in the Company and any related accounts on an ongoing basis as required for the performance of the contract between the Company and the investor and to comply with legal and regulatory requirements;
- to carry out statistical analysis (including data profiling) and market research in the Company's legitimate business interest;
- for any other specific purposes where the investor has given specific consent. Such consent may be subsequently withdrawn by the investor at any time, without affecting the lawfulness of processing based on consent before its withdrawal:
- to comply with legal and regulatory obligations applicable to the investor and/or the Company from time to time, including applicable anti-money laundering and counter terrorist legislation. In particular, in order to comply with the Common Reporting Standard (as implemented in Ireland by Section 891E, Section 891F and Section 891G of the Taxes Consolidation Act 1997 (as amended) and regulations made pursuant to those sections), Shareholders' personal data (including financial information) may be shared with the Irish tax authorities and the Revenue Commissioners. They in turn may exchange information (including personal data and financial information) with foreign tax authorities (including foreign tax authorities located outside the European Economic Area). Please consult the AEOI (Automatic Exchange of Information) webpage on www.revenue.ie for further information in this regard; or
- for disclosure or transfer, whether in Ireland or countries outside Ireland, including without limitation the United States, which may not have the same data protection laws as Ireland, to third parties including financial advisers, regulatory bodies, auditors, technology providers or to the Company and its delegates and its or their duly appointed agents and any of their respective related, associated or affiliated companies for the purposes specified above as required for the performance of the contract between the Company and the investor or as needed in the Company's legitimate business interests.

Investors' personal data may be disclosed by the Company to its delegates and service providers (including the Manager, Investment Managers, Sub-Investment Managers, Distributors, Dealers, Shareholder Servicing Agents, the Administrator and the Depositary), its duly authorised agents and any of its respective related, associated or affiliated companies, professional advisors, regulatory bodies, auditors and technology providers for the same purpose(s).

Investors' personal data may be transferred to countries which may not have the same or equivalent data protection laws as Ireland. If such transfer occurs, the Company will ensure that such processing of such personal data complies with Data Protection Legislation and, in particular, that appropriate measures are in place, such as entering into Model Contractual Clauses (as published by the European Commission) or ensuring that the recipient is Privacy Shield certified, if appropriate. If investors require more information on the means of transfer of their data or a copy of the relevant safeguards, please contact the Administrator, by email at <a href="mailto:franklin.templeton@bnymellon.com">franklin.templeton@bnymellon.com</a>, or by phone at +353 53 914 9999.

Pursuant to the Data Protection Legislation, investors have several rights which they may exercise in respect of their personal data, namely:

- the right of access to personal data held by the Company;
- the right to amend and rectify any inaccuracies in the personal data held by the Company;

- the right to erase the personal data held by the Company;
- the right to data portability of the personal data held by the Company; and
- the right to request restriction of the processing of the personal data held by the Company.

In addition, investors have the right to object to processing of personal data by the Company.

The above rights will be exercisable by investors subject to limitations as provided for in the Data Protection Legislation. Investors may make a request to the Company to exercise these rights by contacting the Administrator, by email at <a href="mailto:franklin.templeton@bnymellon.com">franklin.templeton@bnymellon.com</a>, or by phone at +353 53 914 9999.

Please note that investors' personal data will be retained by the Company for the duration of their investment and otherwise in accordance with the Company's legal obligations including, but not limited to, the Company's record retention policy.

The Company is a data controller within the meaning of the Data Protection Legislation and undertakes to hold any personal information provided by investors in confidence and in accordance with the Data Protection Legislation. Note that investors have the right to lodge a complaint with the Office of the Data Protection Commissioner if they believe that the processing of their data has been unlawful.

Additionally, by signing the application form, prospective investors acknowledge and accept that the Company and/or the Administrator, for purposes of FATCA compliance, may be required to disclose personal data relating to US Reportable Persons and, in certain cases, their Controlling US Persons and nonparticipating FFIs (as defined in FATCA) to the IRS.

## **CONTRACT NOTES AND CERTIFICATES**

Following settlement, a contract note will be sent to the relevant Shareholder confirming ownership of the number of Shares issued to that Shareholder. Although authorised to do so under the Articles of Association, the Company does not propose to issue share certificates or bearer certificates.

The Administrator shall be responsible for maintaining the Company's register of Shareholders in which all issues, conversion and transfers of Shares will be recorded. All Shares issued will be registered and the share register will be conclusive evidence of ownership. Shares may be issued in a single name or in up to four joint names. The register of Shareholders shall be open for inspection at the office of the Administrator during normal business hours.

On acceptance of their initial application, applicants will be allocated a shareholder number and this, together with the Shareholder's personal details, will be proof of identity. This shareholder number should be used for all future dealings by the Shareholder.

Any changes to the Shareholder's personal details or loss of shareholder number must be notified immediately to the Administrator in writing.

### **REDEMPTION PROCEDURES**

Unless otherwise provided in the relevant Supplement, Shareholders may place orders to redeem Shares of the Funds up to the Dealing Deadline on each Dealing Day with the Administrator or with Dealers. Redemption orders received by the Administrator or a Dealer, as applicable, by the Dealing Deadline on a Dealing Day shall be dealt with at the applicable NAV per Share next determined by the Administrator on such Dealing Day. Redemption orders received by the Administrator or a Dealer, as applicable, after the Dealing Deadline on a Dealing Day shall be dealt with at the applicable NAV per Share determined by the Administrator on the next succeeding Dealing Day. Certain Dealers may impose a deadline for receipt of orders that is earlier than the Dealing Deadline. The Company will be required to deduct tax on redemption monies at the applicable rate unless it has received from the Shareholder a declaration in the prescribed form confirming that the Shareholder is not an Irish Resident in respect of whom it is necessary to deduct tax.

Orders may be placed by fax or in writing and must include the following information:

- (a) account number;
- (b) shareholder name;
- (c) redemption amount (base currency amount or shares);
- (d) shareholder signature; and

## (e) bank account details.

In the case of faxed redemption orders, no redemption proceeds will be paid until the original application form has been received from the investor and all of the necessary anti-money laundering checks have been completed. Notwithstanding the foregoing, redemption proceeds may be paid prior to the receipt of the original on the receipt of faxed instructions only where such payment is made into the account of record specified in the original application form submitted. Any amendments to a Shareholder's registration details and payment instructions can only be effected upon receipt of original documents.

Shareholders may redeem all or part of their shareholding, provided that if the request would reduce a shareholding below the minimum initial investment outlined above, such request may be treated as a request to redeem the entire shareholding unless the Company or the Administrator otherwise determines. Redemption orders received by the Administrator prior to the Dealing Deadline on a Dealing Day will, if accepted, be dealt with at the redemption price calculated on that Dealing Day.

The Company, with the sanction of an ordinary resolution of the Shareholders, may transfer assets of the Company to a Shareholder in satisfaction of the redemption monies payable on the redemption of Shares, provided that, in the case of any redemption request in respect of Shares representing 5% or less of the share capital of the Company or a Fund or with the consent of the Shareholder making such redemption request, assets may be transferred without the sanction of an ordinary resolution provided that such distribution is not prejudicial to the interests of the remaining Shareholders. The allocation of such assets shall be subject to the approval of the Depositary. At the request of the Shareholder making such redemption request, such assets may be sold by the Company and the proceeds of sale shall be transmitted to the Shareholder.

If redemption requests on any Dealing Day exceed 10% of the Shares in issue in respect of any Fund, the Company may elect to restrict the total number of Shares redeemed on that Dealing Day to 10% of the outstanding Shares of the Fund, in which case all the relevant redemption requests shall be scaled down pro rata. The Company shall defer the excess redemption requests, and shall treat the deferred requests as if they were received for each subsequent Dealing Day (in relation to which the Company has the same power of deferral at the then prevailing limit) until all the Shares to which the original request related have been redeemed. In such cases, the Company may reduce requests pro rata on the next and following Dealing Days so as to give effect to the above limitation.

#### **CONTINGENT DEFERRED SALES CHARGES**

## Class B Shares

A contingent deferred sales charge ("CDSC") may be imposed on a redemption proceeds paid to a Shareholder that redeems Class B Shares within the first five years after the Shareholder's purchase of such Class B Shares, if the redemption causes the NAV of the redeeming Shareholder's Class B Share account for the Fund to fall below the amount of all the Shareholder's payments for the purchases of Class B Shares ("Purchase Payments") of such Fund made during the five years immediately preceding such redemption request. The amount of the CDSC that will be imposed on redemption on Class B Shares will depend upon the number of years since the Shareholder made the Purchase Payment from which an amount is being redeemed. The table and footnote¹ below shows the rates of the CDSC applicable with respect to a redemption of Class B Shares:

| Year since Purchase Payment | CDSC for       |
|-----------------------------|----------------|
| was made                    | Class B Shares |
| First                       | 5.0%           |
| Second                      | 4.0%           |
| Third                       | 3.0%           |
| Fourth                      | 2.0%           |
| Fifth                       | 1.0%           |
| Sixth and thereafter        | None           |

<sup>&</sup>lt;sup>1</sup> With regard to the Shareholders who received their Shares as a result of their ownership of units in certain non-Irish funds managed by affiliates of the Investment Managers (the "Underlying Shares"), the period of ownership for the purposes of calculating the CDSC payable, if any, upon a redemption of such Shares, shall be deemed to commence on the date the Shareholder acquired the Underlying Shares.

The CDSC on Class B Shares is calculated by multiplying the applicable CDSC percentage rate by the lower of the NAV of the Class B Shares at the time of purchase or at the time of redemption. Thus, a CDSC will not be imposed on appreciation in the NAV of Class B Shares above the Purchase Payments made during the five years immediately

preceding the redemption request. Furthermore, a CDSC will not be imposed on purchases made through dividend reinvestments. For the purposes of calculating the CDSC, the Purchase Payment from which the redemption is made is assumed to be the earliest Purchase Payment from which a full redemption has not already been made.

Eight years after the date of settlement of the purchase of Class B Shares, such Class B Shares will convert automatically to Class A Shares based on the relative NAV per Share of each Share Class. Each such conversion will be to the corresponding Share Class – for example, Class B US\$ Distributing (D) Shares will convert to Class A US\$ Distributing (D) Shares. In addition, a certain percentage of Class B Shares that have been acquired by Shareholders through the reinvestment of dividends and distributions ("Class B Dividend Shares"), will also be converted into Class A Shares on the same date. That percentage will be equal to the ratio of the total number of Class B Shares in the relevant Fund being converted at that time to the total number of outstanding Class B Shares (other than Class B Dividend Shares) held by the relevant Shareholder.

Please see "Exchanges of Shares" below for details of the calculation of the CDSC on exchanged Shares that are subsequently redeemed.

# Class C Shares

A CDSC may also be imposed on redemption proceeds payable to a Shareholder that redeems Class C Shares of a Fund within the first year after the redeeming Shareholder's purchase of such Class C Shares, if such redemption causes the NAV of the redeeming Shareholder's Class C Share account for the Fund to fall below the amount of the Shareholder's Purchase Payments made during one year immediately preceding such redemption request.

The table below shows the rates of the CDSC applicable with respect to a redemption of Class C Shares:

| Year since Purchase Payment was made | CDSC for<br>Class C Shares |
|--------------------------------------|----------------------------|
| First                                | 1.0%                       |
| Second and thereafter                | None                       |

The CDSC on Class C Shares is calculated by multiplying the applicable CDSC percentage rate by the lower of the NAV of the Class C Shares at the time of purchase or at the time of redemption. Thus, a CDSC will not be imposed on appreciation in the NAV of Class C Shares above the Purchase Payments made during the first year immediately preceding the redemption request. Furthermore, a CDSC will not be imposed on purchases made through dividend reinvestments. For the purposes of calculating the CDSC, the Purchase Payment from which the redemption is made is assumed to be the earliest Purchase Payment from which a full redemption has not already been made.

Please see "Exchanges of Shares" below for details of the calculation of the CDSC on exchanged Shares that are subsequently redeemed.

## Class B (G) US\$ Distributing (D), Class B (G) US\$ Distributing (A), and Class B (G) US\$ Accumulating Shares

For purposes of this section, references to Class B (G) Shares apply equally to Class B (G) US\$ Distributing (D), Class B (G) US\$ Distributing (A) and Class B (G) US\$ Accumulating Shares. A CDSC payable to a Distributor or a Dealer may be imposed on any redemption of Class B (G) Shares depending on the length of time since the issuance to the relevant Shareholder of the units of the Affiliated Funds that were effectively exchanged for the Class B (G) Shares being redeemed (the "Affiliated Fund Units"). The amount of CDSC payable in respect of the Legg Mason Western Asset Short Duration High Income Bond Fund, Legg Mason Western Asset Emerging Markets Total Return Bond Fund, FTGF Western Asset Global High Yield Fund, Legg Mason Western Asset Global Inflation Management Fund, Legg Mason Western Asset US Adjustable Rate Fund and FTGF Western Asset US Core Plus Bond Fund is calculated as shown in the following table. For purposes of calculating the CDSC payable, the period of ownership shall be deemed to have commenced on the date that the Class B (G) Shareholder purchased the units of the Affiliated Funds that were effectively exchanged for the Class B (G) Shareholder acquired the Affiliated Fund Units through an exchange, in which case the period of ownership shall be deemed to have commenced on the date of purchase of the units that were subsequently exchanged (through one or more exchanges) for the Affiliated Fund Units.

| Year since subscription for<br>Affiliated Fund Units was made | CDSC for Class B<br>(G) Shares |
|---|--------------------------------|
| First   | 4.5%                           |
| Second  | 4.0%                           |
| Third   | 3.0%                           |
| Fourth  | 2.0%                           |
| Fifth   | 1.0%                           |
| Sixth and thereafter  | None                           |

The amount of CDSC payable in respect of the Legg Mason Batterymarch International Large Cap Fund, FTGF ClearBridge US Appreciation Fund, FTGF ClearBridge US Large Cap Growth Fund, FTGF ClearBridge US Aggressive Growth Fund, Franklin MV European Equity Growth and Income Fund, Legg Mason ClearBridge Global Equity Fund and FTGF Royce US Smaller Companies Fund is calculated as shown in the following table. For purposes of calculating the CDSC payable, the period of ownership shall be deemed to have commenced on the date that the Class B (G) Shareholder purchased the Affiliated Fund Units, unless the Class B (G) Shareholder acquired the Affiliated Fund Units through an exchange, in which case the period of ownership shall be deemed to have commenced on the date of purchase of the units that were subsequently exchanged (through one or more exchanges) for the Affiliated Fund Units.

| Year since subscription for<br>Affiliated Fund Units was made | CDSC for Class B<br>(G) Shares |
|---|--------------------------------|
| First   | 5.0%                           |
| Second  | 4.0%                           |
| Third   | 3.0%                           |
| Fourth  | 2.0%                           |
| Fifth   | 1.0%                           |
| Sixth and thereafter  | None                           |

The CDSC will be calculated on the amount equal to the lesser of the NAV of the relevant Class B (G) Shares at the date of redemption or the original cost of the Affiliated Fund Units. Accordingly, no CDSC will be imposed on increases in the NAV of such Class B (G) Shares above the original subscription price of the Affiliated Fund Units. In determining whether a CDSC is applicable to a redemption of Shares, the calculation will be determined in the manner that results in the lowest possible CDSC rate being charged. Therefore, it will be assumed that the redemption is made first from increases in the NAV of such Class B (G) Shares above the subscription price of the Affiliated Fund Units; next from Class B (G) Shares representing the reinvestment of dividends and capital gains (whether into Affiliated Fund Units or Class B (G) Shares); next from Class B (G) Shares for which the date of issuance of the Class B (G) Shares, or of the Affiliated Fund Units, occurred over five years prior to the redemption; next from Class B (G) Shares for which the Affiliated Fund Units were in issue the longest during the preceding five-year period; and finally from Class B (G) Shares in issue for the longest during the preceding five-year period. In addition, a Class B (G) Shareholder who has redeemed Shares subject to a CDSC may reinvest, under certain circumstances, all or part of the redemption proceeds within 30 days and receive a proportional credit for any CDSC imposed.

*Exceptions*. The CDSC does not apply to exchanges between Funds. Please see "Exchanges of Shares" below for details of the calculation of the CDSC on exchanged Shares that are subsequently redeemed. Furthermore, no CDSC will be imposed on a redemption of Class B (G) Shares that represent:

- (i) an increase in the NAV above the aggregate value of payments made by the Shareholder for the purchase of Class B (G) Shares, and the purchase of the Affiliated Fund Units, during the preceding five years;
- (ii) purchases by the relevant Shareholder through dividend reinvestment or capital gains distributions; and
- (iii) purchases by the relevant Shareholder (whether of the Class B (G) Shares or the Affiliated Fund Units) more than five years prior the redemption.

Eight years after the date of settlement of the purchase by Class B (G) Shareholder of the Affiliated Fund Units, the Shareholder's Class B (G) Shares shall convert automatically to Class A (G) Shares based on the relative NAV per Share of each Class of Shares. Class B (G) US\$ Distributing (D) Shares shall convert to Class A (G) US\$ Distributing (D) Shares, Class B (G) US\$ Distributing (A) Shares, and Class B

(G) US\$ Accumulating Shares shall convert to Class A (G) US\$ Accumulating Shares. In addition, a certain percentage of Class B (G) Shares that have been acquired, or whose Affiliated Fund Units have been acquired, through the reinvestment of dividends and distributions ("Class B (G) Dividend Shares"), will also be converted into Class A (G) Shares on the same date. That percentage will be equal to the ratio of the total number of Class B (G) Shares in the relevant Fund being converted at the time to the total number of outstanding Class B (G) Shares (other than Class B (G) Dividend Shares) held by the relevant Shareholder.

# Class L (G) US\$ Distributing (D), Class L (G) US\$ Distributing (A) and Class L (G) US\$ Accumulating Shares

Class L (G) US\$ Distributing (D), Class L (G) US\$ Distributing (A) and Class L (G) US\$ Accumulating Shares may be subject to a CDSC of 1.00%, which will be imposed on redemptions made within twelve months of purchase of the Affiliated Fund Units. The provisions regarding the description and computation of, exceptions to, and waivers of a CDSC described above with regard to Class B (G) Shares apply similarly to Class L (G) US\$ Distributing (D), Class L (G) US\$ Distributing (A) and Class L (B) US\$ Accumulating Shares save that references to the period of "five years" should be replaced with references to "twelve months." No CDSC is imposed upon redemptions of Class L (G) US\$ Distributing (D) or Class L (G) US\$ Accumulating Shares of the FTGF Western Asset US Government Liquidity Fund.

## Class T Shares

A CDSC may be imposed on a redemption proceeds paid to a Shareholder that redeems Class T Shares within the first three years after the Shareholder's purchase of such Class T Shares, if the redemption causes the NAV of the redeeming Shareholder's Class T Share account for the Fund to fall below the amount of all the Shareholder's Purchase Payments of such Fund made during the three years immediately preceding such redemption request. The amount of the CDSC that will be imposed on redemption on Class T Shares will depend upon the number of years since the Shareholder made the Purchase Payment from which an amount is being redeemed. The table below shows the rates of the CDSC applicable with respect to a redemption of Class T Shares:

| Year since Purchase Payment was made | CDSC for Class T<br>Shares |
|--------------------------------------|----------------------------|
| First                                | 3.0%                       |
| Second                               | 2.0%                       |
| Third                                | 1.0%                       |

The CDSC on Class T Shares is calculated by multiplying the applicable CDSC percentage rate by the lower of the NAV of the Class T Shares at the time of purchase or at the time of redemption. Thus, a CDSC will not be imposed on appreciation in the NAV of Class T Shares above the Purchase Payments made during the three years immediately preceding the redemption request. Furthermore, a CDSC will not be imposed on purchases made through dividend reinvestments. For the purposes of calculating the CDSC, the Purchase Payment from which the redemption is made is assumed to be the earliest Purchase Payment from which a full redemption has not already been made.

Three years after the date of settlement of the purchase of Class T Shares, such Class T Shares will convert automatically to Class A Shares based on the relative NAV per Share of each Share Class. Each such conversion will be to the corresponding Share Class – for example, Class T US\$ Distributing (D) Shares will convert to Class A US\$ Distributing (D) Shares. In addition, a certain percentage of Class T Shares that have been acquired by Shareholders through the reinvestment of dividends and distributions ("Class T Dividend Shares"), will also be converted into Class A Shares on the same date. That percentage will be equal to the ratio of the total number of Class T Shares in the relevant Fund being converted at that time to the total number of outstanding Class T Shares (other than Class T Dividend Shares) held by the relevant Shareholder.

Please see "Exchanges of Shares" below for details of the calculation of the CDSC on exchanged Shares that are subsequently redeemed.

## Class K Shares

A CDSC may also be imposed on redemption proceeds payable to a Shareholder that redeems Class K Shares within the first five years following the redeeming Shareholder's purchase of such Class K Shares.

The table below shows the rates of CDSC applicable with respect to a redemption of Class K Shares:

| Year since Purchase Payment was made | CDSC for Class K<br>Shares |
|--------------------------------------|----------------------------|
| First                                | 1.00%                      |
| Second                               | 0.8%                       |
| Third                                | 0.60%                      |
| Fourth                               | 0.40%                      |
| Fifth                                | 0.20%                      |

The CDSC on Class K Shares is calculated by multiplying the applicable CDSC percentage rate by the lower of the Net Asset Value of the Class K Shares at the time of purchase or the Net Asset Value of the Class K Shares at the time of redemption. Thus, a CDSC will not be imposed on an appreciation in the Net Asset Value of Class K Shares above the Purchase Payments made during the five years immediately preceding the redemption request. Furthermore, a CDSC will not be imposed on purchases made through dividend reinvestments. For the purposes of calculating the CDSC, the Purchase Payment from which the redemption is made is assumed to be the earliest Purchase Payment from which a full redemption has not already been made.

Please see "Exchanges of Shares" within the "Buying, Selling, Switching and Converting Shares" section for details of the calculation of the CDSC on exchanged Shares that are subsequently redeemed.

## Waivers of CDSCs

The Manager and each Distributor or relevant Dealer is authorised, but not obliged, to waive the payment of a CDSC on redemptions of Shares of any Share Class upon the death or disability of a Shareholder.

The Manager and each Distributor reserves the right to waive the CDSC under other circumstances as it deems appropriate.

#### MANDATORY REDEMPTION OF SHARES AND FORFEITURE OF DIVIDEND

If a redemption by a Shareholder causes that Shareholder's holding in the Company to fall below the currency equivalent of the initial minimum subscription amount for the relevant Share Class of a Fund, the Company may redeem the whole of that Shareholder's holding in such Share Class. Before doing so, the Company shall notify the Shareholder in writing and allow the Shareholder thirty days to purchase additional Shares to meet the minimum requirement. The Company reserves the right to vary this mandatory redemption amount.

Shareholders are required to notify the Administrator immediately if they become US Persons. Shareholders who become US Persons will be required to dispose of their Shares to non-US Persons on the next Dealing Day thereafter unless the Shares are held pursuant to an exemption which would allow them to hold the Shares and provided that such holding would not have adverse tax consequences for the Company. The Company reserves the right to redeem or require the transfer of any Shares which are or become owned, directly or indirectly, by a US Person or other person if the holding of the Shares by such other person is unlawful or, in the opinion of the Directors, the holding might result in the Company or the Shareholders incurring any liability to taxation or suffering pecuniary or material administrative disadvantage which the Company or the Shareholders might not otherwise suffer or incur.

The Articles of Association provides that any unclaimed dividends shall be forfeited automatically after six years from the date on which it first became payable and on forfeiture will form part of the assets of the Company.

## **TRANSFERS OF SHARES**

All transfers of Shares shall be effected by transfer in writing in any usual or common form and every form of transfer shall state the full name and address of the transferor and the transferee. The instrument of transfer of a Share shall be signed by or on behalf of the transferor. The transferor shall be deemed to remain the holder of the Share until the name of the transferee is entered in the share register in respect thereof. The Directors may decline to register any transfer of Shares if in consequence of such transfer the transferor or transferee would hold less than the minimum initial investment outlined above or would otherwise infringe the restrictions on holding Shares outlined above. The registration of transfers may be suspended at such times and for such periods as the Directors may from time to time determine, provided always that such registration shall not be suspended for more than thirty days in any year. The Directors may decline to register any transfer of Shares unless the instrument of transfer is deposited at the registered office of the Company or at such other place as the Directors may reasonably require together with such other

evidence as the Directors may reasonably require to show the right of the transferor to make the transfer. The transferee will be required to complete an application form which includes a declaration that the proposed transferee is not a US Person. The Company will be required to account for tax on the value of the Shares transferred at the applicable rate unless it has received from the transferor a declaration in the prescribed form confirming that the Shareholder is not an Irish Resident in respect of whom it is necessary to deduct tax. The Company reserves the right to redeem such number of Shares held by a transferor as may be necessary to discharge the tax liability arising. The Company reserves the right to refuse to register a transfer of Shares until it receives a declaration as to the transferee's residency or status in the form prescribed by the Revenue Commissioners.

## **EXCHANGES OF SHARES**

# <u>Limitations on Exchanges of Non-Grandfathered Share Classes</u>

This paragraph applies only to exchanges of Shares between non-Grandfathered Share Classes. Subject to certain conditions described below, a Shareholder may exchange Shares of a certain Share Class of a Fund into another Share Class of the same Fund or another Fund on giving notice to the Administrator in such form as the Administrator may require, provided that the two Share Classes share the same letter designation and that the shareholding satisfies the minimum investment criteria. For example, Shareholders holding Class A Shares may exchange such Shares only for Class A Shares of a different type (such as Class A Shares having a different currency or distribution frequency) of the same or another Fund. Shares of Share Classes with "(PF)" in the name may only be exchanged for Shares of Share Classes that also have "(PF)" in the name, and Shares of Share Classes without "(PF)" in the name may only be exchanged for Shares of Share Classes that also do not have "(PF)" in the name.

The period of ownership for purposes of calculating the CDSC payable on Class B or Class C Shares of another fund, if any, upon a redemption, shall be deemed to commence on the date the Shareholder acquired the Class B or Class C Shares in the initial Fund before the exchange. Class K Shares of a Fund may be exchanged for Class K Shares of the same or another Fund, but may not be exchanged for any Shares of any other Share Class of the same or another Fund. The period of ownership for purposes of calculating the CDSC payable, if any, upon a redemption of the Class K Shares of such other Fund, shall be deemed to commence on the date the Shareholder acquired the Class K Shares of the Fund originally purchased by the Shareholder.

Shareholders holding Shares of a non-Grandfathered Share Class may not exchange such Shares for Shares in a Grandfathered Share Class, whether in the same or a different fund.

Shareholders may also exchange Shares of a Fund (the "Original Fund") for Shares of another Fund (the "Acquired Fund") with the same or a different Dealing Deadline. Where the Funds have different Dealing Deadlines, if an exchange order is received prior to the Dealing Deadline for the Original Fund and the Dealing Deadline for the Acquired Fund for the relevant Dealing Day, then the exchange will be processed on that Dealing Day. If, however, the exchange order is received after the Dealing Deadline for the Original Fund and/or the Acquired Fund for the relevant Dealing Day, then the exchange order will be processed on the next day that is a Dealing Day for both the Original Fund and the Acquired Fund, and will be processed at the NAV on such subsequent Dealing Day.

Notwithstanding the above, the Distributors may permit, in their discretion, exchanges from one Share Class into another Share Class with a different letter designation. Prior approval of the Company is required prior to any exchange of Shares where either Share Class involved is denominated in BRL.

## <u>Limitations on Exchanges of Grandfathered Share Classes</u>

Shareholders holding Shares of a Grandfathered Share Class may exchange such Shares for those of another Grandfathered or non-Grandfathered Share Class, either of the same Fund or another fund, on giving notice to the Administrator in such form as the Administrator may require, provided that the two Share Classes share the same letter designation and that the shareholding satisfies the minimum investment criteria. For example, Class B (G) US\$ Distributing (D) Shares of one Fund may be exchanged for Class B (G) US\$ Distributing (D) Shares or Class B (G) US\$ Accumulating Shares of the same or another fund, and Class GA US\$ Accumulating Shares may be exchanged for Class GA Euro Accumulating or Class A US\$ Distributing (A) Shares of the same or another fund, but not for Class GE Euro Accumulating Shares of the same or another fund. For purposes of these limitations, Class L (G) Shares and Class C Shares shall be considered to share the same letter designation.

# Automatic Conversions of Class B (G) US\$ Distributing (D), Class B (G) US\$ Distributing (A) and Class B (G) US\$ Accumulating Shares

For each Fund offering Class B (G) US\$ Distributing (D), Class B (G) US\$ Distributing (A) and/or Class B (G) US\$ Accumulating Shares, each such Share Class is comprised solely of former unitholders of Affiliated Funds, who received such Shares in exchange for their units of the Affiliated Fund (as defined previously, the "Affiliated Fund Units"). For each such Shareholder, eight years after the date of purchase of the Affiliated Fund Units, the Shareholder's Class B (G) Shares shall convert automatically to Class A (G) Shares of the relevant Fund – Class B (G) US\$ Distributing (D) Shares, Class B (G) US\$ Distributing (A) Shares, and Class B (B) US\$ Distributing (B) Shares shall convert to Class A (C) US\$ Distributing (A) Shares, and Class B (B) US\$ Accumulating Shares shall convert to Class A (C) US\$ Distributing (A) Shares, and Class B (B) US\$ Accumulating Shares shall convert to Class A (C) US\$ Distributing (A) Shares, and Class B (C) US\$ Distribution ("Class B (C) Shares that have been acquired by Shareholders through the reinvestment of dividends and distributions ("Class B Dividend Shares") will also be converted into Class A (C) Shares on the same date. That percentage will be equal to the ratio of the total number of Class B (C) Shares in the relevant Fund being converted at that time to the total number of outstanding Class B (C) Shares (other than Class B (C) Dividend Shares) held by the relevant Shareholder.

## **Exchange Procedures**

Orders to exchange Shares of one Fund into Shares of another fund or Shares of a different Share Class of the same Fund that are received by the Administrator or a Dealer by the Dealing Deadline on a Dealing Day will be dealt with on such Dealing Day in accordance with the following formula:

$$NS = \frac{AxBxC}{E}$$

where:

NS = the number of Shares which will be issued in the new fund;

A = the number of the Shares to be converted;

B = the redemption price of the Shares to be converted;

C = the currency conversion factor, if any, as determined by the Directors; and

E = the issue price of Shares in the new fund on the relevant Dealing Day.

Certain Dealers may impose a deadline for orders that is earlier than the Dealing Deadline. Orders to exchange Shares received by the Administrator or an authorised Dealer after the Dealing Deadline shall be dealt with on the next succeeding Dealing Day in accordance with the above formula. If NS is not an integral number of Shares the Directors reserve the right to issue fractional Shares in the new fund or to return the surplus arising to the Shareholder seeking to convert the Shares. It is not the intention of the Directors to charge a switching fee for the exchange of Shares of one Fund for Shares of another fund or for Shares of a different Share Class of the same Fund. Certain Dealers, however, may charge a switching fee – please ask your Dealer whether it charges a switching fee.

## **CDSC** Applicability

Following an exchange of Shares of the "Original Fund" for Shares of another fund, the Shares acquired shall be subject to the CDSC schedule of the Original Fund. In the event of any exchange by the Shareholder subsequent to the first exchange, the CDSC schedule applicable to the initial Fund for which the Shareholder subscribed shall remain applicable to its investment in such other fund.

## **UMBRELLA CASH ACCOUNTS**

Cash accounts arrangements have been put in place in respect of the Company and the Funds as a consequence of the introduction of new requirements relating to the subscription and/or redemption collection accounts pursuant to the Investor Money Regulations 2015. The following is a description of how such cash accounts arrangements operate. These cash accounts are not subject to the protections of the Investor Money Regulations and instead are subject to the guidance issued by the Central Bank from time to time in relation to umbrella cash accounts.

Subscription monies received from, and redemption monies due to, investors in the Funds and dividend monies due to Shareholders (together, "Investor Monies") will be held in a single Umbrella Cash Account in respect of a particular currency. The assets in the Umbrella Cash Account are assets of the Company (for the relevant Fund).

If subscription monies are received by a Fund in advance of the issue of Shares (which occurs on the relevant Dealing Day), then such monies will be held in the Umbrella Cash Account and will be treated as an asset of the relevant Fund. The subscribing investors will be unsecured creditors of the relevant Fund with respect to their subscription monies until the Shares are issued to them on the relevant Dealing Day. The subscribing investors will be exposed to the credit risk of the institution at which the Umbrella Cash Account has been opened. Such investors will not benefit from any appreciation in the NAV of the Fund or any other Shareholder rights in respect of the subscription monies (including dividend entitlements) until the Shares are issued on the relevant Dealing Day.

Redeeming investors will cease to be Shareholders of the redeemed Shares from the relevant Dealing Day. Redemption and dividend payments will, pending payment to the relevant investors, be held in the Umbrella Cash Account. Redeeming investors and investors entitled to dividend payments held in the Umbrella Cash Account will be unsecured creditors of the relevant Fund with respect to those monies. Where the redemption and dividend payments cannot be transferred to the relevant investors, for example, where the investors have failed to supply such information as is required to allow the Company to comply with its obligations under applicable anti-money laundering and counter terrorist legislation, the redemption and dividend payments will be retained in the Umbrella Cash Account, and investors should address the outstanding issues promptly. Redeeming investors will not benefit from any appreciation in the NAV of the Fund or any other Shareholder rights (including, without limitation, the entitlement to future dividends) in respect of such amounts.

For information on the risks associated with Umbrella Cash Accounts, see "Risks Associated with Umbrella Cash Accounts" in the "Risk Factors" section herein.

## **PUBLICATION OF THE PRICE OF THE SHARES**

Except where the determination of the NAV for a Fund has been suspended, in the circumstances described below, the NAV per Share of each Share Class of each Fund shall be made available at the registered office of the Administrator on each Dealing Day and shall be published no later than the second Business Day immediately succeeding each Dealing Day. In addition, the NAV per Share in respect of each Dealing Day shall be published on the following website: https://www.franklinresources.com/all-sites. Such published information shall relate to the NAV per Share for the Dealing Day and is published for informational purposes only. It is not an invitation to subscribe for, redeem or convert Shares at that NAV. The Company may accept subscriptions for the Funds in freely convertible currencies other than the Base Currency of the Funds, including, but not limited to, Pounds Sterling, Euro or US Dollars.

#### SETTLEMENT PROCEDURES

Unless otherwise agreed with the Administrator, settlement for subscriptions for Shares of each Fund made by direct application by an investor to the Administrator or through a Dealer is due in immediately cleared funds due within the period of time set out in the relevant Supplement. Payment is usually made in currency of the relevant Share Class (other than for BRL denominated Share Classes where settlement and dealing will normally be in US\$) by telegraphic transfer (quoting the subscription reference number, applicant's name and shareholder number, if available) as per the instructions provided on the Application Form. There will be no interest payable to Shareholders who make payment for subscriptions for Shares earlier than the deadline for such payment.

Investors are requested to instruct their bankers to advise the Administrator of the remittance of funds, such advice to include the subscription reference number, applicant's name, Shareholder number (if available) and the Fund for identification purposes. Failure to do so will cause delay in the processing of the transaction onto the register.

Settlement for redemptions will normally be made by telegraphic transfer to the bank account of the Shareholder as specified in the application form (at the Shareholder's risk) or as otherwise agreed in writing. Settlement for redemptions of Shares for each Fund will normally be made within the period of time set out in the relevant Supplement. The Directors in their sole discretion may delay remittance of redemption proceeds for up to fourteen days after the Dealing Day on which the redemption request is effective. The cost of such settlement by telegraphic transfer may be passed on to the Shareholder.

## TEMPORARY SUSPENSION OF VALUATION OF THE SHARES AND SALES AND REDEMPTIONS

Unless otherwise provided in the relevant Supplement, the Company may temporarily suspend the determination of the NAV and the sale or redemption of Shares in any Fund during:

- (i) any period (other than ordinary holiday or customary weekend closings) when any market is closed which is the main market for a significant part of the Fund's investments, or when trading thereon is restricted or suspended;
- (ii) any period when any emergency exists as a result of which disposal by the Company of investments which constitute a substantial portion of the assets of the Fund is not practically feasible;
- (iii) any period when for any reason the prices of any investments of the Fund cannot be reasonably, promptly or accurately ascertained by the Fund;
- (iv) any period when remittance of monies which will, or may be, involved in the realisation of, or in the payment for, investments of the Fund cannot, in the opinion of the Directors, be carried out at normal rates of exchange; or
- (v) any period when proceeds of the sale or redemption of the Shares cannot be transmitted to or from the Fund's account.

The Company will notify any suspension to the Central Bank immediately within the same Business Day. If the suspension is likely to continue for more than fourteen days, the Company will inform the persons likely to be affected. The Company will take all reasonable steps to bring any suspension to an end as soon as practicable. The Company may elect to treat the first Business Day after a suspension as a substitute Dealing Day.

## MANAGEMENT AND ADMINISTRATION

## THE BOARD OF DIRECTORS

The Board of Directors is responsible for managing the business affairs of the Company in accordance with the Constitution. The Directors have delegated certain functions to the Manager, the Investment Managers, the Administrator and other parties, which may perform such delegated functions under the supervision and direction of the Directors.

The Directors and their principal occupations are set forth below. None of the Directors is an executive director. The address of the Directors is the registered office of the Company.

JOSEPH CARRIER (US) is a Director of each of the Franklin Templeton Irish Domiciled Funds. Mr. Carrier was previously the Senior Vice President, Enterprise Risk Management for Franklin Templeton Investments. Prior to joining Franklin Templeton, he was the Chief Risk Officer and Chief Audit Executive for Legg Mason, Inc. and served on the boards of directors of Martin Currie Investment Management Ltd (United Kingdom) and Legg Mason Investments Ireland Limited (Ireland). He joined Legg Mason after serving as Vice President and Division Head of Investment Operations at T. Rowe Price and Treasurer and Principal Financial Officer of the T. Rowe Price Mutual Funds. Before joining T. Rowe Price, he served as the Industry Chairman for Coopers & Lybrand's Investment Management practice in the United States. He has also served as Assistant Chief Accountant in the Division of Investment Management with the U.S. SEC.

Mr. Carrier was formerly a member of the board of directors of ICI Mutual Insurance Company; and immediate past chair of the Investment Company Institute's ("ICI") Risk Management Committee, and the past chair of the ICI's Accounting\Treasurer's Committee. He was also a former member of the Investment Companies Expert Panel of the AICPA, was a member of the AICPA's Investment Companies Committee from 1994-1997 and a contributing author to the Audit and Accounting Guide for Investment Companies.

Mr. Carrier is currently a member of the Board of Trustees for the TIAA-CREF Funds, serves on the board of the Cal Ripken, Sr. Foundation, and is an advisory Board Member, Loyola University Maryland Sellinger School of Business and Management - Management and International Business Program.

He is a graduate of Loyola University in Baltimore and a Certified Public Accountant.

**FIONNUALA DORIS (Irish)** is an Assistant Professor of Accounting in the School of Business in Maynooth University, Ireland. Prior to joining Maynooth University, Ms. Doris was Financial Controller and Company Secretary of Temple

Bar Properties Ltd, Dublin from 1999 to 2001. She trained with PricewaterhouseCoopers, Dublin from 1993 to 1996 and worked as an Audit Manager in their Asset Management group until 1999 where she specialised in the audit of UCITS funds. Ms. Doris is also a Director of each of the Franklin Templeton Irish Domiciled Funds. Ms. Doris holds a BA (Hons) in Economics from University College Dublin (1992), a Postgraduate Diploma in Accounting from Dublin City University (1993) and is a Fellow of the Institute of Chartered Accountants in Ireland.

WILLIAM JACKSON (UK) is Chief Administration Officer for Technology & Operations at Franklin Templeton ("FT"). Mr. Jackson is currently responsible for supporting the Head of Technology & Operations with Strategic Initiatives, Planning and Finance. Mr. Jackson is also responsible for FT's Lux Management Company, Franklin Templeton International Services S.à r.l. He is a director of a number of Franklin Templeton corporate and fund entities, including the Manager, and fund entities based in the UK, Ireland and Luxembourg. Mr Jackson joined Franklin Templeton in 1999 as Head of European Fund Accounting and progressed to Head of International Fund Accounting in 2002. From 2005 to 2008, he was Managing Director for Franklin Templeton International Services in Luxembourg. From 2008 to 2011 he was responsible for International Fund Accounting, PMO and New Business Services. Between 2011 to 2013 Mr. Jackson was President of Franklin Templeton International Services based in Hyderabad. From 2013 – 2018 he was Senior Vice President of Franklin Templeton Services, the investment operations and fund administration division of Franklin Templeton.

Prior to joining Franklin Templeton, Mr Jackson spent nine years with Fleming Asset Management in Edinburgh and Luxembourg. Mr Jackson earned his degree in industrial chemistry from Paisley College and is a member of The Chartered Institute of Management Accountants.

JOSEPH KEANE (Irish) provides consultancy services to the mutual and hedge fund industry and acts as an independent director to fund companies. Mr. Keane is also a Director of each of the Franklin Templeton Irish Domiciled Funds. From March 2004 through April 2007, he was Chief Financial Officer of the Vega Hedge Fund Group. In 2002, he founded CFO.IE, and he acted as its Chief Executive Officer through February 2004. He was Head of Operations for SEI Investments, Global Fund Services from 2000 to 2002 and prior to that Managing Director of ABN AMRO Trust Company (Cayman) in the Cayman Islands from 1995 to 2000. He is a Fellow of the Institute of Chartered Accountants in Ireland. Mr. Keane has forty years' experience in investment funds' management and administration, banking and public accounting.

JOSEPH LAROCQUE (US) is the principal and owner of Lighthouse Advisors which provides US tax consultancy services to its clients in Baltimore, Maryland, USA. Mr. LaRocque is also a Director of each of the Franklin Templeton Irish Domiciled Funds. He is the Chairman of the Board and a former Managing Director in charge of Affiliate Strategic Initiatives at Legg Mason. Mr LaRocque also serves as a Director of other fund boards. Mr. LaRocque worked for Legg Mason from 2001 until July 2019. He is a Certified Public Accountant and from 1991 to 2001 was employed by PricewaterhouseCoopers in Boston, Massachusetts, Dublin, Ireland and Baltimore, Maryland in several capacities, most recently as a Senior Manager in their global financial services practice.

**JASPAL SAGGER (UK)** is the Head of Global Product Strategy and Development for Franklin Templeton having held a similar role at Legg Mason until it was acquired in August 2020. Jaspal works closely with Franklin Templeton's global investment teams and regional distribution teams to define the firms' global product strategy and deliver investment solutions for Franklin Templeton's clients.

Mr. Sagger joined Legg Mason in February 2014, as Head of International Product Strategy, and assumed the role of Global Head of Product Strategy and Development in January 2019.

Previously, Mr. Sagger was Head of Product, EMEA and Head of Product Strategy at HSBC Global Asset Management, and was a member of the HSBC Asset Management's European Executive Committee. He has a BA (Hons) in Business Studies and a Masters in International Banking and Finance from the London Metropolitan University.

**JANE TRUST (US)** is the Senior Vice President – Fund Board Management for Franklin Templeton. Ms. Trust also manages and serves as a Director of each of the Franklin Templeton Irish Domiciled Funds. She also oversees governance structure and partners closely with internal groups, such as Legal and Accounting, on board areas of focus. Prior to joining Franklin Templeton, Jane was a Senior Managing Director at Legg Mason & Co., LLC. and President and CEO of the Legg Mason — Affiliated Funds.

Since 2019, Ms. Trust served as Legg Mason's Global Head of Product Management and had responsibility for U.S. Fund Board governance since 2015. From 2017 to 2019, she served as the Head of U.S. Product Management

Ms. Trust joined Legg Mason in 1987. From 2007 to 2014, Ms. Trust held various roles in Legg Mason companies, including senior investment roles within Legg Mason Capital Management ("LMCM"), which became part of ClearBridge Investments in March 2013, and Legg Mason Investment Counsel ("LMIC").

Ms. Trust was an Institutional Portfolio Manager for LMCM, managing accounts on behalf of sovereign wealth funds, pension plans, public funds and mutual funds. At LMIC, Ms. Trust was Head of Investments, supervising a team of equity and fixed income portfolio managers and overseeing the firm's trading desk.

Ms. Trust received an AB in Engineering Sciences from Dartmouth College and a Master of Administrative Science in Finance from The Johns Hopkins University. She is a CFA® charterholder having received the Chartered Financial Analyst (CFA) designation in 1991, and she is also a member of the CFA Institute and the Baltimore CFA Society.

The Company Secretary is Bradwell Limited having its registered office at Ten Earlsfort Terrace, Dublin 2, Ireland.

The Articles of Association do not stipulate a retirement age for Directors and do not provide for the retirement and reelection of Directors each year. The Articles of Association provide that a Director may be a party to any transaction or arrangement with the Company or in which the Company is interested provided that he has disclosed to the Directors the nature and extent of any material interest which he may have. A Director may vote in respect of any proposal concerning any other company in which he is interested, directly or indirectly, whether as an officer or shareholder or otherwise, provided that he is not the holder of 5% or more of the issued shares of any class of such company or of the voting rights available to members of such company. A Director may also vote in respect of any proposal concerning an offer of shares in which he is interested as a participant in an underwriting or sub-underwriting arrangement and may also vote in respect of the giving of any security, guarantee or indemnity in respect of money lent by the Director to the Company or in respect of the giving of any security, guarantee or indemnity to a third party in respect of a debt obligation of the Company for which the Director has assumed responsibility in whole or in part.

The Articles of Association provide that the Directors may exercise all the powers of the Company to borrow money or to charge its undertaking, property or any part thereof and may delegate these powers to the Investment Managers.

#### THE MANAGER

The Company has appointed Franklin Templeton International Services S.à r.l. (the "Manager") to manage the Company pursuant to the Management Agreement as transferred to Franklin Templeton International Services S.à r.l. by operation of law following the merger of Legg Mason Investments (Ireland) Limited into Franklin Templeton International Services S.à r.l. The Manager is organised under the laws of Luxembourg and authorised and regulated by the Commission de Surveillance du Secteur Financier. It is a part of Franklin Templeton Investments. Franklin Templeton Investments provides investment management and advisory services to a worldwide client base.

The directors of the Manager are Craig Blair, Bérengère Blaszczyk, Martin Dobbins, Jane Trust, Ed Venner, William Jackson, and Gwen Shaneyfelt.

**CRAIG BLAIR** is a conducting officer and director of the Manager. Mr Blair joined Franklin Templeton in 2004 where he held a number of roles within the organisation in fund administration. Mr Blair holds an MBA from Manchester Business School, is a Member of the Chartered Institute of Management Accountants and holds a Law degree from Leicester University.

**BERENGERE BLASZCZYK** is Head of Distribution France-Benelux at Franklin Templeton, manager of the Belgium and Dutch branches of the Manager and Conducting Officer of Franklin Templeton France SA. Ms. Blaszczyk joined Franklin Templeton in 2002 where she held a number of roles within the organisation, in marketing and communications, investor education, sales and sales support management. She started her career in asset management in 2000, after obtaining a BA in Business administration and international affairs from HEC Liège.

**JANE TRUST** is also a Director of the Company (see director biography above).

**EDWARD VENNER** is distribution chief operating officer for Franklin Templeton, with responsibility for global product, marketing and other business functions such as data and analytics, technology and strategy. Prior to Franklin Templeton's acquisition of Legg Mason, Ed was COO for Global Distribution at Legg Mason having previously served as international chief financial officer and in other finance roles at the firm. Ed also spent a year as acting head of Global Distribution in 2017 and two years (2018-2019) as interim head of US Sales. Prior to joining Legg Mason, Ed trained as a chartered accountant with Ernst & Young in their London Asset Management Practice. He holds a Bachelor of Arts (with honours) in Economics from the University of Durham and was also conferred membership

(ACA) of the Institute of Chartered Accounts of England & Wales ("ICAEW") in 1998 and subsequently a fellowship (FCA) of the ICAEW in 2011.

MARTIN DOBBINS is the Founder and CEO of Sage Advisory, s.á.r.l., with over 30 years of international experience in the financial industry. He provides advisory services and directorships to some of the leading asset management, financial service and technology firms. He supports investment and start-up firms in strategy, acquisitions, regulatory framework, and corporate governance. He is a board member for investment funds, financials service and technology firms. He chairs a start-up firm utilizing block chain and AI for shareholder and distribution activities. Martin has had management assignments in Asia / Pacific, UK, Continental Europe and the U.S. He was the former European and Luxembourg CEO & Country Head for a U.S. Bank where he chaired the Luxembourg executive group. As a global systemically important institution he was the lead executive to the European Central Bank's Joint Supervisory team. He led the growth and development of its Luxembourg entity to be the leading Fund Administrator and was a key executive member in numerous global acquisitions.

WILLIAM JACKSON is also a Director of the Company (see director biography above).

**GWEN SHANEYFELT** is responsible for global corporate accounting, accounting policy, financial reporting, taxation and transfer pricing for Franklin Templeton Investments. Mrs. Shaneyfelt has devoted her career to the financial services industry and has spent more than 20 years in the investment management industry. From 2006 through 2011, she served as chairman of the ICI Tax and Advisor/Distributor Tax committees. Prior to joining Franklin Templeton, Mrs. Shaneyfelt was Executive Director of Tax at Morgan Stanley Investment Management where she was responsible for all corporate and fund tax matters for the Investment Management Division. In addition to Morgan Stanley, Mrs. Shaneyfelt's investment services career includes senior tax positions at Van Kampen Investments and KPMG Peat Marwick where she was Senior Tax Manager. Mrs. Shaneyfelt holds a BS in Accountancy from Northern Illinois University. She is an Illinois Certified Public Accountant in the State of Illinois.

The Management Agreement provides that the Manager shall be responsible for investment management, administration and distribution. The Manager will not be liable for any loss suffered by the Company or a Shareholder except a loss resulting from negligence, willful misfeasance, bad faith or reckless disregard on the part of the Manager or any of its employees in the performance of its duties and obligations. The Manager will not be liable to the Company for losses arising from (i) the instructions or information provided by the Company, Depositary or any other agent of the Company to the Manager, or (ii) the acts or omissions of any other person that was not appointed as a delegate by the Manager. The Company agrees to indemnify the Manager and keep it indemnified from and against all liability, loss, damage or cost arising from the breach of the Management Agreement by the Company, except in the case of negligence, willful misfeasance, bad faith or reckless disregard by the Manager of its duties. The appointment of the Manager shall continue in full force and effect unless and until terminated at any time by either party giving 90 days' written notice to the other party. Either party shall be entitled to terminate the Management Agreement immediately in the event of the insolvency of the other party, the inability of the other party to perform its obligations under applicable law, the material breach by the other party of the Management Agreement not cured within 30 days.

#### THE INVESTMENT MANAGERS AND SUB-INVESTMENT MANAGERS

The Company, under the Management Agreement, authorises the Manager at its own costs and expenses to engage one or more investment managers to act as investment manager to the Funds, provided the appointments of such investment managers are in accordance with the requirements of the Central Bank Rules. Under the terms of the Management Agreement, the Manager, in such instances, shall remain responsible to the Company and the Funds for the performance of its obligations under the Management Agreement. The Manager, pursuant to its Management Agreement with the Company and in accordance with the requirements of the Central Bank, has appointed, and may appoint in the future, affiliated companies as investment managers to manage the Funds, including the investment managers identified below. Disclosure of any investment managers, other than those identified below, appointed by the Manager will be provided to Shareholders upon request and details thereof will be disclosed in the periodic reports to Shareholders. Under the Investment Management Agreements, each of the following investment managers is authorised at its own costs and expenses to engage one or more sub-investment managers or advisers for the purposes of assisting it with carrying out its duties and responsibilities as investment managers, provided that the appointment of such other sub-investment managers is in accordance with the requirements of the Central Bank Rules. Under the terms of the Investment Management Agreements, the Investment Managers, in such instances, shall remain responsible to the Manager for the performance of their obligations under such agreements. Disclosure of any sub-investment managers/advisers appointed by the Investment Managers (and not otherwise disclosed below) will be provided to Shareholders upon request and details thereof will be disclosed in the periodic reports to Shareholders.

WESTERN ASSET MANAGEMENT COMPANY LIMITED: The Manager, pursuant to an amended and restated Investment Management Agreement dated 21 December 2022, appoints Western Asset Management Company Limited ("Western Asset UK") to serve as Investment Manager of certain Funds as detailed under the "Investment Manager" section in the relevant Supplement. Western Asset UK is part of Franklin Templeton Investments, and is organised under the laws of England and Wales. Western Asset UK is registered as an investment adviser with the SEC under the Investment Advisers Act of 1940 (the "Advisers Act") and is authorised and regulated by the Financial Conduct Authority of the United Kingdom. Western Asset UK specialises in providing investment advice in investing in fixed income investments. It currently serves as investment adviser to institutional accounts, such as corporate pension plans, mutual funds and endowment funds, as well as to individual investors. Collectively, Western Asset (including Western Asset Management Company, Western Asset Management Company Limited, Western Asset Management Company Pte. Ltd., Western Asset Management Company Distribuidora de Titulos e Valores Mobiliários Limitada and other Western Asset entities) had total assets under management of approximately US\$443.9 billion as of 31 March 2020.

FRANKLIN TEMPLETON INVESTMENT MANAGEMENT LIMITED: The Manager, pursuant to an amended and restated Investment Management Agreement dated 21 December 2022, appoints Franklin Templeton Investment Management Limited to serve as Investment Manager of certain Funds as detailed under the "Sub-Investment Managers" section in the relevant Supplement. Franklin Templeton Investment Management Limited is authorised and regulated by the Financial Conduct Authority (FCA). Franklin Templeton Investment Management Limited is registered as a Private Limited Company in England and Wales and is part of Franklin Templeton Investments. Franklin Templeton Investment Management Limited had total assets under management of approximately US\$22.1 billion as of 30 Sept 2022.

WESTERN ASSET MANAGEMENT COMPANY, LLC: Western Asset UK, pursuant to an amended and restated Sub-Investment Management Agreement dated 21 December 2022, appoints Western Asset Management Company, LLC to serve as a Sub-Investment Manager of certain Funds as detailed under the "Sub-Investment Managers" section in the relevant Supplement. Western Asset Management Company, LLC is a part of Franklin Templeton Investments and is also registered in the US as an investment adviser with the SEC under the Advisers Act.

WESTERN ASSET MANAGEMENT COMPANY DISTRIBUIDORA DE TITULOS E VALORES MOBILIÁRIOS LIMITADA: Western Asset UK, pursuant to an amended and restated Sub-Investment Management Agreement dated 21 December 2022, appoints Western Asset Management Company Distribuidora de Titulos e Valores Mobiliários Limitada to serve as a Sub-Investment Manager of certain Funds as detailed under the "Sub-Investment Managers" section in the relevant Supplement. Western Asset Management Company Distribuidora de Titulos e Valores Mobiliários Limitada is incorporated under the laws of Brazil and is registered as an investment manager with the Brazilian Securities and Exchange Commission. It is a part of Franklin Templeton Investments.

WESTERN ASSET MANAGEMENT COMPANY PTE. LTD: Western Asset UK, pursuant to an amended and restated Sub-Investment Management Agreement dated 21 December 2022, appoints Western Asset Management Company Pte. Ltd. to serve as a Sub-Investment Manager of certain Funds as detailed under the "Sub-Investment Managers" section in the relevant Supplement. Western Asset Management Company Pte. Ltd. is organised under the laws of Singapore and is a part of Franklin Templeton Investments. Western Asset Management Company Pte. Ltd. holds a capital markets licence with the Monetary Authority of Singapore.

WESTERN ASSET MANAGEMENT COMPANY LTD: Western Asset UK, pursuant to an amended and restated Sub-Investment Management Agreement dated 21 December 2022, appoints Western Asset Management Company Ltd to serve as a Sub-Investment Manager of certain Funds as detailed under the "Sub-Investment Managers" section in the relevant Supplement. Western Asset Management Company Ltd is incorporated under the laws of Japan, is registered as an investment advisor with Kanto Local Finance Bureau under the Law Concerning Regulation, etc. of Investment Advisory Business Relating to Securities (Law No.74 of 1986, as amended, or the "Investment Advisory Law"). It is authorised as a discretionary investment manager under the Investment Advisory Law, and is regulated by the Financial Services Agency of Japan.

WESTERN ASSET MANAGEMENT COMPANY PTY LIMITED: Western Asset UK, pursuant to an amended and restated Sub-Investment Management Agreement dated 21 December 2022, appoints Western Asset Management Company Pty Limited to serve as a Sub-Investment Manager of certain Funds as detailed under the "Sub-Investment Managers" section in the relevant Supplement. Western Asset Management Company Pty Limited is organised under the laws of Australia and is regulated by the Australian Securities & Investments Commission. Western Asset Management Company Pty Limited is a part of Franklin Templeton Investments.

BRANDYWINE GLOBAL INVESTMENT MANAGEMENT, LLC: The Manager, pursuant to an amended and restated Investment Management Agreement dated 21 December 2022, appoints Brandywine Global Investment Management, LLC ("Brandywine") to serve as the Investment Manager of certain Funds as detailed under the "Investment Manager" section in the relevant Supplement. Brandywine is organised under the laws of the State of Delaware, USA. It is a part of Franklin Templeton Investments. Brandywine is registered as an investment adviser in the United States under the Advisers Act. Brandywine acts as investment adviser to institutional accounts, such as corporate pension plans, mutual funds and endowment funds, as well as individual investors. Brandywine had total assets under management of approximately US\$60.2 billion as of 31 March 2020.

ROYCE & ASSOCIATES, LP (trading under the name "Royce Investments Partners"): The Manager, pursuant to an amended and restated Investment Management Agreement dated 21 December 2022, appoints Royce & Associates, LP (trading under the name Royce Investments Partners) ("Royce") to serve as the Investment Manager of certain Funds as detailed under the "Investment Manager" section in the relevant Supplement. Royce is a part of Franklin Templeton Investments and is registered as an investment adviser with the SEC under the Advisers Act. Royce has been investing in small-cap securities with a value approach for more than 25 years. As of 31 March 2020, Royce had approximately US\$9 billion of assets under management.

CLEARBRIDGE INVESTMENTS, LLC: The Manager, pursuant to an amended and restated Investment Management Agreement effective on 21 December 2022, appoints ClearBridge Investments, LLC to serve as the Investment Manager of certain Funds as detailed under the "Investment Manager" section in the relevant Supplement. ClearBridge Investments, LLC is organised under the laws of the State of Delaware, and is registered as an investment adviser in the United States with the SEC. ClearBridge Investments, LLC is a part of Franklin Templeton Investments. As of 31 March 2020, ClearBridge Investments, LLC had approximately US\$120.3 billion of assets under management.

FRANKLIN TEMPLETON AUSTRALIA LIMITED (trading under the name "Martin Currie Australia"): The Manager, pursuant to an amended and restated Investment Management Agreement dated 21 December 2022 appoints Franklin Templeton Australia Limited ("Martin Currie Australia") to serve as the Investment Manager of certain Funds as detailed under the "Investment Manager" section in the relevant Supplement. Martin Currie Australia is organised under the laws of Australia and is regulated by the Australian Securities & Investments Commission. It is a part of Franklin Templeton Investments. As of 31 March 2020, Martin Currie Australia had approximately US\$5.3 billion of assets under management.

MARTIN CURRIE INVESTMENT MANAGEMENT LTD: The Manager, pursuant to an amended and restated Investment Management Agreement dated 21 December 2022, appoints Martin Currie Investment Management Ltd to serve as the Investment Manager of certain Funds as detailed under the "Investment Manager" section of the relevant Supplement. Martin Currie Investment Management Ltd is a part of Franklin Templeton Investments, organised under the laws of Scotland. Martin Currie Investment Management Ltd is authorised and regulated by the Financial Conduct Authority of the United Kingdom and is registered as an investment adviser with the SEC under the Advisers Act. As of 31 March 2020, Martin Currie Investment Management Limited had assets under management equal to approximately US\$ 6.7 billion.

TEMPLETON ASSET MANAGEMENT LTD: Martin Currie Investment Management Ltd, pursuant to a Sub-Investment Management Agreement dated 1 January 2023, as amended has appointed Templeton Asset Management Ltd to serve as a Sub-Investment Manager of certain Funds as detailed under the "Sub-Investment Managers" section of the relevant Supplement. Templeton Asset Management Ltd was established under the laws of Singapore and is a part of Franklin Templeton Investments. Templeton Asset Management Ltd is licensed and regulated by the Monetary Authority of Singapore. As of 31 December 2022, Templeton Asset Management Ltd had assets under management equal to approximately Singapore \$ 32,252,581,274.

CLEARBRIDGE INVESTMENTS (NORTH AMERICA) PTY LIMITED: The Manager, pursuant to an Investment Management Agreement dated 21 December 2022, appoints ClearBridge Investments (North America) Pty Limited to serve as the Investment Manager of certain Funds as detailed in the "Investment Manager" section of the relevant Supplement. ClearBridge Investments (North America) Pty Limited is an Australian public company, limited by shares. ClearBridge Investments (North America) Pty Limited is a part of Franklin Templeton Investments.

FRANKLIN ADVISERS, INC.: The Manager, pursuant to an amended and restated Investment Management Agreement dated 21 December 2022, appoints Franklin Advisers, Inc. to serve as the Investment Manager of certain Funds as detailed in the "Investment Manager" section of the relevant Supplement. Franklin Advisers, Inc. is an American public company, limited by shares, incorporated in 1985 and is registered as an investment adviser with the

SEC under the Advisers Act. As of 30 April 2021, Franklin Advisers, Inc. had approximately US\$3.72 billion of assets under management.

#### THE ADMINISTRATOR

The Company has appointed BNY Mellon Fund Services (Ireland) Designated Activity Company to act as administrator, registrar and transfer agent of the Company with responsibility for performing the day to day administration of the Company, including the calculation of the Net Asset Value and the Net Asset Value per Share of each Fund. The Administrator was incorporated as a private limited company in Ireland on 31st May 1994 and was subsequently converted to a designated activity company on 27th January 2016 under the Companies Act 2014 (as amended). The Administrator is engaged in the provision of fund administration, accounting, registration, transfer agency and related shareholders services to collective investment schemes and investment funds. The Administrator is authorised by the Central Bank under the Investment Intermediaries Act, 1995.

The Administration Agreement may be terminated by any party on ninety days' notice in writing to the other parties at any time or may be terminated immediately by any party in the event of: (i) another party going into liquidation or involuntary winding up or the appointment of an examiner or receiver to that party or on the happening of a like event whether at the direction of an appropriate regulatory agency or court of competent jurisdiction or otherwise; or (ii) another party failing to remedy a material breach of the Administration Agreement within thirty (30) days of being requested to do so; or (iii) another party being unable to pay its debts as they fall due or otherwise become insolvent or enter into any composition or arrangement with or for the benefit of its creditors or any class thereof; or (iv) where the other party is the Company or the Manager, the authorisation by the Central Bank of the Company or the Manager being revoked; or (v) another party being no longer permitted to perform its obligations under the Administration Agreement pursuant to applicable law.

The Administration Agreement provides that in the absence of negligence, willful misfeasance, bad faith or fraud on the part of the Administrator, the Administrator will not be liable to the Company for any loss incurred by the Company in connection with the performance by the Administrator of its obligations and duties under the Administration Agreement and the Company agrees to indemnify the Administrator against any loss suffered by the Administrator in the performance of its obligations under the Administration Agreement save where such loss arises as a result of negligence, willful misfeasance, bad faith or fraud on the part of the Administrator or from reckless disregard by the Administrator of its obligations under the Administration Agreement.

## THE DEPOSITARY

The Company has appointed The Bank of New York Mellon SA/NV, Dublin branch to act as Depositary of the Company's assets pursuant to the Depositary Agreement.

The Depositary is a limited liability company established in Belgium on 30 September 2008. The principal activity of the Depositary is asset servicing, which is provided to both third party and to internal clients within The Bank of New York Mellon group. The Depositary is regulated and supervised as a significant credit institution by the European Central Bank (ECB) and the National Bank of Belgium (NBB) for prudential matters and under the supervision of the Belgian Financial Services and Markets Authority (FSMA) for conduct of business rules. It is regulated by the Central Bank of Ireland for conduct of business rules.

Both the Administrator and the Depositary are wholly-owned indirect subsidiaries of The Bank of New York Mellon Corporation. BNY Mellon is a global financial services company focused on helping clients manage and service their financial assets, operating in 35 countries and serving more than 100 markets. BNY Mellon is a leading provider of financial services for institutions, corporations and high-net-worth individuals, providing superior asset management and wealth management, asset servicing, issuer services, clearing services and treasury services through a worldwide client-focused team. As at 31 December 2022, it had US\$44.3 trillion in assets under custody and administration and US\$1.8 trillion in assets under management.

The Depositary will be obliged, *inter alia*, to ensure that the sale, issue, repurchase and cancellation of Shares in the Company is carried out in accordance with the UCITS Regulations and the Articles of Association. The Depositary will carry out the instructions of the Company, unless they conflict with the UCITS Regulations or the Articles of Association. The Depositary is also obliged to enquire into the conduct of the Company in each financial year and report thereon to Shareholders.

The Depositary will be liable for loss of financial instruments held in custody or in the custody of any sub-custodian, unless it can prove that loss was not as a result of the Depositary's negligent or intentional failure to perform its

obligations and has arisen as a result of an external event beyond its reasonable control, the consequences of which would have been unavoidable despite all reasonable efforts to the contrary. The Depositary shall also be liable for all other losses suffered as a result of the Depositary's negligent or intentional failure to properly fulfill its obligations under the UCITS Regulations.

The Depositary has power to delegate the whole or any part of its depositary functions, however, its liability will not be affected by the fact that it has entrusted to a third party some or all of the assets in its safekeeping. The Depositary has delegated certain of its safe-keeping duties in respect of financial instruments in custody to The Bank of New York Mellon. The list of sub-delegates appointed by the Depositary or The Bank of New York Mellon is set out in Schedule VIII hereto. The use of particular sub-delegates will depend on the markets in which the Company invests. No conflicts arise as a result of such delegation.

Up-to-date information regarding the duties of the Depositary, any conflicts of interest that may arise and the Depositary's delegation arrangements will be made available to investors by the Company on request.

The Depositary Agreement may be terminated by any party by giving not less than ninety days' written notice to the other parties. The Company and the Manager may terminate the Depositary Agreement forthwith in the event that: (i) the Depositary shall go into liquidation (except voluntary liquidation for the purpose of reconstruction or amalgamation upon terms previously approved in writing by the Company which approval shall not be unreasonably withheld, delayed or conditioned) or being unable to pay its debts within the meaning of Section 570 of the Companies Act or in the event of the appointment of a receiver over any of the assets of the Company or if an examiner is appointed to the Company or if some event having an equivalent effect occurs; (ii) the Depositary fails to remedy a material breach of the Depositary Agreement within thirty (30) days of being requested to do so; or (iii) the Depositary is no longer authorised to act as a depositary to a fund authorised under the UCITS Regulations or otherwise under applicable law to carry out its functions pursuant to the Depositary Agreement. The Depositary shall continue in office until a successor is appointed. The Depositary's appointment shall not terminate until revocation of the Company's authorisation by the Central Bank.

## THE SHAREHOLDER SERVICING AGENTS

Under the terms of the Master Shareholder Servicing Agent Agreement, the Master Shareholder Servicing Agent is authorised at its own costs and expenses to engage one or more parties for the purpose of assisting it with carrying out in duties under the agreement, provided that the Master Shareholder Servicing Agent shall remain responsible to the Manager for the performance of its obligations under such agreement. Pursuant to this, the Master Shareholder Servicing Agent has appointed FTIA and Templeton Asset Management Ltd as additional Shareholder Servicing Agents of the Company. The Master Shareholder Servicing Agent is organised under the laws of the State of Delaware, USA and is registered with the SEC as a broker-dealer. Templeton Asset Management Ltd is organised under the laws of Singapore and is regulated by the Monetary Authority of Singapore. The Shareholder Servicing Agents are affiliated with each other because all are part of Franklin Templeton Investments. The terms relating to the appointment of each Shareholder Servicing Agent are set out in the Shareholder Servicing Agreements.

Under each Shareholder Servicing Agreement, the Shareholder Servicing Agent is responsible for providing various services to the Funds and their shareholders, including among other things: (1) maintaining adequate personnel and facilities in order to provide the services set forth in the Shareholder Servicing Agreement; (2) responding to shareholders' inquiries relating to their investment in Shares; (3) assisting shareholders with processing purchase, exchange and redemption requests, and forwarding such orders to the Administrator; (4) assisting shareholders with changing dividend options, account designations, and addresses; (5) making its books and records relating to the Funds available for audit and answering questions with respect to same; (6) consulting with the Funds regarding legal issues; (7) assisting the Administrator in monitoring and developing compliance procedures for the Funds which will include, among other matters, procedures to assist the Investment Managers in monitoring compliance with the policies described in the Funds' Prospectus; (8) preparing and furnishing Shareholders with performance information (including yield and total return information); and (9) providing such other services as the Company may reasonably request from time to time, to the extent such services are permissible under applicable law.

Each Shareholder Servicing Agent will not be liable for any loss suffered by the Company, the Manager, the Funds, or a Shareholder except a loss resulting from negligence, willful misfeasance, bad faith or reckless disregard on the part of the Shareholder Servicing Agent or any of its employees in the performance of its duties and obligations. The Company agrees to indemnify the Master Shareholder Servicing Agent and keep it indemnified from and against all liability, loss, damage or cost incurred by the Master Shareholder Servicing Agent, except in the case of negligence, willful misfeasance, bad faith, or reckless disregard of the Master Shareholder Servicing Agent's duties. The

appointment of each Shareholder Servicing Agent shall continue in full force and effect unless and until terminated at any time by either party giving ninety days written notice to the other party.

The Manager has authorised Franklin Templeton Securities Investment Consulting (SinoAm) Inc to provide shareholder services in respect of Taiwan. Franklin Templeton Securities Investment Consulting (SinoAm) Inc is organised under the laws of the Republic of China (Taiwan).

## THE DISTRIBUTORS

Under the terms of the Master Distribution Agreement between the Manager, the Company and the Master Distributor, the Master Distributor is authorised to market, promote, offer and arrange for the sale and redemption of Shares of the Company (collectively, "distribution services"). In addition, the Master Distributor is authorised at its own costs and expenses to engage one or more distributors for the purpose of assisting it with carrying out in duties and responsibilities, provided the appointments of such other firms are made in accordance with the requirements of the Central Bank Rules. Under the terms of the Master Distribution Agreement between the Manager, the Company and the Master Distributor, the Master Distributor in such instances shall remain responsible to the Manager for the performance of its obligations under such agreement. The Master Distributor, in accordance with the requirements of the Central Bank, has appointed FTIA and Templeton Asset Management Ltd as additional Distributors of the Funds. The Manager has also appointed FT Luxembourg and Franklin Templeton Securities Investment Consulting (SinoAm) Inc to provide certain distribution services.

The terms relating to the appointment of each of these firms as Distributors of the Funds are set forth in the Distribution Agreements. Under the Distribution Agreements, which are terminable by either party on ninety days' notice to the other party, the Distributors are responsible for marketing, promoting, offering and arranging for the sale and redemption of Shares subject to the terms and conditions of the Distribution Agreement and this Prospectus. A Distributor may also enter into sub-distribution or dealer agreements with brokers, securities dealers and other intermediaries of its choice for the marketing, promotion, offer, sale and redemption of the Shares of the Company. The Distributors shall not be liable for any loss of the Company, the Funds, or a Shareholder except a loss resulting from negligence, wilful misfeasance, bad faith or reckless disregard on the part of the Distributors or any of their officers, directors, employees, or other controlling persons in the performance of the Distributors' duties and obligations under the Distribution Agreements. Except in the case of negligence, wilful misfeasance, bad faith, or reckless disregard in the performance of the Distributors' duties under the Distribution Agreements, the appointing party agrees to indemnify the relevant Distributor and keep it indemnified from and against all liability, loss, damage or cost (including the cost of investigating or defending against such claims, demands or liabilities and any counsel fees incurred in connection therewith) which the Distributor, their officers, directors or any such controlling person may incur, including any loss, liability, damage or cost arising out of or based upon any untrue statement of a material fact contained in this Prospectus or arising out of or based upon any alleged omission to state a material fact required to be stated in this Prospectus or necessary to make the statement in this Prospectus not misleading, except insofar as such claims, demands, liabilities or expenses arise out of or are based upon any such untrue statement or omission or alleged untrue statement or omission made in reliance upon and in conformity with information furnished in writing by the Distributors to the Company for use in this Prospectus.

## **TAXATION**

Shareholders and potential investors are advised to consult their professional advisors concerning possible taxation or other consequences of purchasing, holding, selling, converting, redeeming or otherwise disposing of the Shares under the laws of their country of incorporation, establishment, citizenship, residence or domicile.

The following statements on taxation are based on advice received by the Directors regarding the law and practice in force in Ireland at the date of this document. As is the case with any investment, there can be no guarantee that the tax position or proposed tax position prevailing at the time of an investment in the Company will endure indefinitely.

Dividends and interest and capital gains on securities issued in countries other than Ireland may be subject to taxes including withholding taxes imposed by such countries. The Company may not benefit from a reduction in the rate of withholding tax by virtue of the double taxation agreements in operation between Ireland and other countries. Consequently, the Company may not be able to reclaim withholding tax suffered by it in particular countries. If this position changes in the future and the application of a lower rate results in a repayment to the Company, the NAV will not be restated and the benefit will be allocated to the existing Shareholders ratably at the time of repayment.

#### **IRISH TAX CONSIDERATIONS**

The following is a general summary of the main Irish tax considerations applicable to the Company and certain investors in the Company who are the beneficial owners of Shares. It does not purport to deal with all of the tax consequences applicable to the Company or to all categories of investors, some of whom may be subject to special rules. For instance, it does not address the tax position of Shareholders whose acquisition of Shares would be regarded as a shareholding in a Personal Portfolio Investment Undertaking (PPIU). The tax consequences of an investment in Shares of the Company will depend not only on the nature of the Company's operations and the then-applicable tax principles, but also on certain factual determinations which cannot be made at this time. Accordingly, its applicability will depend on the particular circumstances of each Shareholder. It does not constitute tax advice and Shareholders and potential investors are advised to consult their professional advisors concerning possible taxation or other consequences of purchasing, holding, selling, converting or otherwise disposing of the Shares under the laws of Ireland and/or their country of incorporation, establishment, citizenship, residence or domicile, and in light of their particular circumstances.

The following statements on taxation are based on advice received by the Directors regarding the law and practice in force in Ireland at the date of this document. Legislative, administrative or judicial changes may modify the tax consequences described below and as is the case with any investment, there can be no guarantee that the tax position or proposed tax position prevailing at the time an investment is made will endure indefinitely.

## **Taxation of the Company**

The Directors have been advised that, under current Irish law and practice, the Company qualifies as an investment undertaking for the purposes of Section 739B of the Taxes Consolidation Act, 1997, as amended ("TCA") so long as the Company is resident in Ireland. Accordingly, it is generally not chargeable to Irish tax on its income and gains.

An additional regime applies to Irish Real Estate Funds ("IREFs") which imposes a 20% withholding tax on an "IREF taxable event". This regime primarily targets non-Irish resident investors. On the basis that neither the Company nor any of its Funds holds or intends to hold Irish property assets, these provisions should not be relevant and are not discussed further herein.

## Chargeable Event

Although the Company is not chargeable to Irish tax on its income and gains, Irish tax (at rates ranging from 25% to 60%) can arise on the happening of a "chargeable event" in respect of the Company. A chargeable event includes any payments of distributions to Shareholders, any encashment, repurchase, redemption, cancellation or transfer of Shares and any deemed disposal of Shares arising as a result of holding Shares in the Company for a period of eight years or more. Where a chargeable event occurs, the Company is required to account for the Irish tax thereon.

No Irish tax will arise in respect of a chargeable event where:

- (a) the Shareholder is neither resident nor ordinarily resident in Ireland ("Non-Irish Resident") and it (or an intermediary acting on its behalf) has made the necessary declaration to that effect and the Company is not in possession of any information which would reasonably suggest that the information contained in the declaration is not, or is no longer, materially correct; or
- (b) the Shareholder is Non-Irish Resident and has confirmed that to the Company and the Company is in possession of written notice of approval from the Revenue Commissioners to the effect that the requirement to provide the necessary declaration of non-residence has been complied with in respect of the Shareholder and the approval has not been withdrawn; or
- (c) the Shareholder is an Exempt Irish Resident as defined below.

A reference to "intermediary" means an intermediary within the meaning of Section 739B(1) of the TCA, being a person who (a) carries on a business which consists of, or includes, the receipt of payments from an investment undertaking on behalf of other persons; or (b) holds units in an investment undertaking on behalf of other persons.

In the absence of a signed and completed declaration or written notice of approval from the Revenue Commissioners, as applicable, being in the possession of the Company at the relevant time there is a presumption that the Shareholder

is resident or ordinarily resident in Ireland ("Irish Resident") or is not an Exempt Irish Resident and a charge to tax arises.

A chargeable event does not include:

- any transactions (which might otherwise be a chargeable event) in relation to Shares held in a recognised clearing system as designated by order of the Revenue Commissioners; or
- a transfer of Shares between spouses/civil partners and any transfer of Shares between spouses/civil partners or former spouses/civil partners on the occasion of judicial separation, decree of dissolution and/or divorce, as appropriate; or
- transactions in relation to relevant units (within the meaning of Section 739B(2A)(a) of the TCA) arising only be virtue of a change of courts funds manager for the Company; or
- an exchange by a Shareholder, effected by way of a bargain made at arm's length where no payment is made to the Shareholder, of Shares in the Company for other Shares in the Company; or
- an exchange by a Shareholder, effected by way of a bargain made at arm's length where no payment is made to the Shareholder, of Shares in a Fund for Shares in another Fund; or
- an exchange of Shares arising on a qualifying amalgamation or reconstruction (within the meaning of Section 739H of the TCA) of the Company with another investment undertaking.

If the Company becomes liable to account for tax on a chargeable event, the Company shall be entitled to deduct from the payment arising on that chargeable event an amount equal to the appropriate tax and/or, where applicable, to repurchase and cancel such number of Shares held by the Shareholder, as is required to meet the amount of tax. The relevant Shareholder shall indemnify and keep the Company indemnified against loss arising to the Company by reason of the Company becoming liable to account for tax on the happening of a chargeable event.

#### Irish Courts Service

Where Shares are held by the Irish Courts Service, the Company is not required to account for Irish tax on a chargeable event in respect of those Shares. Rather, where money under the control or subject to the order of any Court is applied to acquire Shares in the Company, the Courts Service assumes, in respect of the Shares acquired, the responsibilities of the Company to, *inter alia*, account for tax in respect of chargeable events and file returns.

#### **Exempt Irish Resident Shareholders**

The Company will not be required to deduct tax in respect of the following categories of Irish Resident Shareholders, provided the Company has in its possession the necessary declarations from those persons (or an intermediary acting on their behalf) and the Company is not in possession of any information which would reasonably suggest that the information contained in the declarations is not, or is no longer, materially correct (each such Irish Resident Shareholderis referred to herein as an "Exempt Irish Resident"):

- (a) a pension scheme which is an exempt approved scheme within the meaning of Section 774 of the TCA, or a retirement annuity contract or a trust scheme to which Section 784 or Section 785 of the TCA applies;
- (b) a company carrying on life business within the meaning of Section 706 of the TCA;
- (c) an investment undertaking within the meaning of Section 739B(1) of the TCA, or an investment limited partnership within the meaning of Section 739J of the TCA;
- (d) a special investment scheme within the meaning of Section 737 of the TCA;
- (e) a charity being a person referred to in Section 739D(6)(f)(i) of the TCA;
- (f) a qualifying management company within the meaning of Section 739B(1) of the TCA or a specified company within the meaning of Section 734(1) of the TCA;
- (g) a unit trust to which Section 731(5)(a) of the TCA applies;

- (h) a person who is entitled to exemption from income tax and capital gains tax under Section 784A(2) of the TCA where the Shares held are assets of an approved retirement fund, an approved minimum retirement fund or a special savings incentive account;
- (i) a person who is entitled to exemption from income tax and capital gains tax by virtue of Section 787I of the TCA, and the Shares are assets of a PRSA;
- (j) a credit union within the meaning of Section 2 of the Credit Union Act, 1997;
- (k) the National Asset Management Agency;
- (I) the National Treasury Management Agency or a Fund investment vehicle (within the meaning of section 37 of the National Treasury Management Agency (Amendment) Act 2014) of which the Minister for Finance of Ireland is the sole beneficial owner or Ireland acting through the National Treasury Management Agency;
- (m) the Motor Insurers' Bureau of Ireland in respect of an investment made by it of moneys paid to the Motor Insurers Insolvency Compensation Fund under the Insurance Act 1964 (as amended by the Insurance (Amendment) Act 2018);
- (n) a company within the charge to corporation tax in accordance with Section 110(2) of the TCA (securitisation companies);
- (o) in certain circumstances, a company within the charge to corporation tax in accordance with Section 739G(2) of the TCA in respect of payments made to it by the Company;
- (p) a person who is entitled to exemption from income tax and capital gains tax by virtue of Section 787AC of the TCA and the Shares held are assets of a PEPP (within the meaning of Chapter 2D of Part 30 of the TCA); or
- (q) any other person who is resident or ordinarily resident in Ireland who may be permitted to own Shares under taxation legislation or by written practice or concession of the Revenue Commissioners without giving rise to a charge to tax in the Company or jeopardising the tax exemptions associated with the Company.

In general, there is no provision for any refund of tax to Shareholders who are Exempt Irish Residents where tax has been deducted in the absence of the necessary declaration.

## **Taxation of Non-Irish Resident Shareholders**

Non-Irish Resident Shareholders who (directly or through an intermediary) have made the necessary declaration of non-residence in Ireland, where required, are not liable to Irish tax on the income or gains arising to them from their investment in the Company and no tax will be deducted on distributions from the Company or payments by the Company in respect of an encashment, repurchase, redemption, cancellation or other disposal of their investment. Such Shareholders are generally not liable to Irish tax in respect of income or gains made from holding or disposing of Shares except where the Shares are attributable to an Irish branch or agency of such Shareholder.

Unless the Company is in possession of written notice of approval from the Revenue Commissioners to the effect that the requirement to provide the necessary declaration of non-residence has been complied with in respect of the Shareholder and the approval has not been withdrawn, if a non-resident Shareholder (or an intermediary acting on its behalf) fails to make the necessary declaration of non-residence, tax will be deducted as described above on the happening of a chargeable event and notwithstanding that the Shareholder is not resident or ordinarily resident in Ireland any such tax deducted will generally not be refundable.

Where a Non-Irish Resident company holds Shares in the Company which are attributable to an Irish branch or agency, it will be liable to Irish corporation tax in respect of income and capital distributions it receives from the Company under the self-assessment system.

## **Taxation of Irish Resident Shareholders**

#### Deduction of Tax

Tax will be deducted and remitted to the Revenue Commissioners by the Company from any distributions made by the Company to an Irish Resident Shareholder who is not an Exempt Irish Resident or from any gain arising on an

encashment, repurchase, redemption, cancellation or other disposal of Shares by such a Shareholder at the rate of 41%. Any gain will be computed as the difference between the value of the Shareholder's investment in the Company at the date of the chargeable event and the original cost of the investment as calculated under special rules. Where the Shareholder is an Irish resident company and the Company is in possession of a relevant declaration from the Shareholder that it is a company and which includes the company's tax reference number, tax will be deducted by the Company from any distributions made by the Company to the Shareholder and from any gains arising on an encashment, repurchase, redemption, cancellation or other disposal of shares by the Shareholder at the rate of 25%.

## Deemed Disposals

A deemed disposal of Shares will occur on each and every eighth anniversary of the acquisition of Shares in the Company by Irish Resident Shareholders who are not Exempt Irish Residents. The Company may elect not to account for Irish tax in respect of deemed disposals in certain circumstances. Where the total value of Shares held by Shareholders who are Irish Resident and who are not Exempt Irish Residents, is 10% or more of the Net Asset Value of a Fund, the Company may, and it is expected that the Company will, elect not to account for tax on the deemed disposal. In this instance, the Company will notify relevant Shareholders that it has made such an election, and those Shareholders will be obligated to account for the tax arising under the self-assessment system themselves.

The deemed gain will be calculated as the difference between the value of the Shares held by the Shareholder on the relevant eighth year anniversary or, as described below where the Company so elects, the value of the Shares on the later of the 30 June or 31 December prior to the date of the deemed disposal and the relevant cost of those Shares. The excess arising will be taxable at the rate of 41% (or in the case of Irish resident corporate Shareholders where a relevant declaration has been made, at the rate of 25%). Tax paid on a deemed disposal should be creditable against the tax liability on an actual disposal of those Shares.

## Residual Irish Tax Liability

Corporate Shareholders resident in Ireland which receive payments from which tax has been deducted will be treated as having received an annual payment chargeable to tax under Case IV of Schedule D (as set out in Section 18 of the TCA) from which tax at the rate of 25% (or 41% if no declaration has been made) has been deducted. Subject to the comments below concerning tax on a currency gain, in general, such Shareholders will not be subject to further Irish tax on payments received in respect of their holding from which tax has been deducted. A corporate Shareholder resident in Ireland which holds the Shares in connection with a trade will be taxable on any income or gains received from the Company as part of that trade with a set-off against corporation tax payable for any tax deducted from those payments by the Company. In practice, where tax at a rate higher than 25% has been deducted from payments to a corporate Shareholder resident in Ireland, a credit of the excess tax deducted over the higher corporation tax rate of 25% should be available.

Where a currency gain is made by a Shareholder on the disposal of Shares, the Shareholder will be liable to capital gains tax in respect of that gain in the year/s of assessment in which the Shares are disposed of.

Any Irish Resident Shareholder who is not an Exempt Irish Resident and who receives a distribution from which tax has not been deducted or who receives a gain on an encashment, repurchase, redemption, cancellation or other disposal from which tax has not been deducted, (for example, because the Shares are held in a recognised clearing system) will be liable to account for income tax or corporation tax, as the case may be, on the payment or on the amount of the gain under the self-assessment system and in particular, Part 41A of the TCA.

## **Overseas Dividends**

Dividends (if any) and interest which the Company receives with respect to investments (other than securities of Irish issuers) may be subject to taxes, including withholding taxes, in the countries in which the issuers of the investments are located. It is not known whether the Company will be able to benefit from reduced rates of withholding tax under the provisions of the double tax treaties which Ireland has entered into with various countries.

However, if the Company receives any repayment of withholding tax suffered, the NAV of the relevant Fund will not be restated and the benefit of any repayment will be allocated to the then existing Shareholders rateably at the time of such repayment.

## Stamp Duty

On the basis that the Company qualifies as an investment undertaking within the meaning of Section 739B of the TCA, generally, no stamp duty will be payable in Ireland on the issue, transfer, repurchase or redemption of Shares in the Company. However, where any subscription for or redemption of Shares is satisfied by an in-kind or in specie transfer of Irish securities or other Irish property, Irish stamp duty might arise on the transfer of such securities or properties.

No Irish stamp duty will be payable by the Company on the conveyance or transfer of stock or marketable securities of a company or other body corporate not registered in Ireland, provided that the conveyance or transfer does not relate to any immovable property situated in Ireland or any right over or interest in such property, or to any stocks or marketable securities of a company (other than a company which is an investment undertaking within the meaning of Section 739B of the TCA or a qualifying company within the meaning of Section 110 of the TCA) which is registered in Ireland.

## Residence

In general, investors in the Company will be either individuals, corporate entities or trusts. Under Irish rules, both individuals and trusts may be resident or ordinarily resident. The concept of ordinary residence does not apply to corporate entities.

## **Individual Investors**

#### Test of Residence

An individual will be regarded as resident in Ireland for a particular tax year if the individual is present in Ireland: (1) for a period of at least 183 days in any one tax year; or (2) for a period of at least 280 days in any two consecutive tax years, provided that the individual is resident in Ireland for at least 31 days in each tax year. In determining days present in Ireland, an individual is deemed to be present if he / she is present in the country at any time during the day.

If an individual is not resident in Ireland in a particular tax year the individual may, in certain circumstances, elect to be treated as resident.

## Test of Ordinary Residence

If an individual has been resident for the three previous tax years then the individual will be deemed "ordinarily resident" from the start of the fourth year. An individual will remain ordinarily resident in Ireland until the individual has been non-resident for three consecutive tax years.

## **Trust Investors**

A trust will generally be regarded as resident in Ireland where all of the trustees are resident in Ireland. Trustees are advised to seek specific tax advice if they are in doubt as to whether the trust is resident in Ireland.

## Corporate Investors

A company will be resident in Ireland if: (i) its central management and control is in Ireland; or (ii) it is incorporated in Ireland except where the company is regarded as resident in a country other than Ireland and not resident in Ireland under a double taxation agreement between Ireland and that other country. For Ireland to be treated as the location of a company's central management and control this typically means Ireland is the location where all fundamental policy decisions of the company are made.

## **Disposal of Shares and Irish Capital Acquisitions Tax**

(a) Persons Resident or Ordinarily Resident in Ireland

The disposal of Shares by means of a gift or inheritance made by a disponer resident or ordinarily resident in Ireland or received by a beneficiary resident or ordinarily resident in Ireland may give rise to a charge to Irish Capital Acquisitions Tax for the beneficiary of such a gift or inheritance with respect to those Shares.

(b) Persons Not Resident or Ordinarily Resident in Ireland

On the basis that the Company qualifies as an investment undertaking within the meaning of Section 739B of the TCA, the disposal of Shares will not be within the charge to Irish Capital Acquisitions Tax provided that:

- the Shares are comprised in the gift or inheritance at the date of the gift or inheritance and at the valuation date;
- the donor is not domiciled or ordinarily resident in Ireland at the date of the disposition; and
- the beneficiary is not domiciled or ordinarily resident in Ireland at the date of the gift or inheritance.

## **APPLICATION OF FATCA UNDER THE IRISH IGA**

The governments of the United States and the Republic of Ireland have entered into the Irish IGA, which establishes a framework for cooperation and information sharing between the two countries and provides an alternative way for foreign (i.e. non-US) financial entities ("FFIs"), including the Company and the Funds, to comply with FATCA without having to enter into an FFI Agreement with the IRS. Pursuant to the Irish IGA, the Company is registered with the IRS

as a Model 1 FFI (as defined under the FATCA regulations) and has been assigned a global intermediary identification number ("GIIN"). Under the terms of the Irish IGA, the Company will identify any US Reportable Accounts held by it and report certain information on such US Reportable Accounts to the Revenue Commissioners, which, in turn, will report such information to the IRS.

Each existing and prospective investor in the Funds is expected to be required to provide the Administrator (or a Dealer when Shares are purchased through and held by a Dealer) a completed and signed IRS Form W-8, W-9 or other withholding certificate acceptable to the Administrator (or Dealer, as appropriate), as well as any other information required by them to determine whether such Shareholder is a holder of a US Reportable Account or qualifies for an exemption under the FATCA regulations. If Shares are held in a nominee account by a non-FFI nominee for the benefit of their underlying beneficial owner, the underlying beneficial owner is an accountholder under FATCA, and the information provided must pertain to the beneficial owner. In many cases, however, a nominee would be considered an FFI by reason of being a custodial institution.

Please note that the term "US Reportable Account" under FATCA applies to a wider range of investors than the term "US Person" under Regulation S of the 1933 Act. Please refer to the Definitions section of the Prospectus for definitions of both of these terms. Investors should consult their legal counsel or tax advisors regarding whether they fall under either of these definitions.

Dealers will be required to certify their compliance with FATCA by providing the Company with: (i) an appropriate IRS Form W-8, W-9 or other withholding certificate acceptable to the Funds duly executed by an authorized representative of such Dealer; (ii) its GIIN, if applicable; and (iii) any other information required by the Funds to confirm such compliance with FATCA. Failure by a Dealer to provide such information may lead to closure of their accounts by the Administrator and imposition of FATCA withholding on such accounts.

# **AUTOMATIC EXCHANGE OF INFORMATION**

Ireland has implemented the "Standard for Automatic Exchange of Financial Account Information", also known as the Common Reporting Standard ("CRS"), into Irish law.

The CRS is a single global standard on Automatic Exchange of Information ("AEOI") which was approved by the Council of the Organisation for Economic Cooperation and Development ("OECD") in July 2014. It draws on earlier work of the OECD and the EU, global anti-money laundering standards and, in particular, the Model FATCA Intergovernmental Agreement. The CRS sets out details of the financial information to be exchanged, the financial institutions required to report, together with common due diligence standards to be followed by financial institutions.

Under the CRS, participating jurisdictions are required to exchange certain information held by financial institutions regarding their non-resident customers.

The Company is required to disclose the name, address, jurisdiction(s) of tax residence, date and place of birth, account reference number and tax identification number(s) of each reportable person in respect of a reportable account for CRS and information relating to each Shareholder's investment (including but not limited to the value of and any payments in respect of the Shares) to the Revenue Commissioners who may in turn exchange this information with the tax authorities in territories who are participating jurisdictions for the purposes of the CRS. In order to comply with its obligations, the Company may require additional information and documentation from Shareholders.

The non-provision of information requested by the Company pursuant to CRS may result in mandatory redemption of Shares or other appropriate action taken by the Company. Shareholders refusing to provide the requisite information to the Company may also be reported to the Revenue Commissioners.

The above description is based in part on regulations and guidance from the OECD in relation to the CRS, all of which are subject to change.

Pursuant to information-sharing arrangements in place between Ireland and/or the European Union and certain third countries and/or dependant or associated territories of CRS-participating jurisdictions, to the extent that those countries or territories are not "Reportable Jurisdictions" under the CRS, the Administrator, or such other entity considered to be a paying agent for these purposes, may be obliged to collect certain information (including the tax status, identity and residency of the Shareholders) in order to satisfy the disclosure requirements under those arrangements and to disclose such information to the relevant tax authorities. Those tax authorities may in turn be obliged to provide the information disclosed to the tax authorities of other relevant jurisdictions.

Shareholders will be deemed by their subscription for Shares in a Fund to have authorised the automatic disclosure of such information by the Administrator, or other relevant person to the relevant tax authorities.

Each prospective investor should consult its own tax advisers on the requirements applicable to it under these arrangements.

#### INVESTMENT UNDERTAKING REPORTING

Pursuant to Section 891C of the TCA and the Return of Values (Investment Undertakings) Regulations 2013, the Company is obliged to report certain details in relation to Shares held by investors to the Revenue Commissioners on an annual basis. The details to be reported include a Shareholder's:

- name, address and date of birth (if on record);
- the investment number associated with the Shareholder; and
- the value of Shares held by the Shareholder.

In respect of Shares acquired on or after 1 January 2014, the details to be reported also include the tax reference number of the Shareholder (being an Irish tax reference number or VAT registration number, or in the case of an individual, the individual's PPS number) or, in the absence of a tax reference number, a marker indicating that this was not provided. These details are not required to be reported in respect of Shareholders who are:

- Exempt Irish Residents (as defined above);
- Shareholders who are neither Irish Resident nor ordinarily resident in Ireland (provided the relevant declaration has been made); or
- Shareholders whose Shares are held in a recognised clearing system,

however, investors should note the section entitled "Automatic Exchange of Information" for information on additional investor information gathering and reporting requirements to which the Company is subject.

#### **US FEDERAL TAX CONSIDERATIONS**

As with any investment, the tax consequences of an investment in Shares may be material to an analysis of an investment in the Company. Prospective investors in the Company should be aware of the tax consequences of such an investment before purchasing Shares. This Prospectus discusses certain US federal income tax consequences only generally and does not purport to deal with all of the US federal income tax consequences applicable to the Company or to all categories of investors, some of whom may be subject to special rules. In particular, because US Taxpayers (other than tax-exempt US Taxpayers) generally are not expected to subscribe for Shares, the discussion does not address the US federal tax consequences to taxable US Taxpayers of an investment in Shares. Such persons should consult their own tax advisors. The following discussion assumes that no US Taxpayer owns or will own directly or indirectly, or will be considered as owning by reason of certain tax law rules of constructive ownership, 10% or more of the total combined voting power or value of all Shares of the Company or any Fund.

The Company does not, however, guarantee that will always be the case. Furthermore, the discussion assumes that the Company will not hold any interests (other than as a creditor) in any "United States real property holding corporations" as defined in the Code. Each prospective investor is urged to consult his or her tax advisor regarding the specific consequences of an investment in the Company under applicable US federal, state, local and foreign income tax laws as well as with respect to any specific gift, estate and inheritance tax issues.

The following discussion assumes for convenience that the Company, including each Fund thereof, will be treated as a single entity for US federal income tax purposes. The law in this area is uncertain. Thus, it is possible that the Company may adopt an alternative approach, treating each Fund of the Company as a separate entity for US federal income tax purposes. There can be no assurance that the IRS would agree with the position taken by the Company.

# **Taxation of the Company**

The Company generally intends to conduct its affairs so that it will not be deemed to be engaged in trade or business in the United States and, therefore, none of its income will be treated as "effectively connected" with a US trade or business carried on by the Company. If none of the Company's income is effectively connected with a US trade or business carried on by the Company, certain categories of income (including dividends and certain types of interest income) derived by the Company from US sources will be subject to a US tax of 30%, which tax is generally withheld from such income. Certain other categories of income, generally including most forms of US source interest income (e.g. interest and original issue discount on portfolio debt obligations (which may include United States Government securities, original issue discount obligations having an original maturity of 183 days or less, and certificates of deposit), and capital gains (including those derived from options transactions), will not be subject to this 30% withholding tax. If, on the other hand, the Company derives income which is effectively connected with a US trade or business carried on by the Company, such income will be subject to US federal income tax at the rate applicable to

US domestic corporations, and the Company would also be subject to a branch profits tax on earnings removed, or deemed removed, from the United States.

Notwithstanding the foregoing, Funds that directly own units in MLPs domiciled in the United States will be considered under the Code to be engaged in business in the United States because of the ownership of such units. As a consequence, they will be required to file US federal tax returns to report their share of the MLP's income, gain, loss or deduction and pay US federal income tax at regular rates on their share of the MLP's net earnings or gain. Moreover, under rules applicable to US publicly traded partnerships, the MLPs are expected to withhold on a quarterly basis at the highest applicable effective tax rate from cash distributions made quarterly to non-US unitholders like the Funds. In addition, because a non-US corporation that owns MLP units will be treated as engaged in a US trade or business, the Company may be subject to the US branch profits tax under Section 884 of the Code at a rate of 30%, in addition to regular US federal income tax, on its share of the MLP's net earnings that are deemed removed from the United States. Additionally, the Funds will be subject to US federal income tax on gain from the sale or disposition of their MLP fund units. Under future guidance, a 10% withholding tax would also apply to the amount realised by a Fund from the disposition of MLP units. Any taxes so withheld would be creditable against the Fund's US federal income tax liability. The Funds investing in US MLPs may also be subject to special information reporting requirements under Section 6038C of the Code. State and local income taxes and return filing obligations may also apply.

Pursuant to FATCA, the Company (or each Fund thereof) will be subject to US federal withholding taxes (at a 30% rate) on payments of certain amounts made to such entity ("withholdable payments"), unless it complies (or is deemed compliant) with extensive reporting and withholding requirements. Withholdable payments generally include interest (including original issue discount), dividends, rents, annuities, and other fixed or determinable annual or periodical gains, profits or income, if such payments are derived from US sources. Income which is effectively connected with the conduct of a US trade or business is not, however, included in this definition. To avoid the withholding tax, unless deemed compliant, the Company (or each Fund thereof) will be required to enter into an agreement with the United States to identify and disclose identifying and financial information about each US Reportable Person (or foreign entity with substantial US ownership) which invests in the Company (or Fund), and to withhold tax (at a 30% rate) on withholdable payments and related payments made to any investor which fails to furnish information requested by the Company to satisfy its obligations (or those of its Funds) under the agreement. Pursuant to the Irish IGA, the Company (or each Fund) may be deemed compliant, and therefore not subject to the withholding tax, if it identifies and reports US Reportable Person information directly to the Irish government. Certain categories of US investors, generally including, but not limited to, tax-exempt investors, publicly traded corporations, banks, regulated investment companies, real estate investment trusts, common trust funds, brokers, dealers and middlemen, and state and federal governmental entities, are exempt from such reporting. Detailed guidance as to the mechanics and scope of this reporting and withholding regime is continuing to develop. There can be no assurance as to the timing or impact of any such guidance on future Company (or Fund) operations.

Shareholders will be required to provide certifications as to their US or non-US tax status, together with such additional tax information as the Company (or a Fund) or its agents may from time to time request. Failure to furnish requested information or (if applicable) satisfy its own FATCA obligations may subject a Shareholder to liability for any resulting US tax information reporting and/or mandatory redemption of such Shareholder's Shares, to the extent permitted by applicable law and provided that the Company is acting in good faith and on reasonable grounds. Shareholders are advised to consult with their own tax advisors regarding the possible implications of FATCA on them and the Funds.

# **Taxation of Shareholders**

The US tax consequences to Shareholders of distributions from the Company and of dispositions of Shares generally depends on the Shareholder's particular circumstances, including whether the Shareholder conducts a trade or business within the United States or is otherwise taxable as a US Taxpayer.

US Taxpayers may be required to furnish the Company with a properly executed IRS Form W-9; all other Shareholders may be required to furnish an appropriate, properly executed IRS Form W-8. Amounts paid to a US Taxpayer as dividends from the Company, or as gross proceeds from a redemption of Shares, generally may be reportable to the US Taxpayer and the IRS on an IRS Form 1099 (except as otherwise noted below). Failure to provide an appropriate and properly executed IRS Form W-8 (in the case of Shareholders who are not US Taxpayers) or IRS Form W-9 (for Shareholders who are US Taxpayers) when required may subject a Shareholder to backup withholding tax. Backup withholding is not an additional tax. Any amounts withheld may be credited against a Shareholder's US federal income tax liability. Shareholders will be required to provide such additional tax information as the Board of Directors may request from time to time.

US tax-exempt entities, corporations, non-US Taxpayers and certain other categories of Shareholders generally will not be subject to reporting on IRS Form 1099 or backup withholding, if applicable, provided that such Shareholders furnish the Company with an appropriate and properly executed IRS Form W-8 or IRS Form W-9, certifying as to their exempt status.

# **Taxation of US Tax-Exempt Shareholders**

Passive Foreign Investment Company ("PFIC") Rules - In General. The Company is expected to be a PFIC within the meaning of Section 1297(a) of the Code. In addition, the Company may invest in other entities that are classified as PFICs. Thus, Shareholders may be treated as indirect shareholders of PFICs in which the Company invests. US Taxpayers are urged to consult their own tax advisors with respect to the application of the PFIC rules. The Company does not intend to provide US Shareholders with the information necessary to make an effective "qualified electing fund" ("QEF") election.

PFIC Consequences - Tax-Exempt Organisations - Unrelated Business Taxable Income. Certain entities (including qualified pension and profit sharing plans, individual retirement accounts, 401(k) plans and Keogh plans ("Tax-Exempt entities")) generally are exempt from US federal income taxation except to the extent that they have unrelated business taxable income ("UBTI"). UBTI is income from a trade or business regularly carried on by a Tax-Exempt entity which is unrelated to the entity's exempt activities. Various types of income, including dividends, interest and gains from the sale of property other than inventory and property held primarily for sale to customers, are excluded from UBTI, so long as the income is not derived from debt-financed property. Capital gains derived from a Tax-Exempt entity from the sale or exchange of Shares and any dividends received by a Tax-Exempt entity with respect to its Shares should be excluded from UBTI, provided that the Tax-Exempt entity has not incurred acquisition indebtedness in connection with the acquisition of such Shares.

Under current law, the PFIC rules apply to a Tax-Exempt entity that holds Shares only if a dividend from the Company would be subject to US federal income taxation in the hands of the Shareholder (as would be the case, for example, if the Shares were debt-financed property in the hands of the Tax-Exempt entity). It should be noted, however, that temporary and proposed regulations appear to treat certain temporary and tax-exempt trusts (but not qualified plans) differently than other Tax-Exempt entities by treating the beneficiaries of such trusts as PFIC shareholders and thereby subjecting such persons to the PFIC rules.

Other Tax Considerations. The foregoing discussion assumes, as stated above, that no US Taxpayer owns or will own directly or indirectly, or be considered as owning by application of certain tax law rules of constructive ownership, 10% or more of the total combined voting power or value of all Shares of the Company or any Fund (any such US Taxpayer so holding such an interest is referred to herein as a "10% US Shareholder"). If more than 50% of the equity interests in the Company were owned by 10% US Shareholders, the Company would be a "controlled foreign corporation," in which case a 10% US Shareholder could be required to include in income that amount of the Company's "subpart F income" and "global intangible low-taxed income" to which the Shareholder would have been entitled had the Company currently distributed all of its earnings. (Under current law, such income inclusions generally would not be expected to be treated as UBTI, so long as not deemed to be attributable to insurance income earned by the Company.) Also, upon the sale or exchange of Shares, all or part of any resulting gain could be treated as ordinary income. Alternatively, if each Fund were treated as a separate entity for US federal income tax purposes, the 10% ownership determinations would be made on an individual Fund basis. Similar rules could apply with respect to shares of any other non-US corporations that are held by a Shareholder indirectly through the Company.

Reporting Requirements. US Taxpayers may be subject to additional US tax reporting requirements by reason of their ownership of Shares. For example, special reporting requirements may apply with respect to certain interests in, transfers to, and changes in ownership interest in, the Company and certain other foreign entities in which the Company may invest. A US Taxpayer also would be subject to additional reporting requirements if it is deemed to be a 10% US Shareholder of a controlled foreign corporation by reason of its investment in the Company. Alternatively, the determination of "controlled foreign corporation" and 10% US Shareholder status would be made on an individual Fund basis, if each Fund were to be treated as a separate entity for US federal income tax purposes. US Taxpayers should consult their own US tax advisors regarding any reporting responsibilities resulting from an investment in the Company, including any obligation to file Form FinCEN Report 114 with the US Department of the Treasury.

<u>Tax Shelter Reporting</u>. Persons who participate in or act as material advisors with respect to certain "reportable transactions" must disclose required information concerning the transaction to the IRS. In addition, material advisors must maintain lists that identify such reportable transactions and their participants. Significant penalties apply to taxpayers who fail to disclose a reportable transaction. Although the Company is not intended to be a vehicle to shelter

US federal income tax, and applicable regulations provide a number of relevant exceptions, there can be no assurance that the Company and certain of its Shareholders and material advisors will not, under any circumstance, be subject to these disclosure and list maintenance requirements.

<u>US State and Local Taxes</u>. In addition to the US federal income tax consequences described above, Shareholders should consider potential US state and local tax consequences of an investment in the Company. US state and local tax laws often differ from the US federal income tax laws. Shareholders and potential investors are urged to consult their own tax advisors with respect to the application of US state and local taxes, based on their particular circumstances.

# **CHINESE TAX CONSIDERATIONS**

(a) Investment into China A-Shares via Shanghai-Hong Kong Stock Connect and Shenzhen-Hong Kong Stock Connect (the "Stock Connects")

# China Income Tax ("CIT")

The Ministry of Finance ("MOF"), State Administration of Taxation ("SAT") and China Securities Regulatory Commission ("CSRC") jointly issued Circular Caishui [2014] No.81 ("Circular 81") and Circular Caishui [2016] No.127 ("Circular 127") in 2014 and 2016 respectively, which provided that capital gains derived by foreign investors (including the Funds) from China A-Shares traded through the Shanghai-Hong Kong Stock Connect and Shenzhen-Hong Kong Stock Connect would be temporarily exempted from PRC CIT with effect from 17 November 2014 and 5 December 2016 respectively.

Foreign investors (including the Funds) investing in China A-Shares will be subject to China withholding tax ("WHT") of 10% on dividends arising from the investments in China A-Shares. The A-shares issuers who distribute such dividends are obliged to withhold such WHT on behalf of the recipients.

#### Value Added Tax ("VAT")

On 24 March 2016, the MOF and SAT jointly released Caishui [2016] No. 36 ("Circular 36"), which provided that capital gains realised by the foreign investors investing in China A-Shares via the Stock Connects from the trading of China A-shares through the Shanghai-Hong Kong Stock Connect are exempted from Value Added Tax ("VAT"). Capital gains realised by the foreign investors investing in China A-Shares via the Stock Connects from the trading of A-shares through the Shenzhen-Hong Kong Stock Connect are also exempted from VAT pursuant to Circular 127.

Dividends derived from the investments in China A-Shares are not within the scope of China VAT.

# Stamp Duty ("SD")

SD is levied on the execution or receipt in mainland China of certain documents, including contracts for the sale of China A-Shares traded on the mainland China stock exchanges. SD is imposed on the sale of the China-listed shares of mainland China companies at a rate of 0.1% of the sales consideration. The Funds will be subject to this tax on each disposal of the mainland China listed shares.

# (b) Indirect Investment into China A-Shares via Access Products

Under current regulations in the PRC, foreign investors (such as a Fund) may invest in onshore PRC securities (i.e. China A-Shares), generally only through access products (such as structured notes) issued by a qualified foreign institutional investor ("QFII") or a renminbi qualified foreign institutional investor ("RQFII") (in this section referred to as the "relevant QFII") and the Stock Connect Schemes. For China A-Shares invested via relevant QFII, since only the relevant QFII's interests in China A-Shares are recognised under PRC laws, any tax liability would, if it arises, be payable by the relevant QFII, subject to further interpretations and rules that may be issued in the future.

However, please note that it is possible that under the terms of the purchase of an A-Share access product by a Fund, the A-Share access product may pass on any tax liability that they incur to the Fund. If this is the case, the Fund could be the ultimate party which bears the risks relating to any PRC taxes which are so levied by the relevant PRC tax authority on the investment in the PRC securities. For the China tax consideration on QFII/RQFII schemes, please refer to below.

# (c) Investment into China A-Share via QFII/RQFII

# <u>CIT</u>

According to Caishui [2014] No. 79, ("Notice No. 79"), WHT on capital gain attributable to QFII/RQII realized from 17 November 2014 onwards should be exempted if the A-Share access products issuers do not have an establishment or place in China or have an establishment in China but the income so derived in China is not effectively connected with such establishment.

Under current PRC tax laws and regulations, the relevant QFII (if without an establishment in China) is subject to WHT of 10% on dividends from China A-Shares unless exempt or reduced under current PRC tax laws and regulations or relevant tax treaties. The entity distributing such dividends is required to withhold such tax on behalf of the recipients.

# VAT

According to Circular 36 and Caishui [2017] No. 70 ("Circular 70"), capital gains realized by the relevant QFII and RQFII derived from China A-Shares investments are exempted from VAT. Dividends are not within the scope of China VAT.

# SD

SD is imposed on the sale of the China A-shares of mainland China companies at a rate of 0.1% of the sales consideration.

# (d) Investment into Chinese Bonds via China Inter-bank Bond Market ("CIBM") or Bond Connect

There is no specific rule governing taxes on capital gains derived by foreign investors from trading onshore PRC debt securities. Based on the current verbal interpretation of the State Administration of Taxation and the local PRC tax authorities, capital gains from the disposition of listed government and corporate bonds could be treated as non-PRC sourced income and therefore not subject to 10% PRC WHT. As a matter of practice, such 10% PRC WHT on capital gains realized by non-PRC tax resident enterprises from the trading of these securities has not been strictly enforced by the PRC tax authorities. However, such treatment is not explicitly clarified under the current PRC tax regulations. In case such gains are taxable for PRC WHT, tax exemption may be available under the double tax treaty between China and Ireland. Whether this tax treaty might apply to reduce or exempt from the Chinese taxes described above will depend in part on future guidance from Chinese tax authorities with respect to the application of tax treaty benefits in situations where legal title to assets is held by an intermediary on behalf of the beneficial legal owners of such assets.

Pursuant to Circular 36, interest income and gains derived from the trading of securities in China would be subject to 6% VAT unless specifically exempted under the prevailing laws and regulations. Under Circular 36 and Circular 70, VAT exemption is available for the capital gains derived by foreign institutional investors from the trading of bonds through China bond market. If VAT is applicable, there are also other local surtaxes (including Urban Maintenance and Construction Tax, Education Surcharge and Local Education Surcharge, etc) that could amount to as high as 12% of the VAT payable.

Interest received from government bonds issued by the in-charge Finance Bureau of the State Council and/or local governments bonds approved by the State Council would be exempted from PRC CIT and VAT under the PRC CIT Law and VAT Law and regulations.

Interest received from non-government bonds (including corporate bonds) issued by PRC tax resident enterprises should be subject to the above-mentioned 10% PRC WHT, 6% VAT and other local surtaxes (including Urban Maintenance and Construction Tax, Education Surcharge and Local Education Surcharge, etc.) that could amount to as high as 12% of the VAT payable. On 22 November 2018, the Ministry of Finance and SAT issued Caishui [2018] No. 108 which stipulates that foreign institutional investors are exempted from PRC WHT and VAT in respect of bond interest income received from 7 November 2018 to 6 November 2021 from investments in the China bond market.

# (e) General

Various tax reform policies have been implemented by the mainland China government in recent years, and existing tax laws and regulations may be revised or amended in the future. There is a possibility that the current tax laws,

regulations and practice in mainland China will be changed with retrospective effect in the future and any such change may have an adverse effect on the NAV of the relevant Funds. Moreover, there is no assurance that tax incentives currently offered to foreign companies, if any, will not be abolished and the existing tax laws and regulations will not be revised or amended in the future. Any changes in tax policies may reduce the after-tax profits of the companies in mainland China in which a Fund invests, thereby reducing the income from, and/or value of the Fund's holdings in such companies. The above does not constitute tax advice and investors should consult their independent tax advisors regarding the possible tax implications with regard to their investments in the relevant Funds.

# OTHER TAX CONSIDERATIONS

The Company may from time to time purchase investments that will subject the Company to exchange controls or withholding taxes in various jurisdictions. If exchange controls or foreign withholding taxes are imposed with respect to any of the Company's investments, the effect generally reduces the income received by the Company on its investments.

# **GENERAL**

#### CONFLICTS OF INTEREST AND BEST EXECUTION

The Manager has policies designed to ensure that in all transactions, a reasonable effort is made to avoid conflicts of interest, and when they cannot be avoided, that the Funds and their shareholders are fairly treated. The Investment Managers, the Sub-Investment Managers, the Directors, the Distributors, the Shareholder Servicing Agents, the Depositary and the Administrator may from time to time act as manager, investment manager, investment adviser, director, depositary, administrator, company secretary, securities lending agent, dealer, distributor or shareholder servicing agent in relation to, or be otherwise involved in, other funds established by parties other than the Company which have similar investment objectives to those of the Company and any Fund. The Investment Managers and the Sub-Investment Managers and their clients may hold Shares in any Fund. The Investment Managers or Sub-Investments Managers may also purchase or sell securities for one or more portfolios (including a Fund) on the same day that it executes an opposite transaction or holds an opposite position in the same or similar security for one or more of the other portfolios that it manages. It is, therefore, possible that any of them may, in the course of business, have potential conflicts of interests with the Company and a Fund. Each will, at all times, have regard in such event to its obligations to the Company and the Fund and will ensure that such conflicts are resolved fairly and to minimise any harm to the Fund. In addition, any of the foregoing may deal, as principal or agent, with the Company in respect of the assets of a Fund, provided that such dealings are carried out as if effected on normal commercial terms negotiated on an arm's length basis and that such dealings are consistent with the best interests of Shareholders. Where a commission (including a rebated commission) is received by the Investment Manager or a Sub-Investment Manager by virtue of an investment by a Fund in the units or shares of another collective investment scheme, this commission must be paid into that Fund.

"Connected Person" means the Depositary and the delegates or sub-delegates of the Manager or the Depositary (excluding any non-group company sub-custodians appointed by the Depositary), and any associated or group company of the Manager, the Depositary, any delegate or sub-delegate.

The Manager is required to ensure that any transaction between the Company and a Connected Person is conducted at arm's length and is in the best interests of Shareholders.

The Company may enter into a transaction with a Connected Person if at least one of the conditions in the following paragraphs (a), (b) or (c) is complied with:

- (a) the value of the transaction is certified by either: (i) a person who has been approved by the Depositary as being independent and competent; or (ii) a person who has been approved by the Manager as being independent and competent in the case of transactions involving the Depositary;
- (b) the transaction is executed on best terms on an organised investment exchange in accordance with the rules of the relevant exchange; or
- (c) the transaction is executed on terms which the Depositary is or, in the case of a transaction involving the Depositary, the Manager is, satisfied conformed to the requirement that transactions with Connected Persons be conducted at arm's length and in the best interests of Shareholders.

The Depositary or, in the case of a transaction involving the Depositary, the Manager shall document how it complied with the requirements of (a), (b) or (c) above. Where transactions are conducted in accordance with (c) above, the Depositary or, in the case of a transaction involving the Depositary, the Manager, shall document its rationale for being satisfied that the transaction conformed to the requirement that transactions with Connected Persons be conducted at arm's length and in the best interests of Shareholders.

Conflicts of interest may arise as a result of transactions in FDI and efficient portfolio management techniques and instruments. For example, the counterparties to, or agents, intermediaries or other entities which provide services in respect of, such transactions may be related to the Depositary. As a result, those entities may generate profits, fees or other income or avoid losses through such transactions. Furthermore, conflicts of interests may also arise where the collateral provided by such a counterparty is subject to a valuation or haircut applied by a party related to such counterparty.

A conflict of interest may arise where the competent person valuing unlisted securities owned or purchased by the Fund is the Manager, an Investment Manager, Sub-Investment Manager or any other related party to the Company. For example, because the fees of the Investment Managers and the Sub-Investment Managers are calculated on the basis of a percentage of each Fund's average NAV, such fees increase as the NAV of each Fund increases. When valuing securities owned or purchased by a Fund, the Investment Manager (or any other related party to the Company) will, at all times, have regard to its obligations to the Company and the Fund and will ensure that such conflicts are resolved fairly.

The Manager and each Investment Manager, Sub-Investment Manager and/or their affiliates may invest, directly or indirectly, or manage or advise other investment funds or accounts, which invest in assets which may also be purchased or sold by the Company. Neither the Manager, Investment Managers, the Sub-Investment Managers nor any of their affiliates are under any obligation to offer investment opportunities of which any of them becomes aware to the Company or to account to the Company in respect of (or share with the Company or inform the Company of) any such transaction or any benefit received by any of them from any such transaction, but will allocate any such opportunities on an equitable basis between the Company and other clients.

The Company has policies designed to ensure that its service providers act in the Funds' best interests when executing decisions to deal on behalf of those Funds in the context of managing the Funds' portfolios. For these purposes, all reasonable steps must be taken to obtain the best possible result for the Funds, taking into account price, costs, speed, likelihood of execution and settlement, order size and nature, or any other consideration relevant to the execution of the order. Any cash rebates received from a broker or dealer in consideration of Fund brokerage transactions directed to that broker or dealer will not be retained by the Investment Manager, the Sub-Investment Manager or any of their connected persons. The Company will not bear the costs of external research obtained by the Investment Managers and Sub-Investment Managers. Such costs will be borne by the relevant Investment Manager or Sub-Investment Manager. Information about the Funds' execution policies is available to Shareholders at no charge upon request.

The Company and the Manager have entered into a currency administration agreement with the Currency Administrator, which is an affiliate of the Depositary and Administrator, pursuant to which the Manager, the Company or relevant Fund will instruct the Currency Administrator to enter into foreign exchange ("FX") transactions with the Company or relevant Fund based upon the Company's predetermined hedging parameters, as part of the non-discretionary, passive currency administration service. The purpose of this service will be (i) to hedge the exposure of the relevant Hedged Share Classes to changes in exchange rates between the Base Currency and the currency of such Share Class; (ii) to convert currencies on subscriptions, redemptions, exchanges and distributions on all Share Classes denominated in a currency other than the relevant Fund's Base Currency; and (iii) for certain Funds (where provided for in its investment policies), to hedge the exposure of the Funds to various currencies, under the direction of the relevant Sub-Investment Manager. All FX transactions for this service will be executed by the Company or relevant Fund with the Currency Administrator as the principal and counterparty. The Currency Administrator is not acting as a fiduciary, advisor or agent. FX transactions will typically be priced using rates provided by third party benchmark providers (i.e. WM rates provided by The World Markets Company plc), which are adjusted by a preagreed spread and also by quoted forward prices for FX transactions not designated for spot settlement, in accordance with the currency administration agreement. The benchmark rates will be utilized at a fixed time, predetermined by the

Company. The Currency Administrator is entitled to a currency administration fee as described above under "Fees and Expenses", which shall be borne exclusively by the relevant Share Class.

The Company and the Manager have entered into a collateral management agreement with the Collateral Manager, which is an affiliate of the Administrator and the Currency Administrator. The purpose of this service is to provide certain administrative and record-keeping functions (including valuation) in connection with the posting of collateral, by the Funds or their counterparties to the foreign currency exchange contracts through which the currency hedging for Hedged Share Classes is implemented. The Collateral Manager is entitled to a collateral management fee as described above under "Fees and Expenses", which shall be borne exclusively by the relevant Hedged Share Classes.

#### THE SHARE CAPITAL

The Company was incorporated with an initial share capital of €39,000 represented by 39,000 Subscriber Shares of no par value. As of the date of this Prospectus, all but three of the Subscriber Shares have been redeemed by the Company. Shareholders of these Subscriber Shares are entitled to attend and vote at all meetings of the Company, but are not entitled to participate in the dividends or net assets of any Fund or of the Company.

The share capital of the Company shall at all times equal the NAV. The Directors are generally and unconditionally authorised to exercise all the powers of the Company to issue shares in the Company and are empowered to issue up to five hundred billion Shares of no par value in the Company at the NAV per Share on such terms as they may think fit. There are no rights of pre-emption upon the issue of Shares in the Company.

Each of the Shares entitles the Shareholder to participate equally on a pro rata basis in the dividends and net assets of the Fund in respect of which they are issued, save in the case of dividends declared prior to becoming a Shareholder.

The proceeds from the issue of Shares shall be applied in the books of the Company to the relevant Fund and shall be used in the acquisition on behalf of the relevant Fund of assets in which the Fund may invest. The records and accounts of each fund shall be maintained separately.

Each of the Shares entitles the holder to attend and vote at meetings of the Company and of the Fund represented by those Shares.

Any resolution to alter the rights of the Shares requires the approval of three quarters of the holders of the Shares represented or present and voting at a general meeting duly convened in accordance with the Articles of Association.

The Articles of Association empower the Directors to issue fractional Shares in the Company. Fractional Shares may be issued to the nearest one thousandth of a Share and shall not carry any voting rights at general meetings of the Company or of any Fund and the NAV of any fractional Share shall be the NAV per Share adjusted in proportion to the fraction.

# THE FUNDS AND SEGREGATION OF LIABILITY

The Company is an umbrella fund with segregated liability between Funds and each Fund may comprise one or more Share Classes in the Company. The Directors may, from time to time, upon the prior approval of the Central Bank, establish further Funds by the issue of one or more separate Share Classes on such terms as the Directors may resolve. The Directors may, from time to time, in accordance with the requirements of the Central Bank, establish one or more separate Share Classes within each Fund on such terms as the Directors may resolve.

The assets and liabilities of each Fund will be allocated in the following manner:

- (a) the proceeds from the issue of Shares representing a Fund shall be applied in the books of the Company to the Fund and the assets and liabilities and income and expenditure attributable thereto shall be applied to such Fund subject to the provisions of the Constitution;
- (b) where any asset is derived from another asset, such derivative asset shall be applied in the books of the Company to the same Fund as the assets from which it was derived and in each valuation of an asset, the increase or diminution in value shall be applied to the relevant Fund;

- (c) where the Company incurs a liability which relates to any asset of a particular Fund or to any action taken in connection with an asset of a particular Fund, such a liability shall be allocated to the relevant Fund, as the case may be; and
- (d) where an asset or a liability of the Company cannot be considered as being attributable to a particular Fund, such asset or liability, subject to the approval of the Depositary, shall be allocated to all the Funds pro rata to the NAV of each Fund.

Any liability incurred on behalf of or attributable to any Fund shall be discharged solely out of the assets of that Fund, and neither the Company nor any Director, receiver, examiner, liquidator, provisional liquidator or other person shall apply, nor be obliged to apply, the assets of any such Fund in satisfaction of any liability incurred on behalf of, or attributable to, any other Fund.

There shall be implied in every contract, agreement, arrangement or transaction entered into by the Company the following terms, that:

- (i) the party or parties contracting with the Company shall not seek, whether in any proceedings or by any other means whatsoever or wheresoever, to have recourse to any assets of any Fund in the discharge of all or any part of a liability which was not incurred on behalf of that Fund;
- (ii) if any party contracting with the Company shall succeed by any means whatsoever or wheresoever in having recourse to any assets of any Fund in the discharge of all or any part of a liability which was not incurred on behalf of that Fund, that party shall be liable to the Company to pay a sum equal to the value of the benefit thereby obtained by it; and
- (iii) if any party contracting with the Company shall succeed in seizing or attaching by any means, or otherwise levying execution against, any assets of a Fund in respect of a liability which was not incurred on behalf of that Fund, that party shall hold those assets or the direct or indirect proceeds of the sale of such assets on trust for the Company and shall keep those assets or proceeds separate and identifiable as such trust property.

All sums recoverable by the Company shall be credited against any concurrent liability pursuant to the implied terms set out in (i) to (iii) above.

Any asset or sum recovered by the Company shall, after the deduction or payment of any costs of recovery, be applied so as to compensate the Fund.

If assets attributable to a Fund are taken in execution of a liability not attributable to that Fund, and in so far as such assets or compensation in respect thereof cannot otherwise be restored to the Fund affected, the Directors, with the consent of the Depositary, shall certify or cause to be certified, the value of the assets lost to the Fund affected and transfer or pay from the assets of the Fund or Funds to which the liability was attributable, in priority to all other claims against such Fund or Funds, assets or sums sufficient to restore to the Fund affected, the value of the assets or sums lost to it.

A Fund is not a legal person separate from the Company but the Company may sue and be sued in respect of a particular Fund and may exercise the same rights of set-off, if any, as between its Funds as apply at law in respect of companies and the property of a Fund is subject to orders of the court as it would have been if the Fund were a separate legal person.

Separate records shall be maintained in respect of each Fund.

### REMUNERATION POLICY OF THE MANAGER

The Manager has adopted a remuneration policy as required by the UCITS Regulations (the "Remuneration Policy"). The Remuneration Policy applies to categories of staff, including senior management, risk takers, control functions, and any employees receiving total remuneration that takes them into the same remuneration bracket as senior management and risk takers and whose professional activities have a material impact on the risk profile of the Manager or the Company. The Manager ensures that the Investment Manager is subject to regulatory requirements on remuneration that are equally as effective as those applicable under EU directives, regulations and guidelines on

remuneration (the "Remuneration Rules") or that it has appropriate contractual arrangements with the Investment Manager to ensure that there is no circumvention of the Remuneration Rules. The Investment Manager will, in turn, ensure that any Sub-Investment Manager it delegates investment management functions to complies with the Remuneration Rules. In all cases, some of the remuneration requirements can be disapplied by Investment Manager and/or Sub-Investment Manager based on proportionality as permitted by the Remuneration Rules.

Further information on the current Remuneration Policy, including, but not limited to, a description of how remuneration and benefits are calculated, the identity of persons responsible for awarding the remuneration and benefits, including the composition of the compensation committee is available at http://www.franklintempleton.lu. A paper copy of this information is available free of charge upon request from the Manager.

#### **MINIMUM VIABLE SIZE**

Each Fund must achieve a NAV of at least US\$20 million or such other amount as may be determined by the Directors and notified to Shareholders in the fund from time to time (the "Minimum Viable Size") within 24 months of its launch. If a Fund does not reach the Minimum Viable Size within such period, or subsequently drops below such Minimum Viable Size following such period, then upon prior written notice the Company may redeem any Shares in issue in the Fund, return the redemption proceeds to Shareholders and terminate the Fund.

#### **TERMINATION**

All of the Shares of a Fund or of the Company may be redeemed by the Company in the following circumstances:

- (i) if a majority of the holders of the shares voting at a general meeting of the Fund or the Company approve the redemption of the shares; or
- (ii) if so determined by the Directors provided that not less than twenty-one days' written notice has been given to the holders of the Shares of the Company or the Fund, as appropriate.

Where a redemption of Shares would result in the number of Shareholders falling below seven or such other minimum number stipulated by statute or where a redemption of Shares would result in the issued share capital of the Company falling below such minimum amount as the Company may be obliged to maintain pursuant to applicable law, the Company may defer the redemption of the minimum number of Shares sufficient to ensure compliance with applicable law. The redemption of such Shares will be deferred until the Company is wound up or until the Company procures the issue of sufficient Shares to ensure that the redemption can be effected. The Company shall be entitled to select the Shares for deferred redemption in such manner as it may deem to be fair and reasonable and as may be approved by the Depositary.

On a winding up or if all of the Shares in any Fund are to be redeemed, the assets available for distribution (after satisfaction of creditors' claims) shall be distributed pro rata to the holders of the Shares in proportion to the number of the Shares held in that Fund. The balance of any assets of the Company then remaining not comprised in any of the other Funds shall be apportioned as between the Funds pro rata to the NAV of each Fund immediately prior to any distribution to Shareholders and shall be distributed among the Shareholders of each Fund pro rata to the number of Shares in that Fund held by them. With the authority of an ordinary resolution of the Shareholders, the Company may make distributions in specie to Shareholders. The Company may arrange to sell the Shares on behalf of the Shareholder. However, the Company cannot guarantee that the amount received by the Shareholder will be the amount at which the Shares were valued when the distribution in specie was made. If all of the Shares are to be redeemed and it is proposed to transfer all or part of the assets of the Company to another company, the Company, with the sanction of a special resolution of Shareholders may exchange the assets of the Company for Shares or similar interests in the transferee company for distribution among Shareholders. The Subscriber Shares do not entitle the holders to participate in the dividends or net assets of any Fund.

The assets available for distribution among the Shareholders shall be applied in the following priority:

(i) first, in the payment to the Shareholders of each Share Class of each Fund of a sum in the Base Currency in which that Share Class is denominated or in any other currency selected by the liquidator as nearly as possible equal (at a rate of exchange reasonably determined by the liquidator) to the NAV of the Shares of such Share Class held by such Shareholders respectively as at the date of commencement of the winding up provided that there are sufficient assets available in the relevant Fund to enable such payment to be made. If, as regards

any Share Class, there are insufficient assets available in the relevant Fund to enable such payment to be made, recourse shall be had to the assets of the Company not comprised within any of the Funds;

- (ii) second, in the payment to the holders of the Subscriber Shares of sums up to the amount paid thereon (plus any interest accrued) out of the assets of the Company not comprised within any Funds remaining after any recourse thereto under paragraph (i) above. If there are insufficient assets as aforesaid to enable such payment in full to be made, no recourse shall be had to the assets comprised within any of the Funds;
- (iii) third, in the payment to the Shareholders of any balance then remaining in the relevant Fund, such payment being made in proportion to the number of shares held; and
- (iv) fourth, in the payment to the Shareholders of any balance then remaining and not comprised within any of the Funds, such payment being made in proportion to the value of each Fund and within each Fund to the value of each Share Class and in proportion to the NAV per Share.

#### **MEETINGS**

All general meetings of the Company or of a Fund shall be held in Ireland. In each year the Company shall hold a general meeting as its annual general meeting. The quorum for general meetings shall be two persons present in person or by proxy, provided that, if there is only one Shareholder, the quorum shall be that one Shareholder present in person or by proxy at the meeting. The quorum at any adjourned meeting shall be one Shareholder present in person or by proxy and entitled to vote. Twenty-one days' notice (excluding the day of posting and the day of the meeting) shall be given in respect of each general meeting of the Company. The notice shall specify the venue and time of the meeting and the business to be transacted at the meeting. A proxy may attend on behalf of any Shareholder. An ordinary resolution is a resolution passed by a simple majority of votes cast and a special resolution is a resolution passed by a majority of 75% or more of the votes cast. The Articles of Association provide that matters may be determined by a meeting of Shareholders on a show of hands (with each Shareholder having one vote) unless a poll is requested by five Shareholders or by Shareholders holding 10% or more of the Shares or unless the Chairman of the meeting requests a poll. Each Share (including the Subscriber Shares) gives the holder one vote in relation to any matters relating to the Company, which are submitted to Shareholders for a vote by poll. Results of each annual general meeting will be available from the Distributors.

#### **REPORTS**

The Company's financial year runs from 1 March to the last day of February in each year.

The Company's annual report and audited annual accounts are posted on https://www.franklinresources.com/all-sites and emailed to Shareholders within four months of the end of the financial year and at least 21 days before the annual general meeting. The half-yearly report, which includes the unaudited half-yearly accounts, is posted and circulated in the same way as the annual report within two months of 31 August in each year. Shareholders who have not provided their email address to the Company will be notified by mail when the annual report and audited annual accounts and half-yearly accounts have been posted on the website and can ask to receive paper copies free of charge.

These reports are also available at the registered office of the Company, and all Shareholders can request paper copies free of charge from the Company or the Distributors.

Additional information regarding the Funds may be available upon request on Business Days at the registered office of the Company.

#### **COMPLAINTS**

Shareholders may file any complaints about the Company or a Fund free of charge at the registered office of the Company or the Manager. Information regarding the Company and the Manager's complaint procedures is available to Shareholders free of charge upon request.

# **MISCELLANEOUS**

(i) There are no service contracts in existence between the Company and any of its Directors, nor are any such contracts proposed.

- (ii) Mr. Carrier, Mr. Jackson, Ms. Trust and Mr. Sagger are directors and/or executives of certain of the Investment Managers, Distributors and Shareholder Servicing Agents and/or their affiliates. Mr. LaRocque was previously a director and/or executive of certain of the Investment Managers, Distributors and Shareholder Servicing Agents and their affiliates. Save as disclosed above, none of the Directors has any interest, direct or indirect, in any contract or arrangement subsisting at the date hereof which is significant in relation to the business of the Company.
- (iii) At the date of this document, neither the Directors nor their spouses nor their infant children nor any connected party have any direct or indirect interest in the share capital of the Company or any options in respect of such capital.
- (iv) No share or loan capital of the Company is under option or is agreed conditionally or unconditionally to be put under option.
- (v) Save as disclosed herein in the section entitled Fees and Expenses, no commissions, discounts, brokerage or other special terms have been granted by the Company in relation to Shares issued by the Company.
- (vi) The Company does not have, nor has it had since its incorporation, any employees or subsidiary companies.
- (vii) The Manager, Investment Managers, Distributors and Shareholder Servicing Agents may, in their discretion and upon request, pay rebates directly to Shareholders. Such rebates are paid from fees received by the Investment Managers, Distributors and Shareholder Servicing Agents and do not represent an additional charge on the Funds' assets.

#### **MATERIAL CONTRACTS**

The following contracts, details of which are set out in the section entitled "Management and Administration", have been entered into and are, or may be, material:

- The Management Agreement.
- Each Investment Management Agreement.
- Each Sub-Investment Management Agreement.
- The Master Distribution Agreement.
- The Master Shareholder Servicing Agreement.
- The Depositary Agreement.
- The Administration Agreement.

Such agreements as the Company or the Manager may enter into from to time to time with the prior approval of the Central Bank with paying agents or local representatives in additional countries or jurisdictions that the Company intends to offer its Shares for sale.

# SUPPLY AND INSPECTION OF DOCUMENTS

The following documents are available for inspection free of charge, upon request, during normal business hours on weekdays (Saturdays, Sundays and public holidays excepted) at the registered office of the Administrator:

- (a) the certificate of incorporation and memorandum and articles of association of the Company;
- (b) the material contracts referred to above:
- (c) the UCITS Regulations and the Central Bank Rules; and
- (d) a list of past and current directorships and partnerships held by each Director over the last five years.

Copies of the memorandum and articles of association of the Company (each as amended from time to time) and the latest financial reports of the Company, as appropriate, may be obtained, free of charge, upon request at the registered office of the Administrator.

In addition, investors resident in jurisdictions where the Fund has been registered for public distribution, should be aware that information on the following facilities related to Article 92 (1) (b) to (f) of the Directive (as amended by the Directive 2019/1160/EC), may be available at www.eifs.lu/franklintempleton:

- information on how subscription, repurchase and redemption orders can be made and how repurchase and redemption proceeds are paid;
- information and access to procedures and arrangements relating to the investors' exercise of their rights arising from their investment in a Fund;
- information and documents required pursuant to Chapter IX of the Directive, under the conditions laid down in Article 94 of the Directive, for the purposes of inspection and obtaining copies thereof;
- information relevant to the tasks that the facilities perform in a durable medium; and
- facilities regarding a contact point for communicating with the competent authorities.

# SCHEDULE I PAYING AGENTS, REPRESENTATIVE AGENTS AND FACILITIES FOR INVESTORS

| FOR BELGIAN INVESTORS:                              | FOR SPANISH INVESTORS:   |  |  |  |  |  |  |
|---|--|--|--|--|--|--|--|
| FINANCIAL SERVICES AGENT                            | REPRESENTATIVE AGENT Allfunds Bank, S.A. Calle Estafeta, 6 (La Moraleja) |  |  |  |  |  |  |
| ABN AMRO Bank N.V.                                  |  |  |  |  |  |  |  |
| Kortrijksesteenweg 302                              |  |  |  |  |  |  |  |
| 9000 GentBelgium                                    | Edificio 3 – Complejo Plaza de la Fuente                                 |  |  |  |  |  |  |
| _   | 28109 Alcobendas   |  |  |  |  |  |  |
|   | Madrid, Spain  |  |  |  |  |  |  |
| FOR FRENCH INVESTORS:                               |  |  |  |  |  |  |  |
| CENTRALISING CORRESPONDENT AND PAYING AGENT         |  |  |  |  |  |  |  |
| CACEIS Bank   |  |  |  |  |  |  |  |
| 1/3, Place Valhubert                                |  |  |  |  |  |  |  |
| 75013 Paris, France                                 |  |  |  |  |  |  |  |
| FOR GERMAN INVESTORS:                               | FOR SWISS INVESTORS:   |  |  |  |  |  |  |
| INFORMATION AGENT                                   | SWISS REPRESENTATIVE   |  |  |  |  |  |  |
| Franklin Templeton International Services S.à r.l., | First Independent Fund Services AG                                       |  |  |  |  |  |  |
| Niederlassung Deutschland Postfach 11 18 03,        | Klausstrasse 33  |  |  |  |  |  |  |
| 60053 Frankfurt a. M.                               | CH – 8008 Zurich, Switzerland  |  |  |  |  |  |  |
| Mainzer Landstraße 16, 60325 Frankfurt a. M.        | PAYING AGENT   |  |  |  |  |  |  |
|   | NPB Neue Privat Bank AG  |  |  |  |  |  |  |
|   | Limmatquai 1/am Bellevue   |  |  |  |  |  |  |
|   | CH-8024 Zurich, Switzerland  |  |  |  |  |  |  |
| FOR SINGAPORE INVESTORS:                            | FOR UNITED KINGDOM INVESTORS:  |  |  |  |  |  |  |
| REPRESENTATIVE AGENT                                | FACILITIES AGENT   |  |  |  |  |  |  |
| Templeton Asset Management Ltd 7 Temasek Blvd       | Franklin Templeton Investment Management Limited                         |  |  |  |  |  |  |
| Suntec Tower One #38-03                             | Cannon Place   |  |  |  |  |  |  |
| Singapore U0 038987                                 | 78 Cannon Street   |  |  |  |  |  |  |
| Singapore do 030907                                 | London EC4N 6HL  |  |  |  |  |  |  |
|   | United Kingdom   |  |  |  |  |  |  |
| FOR LUXEMBOURG INVESTORS:                           |  |  |  |  |  |  |  |
| PAYING AGENT  |  |  |  |  |  |  |  |
| J.P. Morgan Bank Luxembourg S.A.                    |  |  |  |  |  |  |  |
| European Bank & Business Centre                     |  |  |  |  |  |  |  |
| 6, Route de Treves                                  |  |  |  |  |  |  |  |
| L-2338 Senningerberg, Grand Duchy of Luxembourg     |  |  |  |  |  |  |  |

#### FOR ITALIAN INVESTORS:

#### **CORRESPONDENT BANK**

Allfunds Bank, S.A.U.,

Succursale di Milano

Via Bocchetto, 6 20123 Milano

Italy

# PAYING AGENT AND INVESTOR RELATIONS MANAGER

Allfunds Bank, S.A.U.,

Succursale di Milano

Via Bocchetto, 6 20123 Milano

Italy

#### **PAYING AGENTS**

Societe Generale Securities Services (SGSS)

S.p.A.

Maciachini Center - MAC 2

Via Benigno Crespi 19/A

20159 Milan, Italy

#### FOR GREEK INVESTORS:

# **PAYING AND REPRESENTATIVE AGENT**

Alpha Bank

40, Stadiou Str.

10252 Athens

Greece

#### PIRAEUS BANK S.A.

4 Amerikis Street

10564

Athens, Greece

#### FOR DANISH INVESTORS:

#### REPRESENTATIVE AGENT

Nordea Bank Danmark A/S

Strandgade 3

DK-0900 Copenhagen C, Denmark

#### **FOR TAIWAN INVESTORS:**

#### **MASTER AGENT**

Franklin Templeton Securities Investment Consulting (SinoAm) Inc.

8F, No. 87

Sec.4, Zhong Xiao E. Rd.

Taipei, Taiwan

#### FOR HONG KONG INVESTORS:

# REPRESENTATIVE AGENT

Franklin Templeton Investments (Asia) Limited

17/F, Chater House,

8 Connaught Road Central, Hong Kong

#### FOR MALTESE INVESTORS:

# PAYING AGENT AND LOCAL REPRESENTATIVE

Jesmond Mizzi Financial Advisors Limited

67/3, South Street

Valetta VLT1105, Malta

# FOR CYPRIOT INVESTORS:

# **PAYING AND REPRESENTATIVE AGENT**

Alpha Bank Cyprus Ltd

Chilonos & Gladstonos Corner

Stylioanou Lena Square

1101 Nicosia

Cyprus

Astrobank Limited

1 Spyrou Kyprianou

1065 Nicosia

Cyprus

Bank of Cyprus Public Limited Company

51 Stassinos Street

Avia Paraskevi

2002 Strovolos

Nicosia

Cyprus

# SCHEDULE II INVESTMENT RESTRICTIONS

# A. INVESTMENT RESTRICTIONS APPLICABLE TO THE FUNDS UNDER THE UCITS REGULATIONS

#### Permitted Investments

- Investments of each Fund are confined to:
  - 1.1 Transferable securities and money market instruments which are either admitted to official listing on a stock exchange in a Member State or non-Member State or which are dealt on a market which is regulated, operates regularly, is recognised and open to the public in a Member State or non-Member State.
  - 1.2 Recently issued transferable securities which will be admitted to official listing on a stock exchange or other market (as described above) within a year.
  - 1.3 Money market instruments other than those dealt on a regulated market.
  - 1.4 Units of UCITS.
  - 1.5 Units of alternative investment funds.
  - 1.6 Deposits with Credit Institutions.
  - 1.7 Financial derivative instruments.

#### Investment Restrictions

- 2. 2.1 Each Fund may invest no more than 10% of net assets in transferable securities and money market instruments other than those referred to in paragraph 1.
  - 2.2 Recently Issued Transferable Securities

Subject to paragraph (2) a responsible person shall not invest any more than 10% of the net assets of a Fund in securities of the type to which Regulation 68(1)(d) of the UCITS Regulations apply.

Paragraph (1) does not apply to an investment by a responsible person in US securities known as "Rule 144A securities" provided that:

- (a) the relevant securities are issued with an undertaking to register the securities with the SEC within one year of issue; and
- (b) the securities are not illiquid securities i.e. they may be realised by the Fund within 7 days at the price, or approximately at the price, at which they are valued by the Fund.
- 2.3 Each Fund may invest no more than 10% of net assets in transferable securities or money market instruments issued by the same body provided that the total value of transferable securities and money market instruments held in the issuing bodies in each of which it invests more than 5% is less than 40%. This limitation does not apply to deposits and over the counter derivative transactions made with financial institutions.
- 2.4 The limit of 10% (in 2.3) is raised to 25% in the case of bonds that are issued by a Credit Institution which has its registered office in a Member State and is subject by law to special public supervision designed to protect bond-holders. If a Fund invests more than 5% of its net assets in these bonds issued by one issuer, the total value of these investments may not exceed 80% of the net asset value of the Fund.

- 2.5 The limit of 10% (in 2.3) is raised to 35% if the transferable securities or money market instruments are issued or guaranteed by a Member State or its local authorities or by a non-Member State or public international body of which one or more Member States are members.
- 2.6 The transferable securities and money market instruments referred to in 2.4 and 2.5 shall not be taken into account for the purpose of applying the limit of 40% referred to in 2.3.
- 2.7 Each Fund shall not invest more than 20% of its net assets in deposits made with the same body. Cash booked in an account and held as ancillary liquidity shall not exceed: (a) 10% of the net assets of each Fund; or (b) where the cash is booked in an account with the Depositary, 20% of the net assets of each Fund.
- 2.8 The risk exposure of a Fund to a counterparty to an OTC derivative may not exceed 5% of net assets.

This limit is raised to 10% in the case of Credit Institutions authorised in the EEA; Credit Institutions authorised within a signatory state (other than an EEA Member State) to the Basle Capital Convergence Agreement of July 1988; and Credit Institutions authorised in Jersey, Guernsey, the Isle of Man, Australia or New Zealand.

- 2.9 Notwithstanding paragraphs 2.3, 2.7 and 2.8 above, a combination of two or more of the following issued by, or made or undertaken with, the same body may not exceed 20% of net assets:
  - investments in transferable securities or money market instruments;
  - deposits, and/or
  - risk exposures arising from OTC derivatives transactions.
- 2.10 The limits referred to in 2.3, 2.4, 2.5, 2.7, 2.8 and 2.9 above may not be combined, so that exposure to a single body shall not exceed 35% of net assets.
- 2.11 Group companies are regarded as a single issuer for the purposes of 2.3, 2.4, 2.5, 2.7, 2.8 and 2.9. However, a limit of 20% of net assets may be applied to investment in transferable securities and money market instruments within the same group.
- 2.12 Each Fund may invest up to 100% of net assets in different transferable securities and money market instruments issued or guaranteed by any Member State, its local authorities, non-Member States or public international body of which one or more Member States are members.

The individual issuers must be listed in the prospectus and may be drawn from the following list: OECD Governments (provided the relevant issues are investment grade), the government of Brazil (provided the relevant issues are investment grade), European Investment Bank, European Bank for Reconstruction and Development, International Finance Corporation, International Monetary Fund, Euratom, The Asian Development Bank, European Central Bank, Council of Europe, Eurofima, African Development Bank, the World Bank, The Inter American Development Bank, European Union, Federal National Mortgage Association (Fannie Mae), Federal Home Loan Mortgage Corporation (Freddie Mac), Government National Mortgage Association (Ginnie Mae), Student Loan Marketing Association (Sallie Mae), Federal Home Loan Bank, Federal Farm Credit Bank, Tennessee Valley Authority, Export-Import Bank of the United States, Export-Import Bank of Korea, Export-Import Bank of China, Japan Bank for International Cooperation (successor to Export-Import Bank of Japan).

Each Fund must hold securities from at least 6 different issues, with securities from any one issue not exceeding 30% of net assets.

# Investment in Collective Investment Schemes ("CIS")

- 3.1 Each Fund may not invest more than 20% of net assets in any one CIS.
- 3.2 A Fund's investment in alternative investment funds may not, in aggregate, exceed 30% of net assets of the Fund.
- 3.3 The CIS are prohibited from investing more than 10% of net assets in other open-ended CIS.

- 3.4 When a Fund invests in the units of other CIS that are managed, directly or by delegation, by the Fund's management company or by any other company with which the Fund's management company is linked by common management or control, or by a substantial direct or indirect holding, that management company or other company may not charge subscription, conversion or redemption fees on account of the Fund's investment in the units of such other CIS.
- 3.5 Where by virtue of investment in the units of another investment fund, the Company, an investment manager or an investment advisory receives a commission on behalf of the Fund (including a rebated commission), the Fund shall ensure that the relevant commission is paid into the property of the Fund.

# Index Tracking UCITS

- 4.1 A Fund may invest up to 20% of net assets in shares and/or debt securities issued by the same body where the investment policy of the Fund is to replicate an index which satisfies the criteria set out in the Central Bank Rules and is recognised by the Central Bank.
- 4.2 The limit in 4.1 may be raised to 35%, and applied to a single issuer, where this is justified by exceptional market conditions.

#### General Provisions

- An investment company, Irish collective asset management vehicle ("ICAV") or management company acting in connection with all of the CIS it manages, may not acquire any shares carrying voting rights which would enable it to exercise significant influence over the management of an issuing body.
- 5.2 Each Fund may acquire no more than:
  - (i) 10% of the non-voting shares of any single issuing body;
  - (ii) 10% of the debt securities of any single issuing body;
  - (iii) 25% of the units of any single CIS;
  - (iv) 10% of the money market instruments of any single issuing body.

NOTE: The limits laid down in (ii), (iii) and (iv) above may be disregarded at the time of acquisition if at that time the gross amount of the debt securities or of the money market instruments, or the net amount of the securities in issue cannot be calculated.

- 5.3 5.1 and 5.2 shall not be applicable to:
  - (i) transferable securities and money market instruments issued or guaranteed by a Member State or its local authorities;
  - (ii) transferable securities and money market instruments issued or guaranteed by a non-Member State;
  - (iii) transferable securities and money market instruments issued by public international bodies of which one or more Member States are members:
  - (iv) shares held by a Fund in the capital of a company incorporated in a non-member State which invests its assets mainly in the securities of issuing bodies having their registered offices in that State, where under the legislation of that State such a holding represents the only way in which the Fund can invest in the securities of issuing bodies of that State. This waiver is applicable only if in its investment policies the company from the non-Member State complies with the limits laid down in 2.3 to 2.11, 3.1, 3.2, 5.1, 5.2, 5.4, 5.5 and 5.6, and provided that where these limits are exceeded, paragraphs 5.5 and 5.6 below are observed.
  - (v) Shares held by an investment company or investment companies or ICAV or ICAVs in the capital of subsidiary companies carrying on only the business of management, advice or marketing in the country where the subsidiary is located, in regard to the repurchase of units at unit-holders' request exclusively on their behalf.
- 5.4 A Fund need not comply with the investment restrictions herein when exercising subscription rights attaching to transferable securities or money market instruments which form part of its assets.
- 5.5 The Central Bank may allow recently authorised funds to derogate from the provisions of 2.3 to 2.12, 3.1, 3.2, 4.1 and 4.2 for six months following the date of their authorisation, provided they observe the principle of risk spreading.
- 5.6 If the limits laid down herein are exceeded for reasons beyond the control of a Fund, or as a result of the exercise of subscription rights, the Fund must adopt as a priority objective for its sales transactions the remedying of that situation, taking due account of the interests of its unitholders.

- 5.7 Neither an investment company, ICAV, nor a management company or a trustee acting on behalf of a unit trust or a management company of a common contractual fund, may carry out uncovered sales of:
  - transferable securities;
  - money market instruments<sup>6</sup>;
  - units of investment funds: or
  - financial derivative instruments.
- 5.8 Each Fund may hold ancillary liquid assets.

# Financial Derivative Instruments ("FDIs")

- 6.1 Each Fund which employs the "commitment approach" to measure global exposure must ensure that the Fund's global exposure relating to FDI must not exceed its total net asset value. Where a Fund employs the Value-at-Risk ("VaR") method in measuring global exposure each such Fund must adhere to a limit on the absolute VaR of the Fund of 20% (or such other percentage set out in the relevant Supplement) of the Fund's net asset value. In applying the VaR method, unless otherwise set out in the relevant Supplement, the following quantitative standards are used:
  - o the "one-tailed" confidence level is 99%;
  - o the holding period is 20 days; and
  - o the historical observation period is longer than one year.
- Position exposure to the underlying assets of FDI, including embedded FDI in transferable securities or money market instruments, when combined where relevant with positions resulting from direct investments, may not exceed the investment limits set out in the Central Bank Regulations/Central Bank Rules. (This provision does not apply in the case of index based FDI provided the underlying index is one which meets with the criteria set out in the Central Bank Regulations/Central Bank Rules.)
- 6.3 Each Fund may invest in FDIs dealt in over-the-counter (OTC) provided that:
  - the counterparties to over-the-counter transactions (OTCs) are institutions subject to prudential supervision and belonging to categories approved by the Central Bank.
- 6.4 Investment in FDIs are subject to the conditions and limits laid down by the Central Bank.

ily S

<sup>&</sup>lt;sup>6</sup> Any short selling of money market instruments by UCITS is prohibited.

# B. PERMITTED BORROWINGS UNDER THE UCITS REGULATIONS

A Fund may not borrow money except as follows:

- (a) a Fund may acquire foreign currency by means of a "back-to-back" loan. Foreign currency obtained in this manner is not classified as borrowing for the purposes of Regulation 103(1) of the UCITS Regulations, except to the extent that such foreign currency exceeds the value of a "back-to-back" deposit; and
- (b) a Fund may borrow:
  - (i) up to 10% of its Net Asset Value provided that such borrowing is on a temporary basis; and
  - (ii) up to 10% of its Net Asset Value provided that the borrowing is to make possible the acquisition of real property required for the purpose of its business; provided that such borrowing referred to in subparagraph b(i) and (ii) may not in total exceed 15% of the borrower's assets.

# C. INVESTMENT RESTRICTIONS AND DISCLOSURE REQUIREMENTS APPLICABLE TO THE FUNDS UNDER HONG KONG REGULATIONS

- 1. For the FTGF Western Asset US Government Liquidity Fund, for so long as it registered for public offering and sale in Hong Kong, the following investment restrictions will also apply:
- (a) subject to the provisions below, it may only invest in deposits and debt securities (including Reverse Repurchase Agreements with debt securities as the underlying instruments);
- (b) the aggregate value of its holding of instruments and deposits issued by a single issuer may not exceed 10% of its aggregate NAV except:
  - (i) where the issuer is a substantial financial institution and the total amount does not exceed 10% of the issuer's issued capital and published reserves, the limit may be increased to 25%;
  - (ii) in the case of Government and other public securities, up to 30% may be invested in the same issue; or
  - (iii) in respect of any deposit of less than US\$1,000,000 or its equivalent in the base currency of the Fund, where it cannot otherwise diversify as a result of its size; and
- (c) the Fund is not permitted to borrow more than 10% of its aggregate NAV, and such borrowing must be only on a temporary basis for the purpose of meeting redemption requests or defraying operating expenses.
- 2. Upon the registration of any Fund for public offering and sale in Hong Kong, the following requirements will apply:
  - a. The Fund must calculate and disclose in the Hong Kong offering documents its net derivative exposure pursuant to the SFC Guide on the Use of Financial Derivative Instruments for Unit Trusts and Mutual Funds.
  - b. If the Fund may invest in loss-absorption products, it must disclose in the Hong Kong offering documents for the Funds the types of and maximum exposure in loss-absorption products in which the Funds may invest, together with the associated risks. Such products include contingent convertible debt securities, senior non-preferred debt, and instruments issued under the resolution regime for financial institutions and instruments which qualify as Additional Tier 1 or Tier 2 capital instruments as defined in the Banking (Capital) Rules in Hong Kong. The loss-absorption features in such products typically include terms and conditions specifying that the instrument is subject to being written off, written down, or converted to ordinary shares on the occurrence of a trigger event (i.e. when the issuer, or the resolution entity if the issuer is not a resolution entity, is near or at the point of non-viability; or when the issuer's capital ratio falls to a specified level).

# D. INVESTMENT RESTRICTIONS APPLICABLE TO THE FUNDS UNDER TAIWANESE REGULATIONS

Upon the registration of any Fund for public offering and sale in Taiwan, the following investment restrictions will also apply:

- (a) investment in gold, commodity or real estate is prohibited;
- (b) securities listed on the securities market and securities of Inter-Bank Bond Market of the People's Republic of China shall not exceed 20% of the NAV of the Fund;
- (c) the Taiwan securities market shall not be the major investment region of the Fund, and the percentage of assets invested in the Taiwan securities market shall not exceed 50% of the NAV of the Fund;
- (d) the total investment amount invested by Shareholders domiciled in the Republic of China (Taiwan) may not exceed, as a percentage of the NAV of the Fund, the maximum percentage permitted by the Taiwanese Financial Regulator;
- (e) the risk exposure in open positions of derivatives held by the Fund for increasing investment efficiency (including for non-hedging purposes, investment purposes and speculative purposes) will not exceed 40% of the Fund's NAV; and
- (f) the total value of open positions on derivatives held by the Fund, for hedging purposes, may not exceed the total market value of the corresponding securities held by the Fund.

For purposes of restrictions (e) and (f) above, the determinations of whether a transaction is for hedging or non-hedging purposes and whether assets of the Fund qualify as corresponding securities shall be made in accordance with the Central Bank Rules and any associated guidance notes issued, or otherwise approved, by the Central Bank from time to time. The restrictions (e) and (f) will not apply to any Fund which has been granted an exemption from this restriction by the Taiwanese Financial Regulator.

# E. INVESTMENT RESTRICTIONS APPLICABLE TO THE FUNDS UNDER KOREAN REGULATIONS

Upon the registration of any Fund for sale in Korea, the following investment restrictions will also apply:

- 1) the Fund may not grant loans or act as a guarantor on behalf of third parties;
- 2) the Fund may invest no more than 35% of its NAV in transferable securities or money market instruments issued or guaranteed by the government of Brazil;
- 3) the Fund may not borrow money except to borrow up to 10% of its NAV provided that such borrowing is on a temporary basis;
- the Fund may invest no more than 20% of its NAV in any one collective investment scheme, and may not invest more than 30% of its NAV in collective investment schemes which invest 50% or more of their NAVs in underlying instruments which are not equity securities, debt securities, security depository receipts or other securities (a collective investment scheme for purposes of this clause is as defined under the Financial Investment Services and Capital Markets Act of Korea):
- 5) the Shares of the Fund shall be issued for the unidentified public, and 10% or more of the Shares issued by the Fund shall be sold outside Korea;
- 6) 60% or more of the Fund's NAV shall be invested or otherwise managed in non-Korean Won-denominated securities.

# SCHEDULE III THE REGULATED MARKETS

With the exception of permitted investments in unlisted securities, investment will be restricted to only those stock exchanges or markets which meet with the regulatory criteria of the Central Bank (i.e. regulated, operating regularly and open to the public) and which are listed in the Prospectus. The Regulated Markets shall comprise:

Argentina

- Buenos Aires Stock Exchange
- Cordoba Stock Exchange
- La Plata Stock Exchange
- Mendoza Stock Exchange
- Rosario Stock Exchange

Australia

Any stock exchange

Brazil

- Bolsa de Valores do Rio de Janeiro
- Sao Paolo Stock Exchange
- Bahia-Sergipe-Alagoas Stock Exchange
- Extremo Sul Stock Exchange, Porto Alegre
- Minas Esperito Santo Brasilia Stock Exchange
- Parana Stock Exchange, Curtiba
- Pernambuco e Paraiba Stock Exchange
- Regional Stock Exchange, Fortaleza
- · Santos Stock Exchange

Canada

- Any stock exchange
- Over-the-counter market in Canadian Government bonds regulated by the Investment Dealers Association of Canada

Chile

Santiago Stock Exchange

China

- China Interbank Bond Market
- Government securities markets (conducted by regulated primary dealers and secondary dealers)
- Shenzhen Stock Exchange
- Shanghai Stock Exchange

Colombia

- Bogota Stock Exchange
- Medellin Stock Exchange

Egypt

- Cairo Stock Exchange
- Alexandria Stock Exchange

European Union

- Any stock exchange
- NASDAQ Europe

France

French market for Titres Creance Negotiable (over-the-counter market in negotiable debt instruments)

Hong Kong

- Stock Exchange of Hong Kong
- Government securities markets (conducted by regulated primary dealers and secondary dealers)
- OTC market conducted by primary dealers and secondary dealers regulated by the Hong Kong Securities and Futures Commission and by banking institutions regulated by the Hong Kong Monetary Authority

India

- Government securities markets (conducted by regulated primary dealers and secondary dealers)
- Mumbai Stock Exchange
- Bangalore Stock Exchange
- Calcutta Stock Exchange
- Delhi Stock Exchange Association
- Gauhati Stock Exchange
- Hyderabad Securities and Enterprises
- Ludhiana Stock Exchange
- Madras Stock Exchange
- Pune Stock Exchange
- Uttar Pradesh Stock Exchange Association
- National Stock Exchange of India
- Ahmedabad Stock Exchange
- Cochin Stock Exchange

Indonesia

- Government securities markets (conducted by regulated primary dealers and secondary dealers)
- Indonesian Parallel Stock Exchange
- Indonesia Stock Exchange

Israel

Tel Aviv Stock Exchange

Japan

- Any stock exchange
- Over-the-counter market in Japan regulated by the Securities Dealers Association of Japan

Jordan

Amman Stock Exchange

Malaysia

- Government securities markets (conducted by regulated primary dealers and secondary dealers)
- OTC market conducted by primary dealers and secondary dealers regulated by the Securities Commission Malaysia and banking institutions which are regulated by Bank Negara Malaysia
- Bursa Malaysia Berhad

Mauritius

Stock Exchange of Mauritius

Mexico

Mexican Stock Exchange

Morocco

Casablanca Stock Exchange

New Zealand

· Any stock exchange

Norway

Any stock exchange

Peru

Lima Stock Exchange

**Philippines** 

- Government securities markets (conducted by regulated primary dealers and secondary dealers)
- Philippines Stock Exchange

Pakistan

- Karachi Stock Exchange
- Lahore Stock Exchange

Qatar

Qatar Stock Exchange

Russia

 Moscow Central Exchange (Subject to the approval of the Moscow Central Exchange as a Regulated Market by the Manager)

Saudi Arabia

Saudi Stock Exchange (Tadawul)

Singapore

• Government securities markets (conducted by regulated primary dealers and secondary dealers)

Singapore Exchange Limited

South Africa

Johannesburg Stock Exchange

South Korea

- Government securities markets (conducted by regulated primary dealers and secondary dealers)
- OTC market regulated by the Korea Financial Investment Association
- Korea Exchange

Sri Lanka

- Government securities markets (conducted by regulated primary dealers and secondary dealers)
- Colombo Stock Exchange

Switzerland

Any stock exchange

Taiwan

- Government securities markets (conducted by regulated primary dealers and secondary dealers)
- Taiwan Stock Exchange

Thailand

- Government securities markets (conducted by regulated primary dealers and secondary dealers)
- Stock Exchange of Thailand
- Bond Electronic Exchange (Thailand)

Turkey

Istanbul Stock Exchange

United Arab Emirates

- Abu Dhabi Securities Exchange
- Dubai Financial Market
- NASDAQ Dubai

United Kingdom

- · Any stock exchange
- · Alternative Investment Market, regulated by the London Stock Exchange

United States

- Any stock exchange
- NASDAQ
- Market in US government securities which is conducted by primary dealers which are regulated by the Federal Reserve Bank of New York
- OTC market conducted by primary dealers and secondary dealers which are regulated by the SEC and by the Financial Industry Regulatory Authority, and by banking institutions regulated by the US Comptroller of the Currency, the Federal Reserve System or Federal Deposit Insurance Corporation

Vietnam

- Government securities markets (conducted by regulated primary dealers and secondary dealers)
- Ho Chi Minh City Securities Trading Center
- · Securities Trading Center (Hanoi)

Other

- Market organised by the International Capital Market Association
- Market conducted by listed money market institutions as described in the Financial Services Authority publication entitled "The Regulation of Wholesale Cash and OTC Derivative Markets: 'The Grey Paper'" dated April 1988

# REGULATED MARKETS FOR FINANCIAL DERIVATIVE INSTRUMENTS ("FDI") INVESTMENTS:

Australia

- Australian Stock Exchange
- Sydney Futures Exchange

Canada

- OTC market in Canadian Government Bonds regulated by the Investment Dealers Association of Canada
- Montreal Stock Exchange
- Toronto Futures Exchange

**European Union** 

- Any stock exchange (European Union or European Economic Area)
- European Options Exchange
- Euronext.life

France

 French market for Titres Creance Negotiable (over-the-counter market in negotiable debt instruments)

Hong Kong

Hong Kong Futures Exchange

India

National Stock Exchange of India

Japan

OTC market in Japan regulated by the Securities Dealers Association of Japan

Osaka Securities Exchange

Tokyo Stock Exchange

Malaysia

Bursa Malaysia Derivatives Berhad

Mexico

Bolsa Mexicana de Valores

Netherlands

• Financiele Termijnmarkt Amsterdam

New Zealand

New Zealand Futures and Options Exchange

Singapore

Singapore Exchange Derivatives Trading Limited

South Africa

South Africa Futures Exchange

South Korea

Korea Exchange

Thailand

Thailand Futures Exchange

United Kingdom

- Any stock exchange
- Alternative Investment Market, regulated by the London Stock Exchange
- Financial Futures and Options Exchange
- OMLX The London Securities and Derivatives Exchange Ltd.

**United States** 

- OTC market in the US conducted by primary and secondary dealers regulated by the Securities and Exchange Commission and by the National Association of Securities Dealers, Inc. and by banking institutions regulated by the US Comptroller of the Currency, the Federal Reserve System or Federal Deposit Insurance Corporation
- American Stock Exchange
- Chicago Board of Trade
- · Chicago Board of Exchange
- Chicago Board Options Exchange
- Chicago Mercantile Exchange
- Chicago Stock Exchange
- · Kansas City Board of Trade
- New York Futures Exchange
- New York Mercantile Exchange
- New York Stock Exchange
- NASDAQ
- NASDAQ OMX Futures Exchange
- NASDAQ OMX PHLX

Other

- Market conducted by listed money market institutions as described in the Financial Services
   Authority publication entitled "The Regulation of the Wholesale Cash and OTC Derivatives
   Markets": "The Grey Paper" (as amended or revised from time to time)
- International Capital Market Association

These exchanges are listed in accordance with the requirements of the Central Bank which does not issue a list of approved exchanges.

# SCHEDULE IV RATINGS OF SECURITIES

# DESCRIPTION OF MOODY'S INVESTORS SERVICE, INC. ("MOODY'S") LONG-TERM DEBT RATINGS

**Aaa:** Obligations rated Aaa are judged to be of the highest quality, with minimal credit risk.

Aa: Obligations rated Aa are judged to be of high quality and are subject to very low credit risk.

A: Obligations rated A are considered upper-medium grade and are subject to low credit risk.

Baa: Obligations rated Baa are subject to moderate credit risk. They are considered medium-grade and as such may possess certain speculative characteristics.

Ba: Obligations rated Ba are judged to have speculative elements and are subject to substantial credit risk.

**B:** Obligations rated B are considered speculative and are subject to high credit risk.

Caa: Obligations rated Caa are judged to be of poor standing and are subject to very high credit risk.

Ca: Obligations rated Ca are highly speculative and are likely in, or very near, default, with some prospect of recovery of principal and interest.

C: Obligations rated C are the lowest rated class of bonds and are typically in default, with little prospect for recovery of principal or interest.

Note: Moody's applies numerical modifiers 1, 2, and 3 in each generic rating classification from Aa through Caa. The modifier 1 indicates that the obligation ranks in the higher end of its generic rating category; the modifier 2 indicates a mid-range ranking; and the modifier 3 indicates a ranking in the lower end of that generic rating category.

# DESCRIPTION OF STANDARD & POOR'S ("S&P") LONG-TERM ISSUE CREDIT RATINGS

**AAA:** An obligation rated AAA has the highest rating assigned by S&P. The obligor's capacity to meet its financial commitment on the obligation is extremely strong.

**AA:** An obligation rated AA differs from the highest rated obligations only in small degree. The obligor's capacity to meet its financial commitment on the obligation is very strong.

**A:** An obligation rated A is somewhat more susceptible to the adverse effects of changes in circumstances and economic conditions than obligations in higher rated categories. However, the obligor's capacity to meet its financial commitment on the obligation is still strong.

**BBB:** An obligation rated BBB exhibits adequate protection parameters. However, adverse economic conditions or changing circumstances are more likely to lead to a weakened capacity of the obligor to meet its financial commitment on the obligation. Obligations rated BB, B, CCC, CC, and C are regarded as having significant speculative characteristics. BB indicates the least degree of speculation and C the highest. While such obligations will likely have some quality and protective characteristics, these may be outweighed by large uncertainties or major exposures to adverse conditions.

**BB:** An obligation rated BB is less vulnerable to non-payment than other speculative issues. However, it faces major ongoing uncertainties or exposure to adverse business, financial, or economic conditions which could lead to the obligor's inadequate capacity to meet its financial commitment on the obligation.

**B:** An obligation rated B is more vulnerable to non-payment than obligations rated BB, but the obligor currently has the capacity to meet its financial commitment on the obligation. Adverse business, financial, or economic conditions will likely impair the obligor's capacity or willingness to meet its financial commitment on the obligation.

**CCC:** An obligation rated CCC is currently vulnerable to non-payment, and is dependent upon favourable business, financial, and economic conditions for the obligor to meet its financial commitment on the obligation. In the event of adverse business, financial, or economic conditions, the obligor is not likely to have the capacity to meet its financial commitment on the obligation.

**CC:** An obligation rated CC is currently highly vulnerable to non-payment. The "CC" rating is used when a default has not yet occurred, but S&P expects default to be a virtual certainty, regardless of the anticipated time to default.

**C:** An obligation rated "C" is currently highly vulnerable to non-payment, and the obligation is expected to have lower relative seniority or lower ultimate recovery compared to obligations that are rated higher.

**D:** An obligation rated 'D' is in payment default. For non-hybrid capital instruments, the 'D' rating category is used when payments on an obligation are not made on the date due, unless S&P believes that such payments will be made within five business days in the absence of a stated grace period or within the earlier of the stated grace period or 30 calendar days. The 'D' rating also will be used upon the filing of a bankruptcy petition or the taking of similar action and where default on an obligation is a virtual certainty, for example due to automatic stay provisions. An obligation's rating is lowered to "D" if it is subject to a distressed exchange offer.

**Plus (+) or minus (-):** The ratings from AA to CCC may be modified by the addition of a plus or minus sign to show relative standing within the major rating categories.

**N.R.**: This indicates that no rating has been requested, that there is insufficient information on which to base a rating, or that S&P does not rate a particular obligation as a matter of policy.

# **DESCRIPTION OF FITCH INTERNATIONAL LONG-TERM CREDIT RATINGS**

**AAA**: Highest credit quality. Denotes the lowest expectation of default risk. Assigned only in case of exceptionally strong capacity for timely payment of financial commitments. This capacity is highly unlikely to be adversely affected by foreseeable events.

**AA**: Very high credit quality. Denotes expectations of very low default risk. Indicates very strong capacity for timely payment of financial commitments. This capacity is not significantly vulnerable to foreseeable events.

**A**: High credit quality. Denotes expectations of low default risk. The capacity for timely payment of financial commitments is considered strong. This capacity may, nevertheless, be more vulnerable to changes in circumstances or in economic conditions than is the case for higher ratings.

**BBB**: Good credit quality. Indicates that expectations of default risk are currently low. The capacity for timely payment of financial commitments is considered adequate, but adverse changes in circumstances and in economic conditions are more likely to impair this capacity. This is the lowest investment-grade category.

**BB**: Speculative. Indicates an elevated vulnerability to default risk, particularly in the event of adverse changes in business or economic conditions over time; however, business or financial flexibility exists that supports the servicing of financial commitments. Securities rated in this category are not investment grade.

**B**: Highly speculative. Indicates that material default risk is present, but a limited margin of safety remains. Financial commitments are currently being met; however, capacity for continued payment is vulnerable to deterioration in the business and economic environment.

**CCC**: Substantial credit risk. Default is a real possibility.

**CC**: Very high levels of credit risk. Default of some kind appears probable.

**C**: A default or default-like process has begun, or the issuer is in standstill, or for a closed funding vehicle, payment capacity is irrevocably impaired. Conditions that are indicative of a 'C' category rating for an issuer include:

- a. the issuer has entered into a grace or cure period following non-payment of a material financial obligation;
- b. the issuer has entered into a temporary negotiated waiver or standstill agreement following a payment default on a material financial obligation:
- c. the formal announcement by the issuer or their agent of a distressed debt exchange:
- d. a closed financing vehicle where payment capacity is irrevocably impaired such that it is not expected to pay interest and/or principal in full during the life of the transaction, but where no payment default is imminent.

RD: Restricted default.

'RD' ratings indicate an issuer that in Fitch's opinion has experienced:

- a. an uncured payment default or distressed debt exchange on a bond, loan or other material financial obligation, but
- b. has not entered into bankruptcy filings, administration, receivership, liquidation, or other formal winding-up procedure, and
- c. has not otherwise ceased operating.

#### This would include:

- i. the selective payment default on a specific class or currency of debt;
- ii. the uncured expiry of any applicable grace period, cure period or default forbearance period following a payment default on a bank loan, capital markets security or other material financial obligation;
- iii. the extension of multiple waivers or forbearance periods upon a payment default on one or more material financial obligations, either in series or in parallel; ordinary execution of a distressed debt exchange on one or more material financial obligations.

#### D: Default.

'D' ratings indicate an issuer that in Fitch's opinion has entered into bankruptcy filings, administration, receivership, liquidation or other formal winding-up procedure or that has otherwise ceased business.

Default ratings are not assigned prospectively to entities or their obligations; within this context, non-payment on an instrument that contains a deferral feature or grace period will generally not be considered a default until after the expiration of the deferral or grace period, unless a default is otherwise driven by bankruptcy or other similar circumstance, or by a distressed debt exchange.

In all cases, the assignment of a default rating reflects the agency's opinion as to the most appropriate rating category consistent with the rest of its universe of ratings and may differ from the definition of default under the terms of an issuer's financial obligations or local commercial practice.

"+" or "-" may be appended to a rating to denote relative status within major rating categories. Such suffixes are not added to the "AAA" long-term rating category or to categories below "CCC".

#### **DESCRIPTION OF MOODY'S SHORT-TERM DEBT RATINGS**

- PRIME-1: Issuers (or supporting institutions) rated Prime-1 have a superior ability to repay short-term debt obligations.
- **PRIME-2:** Issuers (or supporting institutions) rated Prime-2 have a strong ability to repay short-term debt obligations.
- **PRIME-3**: Issuers (or supporting institutions) rated Prime-3 have an acceptable ability to repay short-term obligations.

NOT PRIME: Issuers rated Not Prime do not fall within any of the Prime rating categories.

# **DESCRIPTION OF S&P'S SHORT-TERM ISSUE CREDIT RATINGS**

- **A-1:** A short-term obligation rated 'A-1' is rated in the highest category by S&P. The obligor's capacity to meet its financial commitment on the obligation is strong. Within this category, certain obligations are designated with a plus sign (+). This indicates that the obligor's capacity to meet its financial commitment on these obligations is extremely strong.
- **A-2:** A short-term obligation rated 'A-2' is somewhat more susceptible to the adverse effects of changes in circumstances and economic conditions than obligations in higher rating categories. However, the obligor's capacity to meet its financial commitment on the obligation is satisfactory.
- **A-3:** A short-term obligation rated 'A-3' exhibits adequate protection parameters. However, adverse economic conditions or changing circumstances are more likely to lead to a weakened capacity of the obligor to meet its financial commitment on the obligation.
- **B:** A short-term obligation rated 'B' is regarded as having significant speculative characteristics. The obligor currently has the capacity to meet its financial commitment on the obligation; however, it faces major ongoing uncertainties which could lead to the obligor's inadequate capacity to meet its financial commitment.
- **C:** A short-term obligation rated 'C' is currently vulnerable to non-payment and is dependent upon favourable business, financial, and economic conditions for the obligor to meet its financial commitment on the obligation.
- **D:** A short-term obligation rated 'D' is in default or in breach of an imputed promise. For non-hybrid capital instruments, the 'D' rating category is used when payments on an obligation are not made on the date due, unless S&P believes that such payments will be made within any stated grace period. However, any stated grace period longer than five business days will be treated as five business days. The 'D' rating also will be used upon the filing of a bankruptcy petition or the taking of a similar action and where default on an obligation is a virtual certainty, for example due to automatic stay provisions. An obligation's rating is lowered to "D" if it is subject to a distressed exchange offer.

# **DESCRIPTION OF FITCH INTERNATIONAL SHORT-TERM CREDIT RATINGS**

- **F1**: Highest credit quality. Indicates the strongest capacity for timely payment of financial commitments; may have an added "+" to denote any exceptionally strong credit feature.
- **F2**: Good credit quality. A satisfactory capacity for timely payment of financial commitments, but the margin of safety is not as great as in the case of higher ratings.
- **F3**: Fair credit quality. The capacity for timely payment of financial commitments is adequate; however, near-term adverse changes could result in a reduction to non-investment grade.
- **B**: Speculative. Minimal capacity for timely payment of financial commitments, plus vulnerability to near-term adverse changes in financial and economic conditions.
- **C**: High default risk. Default is a real possibility. Capacity for meeting financial commitments is solely reliant upon a sustained, favourable business and economic environment.
- D: Default. Denotes actual or imminent payment default.

# **SCHEDULE V**

# SHARE CLASSES OFFERED

# I. Share Classes Other than Grandfathered Share Classes

The Funds offer a wide variety of Share Classes. The Share Classes are characterised by their letter type, currency denomination and whether or not they are hedged, and whether or not they distribute dividends, and if so, at what frequency and from what sources.

# Letter types:

The following letter types of Share Classes are available:

The letter types are distinguished by their investment minimums, whether they charge sales charges, and other eligibility requirements. See the "Minimum Subscription Amounts" sub-section in the "Administration of the Company" section, the "Fees and Expenses" section and Schedule IX on "Minimum Subscription Amounts" for more information. In the Supplements, the table headed "Share Class Types" indicates which Share Class letter types are offered for each Fund.

# Share class types:

The following Share Classes are available:

| Share Class | Eligibility   |  |  |  |  |  |  |  |
|-------------|---|--|--|--|--|--|--|--|
| Class A     | Class A Shares are available to all investors. Commission/rebate payments may be made by Distributors to Dealers or other investors who have an agreement with a Distributor with respect to such Shares.   |  |  |  |  |  |  |  |
| Class B     | Class B, C, D, E and K Shares are available to all investors who are clients of Dealers   |  |  |  |  |  |  |  |
| Class C     | appointed by a Distributor with respect to such Shares. Commission payments may be made by Distributors to Dealers or other investors who have an agreement with a Distributor with   |  |  |  |  |  |  |  |
| Class D     | respect to such Shares.   |  |  |  |  |  |  |  |
| Class E     |   |  |  |  |  |  |  |  |
| Class K     |   |  |  |  |  |  |  |  |
| Class F     | Class F Shares are available to Professional Investors and investors with a discretionary investment agreement with a Dealer appointed by the Distributor with respect to such Shares. Commission/rebate payments may be made by Distributors to Dealers or other investors who have an agreement with the Distributor with respect to such Shares. |  |  |  |  |  |  |  |
| Class J     | Class J Shares are for Japanese distribution, at the discretion of the Directors or Distributors.   |  |  |  |  |  |  |  |
| Class M     | For the FTGF Western Asset Structured Opportunities Fund, Class M Shares are available to Professional Investors and investors with a discretionary investment agreement with a Dealer or other entity appointed by a Distributor with respect to such Shares.  |  |  |  |  |  |  |  |
|             | For all other Funds, Class M Shares are available to Professional Investors, platforms which are not allowed to accept and retain trail commissions, and investors with a discretionary investment agreement with a Dealer or other entity appointed by a Distributor with respect to such Shares.  |  |  |  |  |  |  |  |
| Class R     | Class R Shares are available to all investors who have a fee-based arrangement with an intermediary from whom they have received a personal recommendation in relation to their investment in the Funds.  |  |  |  |  |  |  |  |
| Class T     | Class T Shares are for Taiwanese distribution, at the discretion of the Directors or Distributors.  |  |  |  |  |  |  |  |

| Class X                | Class X Shares are available to Dealers, portfolio managers or platforms which, according to regulatory requirements or based on fee arrangements with their clients, are not allowed to accept and retain trail commissions; and institutional investors (for investors in the European Union, this means "Eligible Counterparties" as defined under MIFID II) investing for their own account.   |
|------------------------|--|
| Class U<br>Class Y     | Class U and Y Shares are available to institutional investors at the discretion of the Directors or Distributors.  |
| BW LM Share Class      | BW LM Share Classes are available at the discretion of the Directors or Distributors to qualifying investors who are companies of Franklin Templeton Investments or clients of such companies.   |
| LM Share Class         | LM Share Classes are available at the discretion of the Directors or Distributors to qualifying investors who are companies of Franklin Templeton Investments, retirement schemes and schemes of similar nature sponsored by companies of Franklin Templeton Investments, or clients of such companies.  |
| S Share Class          | S Share Classes are available to institutional investors at the discretion of the Directors or Distributors.   |
| BW Premier Share Class | For investors based in the European Union, BW Premier Share Classes are available at the discretion of the Directors or Distributors to "Eligible Counterparties" as defined under MIFID II; for investors based outside the European Union, BW Premier Share Classes are available to institutional investors at the discretion of the Directors or Distributors or to qualifying investors who are companies of Franklin Templeton Investments or clients of such companies. |
| Premier Share Class    | For investors based in the European Union, Premier Share Classes are available to "Eligible Counterparties" as defined under MIFID II; for investors based outside the European Union, Premier Share Classes are available to institutional investors.   |

These different Share Classes differ principally in terms of their sales charges, fees, rates of expenses, distribution policy, and currency denomination. Investors are thus able to choose a Share Class that best suits their investment needs, considering the amount of investment and anticipated holding period.

Certain Funds also offer Grandfathered Share Classes (see section II below for more information on Grandfathered Share Classes and their eligibility).

# Currency denomination and hedging:

For each Fund, unless otherwise indicated in the relevant Supplement, Share Classes are available in any of the currencies below.

| _ |          |      |      |     |      |      |      |      |     |       |      |       |      |             |       |      |            |
|---|----------|------|------|-----|------|------|------|------|-----|-------|------|-------|------|-------------|-------|------|------------|
| Г | 5        | 7    | )    | )   | 711  | 2    | j    | 101  | ]   | ]     | )    |       | 170  | LOW         | 7     | _    | $\sim$ 717 |
|   | US\$     | Euro | (iRP | SGD | AUD  | CHF  | JPY  | NOK  | SEK | HKD   | CAD  | CNH   | NZD  | KRW         | PLN   | HUE  | CZK        |
|   | $CC\Psi$ | Luio | ODI  | 000 | 7100 | 0111 | 01 1 | 1101 |     | 11111 | 0/10 | CIVII | 1120 | 1 1 1 1 1 1 | 1 -14 | 1101 | 021        |

Certain Funds may offer Share Classes in BRL and ZAR currencies, as noted in the relevant Supplements.

For each letter type offered, each Fund offers Share Classes in its base currency, and Share Classes in each of the other currencies above, in both hedged and unhedged versions, unless otherwise indicated in the relevant Supplement. For Share Classes that include "(Hedged)" in their name after the currency denomination, it is intended that such Share Classes will be hedged against movements in exchange rates between the currency of the Share Class and the Base Currency of the relevant Fund. The absence of the term "(Hedged)" indicates that there will be no hedging against movements in exchange rates between the currency of the Share Class and the Base Currency of the relevant Fund.

Certain Share Classes in Funds managed by Brandywine Global Investment Management, LLC are hedged relative to an index, as indicated by the inclusion of an "(IH)" in the Share Class name. All Share Classes offered for these Brandywine Funds are available in an "(IH)" version.

The Funds managed by Brandywine Global Investment Management, LLC offer Portfolio Hedged Share Classes, as indicated by the inclusion of a "(PH)" in the Share Class name.

The FTGF ClearBridge Infrastructure Value Fund managed by ClearBridge Investments (North America) Pty Limited offers Portfolio Hedged Share Classes, as indicated by the inclusion of a "(PH)" in the Share Class name.

See the "Currency Transactions" section for more information regarding the hedging process for unhedged, hedged, index hedged and portfolio hedged Share Classes.

# Accumulating or distributing:

Each Fund offers Share Classes that accumulate earnings (net gains and net investment income) and Share Classes that make distributions to Shareholders. In the Share Class name, "Accumulating" indicates an accumulating Share Class and "Distributing" indicates a distributing Share Class. The names of Distributing Share Classes also indicate the frequency of distribution declarations, with a letter after the term "Distributing". The distributions may be daily (D), monthly (M), quarterly (Q), semi-annually (S) or annually (A). See the "Distributions" section for more information. Each Fund offers accumulating and distributing Share Classes in each of the distribution frequencies mentioned above, for each letter type offered by the Fund and for each currency denomination.

Certain Distributing Share Classes also include the term "Plus (e)" or "Plus (u)" in their names. This indicates that the Share Class (as detailed below) may charge expenses to capital rather than income. Distributing Plus (u) Share Classes are only available to UK platforms. Other Distributing Share Classes include the term "Plus" in their names. This indicates that the Share Class may distribute capital. See the "Distributions" section for more information. Each Fund (except the Money Market Funds) offer Distributing Plus (e) Share Classes and Distributing Plus Share Classes that declare distributions on a monthly basis (as indicated by "(M)" in the Share Class name), for each letter type offered by the Fund, other than B Share Classes and C Share Classes, and for each currency denomination.

As indicated in the relevant Supplements, certain Funds offer X GBP Distributing Plus (u) Share Classes that declare distributions on a monthly basis (as indicated by "(M)" in the Share Class name). Distributing Plus (u) Share Classes are only available to UK platforms.

# Performance Fee Classes:

Certain Funds offer Share Classes that may pay a performance fee, as indicated by "(PF)" in the name of the Share Class. For more information, see the "Fees and Expenses" section and the Supplements.

The name of the Share Class will indicate its various features. For example:

"Class A US\$ Distributing (D)" indicates that the Share Class is of the A letter type, is denominated in US\$, may make distributions to Shareholders, and declares such distributions on a daily basis.

"Class C Euro Distributing (M) (Hedged) (IH) Plus (e)" indicates that the Share Class is of the C letter type, is denominated in Euros, may make distributions to Shareholders, and declares such distributions on a monthly basis, may charge fees and expenses to capital, and is hedged relative to an index.

# II. Grandfathered Share Classes

Certain Funds also have issued Shares of Grandfathered Share Classes, as indicated by the inclusion of "GA", "GE", "GP" or "(G)" in the name of the Share Class. For each Fund, any such Grandfathered Share Classes appear in the table under "Grandfathered Share Classes" section found in the relevant Supplement. The Grandfathered Share Classes are available only to unitholders of the Affiliated Funds. The Grandfathered Class Shares are closed to any subsequent subscriptions, both by existing shareholders in the Share Class and by new investors, except that Shares may continue to be acquired through (1) dividend reinvestment; (2) automatic conversions from a Class B (G) Share Class of the Fund to a Class A (G) Share Class of the same Fund; and (3) exchanges of Shares of a Grandfathered Share Class with the same letter designation. Notwithstanding the foregoing, as indicated in the Supplements, certain Grandfathered Share Classes for certain Funds may be made available for subsequent subscriptions by existing Shareholders in the Share Class in the sole discretion of the Directors. For more information on the Grandfathered Share Classes available, please see the "Grandfathered Share Classes" section found in the relevant Supplement.

# **SCHEDULE VI**

# **DEFINITION OF "US PERSON"**

- 1. Pursuant to Regulation S of the 1933 Act, "US Person" means:
  - (i) any natural person resident in the United States;
  - (ii) any partnership or corporation organized or incorporated under the laws of the United States;
  - (iii) any estate of which any executor or administrator is a US Person;
  - (iv) any trust of which any trustee is a US Person;
  - (v) any agency or branch of a foreign entity located in the United States;
  - (vi) any non-discretionary account or similar account (other than an estate or trust) held by a dealer or other fiduciary for the benefit or account of a US Person;
  - (vii) any discretionary account or similar account (other than an estate or trust) held by a dealer or other fiduciary organised, incorporated, or (if an individual) resident in the United States; or
  - (viii) any partnership or corporation if:
    - (a) organized or incorporated under the laws of any non-US jurisdiction; and
    - (b) formed by a US Person principally for the purpose of investing in securities not registered under the 1933 Act, unless it is organized or incorporated, and owned by accredited investors (as defined in Rule 501(a) under the 1933 Act) who are not natural persons, estates or trusts.
- 2. Notwithstanding (1) above, any discretionary account or similar account (other than an estate or trust) held for the benefit or account of a non-US Person by a dealer or other professional fiduciary organised, incorporated, or (if an individual) resident in the United States shall not be deemed a "US Person".
- 3. Notwithstanding (1) above, any estate of which any professional fiduciary acting as executor or administrator is a US Person shall not be deemed a US Person if:
  - (i) an executor or administrator of the estate who is not a US Person has sole or shared investment discretion with respect to the assets of the estate; and
  - (ii) the estate is governed by non-US law.
- 4. Notwithstanding (1) above, any trust of which any professional fiduciary acting as trustee is a US Person shall not be deemed a US Person if a trustee who is not a US Person has sole or shared investment discretion with respect to the trust assets, and no beneficiary of the trust (and no settler if the trust is revocable) is a US Person.
- 5. Notwithstanding (1) above, an employee benefit plan established and administered in accordance with the law of a country other than the United States and customary practices and documentation of such country shall not be deemed a US Person.
- 6. Notwithstanding (1) above, any agency or branch of a US Person located outside the United States shall not be deemed a "US Person" if:
  - (i) the agency or branch operates for valid business reasons; and
  - (ii) the agency or branch is engaged in the business of insurance or banking and is subject to substantive insurance or banking regulation, respectively, in the jurisdiction where located.

- 7. The International Monetary Fund, the International Bank for Reconstruction and Development, the Inter-American Development Bank, the Asian Development Bank, the African Development Bank, the United Nations, and their agencies, affiliates and pension plans, and any other similar international organisations, their agencies, affiliates and pension plans shall not be deemed "US Persons".
- 8. Notwithstanding (1) above, any entity excluded or exempted from the definition of "US Person" in (1) above in reliance on or with reference to interpretations or positions of the SEC or its staff as the definition of such term may be changed from time to time by legislation, rules, regulations or judicial or administrative agency interpretations.

### Definition of the term "resident" for purposes of Regulation S

For purposes of the definition of "US Person" in (1) above with respect to natural persons, a natural person shall be resident in the US if such person (i) is in possession of an Alien Registration Card (a "green card") issued by the US Immigration and Naturalization Service or (ii) meets a "substantial presence" test. The "substantial presence" test is generally met with respect to any current calendar year if (i) the individual was present in the US on at least 31 days during such year and (ii) the sum of the number of days on which such individual was present in the US during the current year, 1/3 of the number of such days during the first preceding year, and 1/6 of the number of such days during the second preceding year, equals or exceeds 183 days.

#### **SCHEDULE VII**

### **DEFINITION OF "US REPORTABLE PERSON" AND "US TAXPAYER"**

- 1. Pursuant to US tax provisions commonly known as the Foreign Account Tax Compliance Act ("FATCA"), "US Reportable Person" means (i) a US Taxpayer who is not an Excluded US Taxpayer or (ii) a US Controlled Foreign Entity.
- 2. For purposes of the definition of the term "US Taxpayer" in (1) above, US Taxpayer means:
  - (i) a US citizen or resident alien of the United States (as defined for US federal income tax purposes);
  - (ii) any entity treated as a partnership or corporation for US federal tax purposes that is created or organized in, or under the laws of, the United States or any state thereof (including the District of Columbia);
  - (iii) any estate, the income of which is subject to US income taxation regardless of source; and
  - (iv) any trust over whose administration a court within the United States has primary supervision and all substantial decisions of which are under the control of one or more US fiduciaries.

An investor who is considered a "non-US Person" under Regulation S and a "Non-United States person" under CFTC Rule 4.7 may nevertheless be considered a "US Taxpayer" depending on the investor's particular circumstances.

- 3. For purposes of the definition of the term "Excluded US Taxpayer" in (1) above, Excluded US Taxpayer means a US taxpayer who is also: (i) a corporation the stock of which is regularly traded on one or more established securities markets; (ii) any corporation that is a member of the same expanded affiliated group, as defined in Section 1471(e)(2) of the Code, as a corporation described in clause (i); (iii) the United States or any wholly owned agency or instrumentality thereof; (iv) any state of the United States, the District of Columbia, any US territory, any political subdivision of any of the foregoing, or any wholly owned agency or instrumentality of any one or more of the foregoing; (v) any organization exempt from taxation under Section 501(a) or an individual retirement plan as defined in Section 7701(a)(37) of the Code; (vi) any bank as defined in Section 581 of the Code; (vii) any real estate investment trust as defined in Section 856 of the Code; (viii) any regulated investment company as defined in Section 851 of the Code or any entity registered with the Securities Exchange Commission under the 1940 Act; (ix) any common trust fund as defined in Section 584(a) of the Code; (x) any trust that is exempt from tax under Section 664(c) of the Code, or is described in Section 4947(a)(1) of the Code; (xi) a dealer in securities, commodities, or derivative financial instruments (including notional principal contracts, futures, forwards, and options) that is registered as such under the laws of the United States or any state thereof; (xii) a broker as defined in Section 6045(c) of the Code; or (xiii) any trust under a Section 403(b) plan or Section 457(g) plan.
- 4. For purposes of the definition of the term "US Controlled Foreign Entity" in (1) above, US Controlled Foreign Entity means any entity that is not a US Taxpayer and that has one or more "Controlling US Persons". For this purpose, a Controlling US Person means an individual who is either a citizen or resident alien of the United States (as defined for US federal income tax purposes) who exercises control over an entity. In the case of a trust, such term means the settler, the trustees, the protector (if any), the beneficiaries or class of beneficiaries, and any other natural person exercising ultimate effective control over the trust, and in the case of a legal arrangement other than a trust, such term means persons in equivalent or similar positions. The term "Controlling Persons" shall be interpreted in a manner consistent with the Financial Action Task Force Recommendations.

### **SCHEDULE VIII**

### SUB-DELEGATES APPOINTED BY THE BANK OF NEW YORK MELLON SA/NV OR THE BANK OF NEW YORK MELLON

| Country/Market  | Sub-Custodian  |
|-----------------|--|
| Argentina       | Citibank N.A., Argentina                                 |
| Australia       | Citigroup Pty Limited                                    |
| Australia       | HSBC Ltd.  |
| Austria         | UniCredit Bank Austria AG                                |
| Bahrain         | HSBC Bank Middle East Limited                            |
| Bangladesh      | HSBC Ltd.  |
| Belgium         | The Bank of New York Mellon SA/NV                        |
| Belgium         | Citibank Europe plc (cash is deposited with Citibank NA) |
| Bermuda         | HSBC Bank Bermuda Limited                                |
| Botswana        | Stanbic Bank Botswana Limited                            |
| Brazil          | Citibank N.A., Brazil                                    |
| Brazil          | Itau Unibanco S.A.                                       |
| Bulgaria        | Citibank Europe plc, Bulgaria Branch                     |
| Canada          | CIBC Mellon Trust Company (CIBC Mellon)                  |
| Cayman Islands  | The Bank of New York Mellon                              |
| Channel Islands | The Bank of New York Mellon                              |
| Chile           | Banco de Chile   |
| Chile           | Itau Corpbanca S.A.                                      |
| China           | HSBC Bank (China) Company Limited                        |
| Colombia        | Cititrust Colombia S.A. Sociedad Fiduciaria              |
| Costa Rica      | Banco Nacional de Costa Rica                             |
| Croatia         | Privredna banka Zagreb d.d.                              |
| Cyprus          | BNP Paribas Securities Services S.C.A., Athens           |
| Czech Republic  | Citibank Europe plc                                      |
| Denmark         | Skandinaviska Enskilda Banken AB                         |
| Egypt           | HSBC Bank Egypt S.A.E.                                   |
| Estonia         | SEB Pank AS  |
| Eswatini        | Standard Bank Swaziland Ltd                              |
| Euromarket      | Clearstream Banking S.A.                                 |
| EuroMarket      | Euroclear Bank SA/NV                                     |
| Finland         | Skandinaviska Enskilda Banken AB                         |

| Country/Market | Sub-Custodian   |
|----------------|---|
| France         | The Bank of New York Mellon SA/NV   |
| France         | BNP Paribas Securities Services S.C.A.  |
| Germany        | The Bank of New York Mellon SA/NV, Asset Servicing, Niederlassung Frankfurt am Main |
| Ghana          | Stanbic Bank Ghana Limited  |
| Greece         | BNP Paribas Securities Services S.C.A., Athens                                      |
| Hong Kong      | HSBC Ltd.   |
| Hong Kong      | Deutsche Bank AG  |
| Hong Kong      | CitiBank NA Hong Kong Branch  |
| Hungary        | Citibank Europe plc.  |
| Iceland        | Islandbanki hf.   |
| Iceland        | Landsbankinn hf.  |
| India          | Deutsche Bank AG  |
| India          | HSBC Ltd  |
| Indonesia      | Deutsche Bank AG  |
| Ireland        | The Bank of New York Mellon   |
| Israel         | Bank Hapoalim B.M.  |
| Italy          | The Bank of New York Mellon SA/NV   |
| Italy          | Intesa Sanpaolo S.p.A.  |
| Japan          | Mizuho Bank, Ltd.   |
| Japan          | MUFG Bank, Ltd  |
| Jordan         | Standard Chartered Bank   |
| Kazakhstan     | Joint-Stock Company Citibank Kazakhstan   |
| Kenya          | Stanbic Bank Kenya Limited  |
| Kuwait         | HSBC Bank Middle East Limited   |
| Latvia         | AS SEB banka  |
| Lithuania      | AB SEB bankas   |
| Luxembourg     | Euroclear Bank  |
| Malawi         | Standard Bank Limited   |
| Malaysia       | Deutsche Bank (Malaysia) Berhad   |
| Malaysia       | HSBC Bank Malaysia Berhad   |
| Malta          | The Bank of New York Mellon SA/NV   |
| Mauritius      | HSBC Ltd  |
| Mexico         | Citibanamex (formerly Banco Nacional de México S.A.)                                |
| Mexico         | Banco Santander (Mexico), S.A.  |

| Country/Market  | Sub-Custodian                             |
|-----------------|---|
| Morocco         | Citibank Maghreb                          |
| Namibia         | Standard Bank Namibia Limited             |
| Netherlands     | The Bank of New York Mellon SA/NV         |
| New Zealand     | HSBC Limited                              |
| Nigeria         | Stanbic IBTC Bank Plc                     |
| Norway          | Skandinaviska Enskilda Banken AB (Publ)   |
| Oman            | HSBC Bank Oman S.A.O.G.                   |
| Pakistan        | Deutsche Bank AG                          |
| Panama          | CitiBank NA Panama Beach                  |
| Peru            | Citibank del Peru S.A.                    |
| Philippines     | Deutsche Bank AG                          |
| Poland          | Bank Polska Kasa Opieki S.A.              |
| Portugal        | Citibank Europe Plc                       |
| Qatar           | HSBC Bank Middle East Limited, Doha       |
| Romania         | Citibank Europe plc                       |
| Russia          | PJSC Rosbank                              |
| Russia          | AO Citibank                               |
| Saudi Arabia    | HSBC Saudi Arabia Limited                 |
| Serbia          | UniCredit Bank Serbia JSC                 |
| Singapore       | DBS Bank Ltd                              |
| Singapore       | Standard Chartered Bank (Singapore) Ltd   |
| Slovak Republic | Citibank Europe plc                       |
| Slovenia        | UniCredit Banka Slovenia d.d.             |
| South Africa    | The Standard Bank of South Africa Limited |
| South Africa    | Standard Chartered Bank                   |
| South Korea     | HSBC Ltd                                  |
| South Korea     | Deutsche Bank AG                          |
| Spain           | Banco Bilbao Vizcaya Argentaria, S.A.     |
| Spain           | Santander Securities Services S.A.U.      |
| Sri Lanka       | HSBC Ltd                                  |
| Sweden          | Skandinaviska Enskilda Banken AB          |
| Switzerland     | Credit Suisse (Switzerland) Ltd           |
| Switzerland     | UBS Switzerland AG                        |
| Taiwan          | HSBC Bank (Taiwan) Limited                |

| Country/Market     | Sub-Custodian Sub-Custodian  |
|--------------------|--|
| Tanzania           | Stanbic Bank Tanzania Limited  |
| Thailand           | HSBC Ltd   |
| Tunisia            | Banque Internationale Arabe de Tunisie                               |
| Turkey             | Deutsche Bank A.S.   |
| Uganda             | Stanbic Bank Uganda Limited  |
| Ukraine            | Public Joint Stock Company "Citibank"                                |
| U.A.E.             | HSBC Bank Middle East Limited  |
| UK                 | Depository and Clearing Centre (DCC) Deutsche Bank AG, London Branch |
| UK                 | The Bank of New York Mellon  |
| USA                | The Bank of New York Mellon  |
| Uruguay            | Banco Itaú Uruguay S.A.  |
| Vietnam            | HSBC Bank (Vietnam) Ltd  |
| WAEMU <sup>7</sup> | Société Générale Côte d'Ivoire                                       |
| Zambia             | Stanbic Bank Zambia Limited  |
| Zimbabwe           | Stanbic Bank Zimbabwe Limited  |

<sup>&</sup>lt;sup>7</sup> Benin, Burkina-Faso Guinea Bissau, Ivory Coast, Mali, Niger, Senegal and Togo are members of the West African Economic and Monetary Union (WAEMU).

### **SCHEDULE IX**

### **MINIMUM SUBSCRIPTION AMOUNTS**

At the date of this Prospectus, the minimum initial investment per Shareholder in Shares of the Funds are as follows. Unless otherwise indicated, the minimums indicated apply for each Fund offering the relevant Share Class.

| Share Class  | Minimum Initial    |
|--|--------------------|
| Share Slass  | Investment*        |
| US Dollars (US\$) Share Class Minimum Investments                                  |                    |
| Each A Share Class denominated in US\$   | US\$ 1,000         |
| Each A (PF) Share Class denominated in US\$  | τ,000              |
| Each B Share Class denominated in US\$   |                    |
| Each C Share Class denominated in US\$   |                    |
| Each E Share Class denominated in US\$   |                    |
| Each E (PF) Share Class denominated in US\$  |                    |
| Each K Share Class denominated in US\$   |                    |
| Each R Share Class denominated in US\$   |                    |
| Each R (PF) Share Class denominated in US\$  |                    |
| Each T Share Class denominated in US\$   |                    |
| Each J Share Class denominated in US\$   | US\$ 50,000,000    |
| Each M Share Class denominated in US\$   | US\$ 500,000       |
| Each M (PF) Share Class denominated in US\$  | US\$ 500,000       |
| Each F Share Class denominated in US\$   | US\$ 1,000,000     |
| Each F (PF) Share Class denominated in US\$  | , , ,              |
| Each U Share Class denominated in US\$   | US\$ 100,000,000   |
| Each X Share Class denominated in US\$   | US\$ 1,000         |
| Each X (PF) Share Class denominated in US\$  |                    |
| Each Y Share Class denominated in US\$   | US\$ 1,000,000,000 |
| Each D Share Class denominated in US\$   | US\$ 750,000       |
| Each BW Premier Share Class denominated in US\$                                    | US\$ 15,000,000    |
| Each Premier Share Class denominated in US\$                                       |                    |
| Each Premier (PF) Share Class denominated in US\$                                  |                    |
| Each S Share Class denominated in US\$   | US\$ 50,000,000    |
| Euro (EUR) Share Class Minimum Investments   |                    |
| Each A Share Class denominated in Euro   | Euro 1,000         |
| Each A (PF) Share Class denominated in Euro  |                    |
| Each B Share Class denominated in Euro   |                    |
| Each C Share Class denominated in Euro   |                    |
| Each E Share Class denominated in Euro   |                    |
| Each E (PF) Share Class denominated in Euro  |                    |
| Each K Share Class denominated in Euro   |                    |
| Each R Share Class denominated in Euro   |                    |
| Each R (PF) Share Class denominated in Euro Each T Share Class denominated in Euro |                    |
|  | F.:::a F0 000 000  |
| Each J Share Class denominated in Euro   | Euro 50,000,000    |
| Each M Share Class denominated in Euro   | Euro 500,000       |
| Each M (PF) Share Class denominated in Euro  | Euro 500,000       |
| Each F Share Class denominated in Euro   | Euro 1,000,000     |
| Each I Share Class denominated in Euro   | Furo 100 000 000   |
| Each U Share Class denominated in Euro   | Euro 100,000,000   |
| Each X Share Class denominated in Euro   | Euro 1,000         |
| Each X (PF) Share Class denominated in Euro  | Furo 1 000 000 000 |
| Each Y Share Class denominated in Euro   | Euro 1,000,000,000 |
| Each D Share Class denominated in Euro   | Euro 750,000       |

| Share Class  | Minimum Initial  |
|--|--|
|  | Investment*  |
| Each BW Premier Share Class denominated in Euro Each Premier Share Class denominated in Euro   | Euro 15,000,000  |
| Each Premier (PF) Share Class denominated in Euro  |  |
| Each S Share Class denominated in Euro   | Euro 50,000,000  |
| Pound Sterling (GBP) Share Class Minimum Investr   | nents  |
| Each A Share Class denominated in GBP  | GBP 1,000  |
| Each A (PF) Share Class denominated in GBP   |  |
| Each B Share Class denominated in GBP  |  |
| Each C Share Class denominated in GBP  |  |
| Each E Share Class denominated in GBP Each E (PF) Share Class denominated in GBP   |  |
| Each K Share Class denominated in GBP  |  |
| Each R Share Class denominated in GBP  |  |
| Each R (PF) Share Class denominated in GBP   |  |
| Each T Share Class denominated in GBP  |  |
| Each J Share Class denominated in GBP  | GBP 25,000,000   |
| Each M Share Class denominated in GBP  | GBP 500,000  |
| Each M (PF) Share Class denominated in GBP   | GBP 500,000  |
| Each F Share Class denominated in GBP  | GBP 1,000,000  |
| Each F (PF) Share Class denominated in GBP   |  |
| Each U Share Class denominated in GBP  | GBP 100,000,000  |
| Each X Share Class denominated in GBP  | GBP 1,000  |
| Each X (PF) Share Class denominated in GBP   |  |
| Each Y Share Class denominated in GBP  | GBP 1,000,000,000  |
| Each D Share Class denominated in GBP  | GBP 750,000  |
| Each BW Premier Share Class denominated in GBP   | GBP 10,000,000   |
|  |  |
| Each Premier Share Class denominated in GBP  |  |
| Each Premier (PF) Share Class denominated in GBP   |  |
| Each Premier (PF) Share Class denominated in GBP Each S Share Class denominated in GBP   | GBP 25,000,000   |
| Each Premier (PF) Share Class denominated in GBP Each S Share Class denominated in GBP Japanese Yen (JPY) Share Class Minimum Investment   | ents   |
| Each Premier (PF) Share Class denominated in GBP Each S Share Class denominated in GBP  Japanese Yen (JPY) Share Class Minimum Investme Each A Share Class denominated in JPY  | ·  |
| Each Premier (PF) Share Class denominated in GBP Each S Share Class denominated in GBP  Japanese Yen (JPY) Share Class Minimum Investme Each A Share Class denominated in JPY Each A (PF) Share Class denominated in JPY   | ents   |
| Each Premier (PF) Share Class denominated in GBP  Each S Share Class denominated in GBP  Japanese Yen (JPY) Share Class Minimum Investme  Each A Share Class denominated in JPY  Each A (PF) Share Class denominated in JPY  Each B Share Class denominated in JPY   | ents   |
| Each Premier (PF) Share Class denominated in GBP  Each S Share Class denominated in GBP  Japanese Yen (JPY) Share Class Minimum Investme  Each A Share Class denominated in JPY  Each A (PF) Share Class denominated in JPY  Each B Share Class denominated in JPY  Each C Share Class denominated in JPY  | ents   |
| Each Premier (PF) Share Class denominated in GBP  Each S Share Class denominated in GBP  Japanese Yen (JPY) Share Class Minimum Investme  Each A Share Class denominated in JPY  Each A (PF) Share Class denominated in JPY  Each B Share Class denominated in JPY   | ents   |
| Each Premier (PF) Share Class denominated in GBP  Each S Share Class denominated in GBP  Japanese Yen (JPY) Share Class Minimum Investme  Each A Share Class denominated in JPY  Each A (PF) Share Class denominated in JPY  Each B Share Class denominated in JPY  Each C Share Class denominated in JPY  Each E Share Class denominated in JPY   | ents   |
| Each Premier (PF) Share Class denominated in GBP  Each S Share Class denominated in GBP  Japanese Yen (JPY) Share Class Minimum Investme  Each A Share Class denominated in JPY  Each A (PF) Share Class denominated in JPY  Each B Share Class denominated in JPY  Each C Share Class denominated in JPY  Each E Share Class denominated in JPY  Each E (PF) Share Class denominated in JPY  Each K Share Class denominated in JPY  Each R Share Class denominated in JPY   | ents   |
| Each Premier (PF) Share Class denominated in GBP  Each S Share Class denominated in GBP  Japanese Yen (JPY) Share Class Minimum Investme  Each A Share Class denominated in JPY  Each A (PF) Share Class denominated in JPY  Each B Share Class denominated in JPY  Each C Share Class denominated in JPY  Each E Share Class denominated in JPY  Each E (PF) Share Class denominated in JPY  Each K Share Class denominated in JPY  Each R Share Class denominated in JPY  Each R (PF) Share Class denominated in JPY   | ents   |
| Each Premier (PF) Share Class denominated in GBP  Each S Share Class denominated in GBP  Japanese Yen (JPY) Share Class Minimum Investme  Each A Share Class denominated in JPY  Each A (PF) Share Class denominated in JPY  Each B Share Class denominated in JPY  Each C Share Class denominated in JPY  Each E Share Class denominated in JPY  Each E (PF) Share Class denominated in JPY  Each K Share Class denominated in JPY  Each R Share Class denominated in JPY  Each R (PF) Share Class denominated in JPY  Each R (PF) Share Class denominated in JPY  Each T Share Class denominated in JPY  | Prts  JPY 100,000  |
| Each Premier (PF) Share Class denominated in GBP  Each S Share Class denominated in GBP  Japanese Yen (JPY) Share Class Minimum Investme  Each A Share Class denominated in JPY  Each A (PF) Share Class denominated in JPY  Each B Share Class denominated in JPY  Each C Share Class denominated in JPY  Each E Share Class denominated in JPY  Each E (PF) Share Class denominated in JPY  Each K Share Class denominated in JPY  Each R Share Class denominated in JPY  Each R (PF) Share Class denominated in JPY  Each T Share Class denominated in JPY  Each J Share Class denominated in JPY   | JPY 5,000,000,000  |
| Each Premier (PF) Share Class denominated in GBP  Each S Share Class denominated in GBP  Japanese Yen (JPY) Share Class Minimum Investme  Each A Share Class denominated in JPY  Each A (PF) Share Class denominated in JPY  Each B Share Class denominated in JPY  Each C Share Class denominated in JPY  Each E Share Class denominated in JPY  Each E (PF) Share Class denominated in JPY  Each K Share Class denominated in JPY  Each R Share Class denominated in JPY  Each R (PF) Share Class denominated in JPY  Each T Share Class denominated in JPY  Each J Share Class denominated in JPY  Each M Share Class denominated in JPY  | JPY 5,000,000<br>JPY 55,000,000  |
| Each Premier (PF) Share Class denominated in GBP  Each S Share Class denominated in GBP  Japanese Yen (JPY) Share Class Minimum Investme  Each A Share Class denominated in JPY  Each A (PF) Share Class denominated in JPY  Each B Share Class denominated in JPY  Each C Share Class denominated in JPY  Each E Share Class denominated in JPY  Each E (PF) Share Class denominated in JPY  Each K Share Class denominated in JPY  Each R Share Class denominated in JPY  Each R (PF) Share Class denominated in JPY  Each T Share Class denominated in JPY  Each J Share Class denominated in JPY  Each M Share Class denominated in JPY  Each M Share Class denominated in JPY   | JPY 5,000,000<br>JPY 55,000,000<br>JPY 55,000,000  |
| Each Premier (PF) Share Class denominated in GBP  Each S Share Class denominated in GBP  Japanese Yen (JPY) Share Class Minimum Investme  Each A Share Class denominated in JPY  Each A (PF) Share Class denominated in JPY  Each B Share Class denominated in JPY  Each C Share Class denominated in JPY  Each E Share Class denominated in JPY  Each E (PF) Share Class denominated in JPY  Each K Share Class denominated in JPY  Each R Share Class denominated in JPY  Each R (PF) Share Class denominated in JPY  Each T Share Class denominated in JPY  Each J Share Class denominated in JPY  Each M Share Class denominated in JPY  Each M (PF) Share Class denominated in JPY  Each M (PF) Share Class denominated in JPY  Each F Share Class denominated in JPY   | JPY 5,000,000<br>JPY 55,000,000  |
| Each Premier (PF) Share Class denominated in GBP  Each S Share Class denominated in GBP  Japanese Yen (JPY) Share Class Minimum Investme  Each A Share Class denominated in JPY  Each A (PF) Share Class denominated in JPY  Each B Share Class denominated in JPY  Each C Share Class denominated in JPY  Each E Share Class denominated in JPY  Each E (PF) Share Class denominated in JPY  Each K Share Class denominated in JPY  Each R Share Class denominated in JPY  Each R (PF) Share Class denominated in JPY  Each T Share Class denominated in JPY  Each M Share Class denominated in JPY  Each M Share Class denominated in JPY  Each M (PF) Share Class denominated in JPY  Each F Share Class denominated in JPY  Each F Share Class denominated in JPY  | JPY 5,000,000<br>JPY 55,000,000<br>JPY 55,000,000<br>JPY 55,000,000<br>JPY 100,000,000   |
| Each Premier (PF) Share Class denominated in GBP  Each S Share Class denominated in GBP  Japanese Yen (JPY) Share Class Minimum Investme  Each A Share Class denominated in JPY  Each A (PF) Share Class denominated in JPY  Each B Share Class denominated in JPY  Each C Share Class denominated in JPY  Each E Share Class denominated in JPY  Each E (PF) Share Class denominated in JPY  Each K Share Class denominated in JPY  Each R (PF) Share Class denominated in JPY  Each T Share Class denominated in JPY  Each J Share Class denominated in JPY  Each M Share Class denominated in JPY  Each M (PF) Share Class denominated in JPY  Each F Share Class denominated in JPY  Each U Share Class denominated in JPY   | JPY 5,000,000  JPY 55,000,000  JPY 55,000,000  JPY 100,000,000  JPY 10,000,000,000   |
| Each Premier (PF) Share Class denominated in GBP  Each S Share Class denominated in GBP  Japanese Yen (JPY) Share Class Minimum Investme  Each A Share Class denominated in JPY  Each A (PF) Share Class denominated in JPY  Each B Share Class denominated in JPY  Each C Share Class denominated in JPY  Each E Share Class denominated in JPY  Each E (PF) Share Class denominated in JPY  Each K Share Class denominated in JPY  Each R Share Class denominated in JPY  Each R (PF) Share Class denominated in JPY  Each T Share Class denominated in JPY  Each J Share Class denominated in JPY  Each M (PF) Share Class denominated in JPY  Each F Share Class denominated in JPY  Each F Share Class denominated in JPY  Each F Share Class denominated in JPY  Each U Share Class denominated in JPY  Each U Share Class denominated in JPY  Each Class denominated in JPY  Each U Share Class denominated in JPY  | JPY 5,000,000<br>JPY 55,000,000<br>JPY 55,000,000<br>JPY 55,000,000<br>JPY 100,000,000   |
| Each Premier (PF) Share Class denominated in GBP  Each S Share Class denominated in GBP  Japanese Yen (JPY) Share Class Minimum Investme  Each A Share Class denominated in JPY  Each A (PF) Share Class denominated in JPY  Each B Share Class denominated in JPY  Each C Share Class denominated in JPY  Each E Share Class denominated in JPY  Each E (PF) Share Class denominated in JPY  Each K Share Class denominated in JPY  Each R Share Class denominated in JPY  Each R (PF) Share Class denominated in JPY  Each T Share Class denominated in JPY  Each J Share Class denominated in JPY  Each M (PF) Share Class denominated in JPY  Each F Share Class denominated in JPY  Each F Share Class denominated in JPY  Each F Share Class denominated in JPY  Each U Share Class denominated in JPY  Each U Share Class denominated in JPY  Each X Share Class denominated in JPY  Each X Share Class denominated in JPY  | JPY 100,000  JPY 5,000,000,000  JPY 55,000,000  JPY 55,000,000  JPY 100,000,000  JPY 10,000,000,000  JPY 100,000                       |
| Each Premier (PF) Share Class denominated in GBP  Each S Share Class denominated in GBP  Japanese Yen (JPY) Share Class Minimum Investme  Each A Share Class denominated in JPY  Each A (PF) Share Class denominated in JPY  Each B Share Class denominated in JPY  Each C Share Class denominated in JPY  Each E Share Class denominated in JPY  Each E (PF) Share Class denominated in JPY  Each K Share Class denominated in JPY  Each R Share Class denominated in JPY  Each R (PF) Share Class denominated in JPY  Each T Share Class denominated in JPY  Each J Share Class denominated in JPY  Each M (PF) Share Class denominated in JPY  Each M (PF) Share Class denominated in JPY  Each F Share Class denominated in JPY  Each Class denominated in JPY  Each U Share Class denominated in JPY  Each X Share Class denominated in JPY   | JPY 100,000  JPY 5,000,000,000  JPY 55,000,000  JPY 55,000,000  JPY 100,000,000  JPY 100,000  JPY 100,000  JPY 100,000  JPY 100,000    |
| Each Premier (PF) Share Class denominated in GBP  Each S Share Class denominated in GBP  Japanese Yen (JPY) Share Class Minimum Investme  Each A Share Class denominated in JPY  Each A (PF) Share Class denominated in JPY  Each B Share Class denominated in JPY  Each C Share Class denominated in JPY  Each E Share Class denominated in JPY  Each E (PF) Share Class denominated in JPY  Each K Share Class denominated in JPY  Each R (PF) Share Class denominated in JPY  Each T Share Class denominated in JPY  Each J Share Class denominated in JPY  Each M (PF) Share Class denominated in JPY  Each M (PF) Share Class denominated in JPY  Each F Share Class denominated in JPY  Each F Share Class denominated in JPY  Each Share Class denominated in JPY  Each D Share Class denominated in JPY | JPY 5,000,000  JPY 55,000,000  JPY 55,000,000  JPY 100,000,000  JPY 100,000,000  JPY 100,000  JPY 100,000  JPY 100,000  JPY 80,000,000 |
| Each Premier (PF) Share Class denominated in GBP  Each S Share Class denominated in GBP  Japanese Yen (JPY) Share Class Minimum Investme  Each A Share Class denominated in JPY  Each A (PF) Share Class denominated in JPY  Each B Share Class denominated in JPY  Each C Share Class denominated in JPY  Each E Share Class denominated in JPY  Each E (PF) Share Class denominated in JPY  Each K Share Class denominated in JPY  Each R Share Class denominated in JPY  Each R (PF) Share Class denominated in JPY  Each T Share Class denominated in JPY  Each J Share Class denominated in JPY  Each M Share Class denominated in JPY  Each M (PF) Share Class denominated in JPY  Each F Share Class denominated in JPY  Each U Share Class denominated in JPY  Each X Share Class denominated in JPY  Each X Share Class denominated in JPY  Each Y Share Class denominated in JPY  Each D Share Class denominated in JPY   | JPY 100,000  JPY 5,000,000,000  JPY 55,000,000  JPY 55,000,000  JPY 100,000,000  JPY 100,000  JPY 100,000  JPY 100,000  JPY 100,000    |
| Each Premier (PF) Share Class denominated in GBP  Each S Share Class denominated in GBP  Japanese Yen (JPY) Share Class Minimum Investme  Each A Share Class denominated in JPY  Each A (PF) Share Class denominated in JPY  Each B Share Class denominated in JPY  Each C Share Class denominated in JPY  Each E Share Class denominated in JPY  Each E (PF) Share Class denominated in JPY  Each R Share Class denominated in JPY  Each R (PF) Share Class denominated in JPY  Each T Share Class denominated in JPY  Each J Share Class denominated in JPY  Each M Share Class denominated in JPY  Each M (PF) Share Class denominated in JPY  Each F Share Class denominated in JPY  Each Class denominated in JPY  Each U Share Class denominated in JPY  Each Class denominated in JPY  Each X Share Class denominated in JPY  Each Y Share Class denominated in JPY  Each PF) Share Class denominated in JPY  Each D Share Class denominated in JPY  Each Premier Share Class denominated in JPY  | JPY 5,000,000  JPY 55,000,000  JPY 55,000,000  JPY 100,000,000  JPY 100,000,000  JPY 100,000  JPY 100,000  JPY 100,000  JPY 80,000,000 |
| Each Premier (PF) Share Class denominated in GBP  Each S Share Class denominated in GBP  Japanese Yen (JPY) Share Class Minimum Investme  Each A Share Class denominated in JPY  Each A (PF) Share Class denominated in JPY  Each B Share Class denominated in JPY  Each C Share Class denominated in JPY  Each E Share Class denominated in JPY  Each E (PF) Share Class denominated in JPY  Each K Share Class denominated in JPY  Each R Share Class denominated in JPY  Each R (PF) Share Class denominated in JPY  Each T Share Class denominated in JPY  Each J Share Class denominated in JPY  Each M Share Class denominated in JPY  Each M (PF) Share Class denominated in JPY  Each F Share Class denominated in JPY  Each U Share Class denominated in JPY  Each X Share Class denominated in JPY  Each X Share Class denominated in JPY  Each Y Share Class denominated in JPY  Each D Share Class denominated in JPY   | JPY 5,000,000  JPY 55,000,000  JPY 55,000,000  JPY 100,000,000  JPY 100,000,000  JPY 100,000  JPY 100,000  JPY 100,000  JPY 80,000,000 |

| Share Class  | Minimum Initial       |
|--|-----------------------|
|  | Investment*           |
| Korean Won (KRW) Share Class Minimum Investme                                    | nts                   |
| Each A Share Class denominated in KRW  | KRW 1,000,000         |
| Each A (PF) Share Class denominated in KRW                                       |                       |
| Each B Share Class denominated in KRW  |                       |
| Each C Share Class denominated in KRW  |                       |
| Each E Share Class denominated in KRW  |                       |
| Each E (PF) Share Class denominated in KRW Each R Share Class denominated in KRW |                       |
| Each R (PF) Share Class denominated in KRW                                       |                       |
| Each M Share Class denominated in KRW  | KRW 550,000,000       |
| Each M (PF) Share Class denominated in KRW                                       | KRW 550,000,000       |
| Each F Share Class denominated in KRW  | KRW 1,000,000,000     |
| Each F (PF) Share Class denominated in KRW                                       | KKVV 1,000,000,000    |
| Each U Share Class denominated in KRW  | KRW 100,000,000,000   |
| Each X Share Class denominated in KRW  | KRW 1,000,000         |
| Each X (PF) Share Class denominated in KRW                                       | 1,000,000             |
| Each Y Share Class denominated in KRW  | KRW 1,000,000,000,000 |
| Each D Share Class denominated in KRW  | KRW 750,000,000       |
| Each Premier Share Class denominated in KRW                                      | KRW 15,000,000,000    |
| Each Premier (PF) Share Class denominated in KRW                                 | 13,000,000,000        |
| Each S Share Class denominated in KRW  | KRW 50,000,000,000    |
| Swiss Francs (CHF) Share Class Minimum Investme                                  |                       |
| Each A Share Class denominated in CHF  | CHF 1,000             |
| Each A (PF) Share Class denominated in CHF                                       | 0111 1,000            |
| Each B Share Class denominated in CHF  |                       |
| Each C Share Class denominated in CHF  |                       |
| Each E Share Class denominated in CHF  |                       |
| Each E (PF) Share Class denominated in CHF                                       |                       |
| Each K Share Class denominated in CHF  |                       |
| Each R Share Class denominated in CHF  |                       |
| Each R (PF) Share Class denominated in CHF                                       |                       |
| Each M Share Class denominated in CHF  | CHF 500,000           |
| Each M (PF) Share Class denominated in CHF                                       | CHF 500,000           |
| Each F Share Class denominated in CHF  | CHF 1,000,000         |
| Each F (PF) Share Class denominated in CHF                                       |                       |
| Each U Share Class denominated in CHF  | CHF 100,000,000       |
| Each X Share Class denominated in CHF  | CHF 1,000             |
| Each X (PF) Share Class denominated in CHF                                       |                       |
| Each Y Share Class denominated in CHF  | CHF 1,000,000,000     |
| Each D Share Class denominated in CHF  | CHF 750,000           |
| Each BW Premier Share Class denominated in CHF                                   | CHF 15,000,000        |
| Each Premier Share Class denominated in CHF                                      |                       |
| Each Premier (PF) Share Class denominated in CHF                                 | 0115 50 000 000       |
| Each S Share Class denominated in CHF  | CHF 50,000,000        |
| Singapore Dollars (SGD) Share Class Minimum Inve                                 | 1                     |
| Each A Share Class denominated in SGD  | SGD 1,500             |
| Each A (PF) Share Class denominated in SGD Each B Share Class denominated in SGD |                       |
| Each C Share Class denominated in SGD  |                       |
| Each E Share Class denominated in SGD  |                       |
| Each E (PF) Share Class denominated in SGD                                       |                       |
| Each K Share Class denominated in SGD  |                       |
| Each R Share Class denominated in SGD  |                       |
| Each R (PF) Share Class denominated in SGD                                       |                       |
| Each T Share Class denominated in SGD  |                       |
| Eddit i Chare Clase delicitimated in CCB   |                       |

| Share Class  | Minimum Initial   |
|--|-------------------|
|  | Investment*       |
| Each M (PF) Share Class denominated in SGD                                       | SGD 700,000       |
| Each F Share Class denominated in SGD  | SGD 1,500,000     |
| Each F (PF) Share Class denominated in SGD                                       |                   |
| Each U Share Class denominated in SGD  | SGD 150,000,000   |
| Each X Share Class denominated in SGD  | SGD 1,500         |
| Each X (PF) Share Class denominated in SGD                                       |                   |
| Each Y Share Class denominated in SGD  | SGD 1,500,000,000 |
| Each D Share Class denominated in SGD  | SGD 1,250,000     |
| Each BW Premier Share Class denominated in SGD                                   | SGD 22,500,000    |
| Each Premier Share Class denominated in SGD                                      |                   |
| Each Premier (PF) Share Class denominated in SGD                                 |                   |
| Each S Share Class denominated in SGD  | SGD 75,000,000    |
| Australian Dollars (AUD) Share Class Minimum Inve                                |                   |
| Each A Share Class denominated in AUD  | AUD 1,000         |
| Each A (PF) Share Class denominated in AUD                                       |                   |
| Each B Share Class denominated in AUD  |                   |
| Each C Share Class denominated in AUD  |                   |
| Each E Share Class denominated in AUD Each E (PF) Share Class denominated in AUD |                   |
| Each K Share Class denominated in AUD  |                   |
| Each R Share Class denominated in AUD  |                   |
| Each R (PF) Share Class denominated in AUD                                       |                   |
| Each T Share Class denominated in AUD  |                   |
| Each M Share Class denominated in AUD  | AUD 500,000       |
| Each M (PF) Share Class denominated in AUD                                       | AUD 500,000       |
| Each F Share Class denominated in AUD  | AUD 1,000,000     |
| Each F (PF) Share Class denominated in AUD                                       | , ,               |
| Each U Share Class denominated in AUD  | AUD 100,000,000   |
| Each X Share Class denominated in AUD  | AUD 1,000         |
| Each X (PF) Share Class denominated in AUD                                       |                   |
| Each Y Share Class denominated in AUD  | AUD 1,000,000,000 |
| Each D Share Class denominated in AUD  | AUD 750,000       |
| Each BW Premier Share Class denominated in AUD                                   | AUD 15,000,000    |
| Each Premier Share Class denominated in AUD                                      |                   |
| Each Premier (PF) Share Class denominated in AUD                                 |                   |
| Each S Share Class denominated in AUD  | AUD 50,000,000    |
| Norwegian Kroner (NOK) Share Class Minimum Inve                                  |                   |
| Each A Share Class denominated in NOK  | NOK 6,000         |
| Each A (PF) Share Class denominated in NOK                                       |                   |
| Each B Share Class denominated in NOK Each C Share Class denominated in NOK      |                   |
| Each E Share Class denominated in NOK  |                   |
| Each E (PF) Share Class denominated in NOK                                       |                   |
| Each K Share Class denominated in NOK  |                   |
| Each R Share Class denominated in NOK  |                   |
| Each R (PF) Share Class denominated in NOK                                       |                   |
| Each M Share Class denominated in NOK  | NOK 4,000,000     |
| Each M (PF) Share Class denominated in NOK                                       | NOK 4,000,000     |
| Each F Share Class denominated in NOK  | NOK 8,000,000     |
| Each F (PF) Share Class denominated in NOK                                       |                   |
| Each U Share Class denominated in NOK  | NOK 600,000,000   |
| Each X Share Class denominated in NOK  | NOK 6,000         |
| Each X (PF) Share Class denominated in NOK                                       |                   |
| Each Y Share Class denominated in NOK  | NOK 6,000,000,000 |
| Each D Share Class denominated in NOK  | NOK 7,500,000     |

| Share Class  | Minimum Initial   |
|--|-------------------|
| Stidle Class   | Investment*       |
| Each BW Premier Share Class denominated in NOK                                   |                   |
| Each Premier Share Class denominated in NOK                                      | NOK 90,000,000    |
| Each Premier (PF) Share Class denominated in NOK                                 |                   |
| , ,  | NOK 300 000 000   |
| Each S Share Class denominated in NOK  | NOK 300,000,000   |
| Swedish Kronor (SEK) Share Class Minimum Invest                                  |                   |
| Each A Share Class denominated in SEK  | SEK 6,500         |
| Each A (PF) Share Class denominated in SEK                                       |                   |
| Each B Share Class denominated in SEK  |                   |
| Each C Share Class denominated in SEK  |                   |
| Each E Share Class denominated in SEK  |                   |
| Each E (PF) Share Class denominated in SEK Each K Share Class denominated in SEK |                   |
| Each R Share Class denominated in SEK  |                   |
| Each R (PF) Share Class denominated in SEK                                       |                   |
| Each M Share Class denominated in SEK  | SEK 4 500 000     |
|  | SEK 4,500,000     |
| Each M (PF) Share Class denominated in SEK                                       | SEK 4,500,000     |
| Each F Share Class denominated in SEK  | SEK 8,000,000     |
| Each F (PF) Share Class denominated in SEK                                       | 051/ 050 000 000  |
| Each U Share Class denominated in SEK  | SEK 650,000,000   |
| Each X Share Class denominated in SEK  | SEK 6,500         |
| Each X (PF) Share Class denominated in SEK                                       |                   |
| Each Y Share Class denominated in SEK  | SEK 6,500,000,000 |
| Each D Share Class denominated in SEK  | SEK 7,500,000     |
| Each BW Premier Share Class denominated in SEK                                   | SEK 97,500,000    |
| Each Premier Share Class denominated in SEK                                      |                   |
| Each Premier (PF) Share Class denominated in SEK                                 |                   |
| Each S Share Class denominated in SEK  | SEK 325,000,000   |
| Canadian Dollars (CAD) Share Class Minimum Inves                                 | stments           |
| Each A Share Class denominated in CAD  | CAD 1,000         |
| Each A (PF) Share Class denominated in CAD                                       |                   |
| Each B Share Class denominated in CAD  |                   |
| Each C Share Class denominated in CAD  |                   |
| Each E Share Class denominated in CAD  |                   |
| Each E (PF) Share Class denominated in CAD                                       |                   |
| Each K Share Class denominated in CAD  |                   |
| Each R Share Class denominated in CAD  |                   |
| Each R (PF) Share Class denominated in CAD                                       | 0.15.500.000      |
| Each M Share Class denominated in CAD  | CAD 500,000       |
| Each M (PF) Share Class denominated in CAD                                       | CAD 500,000       |
| Each F Share Class denominated in CAD  | CAD 1,000,000     |
| Each F (PF) Share Class denominated in CAD                                       |                   |
| Each U Share Class denominated in CAD  | CAD 100,000,000   |
| Each X Share Class denominated in CAD  | CAD 1,000         |
| Each X (PF) Share Class denominated in CAD                                       |                   |
| Each Y Share Class denominated in CAD  | CAD 1,000,000,000 |
| Each D Share Class denominated in CAD  | CAD 750,000       |
| Each BW Premier Share Class denominated in CAD                                   | CAD 15,000,000    |
| Each Premier Share Class denominated in CAD                                      |                   |
| Each Premier (PF) Share Class denominated in CAD                                 |                   |
| Each S Share Class denominated in CAD  | CAD 50,000,000    |

| Share Class   | Minimum Initial   |
|---|-------------------|
| Chinese Renminbi (CNH) Share Class Minimum Inve   | Investment*       |
| Each A Share Class denominated in CNH Each A (PF) Share Class denominated in CNH Each B Share Class denominated in CNH Each C Share Class denominated in CNH Each E Share Class denominated in CNH Each E (PF) Share Class denominated in CNH Each K Share Class denominated in CNH Each R Share Class denominated in CNH Each R (PF) Share Class denominated in CNH Each R (PF) Share Class denominated in CNH Each T Share Class denominated in CNH | CNH 6,000         |
| Each M Share Class denominated in CNH   | CNH 3,500,000     |
| Each M (PF) Share Class denominated in CNH  | CNH 3,500,000     |
| Each F Share Class denominated in CNH Each F (PF) Share Class denominated in CNH  | CNH 6,000,000     |
| Each U Share Class denominated in CNH   | CNH 600,000,000   |
| Each X Share Class denominated in CNH Each X (PF) Share Class denominated in CNH  | CNH 6,000         |
| Each Y Share Class denominated in CNH   | CNH 6,000,000,000 |
| Each D Share Class denominated in CNH   | CNH 5,000,000     |
| Each BW Premier Share Class denominated in CNH<br>Each Premier Share Class denominated in CNH<br>Each Premier (PF) Share Class denominated in CNH   | CNH 90,000,000    |
| Each S Share Class denominated in CNH   | CNH 300,000,000   |

| Share Class                                      | Minimum Initial    |
|--|--------------------|
| Ollare Olass                                     | Investment*        |
| Czech Koruna (CZK) Share Class Minimum Investme  |                    |
| Each A Share Class denominated in CZK            | CZK 30,000         |
| Each A (PF) Share Class denominated in CZK       | 02K 30,000         |
| Each B Share Class denominated in CZK            |                    |
| Each C Share Class denominated in CZK            |                    |
| Each E Share Class denominated in CZK            |                    |
| Each E (PF) Share Class denominated in CZK       |                    |
| Each R Share Class denominated in CZK            |                    |
| Each R (PF) Share Class denominated in CZK       |                    |
| Each T Share Class denominated in CZK            |                    |
| Each J Share Class denominated in CZK            | CZK 1,500,000,000  |
| Each M Share Class denominated in CZK            | CZK 15,000,000     |
| Each M (PF) Share Class denominated in CZK       | 02.1 10,000,000    |
| Each F Share Class denominated in CZK            | CZK 30,000,000     |
| Each F (PF) Share Class denominated in CZK       | 02.1 00,000,000    |
| Each U Share Class denominated in CZK            | CZK 3,000,000,000  |
| Each X Share Class denominated in CZK            | CZK 30,000         |
| Each X (PF) Share Class denominated in CZK       | 321(30,000         |
| Each Y Share Class denominated in CZK            | CZK 30,000,000,000 |
| Each D Share Class denominated in CZK            | CZK 20,000,000     |
| Each BW Premier Share Class denominated in CZK   | CZK 400,000,000    |
| Each Premier Share Class denominated in CZK      | 021( 400,000,000   |
| Each Premier (PF) Share Class denominated in CZK |                    |
| Each S Share Class denominated in CZK            | CZK 1,500,000,000  |
| Hong Kong Dollars (HKD) Share Class Minimum Inv  |                    |
| Each A Share Class denominated in HKD            | HKD 8,000          |
| Each A (PF) Share Class denominated in HKD       | 1 IND 0,000        |
| Each B Share Class denominated in HKD            |                    |
| Each C Share Class denominated in HKD            |                    |
| Each E Share Class denominated in HKD            |                    |
| Each E (PF) Share Class denominated in HKD       |                    |
| Each K Share Class denominated in HKD            |                    |
| Each R Share Class denominated in HKD            |                    |
| Each R (PF) Share Class denominated in HKD       |                    |
| Each T Share Class denominated in HKD            |                    |
| Each M Share Class denominated in HKD            | HKD 4,000,000      |
| Each M (PF) Share Class denominated in HKD       | HKD 4,000,000      |
| Each F Share Class denominated in HKD            | HKD 7,500,000      |
| Each F (PF) Share Class denominated in HKD       | , ,                |
| Each U Share Class denominated in HKD            | HKD 800,000,000    |
| Each X Share Class denominated in HKD            | HKD 8,000          |
| Each X (PF) Share Class denominated in HKD       | , ·                |
| Each Y Share Class denominated in HKD            | HKD 8,000,000,000  |
| Each D Share Class denominated in HKD            | HKD 5,500,000      |
| Each BW Premier Share Class denominated in HKD   | HKD 120,000,000    |
| Each Premier Share Class denominated in HKD      | 1.1.2 1.20,000,000 |
| Each Premier (PF) Share Class denominated in HKD |                    |
| Each S Share Class denominated in HKD            | HKD 400,000,000    |
|  | , ,                |

| Share Class   | Minimum Initial                       |
|---|---------------------------------------|
| Onare orass   | Investment*                           |
| Hungarian Forint (HUF) Share Class Minimum Inves  |                                       |
| Each A Share Class denominated in HUF   | HUF 375,000                           |
| Each A (PF) Share Class denominated in HUF  | 1101 070,000                          |
| Each B Share Class denominated in HUF   |                                       |
| Each C Share Class denominated in HUF   |                                       |
| Each E Share Class denominated in HUF   |                                       |
| Each E (PF) Share Class denominated in HUF  |                                       |
| Each R Share Class denominated in HUF   |                                       |
| Each R (PF) Share Class denominated in HUF  |                                       |
| Each T Share Class denominated in HUF   |                                       |
| Each J Share Class denominated in HUF   | HUF 18,750,000,000                    |
| Each M Share Class denominated in HUF   | HUF 187,500,000                       |
| Each M (PF) Share Class denominated in HUF  |                                       |
| Each F Share Class denominated in HUF   | HUF 375,000,000                       |
| Each F (PF) Share Class denominated in HUF  |                                       |
| Each U Share Class denominated in HUF   | HUF 37,500,000,000                    |
| Each X Share Class denominated in HUF   | HUF 375,000                           |
| Each X (PF) Share Class denominated in HUF  | ·                                     |
| Each Y Share Class denominated in HUF   | HUF 375,000,000,000                   |
| Each D Share Class denominated in HUF   | HUF 300,000,000                       |
| Each BW Premier Share Class denominated in HUF  | HUF 6,000,000,000                     |
| Each Premier Share Class denominated in HUF   | , , ,                                 |
| Each Premier (PF) Share Class denominated in HUF  |                                       |
| Each S Share Class denominated in HUF   | HUF 18,750,000,000                    |
| New Zealand Dollars (NZD) Share Class Minimum In  | vestments                             |
| Each A Share Class denominated in NZD   | NZD 1,000                             |
| Each A (PF) Share Class denominated in NZD  |                                       |
| Each B Share Class denominated in NZD   |                                       |
| Each C Share Class denominated in NZD   |                                       |
| Each E Share Class denominated in NZD   |                                       |
| Each E (PF) Share Class denominated in NZD  |                                       |
| Each K Share Class denominated in NZD   |                                       |
| Each R Share Class denominated in NZD   |                                       |
| Each R (PF) Share Class denominated in NZD  |                                       |
| Each T Share Class denominated in NZD   | N7D 500 000                           |
| Each M Share Class denominated in NZD   | NZD 500,000                           |
| Each M (PF) Share Class denominated in NZD  | NZD 500,000                           |
| Each F Share Class denominated in NZD   | NZD 1,000,000                         |
| Each F (PF) Share Class denominated in NZD  | NITE (00 000 000                      |
| Each U Share Class denominated in NZD   | NZD 100,000,000                       |
| Each X Share Class denominated in NZD   | NZD 1,000                             |
| Each X (PF) Share Class denominated in NZD  | N7D 4 000 000 000                     |
| Each Y Share Class denominated in NZD   | NZD 1,000,000,000                     |
| TELLIDON OLICIO OLICIO ILICIO | NZD 750,000                           |
| Each D Share Class denominated in NZD   |                                       |
| Each BW Premier Share Class denominated in NZD  | NZD 15,000,000                        |
| Each BW Premier Share Class denominated in NZD Each Premier Share Class denominated in NZD  |                                       |
| Each BW Premier Share Class denominated in NZD  | · · · · · · · · · · · · · · · · · · · |

| Share Class                                       | Minimum Initial Investment* |
|---|-----------------------------|
| Polish Zloty (PLN) Share Class Minimum Investment |                             |
| Each A Share Class denominated in PLN             | PLN 3,000                   |
| Each A (PF) Share Class denominated in PLN        | 1 214 0,000                 |
| Each B Share Class denominated in PLN             |                             |
| Each C Share Class denominated in PLN             |                             |
| Each E Share Class denominated in PLN             |                             |
| Each E (PF) Share Class denominated in PLN        |                             |
| Each K Share Class denominated in PLN             |                             |
| Each R Share Class denominated in PLN             |                             |
| Each R (PF) Share Class denominated in PLN        |                             |
| Each M Share Class denominated in PLN             | PLN 2,000,000               |
| Each M (PF) Share Class denominated in PLN        | PLN 2,000,000               |
| Each F Share Class denominated in PLN             | PLN 3,000,000               |
| Each F (PF) Share Class denominated in PLN        |                             |
| Each U Share Class denominated in PLN             | PLN 300,000,000             |
| Each X Share Class denominated in PLN             | PLN 3,000                   |
| Each X (PF) Share Class denominated in PLN        |                             |
| Each Y Share Class denominated in PLN             | PLN 3,000,000,000           |
| Each D Share Class denominated in PLN             | PLN 2,500,000               |
| Each BW Premier Share Class denominated in PLN    | PLN 45,000,000              |
| Each Premier Share Class denominated in PLN       |                             |
| Each Premier (PF) Share Class denominated in PLN  |                             |
| Each S Share Class denominated in PLN             | PLN 150,000,000             |
| Brazilian Real (BRL) Share Class Minimum Investme | ents                        |
| Each Premier Share Class denominated in BRL       | US\$15,000,000              |
| Each S Share Class denominated in BRL             | US\$50,000,000              |
| South African Rand (ZAR) Share Class Minimum Inv  | estments                    |
| Each A Share Class denominated in ZAR             | ZAR 15,000                  |
| Each T Share Class denominated in ZAR             |                             |
| Each D Share Class denominated in ZAR             | ZAR 20,000,000              |
| Each S Share Class denominated in ZAR             | ZAR 750,000,000             |
| Each BW Premier Share Class denominated in ZAR    | ZAR 200,000,000             |
| Each Premier Share Class denominated in ZAR       |                             |

<sup>\*</sup>For each class, the minimum may be satisfied by an equivalent amount in another authorised currency.

The Directors have authorised the Manager and Distributors to accept, in their discretion, (i) subscriptions for Shares of any Share Class in currencies other than the currency in which such Share Class is denominated and (ii) subscriptions in amounts less than the minimum for initial investments for the relevant Share Class of each Fund.

If a subscription is accepted in a currency other than the currency in which the relevant Share Class is denominated, then the relevant investor may be required to bear any costs associated with converting the subscription currency into the currency of the Share Class or the Base Currency of the Fund, as well as any costs associated with converting the currency of the Share Class or the Base Currency of the Fund into the subscription currency prior to paying redemption proceeds. The Directors reserve the right to vary in the future the minimums for initial investments. There are no investment minimums for the BW LM Share Classes, LM Share Classes or the Grandfathered Share Classes.

The Company may issue fractional Shares rounded to the nearest one thousandth of a Share. Fractional Shares shall not carry any voting rights.

### **SCHEDULE X**

### SUSTAINABILITY INFORMATION FOR FUNDS REGISTERED FOR PUBLIC OFFERING IN SWEDEN

Franklin MV Funds<sup>1</sup>: sustainability aspects are not taken into account in the management of the Funds.

|  | FTGF<br>ClearBridge<br>US<br>Aggressive<br>Growth Fund | FTGF<br>ClearBridge<br>US<br>Appreciation<br>Fund | FTGF<br>ClearBridge US<br>Equity<br>Sustainability<br>Leaders Fund | FTGF<br>ClearBridge<br>US Large<br>Cap Growth<br>Fund | Franklin<br>Templeton<br>ClearBridge<br>Infrastructure<br>Funds <sup>ii</sup> | Franklin<br>Templeton<br>Martin Currie<br>Funds <sup>iii</sup> | Franklin<br>Templeton<br>Royce<br>Funds <sup>iv</sup> | Franklin<br>Templeton<br>Western Asset<br>Funds <sup>v</sup>   | FTGF<br>Brandywine<br>Global Credit<br>Opportunities<br>Fund | Legg Mason<br>Brandywine<br>Global<br>Sovereign<br>Credit Fund | FTGF<br>Brandywine<br>Global High<br>Yield Fund | Legg Mason<br>Brandywine<br>Global – US High<br>Yield Fund |
|--|--|---|--|---|---|--|---|--|--|--|---|--|
| Sustainability aspects are taken into account in the management of the Fund. | ~  | ~   | ~  | ~   | ~   | ~  | ~   | ~  | ~  | ~  | ~   | <b>~</b>   |
| Investment Manager's comments:   |  |   |  |   |   |  |   | As a long-term fundamental value manager, the Investment Manager incorporates non-financial as well as financial factors into its investment analysis. These include material environmental, social and governance (ESG) factors that can affect the risk and return profile of the Franklin Templeton |  |  |   |  |

|   | FTGF<br>ClearBridge<br>US<br>Aggressive<br>Growth Fund | FTGF<br>ClearBridge<br>US<br>Appreciation<br>Fund | FTGF ClearBridge US Equity Sustainability Leaders Fund | FTGF<br>ClearBridge<br>US Large<br>Cap Growth<br>Fund | Franklin<br>Templeton<br>ClearBridge<br>Infrastructure<br>Funds <sup>ii</sup> | Franklin<br>Templeton<br>Martin Currie<br>Funds <sup>iii</sup> | Franklin<br>Templeton<br>Royce<br>Funds <sup>iv</sup> | Franklin Templeton Western Asset Funds' Western Asset Funds' investments. | FTGF<br>Brandywine<br>Global Credit<br>Opportunities<br>Fund | Legg Mason<br>Brandywine<br>Global<br>Sovereign<br>Credit Fund | FTGF<br>Brandywine<br>Global High<br>Yield Fund | Legg Mason<br>Brandywine<br>Global – US High<br>Yield Fund |
|---|--|---|--|---|---|--|---|---|--|--|---|--|
| Sustainability aspects are taken into account in the management of the Fund:  |  |   |  |   |   |  |   |   |  |  |   |  |
| <ul> <li>Environmental aspects<br/>(e.g. the companies'<br/>environmental and<br/>climate impact).</li> </ul>   | ~  | ~   | ~  | ~   | ~   | ~  | ~   | ~   | ~  | ~  | ~   | ~  |
| ✓ Social aspects (e.g.<br>human rights, employee<br>rights and equal<br>opportunity).   | ~  | ~   | ~  | ~   | ~   | ~  | ~   | ~   | ~  | ~  | ~   | ~  |
| Corporate governance aspects (e.g. shareholders' rights, issues relating to remuneration for senior executives, and anticorruption work).   | ~  | ~   | ~  | ~   | ~   | ~  | ~   | ~   | ~  | ~  | ~   | ~  |
| Methods used for the  |  |   |  |   |   |  |   |   |  |  |   |  |
| sustainability work:  ✓ Positive screening  | ~  | ~   | <b>~</b>   | ~   | ~   | ~  |   | ~   |  |  |   |  |
| <ul> <li>✓ Sustainability         <ul> <li>aspects are critical in                 the Investment                 Manager's choice of                 companies.</li> </ul> </li> <li>The Fund has specific         <ul> <li>and explicit criteria for</li> </ul> </li> </ul> | ~  | *   | •  | ~   |   | *  |   |   |  |  |   |  |

| positive selection of companies, based on environmental, social and business ethics issues. An analysis of the companies' sustainability work is critical to the selection of the companies in the Fund.  | FTGF ClearBridge US Aggressive Growth Fund | FTGF ClearBridge US Appreciation Fund | FTGF ClearBridge US Equity Sustainability Leaders Fund | FTGF ClearBridge US Large Cap Growth Fund | Franklin Templeton ClearBridge Infrastructure Funds <sup>ii</sup> | Franklin Templeton Martin Currie Funds <sup>11</sup> | Franklin<br>Templeton<br>Royce<br>Funds <sup>iv</sup> | Franklin Templeton Western Asset Funds <sup>v</sup> | FTGF Brandywine Global Credit Opportunities Fund | Legg Mason Brandywine Global Sovereign Credit Fund | FTGF<br>Brandywine<br>Global High<br>Yield Fund | Legg Mason<br>Brandywine<br>Global – US High<br>Yield Fund |
|---|--|---------------------------------------|--|---|---|--|---|---|--|--|---|--|
| ✓The Investment Manager takes sustainability issues into account.  Sustainability issues are taken into account in the context of corporate economic analyses and investment decisions and play a part, but not necessarily a crucial one, in determining which companies are selected for inclusion in the Fund. | ~  | ~                                     |  | ~   |   | ~  |   |   |  | *  | *   | *  |

|                      | FTGF<br>ClearBridge<br>US | FTGF<br>ClearBridge<br>US | FTGF<br>ClearBridge US<br>Equity | FTGF<br>ClearBridge<br>US Large | Franklin<br>Templeton<br>ClearBridge | Franklin<br>Templeton<br>Martin Currie | Franklin<br>Templeton<br>Royce | Franklin<br>Templeton<br>Western Asset | FTGF<br>Brandywine<br>Global Credit | Legg Mason<br>Brandywine<br>Global | FTGF<br>Brandywine<br>Global High | Legg Mason<br>Brandywine<br>Global – US Hig |
|----------------------|---------------------------|---------------------------|----------------------------------|---------------------------------|--------------------------------------|--|--------------------------------|--|-------------------------------------|------------------------------------|-----------------------------------|---|
|                      | Aggressive                | Appreciation              | Sustainability                   | Cap Growth                      | Infrastructure                       | Fundsiii                               | Fundsiv                        | Funds <sup>v</sup>                     | Opportunities                       | Sovereign                          | Yield Fund                        | Yield Fund                                  |
|                      | Growth Fund               | Fund                      | Leaders Fund                     | Fund                            | Funds <sup>ii</sup>                  |  |                                |  | Fund                                | Credit Fund                        |                                   |   |
| Investment Manager's |                           |                           |                                  |                                 |                                      | Sustainability                         |                                | The Investment                         |                                     |                                    |                                   |   |
| comments:            |                           |                           |                                  |                                 |                                      | and ESG                                |                                | Manager's                              |                                     |                                    |                                   |   |
|                      |                           |                           |                                  |                                 |                                      | related work                           |                                | research                               |                                     |                                    |                                   |   |
|                      |                           |                           |                                  |                                 |                                      | is fully                               |                                | analysts assess                        |                                     |                                    |                                   |   |
|                      |                           |                           |                                  |                                 |                                      | integrated                             |                                | ESG factors at                         |                                     |                                    |                                   |   |
|                      |                           |                           |                                  |                                 |                                      | into the                               |                                | the sector and                         |                                     |                                    |                                   |   |
|                      |                           |                           |                                  |                                 |                                      | investment                             |                                | issuer level,                          |                                     |                                    |                                   |   |
|                      |                           |                           |                                  |                                 |                                      | process and                            |                                | focusing on                            |                                     |                                    |                                   |   |
|                      |                           |                           |                                  |                                 |                                      | the                                    |                                | those that can                         |                                     |                                    |                                   |   |
|                      |                           |                           |                                  |                                 |                                      | Investment                             |                                | potentially                            |                                     |                                    |                                   |   |
|                      |                           |                           |                                  |                                 |                                      | Manager                                |                                | affect                                 |                                     |                                    |                                   |   |
|                      |                           |                           |                                  |                                 |                                      | considers                              |                                | creditworthiness                       |                                     |                                    |                                   |   |
|                      |                           |                           |                                  |                                 |                                      | material and                           |                                | of an issuer.                          |                                     |                                    |                                   |   |
|                      |                           |                           |                                  |                                 |                                      | relevant                               |                                | The Investment                         |                                     |                                    |                                   |   |
|                      |                           |                           |                                  |                                 |                                      | sustainability                         |                                | Manager then                           |                                     |                                    |                                   |   |
|                      |                           |                           |                                  |                                 |                                      | and ESG                                |                                | evaluates                              |                                     |                                    |                                   |   |
|                      |                           |                           |                                  |                                 |                                      | factors when                           |                                | whether the                            |                                     |                                    |                                   |   |
|                      |                           |                           |                                  |                                 |                                      | analysing the                          |                                | market is                              |                                     |                                    |                                   |   |
|                      |                           |                           |                                  |                                 |                                      | investment                             |                                | appropriately                          |                                     |                                    |                                   |   |
|                      |                           |                           |                                  |                                 |                                      | case for a                             |                                | pricing the                            |                                     |                                    |                                   |   |
|                      |                           |                           |                                  |                                 |                                      | company.                               |                                | issuer's                               |                                     |                                    |                                   |   |
|                      |                           |                           |                                  |                                 |                                      |  |                                | performance                            |                                     |                                    |                                   |   |
|                      |                           |                           |                                  |                                 |                                      |  |                                | based on those                         |                                     |                                    |                                   |   |
|                      |                           |                           |                                  |                                 |                                      |  |                                | ESG factors. As a                      |                                     |                                    |                                   |   |
|                      |                           |                           |                                  |                                 |                                      |  |                                | long-term,                             |                                     |                                    |                                   |   |
|                      |                           |                           |                                  |                                 |                                      |  |                                | value-oriented                         |                                     |                                    |                                   |   |
|                      |                           |                           |                                  |                                 |                                      |  |                                | investor, the                          |                                     |                                    |                                   |   |
|                      |                           |                           |                                  |                                 |                                      |  |                                | Investment                             |                                     |                                    |                                   |   |
|                      |                           |                           |                                  |                                 |                                      |  |                                | Manager                                |                                     |                                    |                                   |   |
|                      |                           |                           |                                  |                                 |                                      |  |                                | requires wider                         |                                     |                                    |                                   |   |
|                      |                           |                           |                                  |                                 |                                      |  |                                | spreads from                           |                                     |                                    |                                   |   |
|                      |                           |                           |                                  |                                 |                                      |  |                                | issuers that lag                       |                                     |                                    |                                   |   |
|                      |                           |                           |                                  |                                 |                                      |  |                                | their peers ESG                        |                                     |                                    |                                   |   |

|  | FTGF ClearBridge US Aggressive Growth Fund | FTGF ClearBridge US Appreciation Fund | FTGF ClearBridge US Equity Sustainability Leaders Fund | FTGF ClearBridge US Large Cap Growth Fund | Franklin Templeton ClearBridge Infrastructure Funds <sup>ii</sup> | Franklin Templeton Martin Currie Funds <sup>III</sup> | Franklin<br>Templeton<br>Royce<br>Funds <sup>iv</sup> | practices. Conversely, the Investment Manager may consider favourably issuers whose ESG profiles, it believes, will improve, but whose spreads overcompensate for historical | FTGF Brandywine Global Credit Opportunities Fund | Legg Mason Brandywine Global Sovereign Credit Fund | FTGF Brandywine Global High Yield Fund | Legg Mason<br>Brandywine<br>Global – US High<br>Yield Fund |
|--|--|---------------------------------------|--|---|---|---|---|--|--|--|--|--|
| M Nogotive covering  | ~  | ~                                     | ~  | ~   | ~   | <b>~</b>  | ~   | deficiencies.  | ~  | ~  | ~                                      | ~  |
| ✓ Negative screening The Fund does not invest in companies that are involved in the following products and services.                                   | ~  | ~                                     | ~  | ~   | ~   | *   | ~   | ~  | v  | v  | v                                      |  |
| A maximum of 5% of the turnover in the company in which the investment is made may entail operations attributable to the specified product or service. | ~  | ~                                     | ~  | ~   | ~   | ~   |   | ~  |  |  |  |  |

|                           | FTGF        | FTGF         | FTGF           | FTGF        | Franklin            | Franklin             | Franklin  | Franklin           | FTGF          | Legg Mason  | FTGF        | Legg Mason       |
|---------------------------|-------------|--------------|----------------|-------------|---------------------|----------------------|-----------|--------------------|---------------|-------------|-------------|------------------|
|                           | ClearBridge | ClearBridge  | ClearBridge US | ClearBridge | Templeton           | Templeton            | Templeton | Templeton          | Brandywine    | Brandywine  | Brandywine  | Brandywine       |
|                           | US          | US           | Equity         | US Large    | ClearBridge         | Martin Currie        | Royce     | Western Asset      | Global Credit | Global      | Global High | Global – US High |
|                           | Aggressive  | Appreciation | Sustainability | Cap Growth  | Infrastructure      | Funds <sup>iii</sup> | Fundsiv   | Funds <sup>v</sup> | Opportunities | Sovereign   | Yield Fund  | Yield Fund       |
|                           | Growth Fund | Fund         | Leaders Fund   | Fund        | Funds <sup>ii</sup> |                      |           |                    | Fund          | Credit Fund |             |                  |
| Product and services:     |             |              |                |             |                     |                      |           |                    |               |             |             |                  |
| ✓ Cluster bombs,          | ~           | ~            | ~              | ~           | ~                   | ~                    | ~         |                    | ~             | ~           | ~           | ~                |
| landmines                 |             |              |                |             |                     |                      |           |                    |               |             |             |                  |
| ✓ Chemical and            | ~           | ~            | ~              | ~           | ~                   |                      | ~         |                    | ~             | ~           | ~           | ~                |
| biological weapons        |             |              |                |             |                     |                      |           |                    |               |             |             |                  |
| ✓ Nuclear weapons         | ~           | <b>~</b>     | ~              | ~           | ~                   |                      | <b>~</b>  |                    | ~             | ~           | ~           | ~                |
| ✓ Weapons and/or          | ~           |              | ~              | ~           | ~                   |                      |           |                    |               |             |             |                  |
| munitions                 |             |              |                |             |                     |                      |           |                    |               |             |             |                  |
| ✓ Alcohol                 |             |              |                |             | ~                   |                      |           |                    |               |             |             |                  |
| ✓ Tobacco                 | ~           | <b>~</b>     | ~              | <b>~</b>    | ~                   |                      |           |                    |               |             |             |                  |
| ✓ Commercial              | ~           | ~            | ~              |             | ~                   |                      |           |                    |               |             |             |                  |
| gambling operations       |             |              |                |             |                     |                      |           |                    |               |             |             |                  |
| ✓ Pornography             | ~           | <b>~</b>     | ~              | ~           | ~                   |                      |           |                    |               |             |             |                  |
| ✓ Genetically modified    |             |              |                |             | ~                   |                      |           |                    |               |             |             |                  |
| organisms (GMO)           |             |              |                |             |                     |                      |           |                    |               |             |             |                  |
| ✓ Fossil fuels (oil, gas, |             |              | ~              |             |                     |                      |           |                    |               |             |             |                  |
| coal)                     |             |              |                |             |                     |                      |           |                    |               |             |             |                  |
|                           |             |              |                |             |                     |                      |           |                    |               |             |             |                  |
| ✓ Other method used for   |             |              |                |             |                     |                      |           |                    |               |             |             |                  |
| the sustainability work:  |             |              |                |             |                     |                      |           |                    |               |             |             |                  |
| ESG Integration           |             |              |                |             |                     |                      |           |                    |               |             |             |                  |
| ✓The Investment           |             |              |                |             |                     |                      | ~         |                    |               |             |             |                  |
| Manager takes material    |             |              |                |             |                     |                      |           |                    |               |             |             |                  |
| and relevant              |             |              |                |             |                     |                      |           |                    |               |             |             |                  |
| sustainability issues     |             |              |                |             |                     |                      |           |                    |               |             |             |                  |
| into account as part of   |             |              |                |             |                     |                      |           |                    |               |             |             |                  |
| the investment process.   |             |              |                |             |                     |                      |           |                    |               |             |             |                  |
| <b>The Leading</b>        |             |              |                |             |                     |                      |           |                    |               |             |             |                  |
| The Investment            |             |              |                |             |                     |                      |           |                    |               |             |             |                  |
| Manager systematically    |             |              |                |             |                     |                      |           |                    |               |             |             |                  |
| considers all ESG         |             |              |                |             |                     |                      |           |                    |               |             |             |                  |
| factors that they         |             |              |                |             |                     |                      |           |                    |               |             |             |                  |
| believe could have a      |             |              |                |             |                     |                      |           |                    |               |             |             |                  |

|   | FTGF<br>ClearBridge<br>US<br>Aggressive<br>Growth Fund | FTGF<br>ClearBridge<br>US<br>Appreciation<br>Fund | FTGF<br>ClearBridge US<br>Equity<br>Sustainability<br>Leaders Fund | FTGF<br>ClearBridge<br>US Large<br>Cap Growth<br>Fund | Franklin<br>Templeton<br>ClearBridge<br>Infrastructure<br>Funds <sup>ii</sup> | Franklin<br>Templeton<br>Martin Currie<br>Funds <sup>iii</sup> | Franklin<br>Templeton<br>Royce<br>Funds <sup>iv</sup> | Franklin<br>Templeton<br>Western Asset<br>Funds <sup>v</sup> | FTGF<br>Brandywine<br>Global Credit<br>Opportunities<br>Fund | Legg Mason<br>Brandywine<br>Global<br>Sovereign<br>Credit Fund | FTGF<br>Brandywine<br>Global High<br>Yield Fund | Legg Mason<br>Brandywine<br>Global – US High<br>Yield Fund |
|---|--|---|--|---|---|--|---|--|--|--|---|--|
| material impact on the ability of a company to generate sustainable returns. Material factors are defined as those that can have a material impact on a company's cash flows, balance sheet, reputation and, ultimately, corporate value. These factors may be environmental, social or governance related. |  |   |  |   |   |  |   |  |  |  |   |  |
| ✓ The Investment  Manager influences  |  |   |  |   |   |  |   |  |  |  |   |  |
| The Investment Manager exercises its investor influence to influence companies on sustainability issues.  | ~  | ~   | ~  | ~   | ~   | ~  | ~   | ~  |  |  |   |  |
| The Investment Manager engages with companies with a view to influencing them to adopt a more sustainable approach:   |  |   |  |   |   |  |   |  |  |  |   |  |
| ✓ In-house investor influence   | ~  | ~   | ~  | ~   | ~   | <b>~</b>   | ~   | ~  |  |  |   |  |

|   | FTGF ClearBridge US Aggressive Growth Fund | FTGF<br>ClearBridge<br>US<br>Appreciation<br>Fund | FTGF ClearBridge US Equity Sustainability Leaders Fund | FTGF ClearBridge US Large Cap Growth Fund | Franklin<br>Templeton<br>ClearBridge<br>Infrastructure<br>Funds <sup>ii</sup>  | Franklin<br>Templeton<br>Martin Currie<br>Funds <sup>iii</sup>  | Franklin<br>Templeton<br>Royce<br>Funds <sup>iv</sup> | Franklin<br>Templeton<br>Western Asset<br>Funds <sup>v</sup>  | FTGF Brandywine Global Credit Opportunities Fund | Legg Mason Brandywine Global Sovereign Credit Fund | FTGF<br>Brandywine<br>Global High<br>Yield Fund | Legg Mason<br>Brandywine<br>Global – US High<br>Yield Fund |
|---|--|---|--|---|--|---|---|---|--|--|---|--|
| ✓ Investor influence in<br>cooperation with other<br>investors    | ~  | ~   | ~  | ~   | ~  | ~   | ~   |   |  |  |   |  |
| ✓ Investor influence<br>through external<br>suppliers/consultants |  |   |  |   | ~  |   |   |   |  |  |   |  |
| ✓ Voting at General<br>Meetings                                   | ~  | ~   | ~  | ~   | ~  | ~   | ~   |   |  |  |   |  |
| ✓ Other forms of investor influence                               |  |   |  |   | ~  |   |   |   |  |  |   |  |
| Investment Manager's comments:                                    |  |   |  |   | The other forms of investor influence include: - attending CSR (corporate social responsibility) working groups, - active collaboration with Sustainalytics (a company that provides ESG and corporate governance research and ratings), and | Engagement and active ownership are key elements of the overall approach with a focus on material issues that may impact the ability of the investee companies to generate long term sustainable results. |   | Engagement serves as a tool for research analysts to evaluate risks, including sustainability factors that are inadequately addressed by existing policies and disclosures of the issuer. The Investment Manager's research analysts also engage to increase awareness of the importance of ESG |  |  |   |  |

| FTGF        | FTGF         | FTGF           | FTGF        | Franklin            | Franklin             | Franklin            | Franklin           | FTGF          | Legg Mason  | FTGF        | Legg Mason       |
|-------------|--------------|----------------|-------------|---------------------|----------------------|---------------------|--------------------|---------------|-------------|-------------|------------------|
| ClearBridge | ClearBridge  | ClearBridge US | ClearBridge | Templeton           | Templeton            | Templeton           | Templeton          | Brandywine    | Brandywine  | Brandywine  | Brandywine       |
| US          | US           | Equity         | US Large    | ClearBridge         | Martin Currie        | Royce               | Western Asset      | Global Credit | Global      | Global High | Global – US High |
| Aggressive  | Appreciation | Sustainability | Cap Growth  | Infrastructure      | Funds <sup>iii</sup> | Funds <sup>iv</sup> | Funds <sup>v</sup> | Opportunities | Sovereign   | Yield Fund  | Yield Fund       |
| Growth Fund | Fund         | Leaders Fund   | Fund        | Funds <sup>ii</sup> |                      |                     |                    | Fund          | Credit Fund |             |                  |
|             |              |                |             | panel               |                      |                     | considerations     |               |             |             |                  |
|             |              |                |             | discussions         |                      |                     | through their      |               |             |             |                  |
|             |              |                |             | and                 |                      |                     | conversations      |               |             |             |                  |
|             |              |                |             | information         |                      |                     | with               |               |             |             |                  |
|             |              |                |             | sharing with        |                      |                     | management,        |               |             |             |                  |
|             |              |                |             | peers in other      |                      |                     | particularly at    |               |             |             |                  |
|             |              |                |             | asset classes.      |                      |                     | privately held     |               |             |             |                  |
|             |              |                |             |                     |                      |                     | issuers. In some   |               |             |             |                  |
|             |              |                |             |                     |                      |                     | cases, analysts    |               |             |             |                  |
|             |              |                |             |                     |                      |                     | engage issuers     |               |             |             |                  |
|             |              |                |             |                     |                      |                     | on materially      |               |             |             |                  |
|             |              |                |             |                     |                      |                     | deficient          |               |             |             |                  |
|             |              |                |             |                     |                      |                     | business           |               |             |             |                  |
|             |              |                |             |                     |                      |                     | practices.         |               |             |             |                  |
|             |              |                |             |                     |                      |                     | p. 400.0001        |               |             |             |                  |

<sup>&</sup>lt;sup>1</sup> Franklin MV Funds include Legg Mason QS Emerging Markets Equity Fund, FTGF Franklin MV Asia Pacific Ex Japan Equity Growth and Income Fund, Franklin MV European Equity Growth and Income Fund and Franklin MV Global Equity Growth and Income Fund.

<sup>&</sup>lt;sup>ii</sup> Franklin Templeton ClearBridge Infrastructure Funds include Legg Mason ClearBridge Emerging Markets Infrastructure Fund and FTGF ClearBridge Infrastructure Value Fund.

Franklin Templeton Martin Currie Funds include FTGF Martin Currie Asia Long-Term Unconstrained Fund, Legg Mason Martin Currie European Absolute Alpha Fund, FTGF Martin Currie European Unconstrained Fund, FTGF Martin Currie Global Emerging Markets Fund, FTGF Martin Currie Global Long-Term Unconstrained Fund, FTGF Martin Currie Asia Pacific Urban Trends Income Fund and Legg Mason Martin Currie Greater China Fund.

iv Franklin Templeton Royce Funds include FTGF Royce US Small Cap Opportunity Fund and FTGF Royce US Smaller Companies Fund.

Y Franklin Templeton Western Asset Funds include FTGF Western Asset Asian Opportunities Fund, Legg Mason Western Asset EM Local Currency Debt Fund, Legg Mason Western Asset Emerging Markets Corporate Bond Fund, Legg Mason Western Asset Emerging Markets Total Return Bond Fund, FTGF Western Asset Euro Core Plus Bond Fund, Legg Mason Western Asset Euro High Yield Fund, FTGF Western Asset Global Core Plus Bond Fund, FTGF Western Asset Global Credit Fund, Franklin Templeton, Legg Mason Western Asset Global Inflation Management Fund, FTGF Western Asset Global Multi Strategy Fund, Legg Mason Western Asset Global Total Return Investment Grade Bond Fund, FTGF Western Asset Macro Opportunities Bond Fund, FTGF Western Asset Multi-Asset Credit Fund, FTGF Western Asset Short Duration Blue Chip Bond Fund, Legg Mason Western Asset Short Duration High Income Bond Fund, FTGF Western Asset Short-Dated High Yield Fund, FTGF Western Asset US Core Plus Bond Fund, FTGF Western Asset US Corporate Bond Fund, FTGF Western Asset US High Yield Fund, FTGF Western Asset US Government Liquidity Fund and FTGF Western Asset US Mortgage-Backed Securities Fund.

vi This maximum of 5% does not apply to cluster munitions as under the applicable cluster munitions policy the Funds are not allowed to invest in cluster munitions.

### Supplemental Prospectus for Franklin Templeton Global Funds plc

### Existing Funds of the Company

The date of this Supplement is 21 February 2024.

This Supplemental Prospectus contains information specific to the Franklin Templeton Global Funds plc (the "Company"). The Company is an umbrella fund with segregated liability between sub-funds, established as an open-ended, variable capital investment company incorporated with limited liability under the laws of Ireland. The Company is authorised by the Central Bank of Ireland as a UCITS under the UCITS Regulations.

This Supplemental Prospectus forms part of and should be read in conjunction with the Base Prospectus of the Company dated 21 February 2023 which immediately precedes this Supplemental Prospectus and is incorporated herein. All capitalised terms used in this Supplemental Prospectus and not otherwise defined herein shall have the meanings set forth in the Base Prospectus.

The Directors of the Company accept responsibility for the information contained in the Base Prospectus and this Supplemental Prospectus. To the best of the knowledge and belief of the Directors (who have taken all reasonable care to ensure that such is the case) such information is in accordance with the facts and does not omit anything likely to affect the import of such information. The Directors accept responsibility accordingly.

### **BASE PROSPECTUS** for the following Funds

| Fixed Income Funds:   | Equity Funds:                                     |  |  |  |  |  |  |  |
|---|---|--|--|--|--|--|--|--|
| FTGF Brandywine Global Credit Opportunities                       | Legg Mason Batterymarch International Large Cap   |  |  |  |  |  |  |  |
| Fund  | Fund*   |  |  |  |  |  |  |  |
| FTGF Brandywine Global Defensive High Yield                       | FTGF Brandywine Global Dynamic US Equity Fund     |  |  |  |  |  |  |  |
| Fund  |   |  |  |  |  |  |  |  |
| FTGF Brandywine Global Enhanced Absolute                          |   |  |  |  |  |  |  |  |
| Return Fund   | Infrastructure Fund*                              |  |  |  |  |  |  |  |
| FTGF Brandywine Global Fixed Income Absolute Return Fund          | Legg Mason ClearBridge Global Equity Fund*        |  |  |  |  |  |  |  |
| FTGF Brandywine Global Fixed Income Fund                          | FTGF ClearBridge Global Growth Fund               |  |  |  |  |  |  |  |
| FTGF Brandywine Global – US Fixed Income Fund                     | Legg Mason ClearBridge Growth Fund*               |  |  |  |  |  |  |  |
| FTGF Brandywine Global High Yield Fund                            | FTGF ClearBridge Infrastructure Value Fund        |  |  |  |  |  |  |  |
| FIGE Blandywine Global Fight field Fund                           | FIGE Clearbridge Illifastructure value Fund       |  |  |  |  |  |  |  |
| FTGF Brandywine Global Opportunistic Fixed                        | FTGF ClearBridge US Aggressive Growth Fund        |  |  |  |  |  |  |  |
| Income Fund   |   |  |  |  |  |  |  |  |
| Legg Mason Brandywine Global Sovereign Credit Fund*               | FTGF ClearBridge US Appreciation Fund             |  |  |  |  |  |  |  |
| FTGF Western Asset Asian Income Fund                              | FTGF ClearBridge US Equity Sustainability Leaders |  |  |  |  |  |  |  |
|   | Fund  |  |  |  |  |  |  |  |
| FTGF Western Asset Asian Opportunities Fund                       | FTGF ClearBridge US Large Cap Growth Fund         |  |  |  |  |  |  |  |
| Legg Mason Western Asset EM Local Currency                        | FTGF ClearBridge Value Fund                       |  |  |  |  |  |  |  |
| Debt Fund*  | Laga Masan Engaging Maylota Calast Equity Fund*   |  |  |  |  |  |  |  |
| Legg Mason Western Asset Emerging Markets                         | Legg Mason Emerging Markets Select Equity Fund*   |  |  |  |  |  |  |  |
| Corporate Bond Fund*  | Logg Mason Japan Equity Fund*                     |  |  |  |  |  |  |  |
| Legg Mason Western Asset Emerging Markets Total Return Bond Fund* | Legg Mason Japan Equity Fund*                     |  |  |  |  |  |  |  |
| FTGF Western Asset Euro Core Plus Bond                            | FTGF Martin Currie Asia Long-Term Unconstrained   |  |  |  |  |  |  |  |
| Fund  | Fund  |  |  |  |  |  |  |  |
| 1 WIIW  | I WIIW  |  |  |  |  |  |  |  |

| Legg Mason Western Asset Euro High Yield Fund*                           | FTGF Martin Currie Asia Pacific Urban Trends Income Fund             |
|--|--|
| FTGF Western Asset Short Duration Blue Chip Bond Fund                    | Legg Mason Martin Currie Asia Pacific Fund*                          |
| FTGF Western Asset Global Core Plus Bond                                 | FTGF Martin Currie European Select Absolute Alpha                    |
| Fund FTGF Western Asset Global Credit Fund                               | Fund FTGF Martin Currie Global Emerging Markets Fund                 |
| FTGF Western Asset Global Figh Yield Fund                                | FTGF Martin Currie Global Long-Term                                  |
|  | Unconstrained Fund   |
| Legg Mason Western Asset Global Inflation Management Fund*               | Legg Mason Martin Currie Global Resources Fund*                      |
| FTGF Western Asset Global Multi Strategy Fund                            | Legg Mason Martin Currie Greater China Fund*                         |
| Legg Mason Western Asset Global Total Return Investment Grade Bond Fund* | Legg Mason QS Emerging Markets Equity Fund*                          |
| FTGF Western Asset Macro Opportunities Bond Fund                         | FTGF Franklin MV Asia Pacific Ex Japan Equity Growth and Income Fund |
| FTGF Western Asset Infrastructure Debt Fund                              | Franklin MV European Equity Growth and Income Fund*                  |
| FTGF Western Asset Short-Dated High Yield Fund                           | Franklin MV Global Equity Growth and Income Fund*                    |
| Legg Mason Western Asset Short Duration<br>High Income Bond Fund*        | FTGF Royce US Small Cap Opportunity Fund                             |
| FTGF Western Asset Structured Opportunities Fund                         | FTGF Royce US Smaller Companies Fund                                 |
| FTGF Western Asset UK Investment Grade Credit Fund                       | Legg Mason US Equity Fund*   |
| Legg Mason Western Asset US Adjustable Rate Fund*                        | FTGF Royce Global Small Cap Premier Fund                             |
| FTGF Western Asset US Core Bond Fund                                     | Legg Mason Martin Currie European Absolute Alpha Fund*               |
| FTGF Western Asset Multi-Asset Credit Fund                               | FTGF Martin Currie Improving Society Fund                            |
| FTGF Brandywine Global Income Optimiser Fund                             | FTGF ClearBridge Global Sustainability Improvers Fund                |
| FTGF Western Asset US Core Plus Bond Fund                                | Equity Income Funds:   |
| FTGF Western Asset US Corporate Bond Fund                                | FTGF ClearBridge Global Infrastructure Income Fund                   |
| FTGF Western Asset US High Yield Fund                                    | FTGF ClearBridge Tactical Dividend Income Fund                       |
| FTGF Western Asset US Mortgage-Backed Securities Fund                    |  |
| Legg Mason Western Asset US Short-Term Government Fund*                  |  |
| FTGF Western Asset China Bond Fund                                       |  |
| FTGF Western Asset Sustainable Global                                    |  |
| Corporate Bond Fund  |  |
| Franklin Responsible Income 2028 Fund                                    |  |
| Franklin Responsible Income 2029 Fund                                    |  |
| Franklin Responsible Series 3 Fund                                       |  |
| FTGF Brandywine Global Multi-Sector Impact                               |  |
| Fund Short-Term Money Market Fund:                                       |  |
| FTGF Western Asset US Government Liquidity                               |  |
| Fund   |  |
|  |  |
|  |  |

<sup>\*</sup> This Fund is closed to new subscriptions (including conversions into the Fund) and is in the process of being terminated.

## The Company also includes the following sub-funds which are offered pursuant to a separate prospectus:

| FTGF Brandywine Global – US High Yield Fund  | FTGF Brandywine Global - EM Macro Bond      |  |  |  |  |  |  |
|--|---|--|--|--|--|--|--|
|  | Fund  |  |  |  |  |  |  |
| Legg Mason Western Asset US Dollar Liquidity | FTGF Multi-Asset Infrastructure Income Fund |  |  |  |  |  |  |
| Fund*  |   |  |  |  |  |  |  |
| Western Asset UCITS SMASh Series Core Plus   | FTGF Martin Currie European Unconstrained   |  |  |  |  |  |  |
| Completion Fund                              | Fund  |  |  |  |  |  |  |

# Fund Supplement for the FTGF Brandywine Global Credit Opportunities Fund

This Supplement is dated 21 February 2023.

This Supplement contains information specific to the FTGF Brandywine Global Credit Opportunities Fund (the "Fund"), a sub-fund of Franklin Templeton Global Funds plc. The Company is an umbrella fund with segregated liability between sub-funds. This Supplement forms part of and should be read in conjunction with the latest Base Prospectus.

### **INVESTMENT OBJECTIVE AND POLICIES:**

Investors should note that an investment in the Fund should not constitute a substantial proportion of an investment portfolio and may not be appropriate for all investors.

The investment objective of the Fund is to maximise total return through a high level of income and capital appreciation.

The Fund seeks to achieve its investment objective primarily by taking a flexible investment approach to debt securities of issuers domiciled in any country, through both long exposure and short exposure (via derivatives). The Fund will invest opportunistically in global credit investments that the Investment Manager finds most attractive and navigate the credit quality spectrum throughout the Business Cycle; navigating the credit quality spectrum entails: shifting focus to issuers of higher or lower credit quality depending on what part of the credit quality spectrum offers the best value in the opinion of the Investment Manager, alternating between different credit instruments, and using hedging techniques to protect returns. The Fund has the flexibility to hedge exposure to certain risks, or increase that exposure if the Investment Manager believes it is warranted, based on its macroeconomic views. In selecting debt securities, the Investment Manager may consider whether the security is denominated in a currency that it expects to appreciate.

The Investment Manager will also seek to achieve the investment objective by allocating the Fund's assets into what the Investment Manager considers the most attractive, risk-adjusted, high real-yielding sectors throughout the Business Cycle, and by using derivatives to mitigate credit, currency and duration risks. The Investment Manager's investment approach combines a top-down analysis of macroeconomic conditions with a bottom-up fundamental analysis to identify what the Investment Manager considers the most attractive valuations during a Business Cycle. By using a value-oriented, global investing approach, the Investment Manager seeks to maximise the Fund's total return through country, currency, sector, quality and security selection. The Investment Manager's approach may result in the Fund being highly concentrated in securities issued in one or more countries, sectors or asset classes. Such asset classes may include, but are not limited to, mortgage-backed securities. The Fund will invest a maximum of 25% of its Net Asset Value in mortgage-backed securities within a single non-US country. The Fund will also invest, in aggregate, a maximum of 40% of its Net Asset Value in mortgage-backed securities of non-US countries. The Fund will invest a maximum of 10% of its Net Asset Value in collateralised debt obligations and collateralised loan obligations. The Investment Manager's investment approach incorporates analysis of material environmental, social and governance (ESG) issues that may impact an investment's performance. When assessing a government issuer, the Investment Manager will particularly consider governance issues such as the rule of law, level of corruption, business freedom and protection of property rights in that country, and poor standards regarding any of these factors can reduce the attractiveness of the issuer. Regarding corporate issuers, the Investment Manager evaluates governance structures and positions on environmental and social issues. The Investment Manager uses this evaluation to identify legal, regulatory, product and reputational risk. The Investment Manager's ESG assessment of an issuer is an important but not necessarily determining factor in the overall investment assessment. Thus, the Fund may invest in an issuer despite a relatively weak ESG assessment or conversely may not invest in or hold an issuer despite a strong ESG assessment.

The types of debt securities in which the Fund may invest include: agency and non-agency mortgage-backed securities that are structured as debt securities; asset-backed securities; corporate debt securities, including freely transferable promissory notes; convertible and non-convertible bonds; commercial paper, certificates of deposits, and bankers acceptances issued by industrial, utility, finance, commercial banking

or bank holding company organisations; debt securities issued or guaranteed by national governments, their agencies, instrumentalities and political sub-divisions; debt securities of supranational organisations such as freely transferable promissory notes, bonds and debentures; structured notes that are transferable securities whose underlying exposure may be to fixed income securities; securitised participations in loans that are transferable securities; Eurodollar bonds and Yankee dollar instruments (including senior and subordinated notes); and Rule 144A securities. These debt securities may contain any type of interest rate payment or reset terms, including fixed rate, adjustable rate, zero coupon, contingent, deferred, payment-in-kind and those with auction rate features. The structured notes in which the Fund will invest may contain embedded derivatives, and the Fund may be leveraged as a result, subject to the overall leverage limits set forth below.

The Fund may hold debt securities of any credit quality, whether rated or unrated. The Fund is expected to hold, on average over the long term, at least 50% of its Net Asset Value, in debt securities rated below Investment Grade or, if unrated, determined by the Investment Manager to be of comparable quality; however, this allocation may range from 0 to 100% of the Net Asset Value.

The Fund may invest up to 100% of its Net Asset Value in securities issued in Emerging Market Countries. The Fund may invest up to 20% of its Net Asset Value in securities issued by Russian Issuers.

The Investment Manager may take full advantage of the entire range of maturities and durations when purchasing debt securities for the Fund, and may adjust the average duration of the Fund's portfolio investments from time to time, depending on its assessment of the relative yields of securities of different maturities and durations and their expectations of future changes in interest rates.

The Fund may invest extensively in certain types of derivatives whether for investment purposes or the purposes of efficient portfolio management, as described in the "Investment Techniques and Instruments and Financial Derivative Instruments" section of the Base Prospectus, including options, futures and options on futures, forward currency exchange contracts and warrants. The Fund may also use swaps, including interest rate, total return and inflation swaps. To the extent that the Fund uses derivatives, and subject to the limit set out here, it will do so to gain exposure to any or all of the following: debt securities, interest rates, currencies, indices (including fixed income, equity and commodity indices) which meet the eligibility requirements of the Central Bank, and equities, including taking short positions or taking long positions where direct purchase would not be possible or would be less efficient. The Fund will not directly short securities but instead will hold any short positions through derivatives of the types described above. The Fund is not required to hold any particular percentage of its Net Asset Value in long positions or short positions, which allows the Investment Manager the flexibility to take long or short positions opportunistically depending on its current views of the relevant market.

The market risk of the Fund will be measured using the value-at-risk ("VaR") methodology. The absolute VaR of the Fund will not exceed 20% of the Fund's Net Asset Value. Investors should note that VaR is a risk measurement tool that makes certain assumptions, which could prove wrong, and has inherent limitations. Funds using VaR may still have substantial losses.

The Fund's leverage, as calculated using the sum of the notionals of the derivatives held by the Fund, will be less than 700% of the Fund's Net Asset Value. The Fund has a high leverage limit. If the Fund uses a high amount of leverage, it may have greater losses than would have occurred absent the high leverage. For a fuller description of the risks involved, please see the section entitled "Risk Factors" in the Base Prospectus.

The Fund may not invest more than 10% of its Net Asset Value in units or shares of other collective investment schemes within the meaning of Regulation 68(1)(e) of the UCITS Regulations.

The Fund may purchase unsecuritised participations in or assignments of floating rate mortgages or other commercial loans that are liquid and will provide for interest rate adjustments at least every 397 days and which may be secured by real estate or other assets. These participations may be interests in, or assignments of, the loan and may be acquired from banks or brokers that have made or the loan or members of the lending syndicate. Such participations, combined with any other investments that are subject to Clause 2.1 in Schedule II of the Base Prospectus, will not exceed 10% of the Net Asset Value of the Fund in the aggregate.

The Fund may invest in aggregate up to 20% of its Net Asset Value in preferred shares and common equities, including warrants, REITS and MLPs. Investments in derivatives on equities shall not count towards this 20% limit.

The Investment Manager intends to employ an active currency strategy, which forms a significant part of the Investment Manager's overall investment strategy. Please see "Currency Transactions" for further information with respect to techniques and instruments which may be employed by the Fund. With regard to currency exposure, the Investment Manager may be net long or net short any currency, by using forward currency exchange contracts or other eligible currency derivatives, provided that the aggregate net short exposure to currencies other than the US Dollar will not exceed 100% of the Net Asset Value, and the aggregate net long exposure to all currencies will not exceed 200% of the Net Asset Value. The Investment Manager will calculate exposure using the sum of the notionals of the derivatives held by the Fund.

The Fund's maximum exposure to total return swaps and SFTs, based on the notional value of such instruments, is 100% of its Net Asset Value, though the Fund is not currently expected to invest in such instruments.

Due to the investment policies of the Fund, it may have particularly volatile performance. Investors' attention is drawn to the section entitled "Further Information on the Securities in Which the Funds May Invest" in the Base Prospectus.

**BENCHMARK:** The Fund's benchmark index is the FTSE 3-month US Treasury Bill Index (the "Benchmark"). The Fund is actively managed, and the Investment Manager has discretion in selecting investments within the Fund's objective and investment policies. The Investment Manager seeks to provide an average annualised return for the Fund, on a gross basis over a complete economic cycle of several years, equal to the return of the Benchmark plus 6%. There is no guarantee that the Investment Manager will meet its target, and the targeted return does not take into account the fees charged, which will reduce the Fund's return. The Benchmark does not constrain how the Investment Manager manages the Fund.

FUND CATEGORY: Fixed Income Fund.

**PROFILE OF A TYPICAL INVESTOR:** The Fund could be a suitable investment for investors who are looking to invest in a fund that is seeking total return over the long term through a high level of income and capital appreciation and who are willing to accept fluctuations (sometimes significant) in the Net Asset Value per Share of the Fund during the short term.

**PRIMARY RISKS:** The Fund's primary risks are:

- Risks of Debt Securities
  - o Interest Rate Risk
  - Liquidity Risk
  - Credit Risk
  - Risk of Government Securities
  - o Risk of High Yield Securities
  - Risk of Rated and Unrated Securities
- Risks of Emerging Markets
- Custody and Settlement Risks
- Derivatives Risks
- Risks of Mortgage-Backed Securities
- Risks of Asset-Backed Securities
- Currency Risks
- Concentration Risk

**DERIVATIVE RISK MEASUREMENT METHODOLOGY:** VaR approach.

**INVESTMENT MANAGER:** Brandywine Global Investment Management, LLC.

BASE CURRENCY OF FUND: US Dollar.

### KEY INFORMATION FOR BUYING, SELLING AND EXCHANGING SHARES:8

Dealing Deadline: 4.00 pm in New York (Eastern Time) in the United States on the relevant

Dealing Day.

**Valuation Point:** 4.00 pm in New York (Eastern Time) in the United States.

**Settlement:** Three Business Days after the relevant Dealing Day for Share Subscriptions.

Three Business Days from receipt by the Administrator of correct redemption

documentation for Share redemptions.

Business Day: A day on which the New York Stock Exchange is open for normal business or

any such other day as the Directors may determine and notify in advance to

Shareholders.

**Share Class Types:** See Summary of Shares table on the following page.

**Fees & Expenses:** See Summary of Shares table on the following page.

\_

 $<sup>^{\</sup>rm 8}$  See the Base Prospectus for more detailed information.

### **SUMMARY OF SHARES:**

|  | Class  | Class       | Class      | Class       | Class     | Class      | Class    | Class    | Class | Premier                    | S     | LM    |
|--|--|-------------|------------|-------------|-----------|------------|----------|----------|-------|----------------------------|-------|-------|
|  | Α  | В           | С          | E           | F         | J          | R        | T        | X     | Class                      | Class | Class |
| Accumulating Share Classes   | Yes  | Yes         | Yes        | Yes         | Yes       | Yes        | Yes      | Yes      | Yes   | Yes                        | Yes   | Yes   |
| Distributing Share<br>Classes<br>(other than Plus (e) and<br>Plus) | Yes  | Yes         | Yes        | Yes         | Yes       | Yes        | Yes      | Yes      | Yes   | Yes                        | Yes   | Yes   |
| Frequency of Dividend<br>Declarations                              | Daily, monthly, quarterly, semi-annually, annually (except for Class B and Class C Distributing Shares: daily, monthly semi-annually and annually; and Class J Distributing Shares: monthly, semi-annually and annually).  |             |            |             |           |            |          |          |       |                            |       |       |
| Distributing Plus (e)<br>Share Classes                             | Yes  | No          | No         | Yes         | Yes       | Yes        | Yes      | Yes      | Yes   | Yes                        | Yes   | Yes   |
| Distributing Plus Share<br>Classes                                 | Yes  | No          | No         | Yes         | Yes       | No         | Yes      | Yes      | Yes   | Yes                        | Yes   | Yes   |
| Frequency of Dividend Declarations                                 | Monthly, quarterly, semi-annually and annually.  |             |            |             |           |            |          |          |       |                            |       |       |
| FEES & EXPENSES  | _  |             |            |             |           |            |          |          |       |                            |       |       |
| Initial Sales Charge   | 5.00%  | None        | None       | 2.50%       | None      | None       | None     | None     | None  | None                       | None  | None  |
| Contingent Deferred Sales Charges                                  | None   | 5.00%       | 1.00%      | None        | None      | None       | None     | 3.00%    | None  | None                       | None  | None  |
| Annual Management Fee  | 1.65%  | 1.90%       | 2.15%      | 2.25%       | 1.30%     | 0.75%      | 1.25%    | 1.65%    | 1.15% | 1.15%                      | 0.75% | None  |
| Annual Shareholder<br>Services Fee                                 | 0.15%  | 0.15%       | 0.15%      | 0.15%       | None      | None       | 0.15%    | 0.15%    | 0.15% | None                       | None  | None  |
| Annual Supplemental Distribution Fee                               | None   | None        | None       | None        | None      | None       | None     | 1.00%    | None  | None                       | None  | None  |
| Annual Administration and Depositary Fee                           | 0.15%  | 0.15%       | 0.15%      | 0.15%       | 0.15%     | 0.15%      | 0.15%    | 0.15%    | 0.15% | 0.15%                      | 0.15% | 0.15% |
| OTHER INFORMATION  | •  |             |            |             |           |            |          |          |       |                            |       |       |
| Currency Denomination  | US Dollars (US\$); Euro (€); Pound Sterling (GBP); Singapore Dollars (SGD); Australian Dollars (AUD); Swiss Francs (CHF); Japanese Yen (JPY); Norwegian Kroner (NOK); Swedish Kronor (SEK); Hong Kong Dollars (HKD); Canadian Dollars (CAD); offshore Chinese renminbi (CNH); Brazilian Real (BRL); New Zealand Dollars (NZD); Korean Won (KRW); Polish Zloty (PLN); South African Rand (ZAR); Hungarian Forint (HUF); Czech Koruna (CZK).  Share classes in the currencies other than the Base Currency are available in unhedged or hedged versions. Some share class letter types are not available in every currency variation – see Schedule IX of the Base Prospectus for details. |             |            |             |           |            |          |          |       |                            |       |       |
| Minimum Subscription<br>Amounts                                    | Please   | refer to So | chedule IX | of the Ba   | se Prospe | ectus.     |          |          |       |                            |       |       |
| Share Class Eligibility & Restrictions                             | Please   | refer to So | chedule V  | of the Bas  | se Prospe | ctus.      |          |          |       |                            |       |       |
| Initial Offer Period   | 22 Febr  | uary 2023   | and shal   | l end at 4. | 00 pm (Ir | sh time) o | n 21 Aug | ust 2023 |       | n at 9.00 a<br>her date as |       |       |
| Initial Offer Price  | determine, in accordance with the requirements of the Central Bank.  Please refer to the section of the Base Prospectus entitled "Administration of the Company – Minimum Subscription Amounts and Initial Offer Prices".  |             |            |             |           |            |          |          |       |                            |       |       |

## Fund Supplement for the FTGF Brandywine Global Defensive High Yield Fund

This Supplement is dated 21 February 2023.

This Supplement contains information specific to the FTGF Brandywine Global Defensive High Yield Fund (the "Fund"), a sub-fund of Franklin Templeton Global Funds plc. The Company is an umbrella fund with segregated liability between sub-funds. This Supplement forms part of and should be read in conjunction with the latest Base Prospectus.

### **INVESTMENT OBJECTIVE AND POLICIES:**

Investors should note that an investment in the Fund should not constitute a substantial proportion of an investment portfolio and may not be appropriate for all investors.

The investment objective of the Fund is to generate income as well as long-term capital gains.

The Fund invests at all times at least 80% of its Net Asset Value in corporate debt securities considered high yielding by the Investment Manager and listed or traded on Regulated Markets located anywhere in the world, as set out in Schedule III of the Base Prospectus, including direct investment or indirect investment through derivatives on such securities, provided that the Fund invests at least 70% of its Net Asset Value directly in such securities. Higher yields are generally available from securities rated BB+ or lower by S&P or the equivalent or lower by another NRSRO, or if unrated deemed by the Investment Manager to be of comparable quality. Debt securities rated below Investment Grade are deemed by ratings agencies to be predominantly speculative with respect to the issuer's capacity to pay interest and repay principal and may involve major risk of exposure to adverse conditions. The Fund may invest in debt securities rated as low as B- by S&P or the equivalent by another NRSRO or if unrated deemed by the Investment Manager to be of comparable quality. Transferable debt securities that qualify as asset-backed securities or credit-linked notes may only be purchased by the Fund if listed or traded on Regulated Markets located anywhere in the world, as set out in Schedule III of the Base Prospectus and rated Investment Grade or if unrated deemed by the Investment Manager to be of comparable quality. The Fund's exposure to asset-backed securities and credit-linked notes will not exceed 5% of its Net Asset Value.

If more than one NRSRO rates the security and the ratings are not equivalent, the second highest rating will be considered the security's rating. If a security is downgraded after its purchase by the Fund to below the minimum required rating, the security will be sold by the Fund within 6 months of the downgrade. See Schedule IV of the Base Prospectus for more information on the ratings of the various NRSROs.

The Investment Manager does not rely solely on the ratings of rated securities in making investment decisions, but instead uses a quantitative and qualitative process to determine which securities offer value. Factors that help determine which corporate debt securities offer value include the strength of the sovereign economy of the issuer, relative value of the currency of the securities, the quality of the issuer's business model, the position of the securities in the capital structure of the issuer, the quality of the covenants in the securities, and the likely recovery rate on the securities in the event of stress. The Investment Manager's investment approach incorporates analysis of material environmental, social and governance (ESG) issues that may impact an investment's performance. When assessing a government issuer, the Investment Manager will particularly consider governance issues such as the rule of law, level of corruption, business freedom and protection of property rights in that country, and poor standards regarding any of these factors can reduce the attractiveness of the issuer. Regarding corporate issuers, the Investment Manager evaluates governance structures and positions on environmental and social issues. The Investment Manager uses this evaluation to identify legal, regulatory, product and reputational risk. The Investment Manager's ESG assessment of an issuer is an important but not necessarily determining factor in the overall investment assessment. Thus, the Fund may invest in an issuer despite a relatively weak ESG assessment or conversely may not invest in or hold an issuer despite a strong ESG assessment. The Fund may invest all of its net assets in securities issued in Emerging Market Countries. The Fund will not directly short securities but instead may as part of its investment strategy hold short positions exclusively through derivatives (including credit default swaps) on currencies, interest rates or bonds.

The types of debt securities in which the Fund may invest include: debt securities issued or guaranteed by national governments, their agencies, instrumentalities and political sub-divisions; debt securities of supranational organisations such as freely transferable promissory notes, bonds and debentures; corporate debt securities, including freely transferable promissory notes; convertible and non-convertible notes; commercial paper, certificates of deposits, and bankers acceptances issued by industrial, utility, finance, commercial banking or bank holding company organisations; structured notes that are transferable securities whose underlying exposure may be to fixed income securities (the structured notes in which the Fund may invest may contain embedded derivatives, and the Fund may be leveraged as a result, subject to the overall leverage limits set forth below); mortgage-backed and asset-backed securities that are structured as debt securities (the mortgage-backed and asset-backed securities in which the Fund may invest will not contain embedded derivatives); securitised participations in loans that are transferable securities; Eurodollar bonds and Yankee dollar instruments (including senior and subordinated notes); and Rule 144A securities. These debt securities may contain any type of interest rate payment or reset terms, including fixed rate, adjustable rate, zero coupon, contingent, deferred, payment-in-kind and those with auction rate features.

The Fund may invest in aggregate up to 20% of its Net Asset Value in Money Market Instruments listed or traded on a Regulated Market and debt securities, of the types listed above, which are not listed or traded on a Regulated Market, provided however that a maximum of 10% of the Fund's Net Asset Value may be invested in debt securities not listed or traded on a Regulated Market. A maximum of 20% of the Fund's Net Asset Value may be invested in convertible debt securities. Up to 20% of the Fund's Net Asset Value may be invested in preferred shares. A maximum of 20% may be invested in equity securities, including warrants (a maximum of 15% of the Fund's Net Asset Value may be invested in warrants). A maximum of 10% of the Fund's Net Asset Value may be invested in units or shares of other collective investment schemes within the meaning of Regulation 68(1)(e) of the UCITS Regulations. The purpose of such investments will be to gain exposure to the types of investments described herein.

The Investment Manager may take full advantage of the entire range of maturities and durations when purchasing debt securities for the Fund, and may adjust the average duration of the Fund's portfolio investments from time to time, depending on its assessment of the relative yields of securities of different maturities and durations and their expectations of future changes in interest rates. The average weighted duration of the Fund is expected to range from 1 to 10 years.

The Fund may invest (whether for investment purposes or the purposes of efficient portfolio management) in certain types of derivatives, as described in the "Investment Techniques and Instruments and Financial Derivative Instruments" section of the Base Prospectus, including options, futures and options on futures, swaps, including credit default swaps and total return swaps, and forward currency exchange contracts. Where the Fund uses derivatives, it will do so to gain or hedge exposure to currencies or interest rates or credit risk. The Investment Manager intends to employ an active currency strategy. Please see "Currency Transactions" for further information with respect to techniques and instruments which may be employed by the Fund. With regard to currency exposure, the Investment Manager may not be net short any currency, or long more than 105% of the Net Asset Value of the Fund. The Fund may take short investment positions in currencies, interest rates or bonds deemed to be overvalued based on the Investment Manager's quantitative and qualitative research process.

The Fund will not be leveraged, including any synthetic short positions, in excess of 100% of its Net Asset Value. Subject to this limit, the Fund is expected to have net long exposure. The Fund may have long positions (including derivatives) of up to 200% of its Net Asset Value, and the Fund may have short derivative positions of up to 100% of its Net Asset Value, as calculated using the commitment approach. The Fund may take long derivatives positions in any of the assets described in these investment policies (including derivatives on indices (which meet the eligibility requirements of the Central Bank) comprised of such assets). The Fund may also take short positions to hedge long positions in currencies, interest rates and bonds, in order to try to mitigate volatility and preserve the value of the Fund. The Fund will not take direct short positions on individual securities. Derivatives, in

general, involve special risks and costs and may result in losses to the Fund. For a fuller description of the risks involved, please see the section entitled "Risk Factors".

The Fund may have exposure to Reverse Repurchase Agreements for efficient portfolio management purposes and subject to the requirements of the Central Bank. The Fund's maximum exposure to total return swaps and SFTs, based on the notional value of such instruments, is 100% of its Net Asset Value, though the Fund is not currently expected to invest in such instruments.

Investors' attention is drawn to the section entitled "Further Information on the Securities in Which the Funds May Invest" in the Base Prospectus.

**BENCHMARK:** The Fund's benchmark index is the ICE BofA BB-B Global High Yield Index (the "Benchmark"). The Fund is actively managed. The Investment Manager seeks to outperform the Benchmark over a complete economic cycle of several years. There is no guarantee that this will be achieved. The Fund is expected to have similar sector and credit quality exposure as that of the Benchmark; however, the Benchmark does not constrain how the Investment Manager manages the Fund.

FUND CATEGORY: Fixed Income Fund.

**PROFILE OF A TYPICAL INVESTOR:** The Fund could be a suitable investment for investors who are looking to invest in a fund that is seeking to generate income and who are willing to accept fluctuations (sometimes significant) in the Net Asset Value per Share of the Fund. The Fund is suitable for medium to long-term investors.

#### **PRIMARY RISKS:** The Fund's primary risks are:

- · Risks of Debt Securities
  - Interest Rate Risk
  - Liquidity Risk
  - o Credit Risk
  - Risk of Government Securities
  - o Risk of High Yield Securities
- · Risks of Emerging Markets
- Custody & Settlement Risks
- · Derivatives Risks
- Risks of Mortgage-Backed Securities
- Risks of Asset-Backed Securities
- Currency Risks

**DERIVATIVE RISK MEASUREMENT METHODOLOGY:** Commitment approach.

**INVESTMENT MANAGER:** Brandywine Global Investment Management, LLC.

BASE CURRENCY OF FUND: US Dollar.

#### KEY INFORMATION FOR BUYING, SELLING AND EXCHANGING SHARES: 9

**Dealing Deadline:** 4.00 pm in New York (Eastern Time) in the United States on the relevant

Dealing Day.

**Valuation Point:** 4.00 pm in New York (Eastern Time) in the United States.

**Settlement:** Three Business Days after the relevant Dealing Day for Share subscriptions.

Three Business Days from receipt by the Administrator of correct redemption

documentation for share redemptions.

<sup>&</sup>lt;sup>9</sup> See the Base Prospectus for more detailed information.

Business Day: A day on which the New York Stock Exchange is open for normal business

or any such other day as the Directors may determine and notify in advance

to Shareholders.

**Share Class Types:** See Summary of Shares table on the following page.

Fees & Expenses: See Summary of Shares table on the following page.

### **SUMMARY OF SHARES:**

|  | Class A   | Class B   | Class C  | Class E   | Class<br>F   | Class T  | Class X   | Premier<br>Class                                      | S<br>Class                               | LM<br>Class            |  |  |  |
|--|---|---|--|---|--|--|---|---|--|------------------------|--|--|--|
| Accumulating Share Classes   | Yes   | Yes   | Yes  | Yes   | Yes  | Yes  | Yes   | Yes   | Yes                                      | Yes                    |  |  |  |
| Distributing Share<br>Classes<br>(other than Plus (e)<br>and Plus) | Yes   | Yes   | Yes  | Yes   | Yes  | Yes  | Yes   | Yes   | Yes                                      | Yes                    |  |  |  |
| Frequency of<br>Dividend Declarations                              | Daily, mo                                       | Daily, monthly, quarterly, semi-annually and annually (except for Class B and Class C Distributing Shares: daily, monthly, semi-annually and annually). |  |   |  |  |   |   |  |                        |  |  |  |
| Distributing Plus (e)<br>Share Classes                             | Yes   | No  | No   | Yes   | Yes  | Yes  | Yes   | Yes   | Yes                                      | Yes                    |  |  |  |
| Distributing Plus Share<br>Classes                                 | Yes   | No  | No   | Yes   | Yes  | Yes  | Yes   | Yes   | Yes                                      | Yes                    |  |  |  |
| Frequency of Dividend<br>Declarations                              | Monthly, q                                      | uarterly, ser   | ni-annually a  | and annually  |  |  |   |   |  |                        |  |  |  |
| FEES & EXPENSES  |   |   |  |   |  |  |   |   |  |                        |  |  |  |
| Initial Sales Charge   | 5.00%   | None  | None   | 2.50%   | None   | None   | None  | None  | None                                     | None                   |  |  |  |
| Contingent Deferred<br>Sales Charges                               | None  | 5.00%   | 1.00%  | None  | None   | 3.00%  | None  | None  | None                                     | None                   |  |  |  |
| Annual Management Fee  | 1.05%   | 1.30%   | 1.55%  | 1.65%   | 0.70%  | 1.05%  | 0.525%  | 0.525%  | 0.40%                                    | None                   |  |  |  |
| Annual Shareholder<br>Services Fee                                 | 0.15%   | 0.15%   | 0.15%  | 0.15%   | None   | 0.15%  | 0.15%   | None  | None                                     | None                   |  |  |  |
| Annual Supplemental<br>Distribution Fee                            | None  | None  | None   | None  | None   | 1.00%  | None  | None  | None                                     | None                   |  |  |  |
| Annual Administration & Depositary Fee                             | 0.15%   | 0.15%   | 0.15%  | 0.15%   | 0.15%  | 0.15%  | 0.15%   | 0.15%   | 0.15%                                    | 0.15%                  |  |  |  |
| OTHER INFORMATION  |   |   |  |   |  |  |   |   |  |                        |  |  |  |
| Currency Denominations   | (CHF); Ja<br>Canadian<br>Won (KRV<br>Share clas | panese Yer<br>Dollars (CAI<br>V); South Afr<br>ses in the co  | n (JPY); No<br>D); offshore (<br>rican Rand (<br>urrencies oth | orwegian`Kr<br>Chinese reni<br>ZAR); Hung<br>ner than the | oner (NOk<br>minbi (CNH<br>arian Forin<br>Base Curre | (); Swedish<br>d); New Zeal<br>ot (HUF); Cze<br>ency are ava | SGD); Austra<br>Kronor (SE<br>and Dollars (<br>ech Koruna (<br>ilable in unh<br>- see Sched | EK); Hong I<br>(NZD); Polisl<br>(CZK).<br>edged or he | Kong Dolla<br>h Zloty (PLI<br>dged versi | ars (HKD)<br>N); Korea |  |  |  |
| Minimum Subscription<br>Amounts                                    | Please ref                                      | er to Schedu  | ule IX of the  | Base Prosp  | ectus.   |  |   |   |  |                        |  |  |  |
| Share Class Eligibility & Restrictions                             | Please ref                                      | er to Schedu  | ule V of the I   | Base Prospe   | ectus.   |  |   |   |  |                        |  |  |  |
| Initial Offer Period   | 22 Februa                                       | ry 2023 and   | shall end at   | 4.00 pm Ne  | w York (Ea   | astern Time)   | lass shall be<br>on 21 Augu<br>Central Banl   | st 2023 or s  |  |                        |  |  |  |
| Initial Offer Price  | Please ref                                      | •   | tion of the B  |   |  |  | ation of the C  |   | /linimum Si                              | ubscriptio             |  |  |  |

## Fund Supplement for the FTGF Brandywine Global Enhanced Absolute Return Fund

This Supplement is dated 21 February 2023.

This Supplement contains information specific to the FTGF Brandywine Global Enhanced Absolute Return Fund (the "Fund"), a sub-fund of Franklin Templeton Global Funds plc. The Company is an umbrella fund with segregated liability between sub-funds. This Supplement forms part of and should be read in conjunction with the latest Base Prospectus.

**INVESTMENT OBJECTIVE AND POLICIES:** The Fund's investment objective is to generate positive returns that are independent of market cycles. The Fund invests at least 80% of its Net Asset Value in: (i) debt securities, convertible securities and preferred shares that are listed or traded on Regulated Markets located anywhere in the world, as set out in Schedule III; (ii) units or shares of other collective investment schemes within the meaning of Regulation 68(1)(e) of the UCITS Regulations (subject to the conditions set out in the following sentence); and (iii) derivatives providing exposure to any or all of the following: debt securities, interest rates, currencies and fixed income indices meeting the eligibility requirements of the Central Bank. The Fund may not invest more than 10% of its Net Asset Value in units or shares of other collective investment schemes, and such investments will be for the purpose of gaining exposure to the types of instruments described herein or otherwise to pursue the investment objective and policies of the Fund.

The Fund may invest in debt securities issued or guaranteed by national governments and their agencies, instrumentalities and political sub-divisions (as well as the agencies and instrumentalities of such sub-divisions); STRIPS and inflation index-linked securities; and debt securities of supranational organisations such as freely transferable promissory notes, bonds and debentures; corporate debt securities such as freely transferable promissory notes, debentures, fixed and floating rate bonds, zero coupon bonds, non-convertible notes, commercial paper, certificates of deposit, and bankers' acceptances issued by industrial, utility, finance, commercial banking or bank holding company organisations; structured notes that are transferable securities, whose underlying exposure will be to fixed income securities, provided that the Fund would be permitted to invest directly in such underlying fixed income securities; securitised participations in loans that are transferable securities; mortgagebacked securities and asset-backed securities that are structured as debt securities (the structured notes, asset-backed securities and mortgage-backed securities in which the Fund may invest will not contain embedded derivatives). The Fund may invest up to 75% of its Net Asset Value in non-agency asset-backed securities and mortgage-backed securities. Reverse Repurchase Agreements which will have debt securities as the underlying instruments may be utilised for efficient portfolio management purposes. Except to the extent permitted by the UCITS Regulations, the securities in which the Fund will invest will be listed or traded on a Regulated Market located anywhere in the world, as set out in Schedule III.

The Investment Manager may take advantage of the entire range of maturities and durations when purchasing debt securities for the Fund, and may adjust the average duration of the Fund's investments from time to time, depending on their assessment of the relative yields of securities of different maturities and durations and their expectations of future changes in interest rates. The total weighted average duration of the Fund's investments will range between -10 and +10 years, depending on the Investment Manager's forecast for interest rates and yields. The Fund may have a negative average duration due to its holding certain instruments that themselves have negative duration, such as interest-only mortgage-backed securities, or through the use of derivatives. In addition to the above limits, the weighted average duration of the Fund's long positions (including derivatives) will not exceed +10 years, and the weighted average duration of the Fund's short positions (including derivatives but excluding hedges) will not be less than -10 years.

The Fund may invest extensively in certain types of derivatives whether for investment purposes or for the purpose of efficient portfolio management, as described in the section entitled "Investment Techniques and Instruments and Financial Derivative Instruments", namely options, futures and options on futures, forward currency exchange contracts and warrants. The Fund may also utilise swaps, including but not limited to interest rate, total return, credit default and inflation swaps. To the extent that the Fund uses derivatives, and subject to the limit set out here, it will do so to gain exposure to any

or all of the following: debt securities, interest rates, currencies, indices (including fixed income, equity and commodity indices) which meet the eligibility requirements of the Central Bank, and equities, including taking short positions or taking long positions where direct purchase would not be possible or would be less efficient. Derivatives, in general, involve special risks and costs and may result in losses to the Fund. For a fuller description of the risks involved, please see the section entitled "Risk Factors".

The market risk of the Fund will be measured using the value-at-risk ("VaR") methodology. The absolute VaR of the Fund will not exceed 20% of the Fund's Net Asset Value. Investors should note that VaR is a risk measurement tool that makes certain assumptions, which could prove wrong, and has inherent limitations. Funds using VaR may still have substantial losses. When deemed appropriate by the Investment Manager, the Fund may hold short positions, on individual securities, credit indices, currencies and/or interest rates. The Fund will not directly short securities but instead will hold any short positions through derivatives of the types described above.

It is anticipated that under normal market conditions, the Fund may be leveraged up to 2,500% of the Fund's Net Asset Value, with potentially all or a significant portion of such exposure being generated by short positions. Under exceptional circumstances, the Fund may be leveraged up to 3,000% of its Net Asset Value, with potentially all or a significant portion of such exposure being generated by short positions. Exceptional circumstances may include periods characterised by: (i) lack of liquidity, particularly in securities listed, traded or dealt on a Regulated Market, such that the Investment Manager alternatively seeks exposure in derivative markets; (ii) volatility whereby the -Investment Manager seeks to hedge or be opportunistic while respecting the investment policies and restrictions applicable to the Fund; (iii) imperfect correlations and unanticipated market conditions. Derivatives can vary in efficiency and those that correspond to short-date maturities or are short-term maturity instruments are generally less efficient than those with longer-dated maturities or which are long-term maturity instruments. When very short-term/dated instruments are used, comparatively higher leverage values will result. The Investment Manager does not expect allocations to extreme short-term/dated instruments to be central to achieving the Fund's investment objective, but they may be used. The Fund has high leverage limits. If it uses a high amount of leverage, especially the higher amount permitted in exceptional circumstances, it may have greater losses than would have occurred absent the high leverage.

The Investment Manager's long/short approach enables it to take substantial positions in assets it believes to be overvalued and in assets it believes to be undervalued, as long as market liquidity characteristics are supportive. In addition to considering an asset to be overvalued or undervalued, the Investment Manager also looks for the existence of market forces to support mean reversion (i.e. economic behaviour which sets in motion economic forces that re-normalise valuations in the opposite direction, back towards fair value) over a reasonable time frame. The Investment Manager's strategy is focused on timing and the path along which mean reversion should occur, as the Investment Manager seeks to consistently produce positive returns, rather than returns above a particular benchmark. The Investment Manager's investment approach incorporates analysis of material environmental, social and governance (ESG) issues that may impact an investment's performance. When assessing a government issuer, the Investment Manager will particularly consider governance issues such as the rule of law, level of corruption, business freedom and protection of property rights in that country, and poor standards regarding any of these factors can reduce the attractiveness of the issuer. Regarding corporate issuers, the Investment Manager evaluates governance structures and positions on environmental and social issues. The Investment Manager uses this evaluation to identify legal, regulatory, product and reputational risk. The Investment Manager's ESG assessment of an issuer is an important but not necessarily determining factor in the overall investment assessment. Thus, the Fund may invest in an issuer despite a relatively weak ESG assessment or conversely may not invest in or hold an issuer despite a strong ESG assessment.

The Investment Manager intends to employ an active currency strategy. Please see the section entitled "Currency Transactions" for further information with respect to techniques and instruments which may be employed by the Fund. With regard to currency exposure, the Investment Manager may be net long or net short any currency, by using forward currency exchange contracts or other eligible currency derivatives, provided that the aggregate net short exposure to currencies other than the US Dollar will not exceed 150% of the Net Asset Value, and the aggregate net long exposure to all currencies will not exceed 250% of the Net Asset Value. The Investment Manager will calculate leverage using the sum of the notionals of the derivatives held by the Fund. The Investment Manager expects that the Fund's assets will be invested in the debt securities of issuers located in several different countries but may at times invest in the debt securities of issuers located in a relatively small number of countries. Subject

to the UCITS Regulations as set out in Schedule II.A., the Fund may invest in any number of issuers and may concentrate its assets in the securities of a small number of issuers.

The weighted average credit quality of the Fund's debt securities, short-term obligations and cash will be at least BBB- or its equivalent (cash will be considered rated AAA). Although the Fund may purchase debt securities rated below Investment Grade, the Fund will only purchase those debt securities rated at least B- by S&P or its equivalent by another NRSRO or, if unrated, deemed to be of comparable quality by the Investment Manager. Debt securities that qualify as asset-backed securities, credit-linked notes and similar assets (i.e. investments whose yield or repayment is linked to credit risks or that are used to transfer the credit risk of a third party) may only be purchased by the Fund if rated Investment Grade or, if unrated, deemed by the Investment Manager to be of comparable quality. Debt securities rated below Investment Grade are deemed by rating agencies to be predominantly speculative with respect to the issuer's capacity to pay interest and repay principal and may involve major risk of exposure to adverse conditions.

If more than one NRSRO rates the security and the ratings are not equivalent, the second highest rating will be considered the security's rating. If a security is downgraded after its purchase by the Fund to below the minimum required rating, the security will be sold by the Fund within 6 months of the downgrade. See Schedule IV for more information on the ratings of the various NRSROs.

The Fund's maximum exposure to total return swaps and SFTs, based on the notional value of such instruments, is 25% of its Net Asset Value, though the Fund is not currently expected to invest in such instruments.

The Fund is not a complete investment programme, and there can be no assurances it will achieve its objective.

Due to the investment policies of the Fund, it may have particularly volatile performance. Investors' attention is drawn to the section entitled "Further Information on the Securities in Which the Funds May Invest".

**BENCHMARK:** The Fund's benchmark index is the FTSE 3-month US Treasury Bill Index (the "Benchmark"). The Fund is actively managed, and the Investment Manager has discretion in selecting investments within the Fund's objective and investment policies. The Investment Manager seeks to provide an average annualised return for the Fund, on a gross basis over rolling 3-year periods, equal to the return of the Benchmark plus 6%. There is no guarantee that the Investment Manager will meet its target, and the targeted return does not take into account the fees charged, which will reduce the Fund's return. The Benchmark does not constrain how the Investment Manager manages the Fund.

FUND CATEGORY: Fixed Income Fund.

**PROFILE OF A TYPICAL INVESTOR:** The Fund could be a suitable investment for investors who are looking to invest in a fund that is seeking absolute return over the long term through income and capital appreciation and who are willing to accept fluctuations (sometimes significant) in the Net Asset Value per share of such Fund during the short term.

**PRIMARY RISKS:** The Fund's primary risks are:

- Risks of Debt Securities
  - o Interest Rate Risk
  - o Liquidity Risk
  - o Credit Risk
  - Risk of Government Securities
  - Risk of High Yield Securities
  - Risk of Rated and Unrated Securities
- Risks of Emerging Markets
- Custody and Settlement Risks
- Derivatives Risks
- Risks of Mortgage-Backed Securities
- Risks of Asset-Backed Securities
- Currency Risks
- Concentration Risk

**DERIVATIVE RISK MEASUREMENT METHODOLOGY:** Value at risk.

**INVESTMENT MANAGER:** Brandywine Global Investment Management, LLC.

BASE CURRENCY OF FUND: US Dollar.

KEY INFORMATION FOR BUYING, SELLING AND EXCHANGING SHARES: 10

Dealing Deadline: 4.00 pm in New York (Eastern Time) in the United States on the relevant

Dealing Day.

Valuation Point: 4.00 pm in New York (Eastern Time) in the United States.

Settlement: Three Business Days after the relevant Dealing Day. Three Business Days

from receipt by the Administrator of correct redemption documentation.

Business Day: A day on which the New York Stock Exchange is open for normal business or

any such other day as the Directors may determine and notify in advance to

Shareholders.

**Share Class Types:** See Summary of Shares table on the following page.

**Fees & Expenses:** See Summary of Shares table on the following page.

\_

<sup>&</sup>lt;sup>10</sup> See the Base Prospectus for more detailed information.

### **SUMMARY OF SHARES:**

| SHARE CLASSES AVAILABLE                            |  |  |  |  |  |  |  |  |  |  |  |
|--|--|--|--|--|--|--|--|--|--|--|--|
|  | Class A  | Class T  | Class U  | Class X  | Premier<br>Class   | LM Class   |  |  |  |  |  |
| Accumulating Share Classes                         | Yes  | Yes  | Yes  | Yes  | Yes  | Yes  |  |  |  |  |  |
| Distributing Share<br>Classes<br>(other than Plus) | Yes  | Yes  | Yes  | Yes  | Yes  | Yes  |  |  |  |  |  |
| Frequency of<br>Dividend<br>Declarations           | Daily, monthly, quarterly, semi-annually; annually.      |  |  |  |  |  |  |  |  |  |  |
| Distributing Plus<br>Share Classes                 | Yes  | Yes  | Yes  | Yes  | Yes  | Yes  |  |  |  |  |  |
| Frequency of<br>Dividend<br>Declarations           | Monthly, quarterly, semi-annually and annually.          |  |  |  |  |  |  |  |  |  |  |
| FEES & EXPENSES                                    |  |  |  |  |  |  |  |  |  |  |  |
| Initial Sales Charge                               | 5.00%  | None   | None   | None   | None   | None   |  |  |  |  |  |
| Contingent Deferred<br>Sales Charges               | None   | 3.00%  | None   | None   | None   | None   |  |  |  |  |  |
| Annual Management<br>Fee                           | 2.00%  | 2.00%  | 1.00%  | 1.15%  | 1.15%  | None   |  |  |  |  |  |
| Annual Shareholder<br>Services Fee                 | 0.15%  | 0.15%  | None   | 0.15%  | None   | None   |  |  |  |  |  |
| Annual<br>Supplemental<br>Distribution Fee         | None   | 1.00%  | None   | None   | None   | None   |  |  |  |  |  |
| Annual<br>Administration and<br>Depositary Fee     | 0.15%  | 0.15%  | 0.15%  | 0.15%  | 0.15%  | 0.15%  |  |  |  |  |  |
| OTHER INFORMATION                                  | ON   |  |  |  |  |  |  |  |  |  |  |
| Currency<br>Denominations                          | Australian Kroner (NO (CAD); offs Dollars (NZ Czech Koru | Dollars (AUD)<br>K); Swedish K<br>shore Chinese<br>(D); Korean W<br>una (CZK). | ; Świss Franc<br>ronor (SEK); Herenminbi (C<br>ron (KRW); Po | s (CHF); Jap<br>Hong Kong D<br>NH); Brazilia<br>olish Zloty (F | oanese Yen (<br>ollars (HKD); (<br>an Real (BRL<br>PLN); Hungari | e Dollars (SGD);<br>JPY); Norwegian<br>Canadian Dollars<br>.); New Zealand<br>an Forint (HUF); |  |  |  |  |  |
|  | unhedged of  |  | sions. Some s  | share class I  | etter types are  | ncy available in e not available in us for details.  |  |  |  |  |  |
| Minimum<br>Subscription<br>Amounts                 | Please refe  | r to Schedule  | IX of the Base   | e Prospectus   |  |  |  |  |  |  |  |
| Share Class<br>Eligibility &<br>Restrictions       | Please refe  | r to Schedule  | V of the Base  | Prospectus.  |  |  |  |  |  |  |  |
| Initial Offer Period                               | 9.00 am (Ir<br>Time) on 2                                | ish time) on 22  | 2 February 202<br>3 or such othe                             | 23 shall end<br>er date as th                                  | at 4.00 pm Ne<br>e Directors m                                   | ass shall begin at<br>ew York (Eastern<br>ay determine, in                                     |  |  |  |  |  |
| Initial Offer Price                                |  | er to the section<br>- Minimum Sul   |  |  |  | ninistration of the es".   |  |  |  |  |  |

# Fund Supplement for the FTGF Brandywine Global Fixed Income Absolute Return Fund

This Supplement is dated 21 February 2023.

This Fund Supplement contains information specific to the FTGF Brandywine Global Fixed Income Absolute Return Fund (the "Fund"), a sub-fund of Franklin Templeton Global Funds plc. The Company is an umbrella fund with segregated liability between sub-funds. This Supplement forms part of and should be read in conjunction with the latest Base Prospectus.

**INVESTMENT OBJECTIVE AND POLICIES:** The Fund's investment objective is to generate positive returns that are independent of market cycles.

The Fund invests at least 70% of its Net Asset Value in (i) debt securities, convertible securities and preferred shares that are listed or traded on Regulated Markets located anywhere in the world, as set out in Schedule III of the Base Prospectus; (ii) units or shares of other collective investment schemes within the meaning of Regulation 68(1)(e) of the UCITS Regulations; and (iii) derivatives providing exposure to any or all of the following: debt securities, interest rates, currencies and fixed income indices meeting the eligibility requirements of the Central Bank. The Fund may not invest more than 10% of its Net Asset Value in units or shares of other collective investment schemes within the meaning of Regulation 68(1)(e) of the UCITS Regulations, and such investments will be for the purposes of gaining exposure to the types of instruments described herein or otherwise to pursue the investment objective and policy of the Fund. The Fund may invest in debt securities issued or guaranteed by national governments and their agencies, instrumentalities and political sub-divisions (as well as the agencies and instrumentalities of such sub-divisions); STRIPS and inflation index-linked securities; and debt securities of supranational organisations such as freely transferable promissory notes, bonds and debentures; corporate debt securities such as freely transferable promissory notes, debentures, fixed and floating rate bonds, zero coupon bonds, non-convertible notes, commercial paper, certificates of deposit, and bankers' acceptances issued by industrial, utility, finance, commercial banking or bank holding company organisations; structured notes that are transferable securities, whose underlying exposure will be to fixed income securities, provided that the Fund would be permitted to invest directly in such underlying fixed income securities; securitised participations in loans that are transferable securities; mortgage-backed securities that are structured as debt securities. (The structured notes and mortgage-backed securities in which the Fund may invest will not contain embedded derivatives.) Reverse Repurchase Agreements which will have debt securities as the underlying instruments may be utilised for efficient portfolio management purposes. Except to the extent permitted by the UCITS Regulations, the securities in which the Fund will invest will be listed or traded on a Regulated Market located anywhere in the world, as set out in Schedule III of the Base Prospectus.

The Fund may invest extensively in certain types of derivatives whether for investment purposes or the purposes of efficient portfolio management, as described in the "Investment Techniques and Instruments and Financial Derivative Instruments" section of the Base Prospectus, including options, futures and options on futures, forward currency exchange contracts and warrants. The Fund may also utilise swaps, including but not limited to interest rate, total return and inflation swaps. To the extent that the Fund uses derivatives, and subject to the limit set out here, it will do so to gain exposure to any or all of the following: debt securities, interest rates, currencies, indices (including fixed income, equity and commodity indices) which meet the eligibility requirements of the Central Bank, and equities, including taking short positions or taking long positions where direct purchase would not be possible or would be less efficient. Derivatives, in general, involve special risks and costs and may result in losses to the Fund. For a fuller description of the risks involved, please see the section entitled "Risk Factors" in the Base Prospectus.

The market risk of the Fund will be measured using the value-at-risk ("VaR") methodology. The absolute VaR of the Fund will not exceed 20% of the Fund's Net Asset Value. Investors should note that VaR is a risk measurement tool that makes certain assumptions, which could prove wrong, and has inherent limitations. Funds using VaR may still have substantial losses. When deemed appropriate by the Investment Manager, the Fund may hold short positions, on individual securities, credit indices, currencies and/or interest rates. The Fund will not directly short securities but instead will hold any short positions through derivatives of the types described above.

The Investment Manager may take advantage of the entire range of maturities and durations when purchasing debt securities for the Fund, and may adjust the average duration of the Fund's investments from time to time, depending on their assessment of the relative yields of securities of different maturities and durations and their expectations of future changes in interest rates. The total weighted average duration of the Fund's investments will range between -5 and +7 years, depending on the Investment Manager's forecast for interest rates and yields. The Fund may have a negative average duration due to its holding certain instruments that themselves have negative duration, such as interest-only mortgage-backed securities, or through the use of derivatives. In addition to the above limits, the weighted average duration of the Fund's long positions (including derivatives) will not exceed +7 years, and the weighted average duration of the Fund's short positions (including derivatives but excluding hedges) will not be less than -5 years.

It is anticipated that under normal market conditions, the Fund may be leveraged up to 200% of the Fund's Net Asset Value, with potentially all or a significant portion of such exposure being generated by short positions. Under exceptional circumstances, the Fund may be leveraged up to 500% of its Net Asset Value, with potentially all or a significant portion of such exposure being generated by short positions. Exceptional circumstances may include periods characterised by: (i) lack of liquidity, particularly in securities listed, traded or dealt on a Regulated Market, such that the Investment Manager alternatively seeks exposure in derivative markets; (ii) volatility whereby the Investment Manager seeks to hedge or be opportunistic while respecting the investment policies and restrictions applicable to the Fund: (iii) imperfect correlations and unanticipated market conditions. Derivatives can vary in efficiency and those that correspond to short-date maturities or are short-term maturity instruments are generally less efficient than those with longer-dated maturities or which are long-term maturity instruments. When very short-term/dated instruments are used, comparatively higher leverage values will result. The Investment Manager does not expect allocations to extreme short-term/dated instruments to be central to achieving the Fund's objective, but they may be used. The Fund has high leverage limits. If it uses a high amount of leverage, especially the higher amount permitted in exceptional circumstances, it may have greater losses than would have occurred absent the high leverage.

The long/short approach of the Investment Manager enables them to take substantial positions in assets they believe to be overvalued and in assets they believe to be undervalued, as long as market liquidity characteristics are supportive. In addition to considering an asset to be overvalued or undervalued, the Investment Manager also looks for the existence of market forces to support mean reversion (i.e. economic behaviour which sets in motion economic forces that re-normalise valuations in the opposite direction, back towards fair value) over a reasonable time frame. The Investment Manager's strategy is focused on timing and the path along which mean reversion should occur, as the Investment Manager is sensitive to the desire to consistently produce positive returns, rather than returns above a particular benchmark. The Investment Manager's investment approach incorporates analysis of material environmental, social and governance (ESG) issues that may impact an investment's performance. When assessing a government issuer, the Investment Manager will particularly consider governance issues such as the rule of law, level of corruption, business freedom and protection of property rights in that country, and poor standards regarding any of these factors can reduce the attractiveness of the issuer. Regarding corporate issuers, the Investment Manager evaluates governance structures and positions on environmental and social issues. The Investment Manager uses this evaluation to identify legal, regulatory, product and reputational risk. The Investment Manager's ESG assessment of an issuer is an important but not necessarily determining factor in the overall investment assessment. Thus, the Fund may invest in an issuer despite a relatively weak ESG assessment or conversely may not invest in or hold an issuer despite a strong ESG assessment.

The Investment Manager intends to employ an active currency strategy. Please see "Currency Transactions" section in the Base Prospectus for further information with respect to techniques and instruments which may be employed by the Fund. With regard to currency exposure, the Investment Manager may be net long or net short any currency, by using forward currency exchange contracts or other eligible currency derivatives, provided that the aggregate net short exposure to currencies other than the US Dollar will not exceed 70% of the Net Asset Value, and the aggregate net long exposure to all currencies will not exceed 170% of the Net Asset Value. The Investment Manager will calculate leverage using the sum of the notionals of the derivatives held by the Fund.

The Investment Manager expects to invest the Fund's assets in the debt securities of issuers located in several different countries but may at times invest in the debt securities of issuers located in a relatively small number of countries. Subject to the UCITS Regulations as set out in Schedule II.A. of

the Base Prospectus, the Fund may invest in any number of issuers and may concentrate its assets in the securities of a small number of issuers.

The Fund may invest in aggregate up to 10% of its Net Asset Value in common stock, exchange-traded funds that invest primarily in equities and are transferable securities, derivatives on equity securities and equity or commodity indices which meet the eligibility requirements of the Central Bank, and units or shares of other collective investment schemes (within the meaning of Regulation 68(1)(e) of the UCITS Regulations) that invest primarily in equity securities, provided such collective investment schemes comply in making their investments with the minimum rating requirements applicable to debt securities and to asset-backed and similar securities, as set out below.

The Fund employs an actively managed strategy to invest in a combination of Investment Grade and high yield bonds. The Fund may purchase a debt security that at the time of purchase is rated below Investment Grade or if unrated deemed by the Investment Manager to be of comparable quality, so long as such purchase would not cause more than 35% of the Fund's Net Asset Value to be comprised of investments that are rated below Investment Grade or if unrated deemed by the Investment Manager to be of comparable credit quality. Thus a significant percentage of the Fund's Net Asset Value may be comprised of investments rated below Investment Grade or if unrated of comparable credit quality. Debt securities rated below Investment Grade are deemed by rating agencies to be predominantly speculative with respect to the issuer's capacity to pay interest and repay principal and may involve major risk of exposure to adverse conditions.

Although the Fund may purchase debt securities rated below Investment Grade, the Fund will only purchase those debt securities rated at least B- by S&P or its equivalent by another NRSRO or, if unrated, deemed to be of comparable quality by the Investment Manager. Debt securities that qualify as asset-backed securities, credit-linked notes and similar assets (i.e. investments whose yield or repayment is linked to credit risks or that are used to transfer the credit risk of a third party) may only be purchased by the Fund if rated Investment Grade or if unrated deemed by the Investment Manager to be of comparable quality.

If more than one NRSRO rates the security and the ratings are not equivalent, the second highest rating will be considered the security's rating. If a security is downgraded after its purchase by the Fund to below the minimum required rating, the security will be sold by the Fund within 6 months of the downgrade. See Schedule IV of the Base Prospectus for more information on the ratings of the various NRSROs.

The Fund's maximum exposure to total return swaps and SFTs, based on the notional value of such instruments, is 25% of its Net Asset Value, though the Fund is not currently expected to invest in such instruments.

The Fund is not a complete investment programme, and there can be no assurances it will achieve its objective. Investors should note that an investment in the Fund should not constitute a substantial proportion of an investment portfolio and may not be appropriate for all investors.

Due to the investment policies of the Fund, it may have particularly volatile performance. Investors' attention is drawn to the section entitled "Further Information on the Securities in Which the Funds May Invest" in the Base Prospectus.

**BENCHMARK:** The Fund's benchmark index is the FTSE 3-month US Treasury Bill Index (the "Benchmark"). The Fund is actively managed, and the Investment Manager has discretion in selecting investments within the Fund's objective and investment policies. The Investment Manager seeks to provide an average annualised return for the Fund, on a gross basis over rolling 3-year periods, equal to the return of the Benchmark plus 3%. There is no guarantee that the Investment Manager will meet its target, and the targeted return does not take into account the fees charged, which will reduce the Fund's return. The Benchmark does not constrain how the Investment Manager manages the Fund.

FUND CATEGORY: Fixed Income Fund.

**PROFILE OF A TYPICAL INVESTOR:** The Fund could be a suitable investment for investors who are looking to invest in a fund that is seeking absolute return over the long term through income and capital appreciation and who are willing to accept fluctuations (sometimes significant) in the Net Asset Value per share of such Fund during the short term.

### PRIMARY RISKS: The Fund's primary risks are:

- Risks of Debt Securities
  - o Interest Rate Risk
  - o Liquidity Risk
  - o Credit Risk
  - Risk of Government Securities
  - o Risk of High Yield Securities
  - o Risk of Rated and Unrated Securities
- Derivatives Risks
- Currency Risks
- Investments in Absolute Funds

**DERIVATIVE RISK MEASUREMENT METHODOLOGY:** Value at risk.

**INVESTMENT MANAGER:** Brandywine Global Investment Management, LLC.

BASE CURRENCY OF FUND: US Dollar.

KEY INFORMATION FOR BUYING, SELLING AND EXCHANGING SHARES:11

Dealing Deadline: 4.00 pm in New York (Eastern Time) in the United States on the relevant

Dealing Day.

Valuation Point: 4.00 pm in New York (Eastern Time) in the United States.

Settlement: Three Business Days after the relevant Dealing Day for Share subscriptions.

Three Business Days from receipt by the Administrator of correct redemption

documentation for Share redemptions.

Business Day: A day on which the New York Stock Exchange is open for normal business or

any such other day as the Directors may determine and notify in advance to

Shareholders.

**Share Class Types:** See Summary of Shares table on the following page.

**Fees & Expenses:** See Summary of Shares table on the following page.

<sup>&</sup>lt;sup>11</sup> See the Base Prospectus for more detailed information.

### **SUMMARY OF SHARES:**

| SHARE CLASSES AVA  | ILABLE   |  |  |  |   |   |   |  |  |                                     |                                       |  |
|--|--|--|--|--|---|---|---|--|--|-------------------------------------|---------------------------------------|--|
|  | Class<br>A   | Class<br>B   | Class<br>C   | Class<br>E   | Class<br>F  | Class<br>J  | Class<br>R  | Class<br>X                                   | Premier<br>Class   | S<br>Class                          | LM<br>Class                           |  |
| Accumulating Share Classes   | Yes  | Yes  | Yes  | Yes  | Yes   | Yes   | Yes   | Yes  | Yes  | No                                  | Yes                                   |  |
| Distributing Share<br>Classes<br>(other than Plus (e)<br>and Plus) | Yes  | Yes  | Yes  | Yes  | Yes   | Yes   | Yes   | Yes  | Yes  | No                                  | Yes                                   |  |
| Frequency of Dividend Declarations                                 |  | laily, monthly, quarterly, semi-annually and annually (except for Class J Distributing Shares: monthly, quarterly<br>emi-annually and annually). |  |  |   |   |   |  |  |                                     |                                       |  |
| Distributing Plus (e)<br>Share Classes                             | Yes  | No   | No   | Yes  | Yes   | Yes   | Yes   | Yes  | Yes  | No                                  | Yes                                   |  |
| Distributing Plus (u)<br>Share Classes                             | No   | No   | No   | No   | No  | Yes   | No  | Yes  | No   | No                                  | No                                    |  |
| Distributing Plus Share Classes                                    | Yes  | No   | No   | Yes  | Yes   | Yes   | Yes   | Yes  | Yes  | No                                  | Yes                                   |  |
| Frequency of Dividend Declarations                                 | Monthly,   | Monthly, quarterly, semi-annually and annually.  |  |  |   |   |   |  |  |                                     |                                       |  |
| FEES & EXPENSES  |  |  |  |  |   |   |   |  |  |                                     |                                       |  |
| Initial Sales Charge   | 5.00%  | None   | None   | 2.50%  | None  | None  | None  | None   | None   | N/A                                 | None                                  |  |
| Contingent Deferred<br>Sales Charges                               | None   | 5.00%  | 1.00%  | None   | None  | None  | None  | None   | None   | N/A                                 | None                                  |  |
| Annual Management<br>Fee   | 1.35%  | 1.60%  | 1.85%  | 1.95%  | 1.10%   | 0.90%   | 0.95%   | 0.90%  | 0.90%  | N/A                                 | None                                  |  |
| Annual Shareholder<br>Services Fee                                 | 0.15%  | 0.15%  | 0.15%  | 0.15%  | None  | None  | 0.15%   | 0.15%  | None   | N/A                                 | None                                  |  |
| Annual Administration and Depositary Fee                           | 0.15%  | 0.15%  | 0.15%  | 0.15%  | 0.15%   | 0.15%   | 0.15%   | 0.15%  | 0.15%  | N/A                                 | 0.15%                                 |  |
| OTHER INFORMATION  |  |  |  |  |   |   |   |  |  |                                     |                                       |  |
| Currency<br>Denomination   | Francs (<br>(HKD); (<br>(KRW);<br>Distribut<br>GBP and | (CHF); Ja<br>Canadian<br>Polish Zlo<br>ing Plus (i<br>d €.   | panese Yo<br>Dollars (C<br>sy (PLN); H<br>u) Share ( | en (JPY);<br>AD); offsh<br>Hungarian<br>Classes ar | Norwegia<br>ore Chine<br>Forint (HU<br>e only ava | n Kroner<br>se renmin<br>JF); Czech<br>illable in G | (NOK); Si<br>bi (CNH);<br>i Koruna (i<br>GBP. Class | wedish Kr<br>New Zeal<br>CZK).<br>s J Shares | Australian [<br>onor (SEK);<br>and Dollars<br>are only avunhedged on | Hong Ko<br>(NZD); Ko<br>/ailable in | ng Dollars<br>brean Won<br>JPY, US\$, |  |
| Minimum Subscription<br>Amounts                                    | Please r   | efer to Sc   | nedule IX  | of the Bas   | e Prospec   | tus.  |   |  |  |                                     |                                       |  |
| Share Class Eligibility &Restrictions                              | Please r   | efer to Sc   | nedule V c   | of the Base  | e Prospect  | us.   |   |  |  |                                     |                                       |  |
| Initial Offer Period   | 22 Febru   | uary 2023  | and shall  | end at 4.0   | 0 pm New  | York (Ea  | stern Time  |  | pegin at 9.0<br>ugust 2023 o<br>al Bank.                             |                                     |                                       |  |
| Initial Offer Price  |  |  | ne section<br>unts and Ir                            |  |   | pectus er   | ntitled "Ad   | ministratio                                  | n of the C   | ompany -                            | - Minimum                             |  |

# Fund Supplement for the FTGF Brandywine Global Fixed Income Fund

This Supplement is dated 28 April 2023.

This Supplement contains information specific to the FTGF Brandywine Global Fixed Income Fund (the "Fund"), a sub-fund of Franklin Templeton Global Funds plc. The Company is an umbrella fund with segregated liability between sub-funds. This Supplement forms part of and should be read in conjunction with the latest Base Prospectus.

Prospective investors should refer to the annex to this Supplement regarding the Fund's environmental and / or social characteristics.

**INVESTMENT OBJECTIVE AND POLICIES:** The Fund's investment objective is to maximise total return consisting of income and capital appreciation.

The Fund will invest at all times at least two-thirds of its Net Asset Value in debt securities that are (i) listed or traded on Regulated Markets primarily in the following countries; and (ii) denominated in currencies of, or issuers located in, primarily the following countries: the United States, Canada, Australia, Japan, Austria, Belgium, Finland, France, Germany, Greece, Ireland, Italy, Mexico, the Netherlands, Portugal, Spain, Denmark, Sweden, Switzerland, the United Kingdom, New Zealand, Norway, Hungary, Poland, and the Czech Republic. The Fund may also invest in debt securities that are listed or traded on Regulated Markets located in other Developed Countries as set out in Schedule III of the Base Prospectus.

All debt securities purchased by the Fund will be either rated Investment Grade or if unrated deemed by the Investment Manager to be of comparable quality at the time of purchase. If an investment so purchased is subsequently downgraded to below Investment Grade after the time of purchase, the Investment Manager may in its discretion continue to hold the debt security if it determines that doing so is the best interests of shareholders. See Schedule IV of the Base Prospectus for more information on the ratings of the various NRSROs. The Fund may invest up to 20% of its Net Asset Value in debt securities of issuers located in countries (whether or not listed in the first paragraph above) where both of the following criteria apply: (i) the country's local currency denominated long-term debt is rated below A- by S&P or the equivalent by all NRSROs rating the debt and (ii) the country is not represented in the FTSE World Government Bond Index. A maximum of 25% of the Fund's Net Asset Value may be invested in convertible debt securities and up to 10% of the Fund's Net Asset Value may be invested in equity securities and/or warrants. No more than 5% of the Fund's Net Asset Value will be invested in warrants.

The Fund seeks to achieve the above investment objective by investing principally in the following types of investments that are listed or traded on Regulated Markets: debt securities issued or guaranteed by national governments, their agencies or instrumentalities and political sub-divisions (including inflation-protected securities); debt securities of supranational organisations such as freely transferable promissory notes, bonds and debentures; preferred shares and other open ended collective investment schemes within the meaning of Regulation 68(1)(e) of the UCITS Regulations. A maximum of 10% of the Fund's Net Asset Value may be invested in units or shares of other collective investment schemes within the meaning of Regulation 68(1)(e) of the UCITS Regulations. No more than 5% of the Fund's Net Asset Value will be invested in transferable debt securities issued by the same non-sovereign issuer. An issuer is non-sovereign if it is not a supranational organization or a national government, its agency or instrumentality or political sub-division, and its issuance is not guaranteed by any of the foregoing.

**ENVIRONMENTAL, SOCIAL AND GOVERNANCE FACTORS:** The Investment Manager utilises a multifaceted approach to assess the environmental, social, governance ("ESG") factors (as described in the section of the Prospectus entitled "Sustainability Risk") across at least 90% of its current and prospective holdings. This process entails using a proprietary system for scoring and ranking issuers along with the use of external vendor raw data, metrics, and analysis. These inputs are used to create proprietary ESG scoring, identify material risks, candidates for engagement, track progress on sovereign and government owned/related interactions, and ultimately make portfolio management decisions. The results of this analysis form the basis for portfolio exclusion where the bottom decile, as defined by the environmental and social factors for sovereign issues, of the investable universe will be screened out and the second lowest decile will become automatic engagement candidates.

- The Fund will maintain a portfolio ESG rating higher than that of the Fund's investment universe.
- Issuers in the lowest scoring 10% (the bottom decile) are excluded from the investable universe as a result of the ratings methodology deployed. The promotion of E and S factors is achieved via this exclusion.
- Issuers in 10-20% worst scoring (2nd lowest decile) are not excluded, rather they are treated as engagement candidates.
- Up to 90% tracked and monitored for environmental and social factor deterioration or improvements.

The Investment Manager will perform a screen of the Fund's investable universe via the multifaceted approach to identify securities for exclusion (bottom decile) and candidates for engagement (2nd lowest decile) as mentioned above. In addition to this, the Investment Manager will monitor current and prospective holdings for deterioration and improvement for Environmental and Social factors (as described in the section of the Prospectus entitled "Sustainability Risk).

In terms of sovereign issuers, the ESG analysis framework covers a wide range of ESG factors that include but are not limited to: deforestation and land usage/conservation, climate change vulnerability, overall greenhouse gas emissions, reliance on fossil fuel exports, water usage, civil and political rights, private sector oversight and regulation, particularly with respect to safety.

Government-owned or related issuers are evaluated based upon the country of risk and not as a standalone corporate issuer; however, the entity is also evaluated upon its compliance with industrywide practices regarding global compact/normative compliance. Supranational issuers are evaluated separately as an agency and do not fall under a country of risk. When engaging with government-owned or related issuers, the Investment Manager evaluates environmental and social issues, as set out in the section of the Prospectus entitled "Sustainability Risk", that include but are not limited to: carbon emissions and greenhouse gas emissions, water usage and conservation, stranded assets and other liabilities associated with physical and transition risks, potential product liabilities, and the failure for a corporate to address and amend breaches in safety and environmental standards and other controversies that would increase business risk. After continual engagement and assessment of the ESG scores of corporate issuers against Environmental and Social factors, portfolio management decisions may include reducing or exiting the positions.

The Fund does not have a specific sector exclusion on government issuers that rely on fossil fuel and/or natural resource exports; however, sovereign issuers that rely on these commodity sectors may be excluded if their Environmental & Social scores fall in the bottom decile according to the ESG methodology used.

There is a benchmark already assigned and used for performance comparison for the Fund (please see section headed "Benchmark") and not for the purpose of determining whether the Fund is aligned with the ESG characteristics set out above.

**TAXONOMY REGULATION:** The Fund promotes environmental characteristics and is classified as an Article 8 pursuant to the Sustainable Finance Disclosure Regulation ((EU) 2019/2088).

The investments underlying the Fund do not take into account the EU criteria for environmentally sustainable economic activities, including enabling or transitional activities, within the meaning of the Taxonomy Regulation at this time and, therefore, there may be zero investments whose economic activities qualify as environmentally sustainable economic activities under the Taxonomy Regulation. However, in line with its ESG methodology, the Fund may hold investments that seek to contribute to climate change mitigation and climate change adaptation.

Investors should note that the "do no significant harm" principle under Taxonomy Regulation applies only to those investments underlying the Fund that take into account the EU criteria for environmentally sustainable economic activities. The investments underlying the remaining portion of the Fund do not take into account the EU criteria for environmentally sustainable economic activities under the Taxonomy Regulation.

The Fund may invest in certain types of derivatives, as described in the "Investment Techniques and Instruments and Financial Derivative Instruments" section of the Base Prospectus, including, but not limited to, options, futures and options on futures, swaps (including total return swaps) and forward currency exchange contracts. The Fund will not be leveraged, including any synthetic short positions, in excess of 100% of its Net Asset Value (as calculated using the commitment approach). Subject to this limit, the Fund

is expected to have net long exposure. The Fund may have long positions (including derivatives) of up to 200% of its Net Asset Value, and the Fund may have short derivative positions of up to 100% of its Net Asset Value, as calculated using the commitment approach. The Fund may take long derivatives positions in any of the assets described in these investment policies (including derivatives on indices (which meet the eligibility requirements of the Central Bank) comprised of such assets). The Fund may also take short derivative positions to hedge long positions in currencies, interest rates and bonds, in order to try to mitigate volatility and preserve the value of the Fund. The Fund will not directly short securities but instead may hold short positions exclusively through derivatives.

Derivatives, in general, involve special risks and costs and may result in losses to the Fund. For a fuller description of the risks involved, please see the section entitled "Risk Factors" in the Base Prospectus.

The Investment Manager follows a value approach to investing and therefore seeks to identify relative value in the global bond markets. The Investment Manager defines as undervalued those markets where real interest rates are high and the currency is undervalued and stable or appreciating. The Investment Manager will concentrate investments in those undervalued markets where cyclical business conditions as well as secular economic and political trends provide the best opportunity for declining interest rates and a return to lower real rates over time. The Investment Manager believes that such economic conditions provide the best potential to achieve capital appreciation. The Fund will normally hold a portfolio of debt securities of issuers located in a minimum of six countries.

The average weighted duration of the Fund's portfolio generally ranges from 1 to 10 years but for individual markets may be greater or lesser depending on the prospects for lower interest rates and the potential for capital gains.

The Fund may have exposure to Reverse Repurchase Agreements for efficient portfolio management purposes and subject to the requirements of the Central Bank. The Fund's maximum exposure to total return swaps and SFTs, based on the notional value of such instruments, is 25% of its Net Asset Value, though the Fund is not currently expected to invest in such instruments.

Investors' attention is drawn to the section entitled "Further Information on the Securities in Which the Funds May Invest" in the Base Prospectus.

**BENCHMARK:** The Fund's benchmark index is the FTSE World Government Bond Index (the "Benchmark"). The Fund is actively managed, and the Investment Manager has discretion in selecting investments within the Fund's objective and investment policies. The Investment Manager seeks to provide an average annualised return for the Fund, on a gross basis over rolling 5-year periods, equal to the return of the Benchmark plus 2%. There is no guarantee that the Investment Manager will meet its target, and the targeted return does not take into account the fees charged, which will reduce the Fund's return.

FUND CATEGORY: Fixed Income Fund.

**PROFILE OF A TYPICAL INVESTOR:** The Fund could be a suitable investment for investors who are looking to invest in a fund that is seeking total return over the long term through income and capital appreciation and who are willing to accept fluctuations (sometimes significant) in the Net Asset Value per Share of the Fund during the short term.

PRIMARY RISKS: The Fund's primary risks are:

- · Risks of Debt Securities
- Interest Rate Risk
- Liquidity Risk
- Credit Risk
- Risk of Government Securities
- Risk of Rated and Unrated Securities
- Derivatives Risks
- Currency Risks
- Concentration Risk
- Sustainability Risk

**DERIVATIVE RISK MEASUREMENT METHODOLOGY:** Commitment Approach.

**INVESTMENT MANAGER:** Brandywine Global Investment Management, LLC.

BASE CURRENCY OF FUND: US Dollar.

### **KEY INFORMATION FOR BUYING, SELLING AND EXCHANGING SHARES:** 12

**Dealing Deadline:** 4.00 pm in New York (Eastern Time) in the United States on the relevant

Dealing Day.

Valuation Point: 4.00 pm in New York (Eastern Time) in the United States.

**Settlement:** Three Business Days after the relevant Dealing Day for share subscriptions.

Three Business Days from receipt by the Administrator of correct redemption

documentation for share redemptions.

**Business Day:** A day on which the New York Stock Exchange is open for normal business or

any such other day as the Directors may determine and notify in advance to

Shareholders.

**Share Class Types:** See Summary of Shares table on the following page.

**Fees & Expenses:** See Summary of Shares table on the following page.

<sup>&</sup>lt;sup>12</sup> See the Base Prospectus for more detailed information.

### **SUMMARY OF SHARES:**

| SHARE CLASSES AVAIL  | SHARE CLASSES AVAILABLE |  |            |            |            |            |            |            |                  |            |             |  |  |
|--|-------------------------|--|------------|------------|------------|------------|------------|------------|------------------|------------|-------------|--|--|
|  | Class<br>A              | Class<br>B   | Class<br>C | Class<br>E | Class<br>F | Class<br>R | Class<br>T | Class<br>X | Premier<br>Class | S<br>Class | LM<br>Class |  |  |
| Accumulating<br>Share Classes                                      | Yes                     | Yes  | Yes        | Yes        | Yes        | Yes        | Yes        | Yes        | Yes              | No         | Yes         |  |  |
| Distributing Share<br>Classes<br>(other than Plus (e)<br>and Plus) | Yes                     | Yes  | Yes        | Yes        | Yes        | Yes        | Yes        | Yes        | Yes              | No         | Yes         |  |  |
| Frequency of Dividend Declarations                                 |                         | Daily, monthly, quarterly, semi-annually and annually. |            |            |            |            |            |            |                  |            |             |  |  |
| Distributing Plus (e)<br>Share Classes                             | Yes                     | No   | No         | Yes        | Yes        | Yes        | Yes        | Yes        | Yes              | No         | Yes         |  |  |
| Distributing Plus (u)<br>Share Classes                             | No                      | No   | No         | No         | No         | No         | No         | Yes        | No               | No         | No          |  |  |
| Distributing Plus<br>Share Classes                                 | Yes                     | No   | No         | Yes        | Yes        | Yes        | Yes        | Yes        | Yes              | No         | Yes         |  |  |
| Frequency of Dividend Declarations                                 |                         | Monthly, quarterly, semi-annually and annually.        |            |            |            |            |            |            |                  |            |             |  |  |
| FEES & EXPENSES  |                         | 1  | T          | T          | 1          | 1          | 1          | 1          | T                |            | 1           |  |  |
| Initial Sales Charge   | 5.00%                   | None   | None       | 2.50%      | None       | None       | None       | None       | None             | N/A        | None        |  |  |
| Contingent Deferred Sales Charges                                  | None                    | 5.00%  | 1.00%      | None       | None       | None       | 3.00%      | None       | None             | N/A        | None        |  |  |
| Annual Management Fee  | 1.10%                   | 1.35%  | 1.60%      | 1.70%      | 0.85%      | 0.70%      | 1.10%      | 0.60%      | 0.60%            | N/A        | None        |  |  |
| Annual<br>Shareholder<br>Services Fee                              | 0.15%                   | 0.15%  | 0.15%      | 0.15%      | None       | 0.15%      | 0.15%      | 0.15%      | None             | N/A        | None        |  |  |
| Annual<br>Supplemental<br>Distribution Fee                         | None                    | None   | None       | None       | None       | None       | 1.00%      | None       | None             | N/A        | None        |  |  |
| Annual Administration and Depositary Fee                           | 0.15%                   | 0.15%  | 0.15%      | 0.15%      | 0.15%      | 0.15%      | 0.15%      | 0.15%      | 0.15%            | N/A        | 0.15%       |  |  |

| OTHER INFORMATION                      |  |
|--|--|
| Currency Denomination                  | US Dollars (US\$); Euro (€); Pound Sterling (GBP); Singapore Dollars (SGD); Australian Dollars (AUD); Swiss Francs (CHF); Japanese Yen (JPY); Norwegian Kroner (NOK); Swedish Kronor (SEK); Hong Kong Dollars (HKD); Canadian Dollars (CAD); offshore Chinese renminbi (CNH); New Zealand Dollars (NZD); Korean Won (KRW); Polish Zloty (PLN); Hungarian Forint (HUF); Czech Koruna (CZK). |
|  | Distributing Plus (u) Share Classes are only available in GBP.   |
|  | Share classes in the currencies other than Base Currency are available in unhedged or hedged versions. Some share class letter types are not available in every currency variation – see Schedule IX of the Base Prospectus for details.   |
| Minimum Subscription<br>Amounts        | Please refer to Schedule IX of the Base Prospectus.  |
| Share Class Eligibility & Restrictions | Please refer to Schedule V of the Base Prospectus.   |
| Initial Offer Period                   | The initial offer period for each new and/or unlaunched Share Class shall begin at 9.00 am (Irish time) on 22 February 2023 and shall end at 4.00 pm New York (Eastern Time) on 21 August 2023 or such other date as the Directors may determine, in accordance with the requirements of the Central Bank.   |
| Initial Offer Price                    | Please refer to the section of the Base Prospectus entitled "Administration of the Company – Minimum Subscription Amounts and Initial Offer Prices".   |

Sustainable investment means an investment in an economic activity that contributes to an environmental or social objective, provided that the investment does not significantly harm any environmental or social objective and that the investee companies follow good governance practices.

The **EU Taxonomy** is a classification system laid down in Regulation (EU) 2020/852, establishing a list of environmentally sustainable economic activities. That Regulation does not lay down a list of socially sustainable economic activities. Sustainable investments with an environmental objective might be aligned with the Taxonomy or not.

Product name: FTGF Brandywine Global Fixed Income Fund

Legal entity identifier: 549300TFZOEP7EEQG432

### Environmental and/or social characteristics

| Does this financial product have a sustained relevant, the percentage figure represents the minimum Yes  | ainable investment objective? [tick and fill in as um commitment to sustainable investments]  No  |
|--|---|
| It will make a minimum of sustainable investments with an environmental objective:%  in economic activities that qualify as environmentally sustainable under the EU Taxonomy  in economic activities that do not qualify as environmentally sustainable under the EU Taxonomy | It promotes Environmental/Social (E/S) characteristics and while it does not have as its objective a sustainable investment, it will have a minimum proportion of% of sustainable investments  with an environmental objective in economic activities that qualify as environmentally sustainable under the EU Taxonomy  with an environmental objective in economic activities that do not qualify as environmentally sustainable under the EU Taxonomy  with a social objective |
| It will make a minimum of sustainable investments with a social objective:%  | X It promotes E/S characteristics, but will not make any sustainable investments  |



### What environmental and/or social characteristics are promoted by this financial product?

Not every environmental and/or social characteristic listed below will be promoted by each investment or by the Fund at any one time.

The environmental characteristics promoted by the Fund are:

- Air Quality
- Biodiversity and Protected Areas (Marine)
- Biodiversity and Protected Areas (Terrestrial)
- Climate Change Adaptive Capacity
- Climate Change Exposure
- Climate Change Sensitivity
- Climate Change Vulnerability
- CO2 Emissions from Energy Use
- CO2 Emissions from Land Use Change and Forestry
- Carbon Policy Sovereign
- Dependence on Fossil Fuel Exports

- Deforestation
- Drought Hazard
- Energy Security
- Environmental Pressure
- Total Greenhouse Gas (GHG) Emissions
- GHG Emissions Reduction: Progress Towards Targets
- Low Carbon Economy
- Resource Security
- Waste Management
- Water Pollution
- Water Security

#### The social characteristics promoted by the Fund are:

- Access to Remedy Risk
- Child Labour
- Civil Unrest
- Discrimination in the Workplace
- Decent Wages
- Education
- Freedom of Association and Collective Bargaining
- Food Security
- Healthcare Capacity
- Human Capital
- Indigenous Peoples' Rights
- Informal Workforce
- Migrant Workers
- Minority Rights
- Modern Slavery
- Occupational Health and Safety
- Poverty
- Sexual Minorities
- Working-Age Population Trends
- Women's and Girls' Rights
- Young Workers

No reference benchmark has been designated for the purpose of attaining the environmental or social characteristics promoted by the Fund.

What sustainability indicators are used to measure the attainment of each of the environmental or social characteristics promoted by this financial product?

The sustainability indicators used to measure the attainment of the environmental or social characteristics promoted by the Fund are:

- Relevant PAI indicators, such as:
  - o PAI #15 (GHG intensity); and
  - o PAI #16 (Investee countries subject to social violations); and
- specific inputs into the Environmental, Social and Governance (ESG) scoring methodology employed by the Investment Manager which align with the environmental or social characteristics promoted by the Fund. These inputs derive from ESG scoring, engagement process and exclusion process.
- What are the objectives of the sustainable investments that the financial product partially intends to make and how does the sustainable investment contribute to such objectives?

 $\ensuremath{\text{N/A}}$  – the Fund does not commit to have sustainable investments.

Sustainability indicators measure how the environmental or social characteristics promoted by the financial product are attained.

Principal adverse impacts are the most significant negative impacts of investment decisions on sustainability factors relating to environmental, social and employee matters, respect for human rights, anticorruption and antibribery matters.

How do the sustainable investments that the financial product partially intends to make, not cause significant harm to any environmental or social sustainable investment objective?

N/A – the Fund does not commit to have sustainable investments.

— How have the indicators for adverse impacts on sustainability factors been taken into account?

N/A – the Fund does not commit to have sustainable investments.

How are the sustainable investments aligned with the OECD Guidelines for Multinational Enterprises and the UN Guiding Principles on Business and Human Rights? Details:

N/A – the Fund does not commit to have sustainable investments.

The EU Taxonomy sets out a "do not significant harm" principle by which Taxonomy-aligned investments should not significantly harm EU Taxonomy objectives and is accompanied by specific EU criteria.

The "do no significant harm" principle applies only to those investments underlying the financial product that take into account the EU criteria for environmentally sustainable economic activities. The investments underlying the remaining portion of this financial product do not take into account the EU criteria for environmentally sustainable economic activities.

Any other sustainable investments must also not significantly harm any environmental or social objectives.



### Does this financial product consider principal adverse impacts on sustainability factors?

Yes, mandatory PAIs for sovereigns will be tracked, measured, and reported; the Investment Manager will also use changes in PAIs and related KPIs to assess opportunity for and realized improvement, which will therefore inform investments and position sizes. The Investment Manager will assess "do not significant harm" thresholds on fundamental, sector/industry, country, and portfolio levels to make investment decisions. The two sovereign PAIs (PAI #15 (GHG intensity) and PAI #16 (Investee countries subject to social violations)) are included in the Investment Manager's proprietary ESG scoring methodology. Please refer to full list of environmental and social factors considered in the Investment Manager's scoring in the above question: "What environmental and/or social characteristics are promoted by this financial product?"



#### What investment strategy does this financial product follow?

The Fund's goal is to achieve income and growth of the Fund's value by investing in bonds issued by various governments.

In order to achieve this, the Investment Manager employs a combination of top-down macro-oriented analysis that invests in investment-grade rated countries with high real rates and appreciating currencies.

Incorporated in this approach is an assessment of ESG factors across the investible universe. This is done via a multipronged approach that utilizes both proprietary tools and third-party vendor analytics, as further detailed below. These tools and metrics may be used in isolation and/or in tandem to complement and validate one another. This is carried out on a regular basis as existing investment are reevaluated and new investments are considered.

The investment strategy guides investment decisions based on factors such as investment objectives and risk tolerance. Governance factor assessment also plays a critical role in assessing the sovereign investments in the portfolio. The Investment Manager ties in quantitative and qualitative analysis at both the macro level, assessing overall business environment, corruption, and the independence of crucial institutions.

The Investment Manager's investment approach incorporates proprietary analysis of material ESG factors that may impact an investment's performance and is applied to 90% of the Fund's holdings. The Investment Manager defines what are material indicators based on fundamental research and proprietary ESG scoring. When assessing a government or government-owned issuer, the Investment Manager will particularly consider governance issues such as, but not limited to, rule of law, level of corruption, business freedom and protection of property rights in that country, and poor standards regarding any of these factors can reduce the attractiveness of the issuer.

The Investment Manager believes that sovereign governance structures are intrinsically linked to its positions/policies on environmental and social issues. The Investment Manager uses this evaluation to identify legal, regulatory, product and reputational risk.

This process employed by the Investment Manager uses a proprietary system for scoring and ranking issuers along with the use of external vendor raw data, metrics, and analysis. These inputs are used to create proprietary ESG scoring, identify material risks, candidates for engagement, track progress on sovereign and government owned/related interactions, and ultimately make portfolio management decisions. The results of this analysis form the basis for portfolio exclusion where the bottom decile, as defined by the environmental and social factors for sovereign issues, of the investable universe will be screened out and the second lowest decile will become automatic engagement candidates. The Investment Manager will perform a screen of the Fund's investable universe via the multifaceted approach to identify securities for exclusion (bottom decile) and candidates for engagement (second lowest decile) as mentioned above.

In addition to this, the Investment Manager will monitor current and prospective holdings for deterioration and improvement for environmental and social factors.

In terms of sovereign issuers, the ESG analysis framework covers a wide range of ESG factors that include but are not limited to: deforestation and land usage/conservation, climate change vulnerability, overall greenhouse gas emissions, reliance on fossil fuel exports, water usage, civil and political rights, private sector oversight and regulation, particularly with respect to safety.

- What are the binding elements of the investment strategy used to select the investments to attain each of the environmental or social characteristics promoted by this financial product?
- Issuers in the lowest scoring 10% (the bottom decile) are excluded from the investable universe as a result of the ratings methodology deployed.;
- Issuers in 10-20% worst scoring (second lowest decile) are not excluded, rather they require mandatory engagement;
- The Fund will maintain a portfolio ESG rating higher than that of the Fund's investment universe
- Up to 90% tracked and monitored for environmental and social factor deterioration or improvements.
- The Fund cannot invest in the bottom decile of environmental and social scoring issuers
- What is the committed minimum rate to reduce the scope of the investments considered prior to the application of that investment strategy?

10% (bottom decile) reduction.

What is the policy to assess good governance practices of the investee companies?

N/A – The Fund will invest only in sovereign bonds and will not have exposure to corporates, therefore, no good governance practices related to investee companies are applicable

Good governance practices include sound management structures, employee relations, remuneration of staff and tax compliance.



Asset allocation describes the share of investments in specific assets.

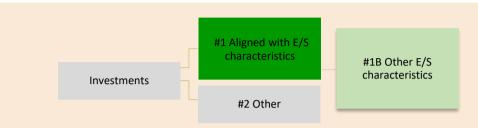
Taxonomy-aligned activities are expressed as a share of:

- reflecting the share of revenue from green activities of investee companies
- capital
   expenditure
   (CapEx) showing
   the green
   investments made
   by investee
   companies, e.g. for
   a transition to a
   green economy.
- operational expenditure (OpEx) reflecting green operational activities of investee companies.

### What is the asset allocation planned for this financial product?

The Investment Manager employs a binding proprietary ESG methodology which is applied to at least 90% of the Fund's portfolio. The remaining portion (<10%) of the portfolio is not aligned with the promoted characteristics and consists of liquid assets (ancillary liquid assets, bank deposits, money market instruments and money market funds).

The Fund will not make sustainable investments.



**#1** Aligned with E/S characteristics includes the investments of the financial product used to attain the environmental or social characteristics promoted by the financial product.

**#20ther** includes the remaining investments of the financial product which are neither aligned with the environmental or social characteristics, nor are qualified as sustainable investments.

The category **#1 Aligned with E/S characteristics** covers:

- The sub-category **#1B Other E/S characteristics** covers investments aligned with the environmental or social characteristics that do not qualify as sustainable investments.
- How does the use of derivatives attain the environmental or social characteristics promoted by the financial product?

N/A – derivatives are not used to attain the environmental or social characteristics promoted by the Fund.



To what minimum extent are sustainable investments with an environmental objective aligned with the EU Taxonomy?

Does the financial product invest in fossil gas and/or nuclear energy related activities that comply with the EU Taxonomy<sup>13</sup>?

|   | Yes: |               |                   |
|---|------|---------------|-------------------|
|   |      | In fossil gas | In nuclear energy |
| X | No   |               |                   |

<sup>&</sup>lt;sup>13</sup> Fossil gas and/or nuclear related activities will only comply with the EU Taxonomy where they contribute to limiting climate change ("climate change mitigation") and do not significantly harm any EU Taxonomy objective - see explanatory note in the left hand margin. The full criteria for fossil gas and nuclear energy economic activities that comply with the EU Taxonomy are laid down in Commission Delegated Regulation (EU) 2022/1214.

To comply with the EU Taxonomy, the criteria for fossil gas include limitations on emissions and switching to renewable power or low-carbon fuels by the end of 2035. For nuclear energy, the criteria include comprehensive safety and waste management rules.


Enabling activities directly enable other activities to make a substantial contribution to an environmental objective.

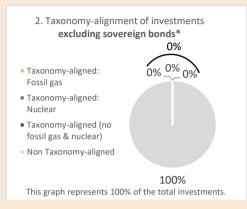
Transitional activities are

activities are
activities for which
low-carbon
alternatives are not
yet available and
among others have
greenhouse gas
emission levels
corresponding to
the best
performance.

are
sustainable
investments with an
environmental
objective that do
not take into
account the criteria
for environmentally
sustainable
economic activities
under the EU
Taxonomy.

Reference benchmarks are indexes to measure whether the financial product attains the environmental or social characteristics that they promote. The two graphs below show in green the minimum percentage of investments that are aligned with the EU Taxonomy. As there is no appropriate methodology to determine the Taxonomy-alignment of sovereign bonds\*, the first graph shows the Taxonomy alignment in relation to all the investments of the financial product including sovereign bonds, while the second graph shows the Taxonomy alignment only in relation to the investments of the financial product other than sovereign bonds.





- \* For the purpose of these graphs, 'sovereign bonds' consist of all sovereign exposures
- What is the minimum share of investments in transitional and enabling activities?

0% of the Fund's investments will be in transitional and enabling activities.



What is the minimum share of sustainable investments with an environmental objective that are not aligned with the EU Taxonomy?

0% of the Fund's investments will be in sustainable investments with an environmental objective that are not aligned with the EU Taxonomy.



What is the minimum share of socially sustainable investments?

0% of the Fund's investments will be in socially sustainable investments.



What investments are included under "#2 Other", what is their purpose and are there any minimum environmental or social safeguards?

"#2 Other" comprises cash held on deposit, instruments used for hedging and derivatives for which there are no minimum environmental or social safeguards.

Is a specific index designated as a reference benchmark to determine whether this financial product is aligned with the environmental and/or social characteristics that it promotes?

No.

How is the reference benchmark continuously aligned with each of the environmental or social characteristics promoted by the financial product?

N/A.

How is the alignment of the investment strategy with the methodology of the index ensured on a continuous basis?

N/A.

How does the designated index differ from a relevant broad market index?
N/A.

Where can the methodology used for the calculation of the designated index be found?

N/A.



Where can I find more product specific information online?

More product-specific information can be found on the website:

http://www.franklintempleton.ie/90299

# Fund Supplement for the FTGF Brandywine Global – US Fixed Income Fund

This Supplement is dated 1 November 2023.

This Supplement contains information specific to the FTGF Brandywine Global – US Fixed Income Fund (the "Fund"), a sub-fund of Franklin Templeton Global Funds plc. The Company is an umbrella fund with segregated liability between sub-funds. This Supplement forms part of and should be read in conjunction with the latest Base Prospectus.

Investors should note that an investment in the Fund should not constitute a substantial proportion of an investment portfolio and may not be appropriate for all investors.

**INVESTMENT OBJECTIVE AND POLICIES:** The Fund's investment objective is to seek total return consisting of income and capital appreciation.

The Fund seeks to achieve its investment objective by investing at least 80% of its Net Asset Value in fixed income securities of US issuers. Such fixed income securities include debt securities issued or guaranteed by the US government, its agencies or instrumentalities and political sub-divisions (including inflation index linked securities and municipal bonds); corporate debt securities of US issuers, including debentures, bonds (including zero coupon bonds), convertible and non-convertible notes (excluding contingent convertible bonds), commercial paper, certificates of deposits, freely transferable promissory notes and bankers acceptances issued by industrial, utility, finance, commercial banking or bank holding company organizations; mortgage-backed securities; collateralised loan obligations and asset-backed securities. Fixed income securities of US issuers also include: (i) securities included in the Bloomberg Barclays US Aggregate Index; and (ii) fixed income securities denominated in US dollars issued by foreign banks, corporations, government agencies, sovereigns, and supranational organizations, and registered with the SEC for sale in the US, such as Yankee bonds and Eurobonds (please see the section of the Base Prospectus entitled "Eurodollar Bonds and Yankee Dollar Instruments" for further information).

Securities in which the Fund invests will be listed or traded on Regulated Markets listed in Schedule III of the Base Prospectus.

The Fund may also invest in other open-ended collective investment schemes within the meaning of Regulation 68(1)(e) of the UCITS Regulations to a maximum of 10% of the Fund's Net Asset Value.

All debt securities purchased by the Fund will be either rated Investment Grade or if unrated deemed by the Investment Manager to be of comparable quality at the time of purchase. Investment grade fixed income securities are securities that are rated at the time of purchase in the top four ratings categories by one or more independent rating organizations such as S&P® Global Ratings (S&P®) (rated BBB- or better) or Moody's Investors Service (Moody's) (rated Baa3 or higher) or, if unrated, are determined to be of comparable quality by the Investment Manager. If an investment so purchased is subsequently downgraded to below Investment Grade after the time of purchase, the Investment Manager may in its discretion continue to hold the debt security if it determines that doing so is the best interests of shareholders. See Schedule IV of the Base Prospectus for more information on the ratings of the various NRSROs. The Fund may invest in variable and floating rate securities. The Fund may also invest a portion of its assets in cash or cash equivalents where deemed appropriate by the Investment Manager. No more than 5% of the Fund's Net Asset Value will be invested in transferable debt securities issued by any one corporate bond or taxable municipal bond issuer.

At the time of purchase, mortgage-backed securities, collateralised loan obligations and asset-backed securities will not exceed 50% of the Net Asset Value of the Fund, in aggregate. Within this limit, no more than 25% of the Fund's Net Asset Value will be invested in any one of the following: (i) commercial mortgage-backed securities; (ii) non-agency residential mortgage-backed securities; or (iii) debt securities of companies of any one industry. The Fund will typically invest no more than 5% of the Fund's Net Asset Value in asset-backed securities but can in certain circumstance (taking into account market conditions) increase this exposure to 10%. At the time of purchase, a maximum of 25% of the Fund's Net Asset Value will be invested in Yankee dollar instruments, Eurobonds, supranationals, non-US sovereigns, and non-US agencies. Investment in collateralised loan obligations and CMOs will not exceed 10% of the Net Asset Value of the Fund, in aggregate. Mortgage-backed securities include CMOs.

The Fund may enter into to-be-announced ("TBA") roll transactions with respect to mortgage-backed securities. With TBA transactions, the particular securities to be delivered are not identified at the trade date but the delivered securities must meet specified terms and standards (such as yield, duration, and credit quality). Please see the section of the Base Prospectus entitled "TBA Roll Transactions" for further information on TBA transactions. The Fund may also invest a maximum of 10% of the Net Asset Value of the Fund in restricted securities including Rule 144A securities.

Although the Fund may invest in securities of any maturity or duration, under normal conditions, the Investment Manager will typically seek to maintain a dollar-weighted average effective duration for the Fund's portfolio, including derivatives, that is +/- 4 years of the effective duration of the portfolio of securities comprising the Benchmark (the "Benchmark Duration"). The dollar-weighted average effective duration of the Fund's portfolio may, however, exceed this range materially from time to time depending on the Investment Manager's outlook on changing market, economic, political and other conditions.

The Fund may invest in certain types of derivatives for investment purposes, for efficient portfolio management and hedging, as described in the "Investment Techniques and Instruments and Financial Derivative Instruments" section of the Base Prospectus, specifically, options, futures and options on futures, swaps (including total return swaps) and forward currency exchange contracts. The Fund may purchase foreign currency futures contracts, forwards, and options in order to achieve foreign currency exposure, or hedge or cross hedge against changes in the level of foreign currency exchange rates, provided not more than 5% of the Fund's net asset value is then invested as initial or variation margin deposits on such futures contracts or options.

The Fund may be leveraged as a result of investment in derivatives. However, in accordance with the UCITS Regulations, the Fund will not be leveraged in excess of 100% of its Net Asset Value. The Fund may have long positions (including derivatives) of up to 200% of its Net Asset Value, and the Fund may have short derivative positions of up to 100% of its Net Asset Value, as calculated using the commitment approach. The Fund may take long derivatives positions in any of the assets described in these investment policies (including derivatives on indices (which meet the eligibility requirements of the Central Bank) comprised of such assets). The Fund may also take short derivative positions to hedge long positions in currencies, interest rates and bonds, in order to try to mitigate volatility and preserve the value of the Fund. The Fund will not directly short securities but instead may hold short positions exclusively through derivatives. The Fund is expected to have net long exposure.

Derivatives, in general, involve special risks and costs and may result in losses to the Fund. For a fuller description of the risks involved, please see the section entitled "Risk Factors" in the Base Prospectus.

**INVESTMENT PROCESS:** The Investment Manager's process is primarily driven by top-down, macro-economic analysis to inform sector allocation and the duration decision, combined with bottom-up fundamental analysis in the investment grade arena, to determine where the most attractive valuations exist in the context of the business cycle. Fundamental analysis is conducted to evaluate sector- and issuer-specific criteria and identify securities trading far enough below their intrinsic value. The Investment Manager utilises both qualitative and quantitative criteria as part of the macro-economic analysis.

In terms of the top-down analysis, the Investment Manager starts with a review of the macro environment, coupled with a high-level valuation analysis of fixed income sectors. Through its analysis of macroeconomic conditions, the Investment Manager establishes a thematic view of the economy. The Investment Manager evaluates factors such as growth, inflation, the labour market, monetary and fiscal policy, credit conditions, consumption activity, industrial production, leading economic indicators, consumer and business sentiment in order to assess where the economy is in the business cycle. This analysis informs the broad investment themes of the portfolio of the Fund and helps the Investment Manager to determine positioning decisions with respect to duration and sector allocations.

Bottom-up fundamental analysis is used by the Investment Manager to help identify specific securities or security issuances that might be invested in or should be avoided.

The Investment Manager's investment process is non-linear, whereby macro-economic factors (i.e., top-down, macro-economic analysis) and specific sector and/or company fundamentals (i.e., bottom-up fundamental analysis) continuously, through a constant and dynamic exchange of information, inform the Investment Manager's views on how best to position the portfolio of the Fund. Macro-economic indicators may play a role in how the Investment Manager evaluates a specific sector or company helping the Investment Manager to determine areas of opportunity or risk. Conversely,

analysis of specific sectors or companies (i.e., bottom-up fundamental analysis) may provide additional information that might be used to evaluate the Investment Manager's macro-economic outlook (i.e., top-down, macro-economic analysis). This is the non-linear nature of the Investment Manager's investment process, whereby each part of the process informs the other part. The Investment Manager continually evaluates the portfolio and the macro environment and rotates portfolio exposures at both the duration, sector and individual issuer levels as new opportunities arise.

**INTEGRATION OF SUSTAINABILITY RISKS:** The Fund is not classified as an Article 8 or Article 9 financial product pursuant to SFDR, however, disclosure in accordance with the requirements of Article 6 of SFDR in relation to the integration of sustainability risks is set out in the Base Prospectus, under the heading "Integration of Sustainability Risks".

As outlined in the Base Prospectus under the heading "Integration of Sustainability Risks", the Investment Manager may integrate sustainability risks and opportunities into its research, analysis and investment decision-making processes. Accordingly, alongside traditional financial and economic analyses, the Investment Manager typically assesses the potential impacts of material environmental, social and governance ("ESG") factors on an issuer to determine whether, in the Investment Managers view, an issuer's ESG practices present a financial opportunity or risk for an investment. Consideration of ESG factors and risks is only one potential input in the Investment Managers assessment of eligible investments and, as with any inputs considered by the Investment Manager, may not be a determinative factor in the final decision on whether to purchase (or sell) a security. In addition, where ESG factors are considered, the weight given to ESG factors may vary across types of investments, industries, regions and issuers and ESG factors and weights considered may change over time. The Investment Manager may not assess every investment for ESG factors and, when it does, not every ESG factor may be identified or evaluated. Investments in derivatives and cash management instruments will not be assessed for ESG factors.

Given the investment strategy of the Fund and its risk profile, the likely impact of sustainability risks on the Fund's returns is expected to be low.

Investors' attention is drawn to the section entitled "Further Information on the Securities in Which the Funds May Invest" in the Base Prospectus.

**BENCHMARK:** The Fund's benchmark index is the Bloomberg Barclays US Aggregate Index (the "Benchmark"). As outlined above, the Investment Manager will typically seek to maintain a dollar-weighted average effective duration for the Fund's portfolio, including derivatives, that is +/- 4 years of the Benchmark Duration (as defined above). However, the Fund is actively managed and the Investment Manager is otherwise unconstrained by the Benchmark in selecting investments in pursuit of the Fund's investment objective.

FUND CATEGORY: Fixed Income Fund.

**PROFILE OF A TYPICAL INVESTOR:** The Fund could be a suitable investment for investors who are looking to invest in a fund that is seeking total return over the long term through capital appreciation and income who are willing to accept fluctuations (sometimes significant) in the Net Asset Value per Share of the Fund during the short term.

### **PRIMARY RISKS:** The Fund's primary risks are:

- Risks of Debt Securities
- Interest Rate Risk
- Liquidity Risk
- Credit Risk
- Risk of Government Securities
- Risk of Rated and Unrated Securities
- Derivatives Risks
- Currency Risks
- Concentration Risk
- Risks of Mortgage-Backed Securities
- Risks of Asset-Backed Securities

**DERIVATIVE RISK MEASUREMENT METHODOLOGY:** Commitment Approach.

**INVESTMENT MANAGER:** Brandywine Global Investment Management, LLC.

BASE CURRENCY OF FUND: US Dollar.

### KEY INFORMATION FOR BUYING, SELLING AND EXCHANGING SHARES:14

Dealing Deadline: 4.00 pm in New York (Eastern Time) in the United States on the

relevant Dealing Day.

**Valuation Point:** 4.00 pm in New York (Eastern Time) in the United States.

Settlement: Three Business Days after the relevant Dealing Day for share

subscriptions.

Three Business Davs from receipt by the Administrator of correct

redemption documentation for share redemptions.

Business Day: A day on which the New York Stock Exchange is open for normal

business or any such other day as the Directors may determine and

notify in advance to Shareholders.

Share Class Types: See Summary of Shares table on the following page.

Fees & Expenses: See Summary of Shares table on the following page.

\_

<sup>&</sup>lt;sup>14</sup> See the Base Prospectus for more detailed information.

### **SUMMARY OF SHARES:**

|   | Class<br>A | Class<br>B   | Class<br>C | Class<br>E | Class<br>F | Class<br>R | Class<br>T | Class<br>X | Premier<br>Class | S<br>Class | LM<br>Class |  |
|---|------------|--|------------|------------|------------|------------|------------|------------|------------------|------------|-------------|--|
| Accumulating Share Classes                                      | Yes        | Yes  | Yes        | Yes        | Yes        | Yes        | Yes        | Yes        | Yes              | Yes        | Yes         |  |
| Distributing Share Classes<br>(other than Plus (e) and<br>Plus) | Yes        | Yes  | Yes        | Yes        | Yes        | Yes        | Yes        | Yes        | Yes              | Yes        | Yes         |  |
| Frequency of Dividend<br>Declarations                           |            | Daily, monthly, quarterly, semi-annually and annually. |            |            |            |            |            |            |                  |            |             |  |
| Distributing Plus (e) Share Classes                             | Yes        | No   | No         | Yes        | Yes        | Yes        | Yes        | Yes        | Yes              | Yes        | Yes         |  |
| Distributing Plus (u)<br>Share Classes                          | No         | No   | No         | No         | No         | No         | No         | Yes        | No               | No         | No          |  |
| Distributing Plus Share Classes                                 | Yes        | No   | No         | Yes        | Yes        | Yes        | Yes        | Yes        | Yes              | Yes        | Yes         |  |
| Frequency of Dividend<br>Declarations                           |            | Monthly, quarterly, semi-annually and annually.        |            |            |            |            |            |            |                  |            |             |  |
| FEES & EXPENSES   |            |  |            |            |            |            |            |            |                  |            |             |  |
| Initial Sales Charge  | 5.00%      | None   | None       | 2.50%      | None       | None       | None       | None       | None             | None       | None        |  |
| Contingent Deferred Sales<br>Charges                            | None       | 5.00%  | 1.00%      | None       | None       | None       | 3.00%      | None       | None             | None       | None        |  |
| Annual Management Fee   | 0.80%      | 1.05%  | 1.30%      | 1.40%      | 0.55%      | 0.60%      | 0.80%      | 0.30%      | 0.30%            | 0.20%      | None        |  |
| Annual Shareholder<br>Services Fee                              | 0.15%      | 0.15%  | 0.15%      | 0.15%      | None       | 0.15%      | 0.15%      | 0.15%      | None             | None       | None        |  |
| Annual Supplemental<br>Distribution Fee                         | None       | None   | None       | None       | None       | None       | 1.00%      | None       | None             | None       | None        |  |
| Annual Administration and Depositary Fee                        | 0.15%      | 0.15%  | 0.15%      | 0.15%      | 0.15%      | 0.15%      | 0.15%      | 0.15%      | 0.15%            | 0.15%      | 0.15%       |  |

| OTHER INFORMATION                      |  |
|--|--|
| Currency Denomination                  | US Dollars (US\$); Euro (€); Pound Sterling (GBP); Singapore Dollars (SGD); Australian Dollars (AUD); Swiss Francs (CHF); Japanese Yen (JPY); Norwegian Kroner (NOK); Swedish Kronor (SEK); Hong Kong Dollars (HKD); Canadian Dollars (CAD); offshore Chinese renminbi (CNH); New Zealand Dollars (NZD); Korean Won (KRW); Polish Zloty (PLN); Hungarian Forint (HUF); Czech Koruna (CZK). |
|  | Share classes in the currencies other than Base Currency are available in unhedged or hedged versions. Some share class letter types are not available in every currency variation – see Schedule IX of the Base Prospectus for details.   |
| Minimum Subscription<br>Amounts        | Please refer to Schedule IX of the Base Prospectus.  |
| Share Class Eligibility & Restrictions | Please refer to Schedule V of the Base Prospectus.   |
| Initial Offer Period                   | The initial offer period for each new and/or unlaunched Share Class shall begin at 9.00am (Irish time) on 2 November 2023 and shall end at 4.00pm New York (Eastern Time) on 1 May 2024 or such other date as the Directors may determine, in accordance with the requirements of the Central Bank.  |
| Initial Offer Price                    | Please refer to the section of the Base Prospectus entitled "Administration of the Company – Minimum Subscription Amounts and Initial Offer Prices".   |

## Fund Supplement for the FTGF Brandywine Global High Yield Fund

This Supplement is dated 21 February 2023.

This Supplement contains information specific to the FTGF Brandywine Global High Yield Fund (the "Fund"), a sub-fund of Franklin Templeton Global Funds plc. The Company is an umbrella fund with segregated liability between sub-funds. This Supplement forms part of and should be read in conjunction with the latest Base Prospectus.

#### **INVESTMENT OBJECTIVE AND POLICIES:**

Investors should note that an investment in the Fund should not constitute a substantial proportion of an investment portfolio and may not be appropriate for all investors.

The Fund's primary investment objective is to generate high levels of income. The generation of capital gains is a secondary objective.

The Fund invests at all times at least 80% of its Net Asset Value in corporate debt securities considered high yielding by the Investment Manager and listed or traded on Regulated Markets located anywhere in the world, as set out in Schedule III of the Base Prospectus, including direct investment or indirect investment through derivatives on such securities, provided that the Fund invests at least 70% of its Net Asset Value directly in such securities. Higher yields are generally available from securities rated BB+ or lower by S&P, or Ba1 or lower by Moody's, or the equivalent or lower from another NRSRO, or if unrated deemed by the Investment Manager to be of comparable quality. Debt securities rated below Investment Grade are deemed by ratings agencies to be predominantly speculative with respect to the issuer's capacity to pay interest and repay principal and may involve major risk of exposure to adverse conditions. The Fund may invest in debt securities rated as low as C by Moody's or D by S&P, which ratings indicate that the obligations are highly speculative and may be in default or in danger of default as to principal and interest. The Investment Manager does not rely solely on the ratings of rated securities in making investment decisions, but instead uses a quantitative and qualitative process to determine which securities offer value. Factors that help determine which corporate debt securities offer value include the strength of the sovereign economy of the issuer, relative value of the currency of the securities, the quality of the issuer's business model, the position of the securities in the capital structure of the issuer, the quality of the covenants in the securities, and the likely recovery rate on the securities in the event of stress. The Investment Manager's investment approach incorporates analysis of material environmental, social and governance (ESG) issues that may impact an investment's performance. When assessing a government issuer, the Investment Manager will particularly consider governance issues such as the rule of law, level of corruption, business freedom and protection of property rights in that country, and poor standards regarding any of these factors can reduce the attractiveness of the issuer. Regarding corporate issuers, the Investment Manager evaluates governance structures and positions on environmental and social issues. The Investment Manager uses this evaluation to identify legal, regulatory, product and reputational risk. The Investment Manager's ESG assessment of an issuer is an important but not necessarily determining factor in the overall investment assessment. Thus, the Fund may invest in an issuer despite a relatively weak ESG assessment or conversely may not invest in or hold an issuer despite a strong ESG assessment. The Fund may invest all of its net assets in securities issued in Emerging Market Countries.

The Fund will not directly short securities but instead may as part of its investment strategy hold short positions exclusively through derivatives (including credit default swaps) on currencies, interest rates or bonds.

The types of debt securities in which the Fund may invest include: debt securities issued or guaranteed by national governments, their agencies, instrumentalities and political sub-divisions; debt securities of supranational organisations such as freely transferable promissory notes, bonds and debentures; corporate debt securities, including freely transferable promissory notes; convertible and non-convertible notes; contingent convertible bonds (a maximum of 5% of the Fund's Net Asset Value may be invested in contingent convertible bonds), commercial paper, certificates of deposits, and bankers acceptances issued by industrial, utility, finance, commercial banking or bank holding company organisations; structured notes that are transferable securities whose underlying exposure may be to

fixed income securities (the structured notes in which the Fund may invest may contain embedded derivatives, and the Fund may be leveraged as a result, subject to the overall leverage limits set forth below); mortgage-backed and asset-backed securities that are structured as debt securities (the mortgage-backed and asset-backed securities in which the Fund may invest will not contain embedded derivatives); securitised participations in loans that are transferable securities; Eurodollar bonds and Yankee dollar instruments (including senior and subordinated notes); and Rule 144A securities. These debt securities may contain any type of interest rate payment or reset terms, including fixed rate, adjustable rate, zero coupon, contingent, deferred, payment-in-kind and those with auction rate features.

The Fund may invest in aggregate up to 20% of its Net Asset Value in Money Market Instruments listed or traded on a Regulated Market and debt securities, of the types listed above, which are not listed or traded on a Regulated Market, provided however that a maximum of 10% of the Fund's Net Asset Value may be invested in securities not listed or traded on a Regulated Market. A maximum of 20% of the Fund's Net Asset Value may be invested in convertible debt securities. Up to 20% of the Fund's Net Asset Value may be invested in preferred shares. A maximum of 20% may be invested in equity securities, including warrants (a maximum of 15% of the Fund's Net Asset Value may be invested in warrants). A maximum of 10% of the Fund's Net Asset Value may be invested in units or shares of other collective investment schemes within the meaning of Regulation 68(1)(e) of the UCITS Regulations. The purpose of such investments will be to gain exposure to the types of investments described herein.

The Investment Manager may take full advantage of the entire range of maturities and durations when purchasing debt securities for the Fund, and may adjust the average duration of the Fund's portfolio investments from time to time, depending on its assessment of the relative yields of securities of different maturities and durations and their expectations of future changes in interest rates. The average weighted duration of the Fund is expected to range from 1 to 10 years.

The Fund may invest (whether for investment purposes or the purposes of efficient portfolio management) in certain types of derivatives, as described in the "Investment Techniques and Instruments and Financial Derivative Instruments" section in the Base Prospectus, including options, futures and options on futures, swaps, including credit default swaps and total return swaps, and forward currency exchange contracts. Where the Fund uses derivatives, it will do so to gain or hedge exposure to currencies or interest rates or credit risk. The Investment Manager intends to employ an active currency strategy. Please see "Currency Transactions" for further information with respect to techniques and instruments which may be employed by the Fund. With regard to currency exposure, at the time of purchase the Fund may not be net short any currency, or long more than 105% of the Net Asset Value of the Fund.

The Fund will not be leveraged, including any synthetic short positions, in excess of 100% of its Net Asset Value. Subject to this limit, the Fund is expected to have net long exposure. The Fund may have long positions (including derivatives) of up to 200% of its Net Asset Value, and the Fund may have short derivative positions of up to 100% of its Net Asset Value, as calculated using the commitment approach. The Fund may take long derivatives positions in any of the assets described in these investment policies (including derivatives on indices (which meet the eligibility requirements of the Central Bank) comprised of such assets). The Fund may take short investment positions in currencies, interest rates or bonds deemed to be overvalued based on the -Investment Manager's quantitative and qualitative research process. The Fund may also take short positions to hedge long positions in currencies, interest rates and bonds, in order to try to mitigate volatility and preserve the value of the Fund. The Fund will not take direct short positions on individual securities. Derivatives, in general, involve special risks and costs and may result in losses to the Fund. For a fuller description of the risks involved, please see the section entitled "Risk Factors".

The Fund may have exposure to Reverse Repurchase Agreements for efficient portfolio management purposes and subject to the requirements of the Central Bank. The Fund's maximum exposure to total return swaps and SFTs, based on the notional value of such instruments, is 100% of its Net Asset Value, though the Fund is not currently expected to invest in such instruments.

Investors' attention is drawn to the section entitled "Further Information on the Securities in Which the Funds May Invest" in the Base Prospectus.

**BENCHMARK:** The Fund's benchmark index is the Bloomberg Global High Yield Index (the "Benchmark"). The Fund is actively managed. The Investment Manager seeks to outperform the

Benchmark over a complete economic cycle of several years. There is no guarantee that this will be achieved. The Benchmark does not constrain how the Investment Manager manages the Fund.

FUND CATEGORY: Fixed Income Fund.

**PROFILE OF A TYPICAL INVESTOR:** The Fund could be a suitable investment for investors who are looking to invest in a fund that is seeking high levels of income and who are willing to accept fluctuations (sometimes significant) in the Net Asset Value per Share of the Fund. The Fund is suitable for medium to long-term investors.

### **PRIMARY RISKS:** The Fund's primary risks are:

- · Risks of Debt Securities
  - Interest Rate Risk
  - o Liquidity Risk
  - Credit Risk
  - Risk of Government Securities
  - Risk of High Yield Securities
  - Risk of Rated and Unrated Securities
- Risks of Emerging Markets
- Custody and Settlement Risks
- Derivatives Risks
- Risks of Mortgage-Backed Securities
- Risks of Asset-Backed Securities
- Currency Risks
- Risks of Convertible Securities

### **DERIVATIVE RISK MEASUREMENT METHODOLOGY:** Commitment approach.

**INVESTMENT MANAGER:** Brandywine Global Investment Management, LLC.

BASE CURRENCY OF FUND: US Dollar.

### KEY INFORMATION FOR BUYING, SELLING AND EXCHANGING SHARES:15

Dealing Deadline: 4.00 pm in New York (Eastern Time) in the United States on the relevant

Dealing Day.

**Valuation Point:** 4.00 pm in New York (Eastern Time) in the United States.

Settlement: Three Business Days after the relevant Dealing Day. Three Business Days

from receipt by the Administrator of correct redemption documentation.

Business Day: A day on which the New York Stock Exchange is open for normal business or

any such other day as the Directors may determine and notify in advance to

Shareholders.

**Share Class Types:** See Summary of Shares table on the following page.

**Fees & Expenses:** See Summary of Shares table on the following page.

<sup>&</sup>lt;sup>15</sup> See the Base Prospectus for more detailed information.

### **SUMMARY OF SHARES:**

|  | Class A   | Class F  | Class T  | Class X   | Premier<br>Class                                     | S Class  | LM Class                                      |  |  |  |  |  |
|--|---|--|--|---|--|--|---|--|--|--|--|--|
| Accumulating Share Classes                                   | Yes   | Yes  | Yes  | Yes   | Yes  | Yes  | Yes   |  |  |  |  |  |
| Distributing Share Classes<br>(other than Plus (e) and Plus) | Yes   | Yes  | Yes  | Yes   | Yes  | Yes  | Yes   |  |  |  |  |  |
| Frequency of Dividend Declarations                           | Daily, monthly, quarterly, semi-annually, annually.                               |  |  |   |  |  |   |  |  |  |  |  |
| Distributing Plus (e) Share Classes                          | Yes   | Yes  | Yes  | Yes   | Yes  | Yes  | Yes   |  |  |  |  |  |
| Distributing Plus Share Classes                              | Yes   | Yes  | Yes  | Yes   | Yes  | Yes  | Yes   |  |  |  |  |  |
| Frequency of<br>Dividend Declarations                        | Monthly, qua  | Monthly, quarterly, semi-annually and annually.                  |  |   |  |  |   |  |  |  |  |  |
| FEES & EXPENSES  | _   |  |  |   |  |  |   |  |  |  |  |  |
| Initial Sales Charge   | 5.00%   | None   | None   | None  | None   | None   | None  |  |  |  |  |  |
| Contingent Deferred Sales Charges                            | None  | None   | 3.00%  | None  | None   | None   | None  |  |  |  |  |  |
| Annual Management Fee  | 1.10%   | 0.75%  | 1.10%  | 0.55%   | 0.55%  | 0.45%  | None  |  |  |  |  |  |
| Annual Shareholder Services Fee                              | 0.15%   | None   | 0.15%  | 0.15%   | None   | None   | None  |  |  |  |  |  |
| Annual Supplemental Distribution<br>Fee                      | None  | None   | 1.00%  | None  | None   | None   | None  |  |  |  |  |  |
| Annual Administration and Depositary Fee                     | 0.15%   | 0.15%  | 0.15%  | 0.15%   | 0.15%  | 0.15%  | 0.15%   |  |  |  |  |  |
| OTHER INFORMATION  |   |  |  |   |  |  |   |  |  |  |  |  |
| Currency Denominations                                       | US Dollars (U<br>(AUD); Swiss F<br>Hong Kong Do<br>Dollars (NZD);<br>(HUF); Czech | Francs (CHF);<br>Illars (HKD); C<br>Korean Won (<br>Koruna (CZK) | Japanese Yen<br>anadian Dollar<br>KRW); Polish | (JPY); Norweg<br>s (CAD); offsho<br>Zloty (PLN); So | gian Kroner (No<br>ore Chinese re<br>outh African Ra | OK); Swedish I<br>nminbi (CNH);<br>and (ZAR); Hu | Kronor (SEK)<br>New Zealand<br>ngarian Forint |  |  |  |  |  |
|  | Share classes<br>versions. Som<br>IX of the Base                                  | e share class l  | etter types are                                |   |  |  |   |  |  |  |  |  |
| Minimum Subscription Amounts                                 | Please refer to   | Schedule IX  | of the Base Pro                                | ospectus.   |  |  |   |  |  |  |  |  |
| Share Class Eligibility & Restrictions                       | Please refer to   | Schedule V o   | f the Base Pro                                 | spectus.  |  |  |   |  |  |  |  |  |
| Initial Offer Period   | The initial offer<br>on 22 February<br>other date as t                            | y 2023 and sh  | all end at 4.00                                | pm New York   | (Eastern Time)                                       | on 21 August                                     | 2023 or such                                  |  |  |  |  |  |
| Initial Offer Price  | Please refer to<br>Subscription A   |  |  |   | "Administration                                      | of the Compa                                     | ny – Minimum                                  |  |  |  |  |  |

### Fund Supplement for the FTGF Brandywine Global Income Optimiser Fund

This Supplement is dated 29 April 2024.

This Supplement contains information specific to the FTGF Brandywine Global Income Optimiser Fund (the "Fund"), a sub-fund of Franklin Templeton Global Funds plc. The Company is an umbrella fund with segregated liability between sub-funds. This Supplement forms part of and should be read in conjunction with the latest Base Prospectus.

Prospective investors should refer to the annex to this Supplement regarding the Fund's environmental and / or social characteristics.

**INVESTMENT OBJECTIVE AND POLICIES**: Investors should note that an investment in the Fund should not constitute a substantial proportion of an investment portfolio and may not be appropriate for all investors.

The Fund's investment objective is to maximise income yield in all market conditions while preserving capital.

The Fund invests in: (i) debt securities and convertible securities that are listed or traded on Regulated Markets located anywhere in the world, as set out in Schedule III of the Base Prospectus; (ii) units or shares of other collective investment schemes within the meaning of Regulation 68(1)(e) of the UCITS Regulations; and (iii) derivatives providing exposure to any or all of the following: debt securities, interest rates, currencies and indices (including fixed income and commodity indices) meeting the eligibility requirements of the Central Bank. The Fund invests at least 70% of its Net Asset Value in debt securities and derivatives providing exposure to debt securities. The Fund will invest at least 85% of its Net Asset Value in US Dollars. However, when opportunities are available this may from time to time be a minimum of 80% in US Dollars.

The Investment Manager seeks to achieve the investment objective by allocating the Fund's assets into what the Investment Manager considers the most attractive, risk-adjusted, high real yielding sectors throughout the Business Cycle, and by using derivatives to protect capital and mitigate credit, currency and duration risks. The Investment Manager's investment approach combines a top-down analysis of macroeconomic conditions with a bottom-up fundamental analysis to identify what the Investment Manager considers the most attractive valuations during a Business Cycle. By using a value-oriented, global investing approach, the Investment Manager seeks to maximise the Fund's income through country, currency, sector, quality and security selection.

### **ENVIRONMENTAL, SOCIAL AND GOVERNANCE FACTORS:**

Alongside traditional financial and economic analyses, the Investment Manager integrates an evaluation of the potential impacts of material environmental, social, governance ("ESG") factors on an issuer, to determine whether, in the Investment Manager's view, an issuer's ESG practices present a financial opportunity or risk for an investment. This ESG integration will include qualitative research and may also include data driven risk analysis.

In addition to the integration of ESG factors, the Investment Manager utilises a multifaceted approach to assign environmental and social ratings to at least 90% of the Fund's portfolio. This process is largely quantitative and utilizes data sources provided by third parties. Qualitative research for countries includes but is not limited to information derived from various third-party sources such as sell-side research, non-governmental agency reports, national agencies, supranational agencies, news sources, and country reported data and information. For companies, qualitative research includes but is not limited to third-party and sell-side research, information available on trading platforms, news, company reported data and information such as earnings calls, financial statements, and sustainability/ESG/CSR reports. This data is used for ESG scoring, to identify material risks, candidates for engagement, track progress on issuers, and ultimately make portfolio management decisions. The results of this analysis form the basis for portfolio exclusion where the bottom decile, as defined by the environmental and social factors issuers, of the investable universe will be screened out The Fund will not invest in

the securities of an issuer with significant direct involvement as clarified in the annex to this Supplement, and as determined by the Investment Manager, in the following:

- tobacco
- thermal coals
- nuclear energy
- controversial weapons including nuclear weapons
- adult entertainment

The Fund will not invest in any issuer if the issuer:

- is assessed as 'fail' under the United Nations Global Compact; or
- is a sovereign issuer identified in the United Nations Security Council Sanctions or as a highrisk jurisdiction by the Financial Action Task Force.

#### Additionally:

- Issuers in the lowest scoring 10% (the bottom decile) are excluded from the investable universe
  as a result of the ratings methodology deployed. The promotion of E and S factors is achieved
  via this exclusion.
- The Investment Manager will seek engagement with those issuers of securities in the 10-20% worst scoring (second lowest decile) if such securities are selected for inclusion in the Fund.
- Up to 90% of total portfolio holdings are tracked and monitored for environmental and social factor deterioration or improvements.

The Investment Manager will perform a screen of the Fund's investable universe via the multifaceted approach to identify securities for exclusion (bottom decile). As mentioned above, the Investment Manager will seek engagement with issuers of securities scoring in the second lowest decile of the investment universe, where such securities are selected for inclusion in the Fund. In addition to this, the Investment Manager will monitor current holdings for deterioration and improvement for Environmental and Social factors (as described in the section of the Prospectus entitled "Sustainability Risk).

In terms of sovereign issuers, the ESG analysis framework covers a wide range of ESG factors using a 60+ input ESG scoring methodology and those factors include but are not limited to: deforestation and land usage/conservation, climate change vulnerability, overall greenhouse gas emissions, reliance on fossil fuel exports, water usage, civil and political rights, private sector oversight and regulation, particularly with respect to safety.

Regarding corporate issuers, the Investment Manager evaluates environmental and social issues that include but are not limited to: carbon emissions and greenhouse gas emissions, water usage and conservation.

Generally, the Investment Manager may seek to engage with issuers in the Fund's portfolio (including, without limitation, through interaction with corporate management teams, investor relations and sustainability teams, government officials, and policymakers) regarding their environmental and social performance. Environmental and social performance is measured quantitatively when data is available, and also through qualitative research. After periodic engagement with, and reassessment of the ESG score of an issuer, the Investment Manager may reduce or eliminate the Fund's exposure to that issuer.

There is a benchmark already assigned and used for performance comparison for the Fund (please see section headed "Benchmark") and not for the purpose of determining whether the Fund is aligned with the ESG characteristics set out above.

**TAXONOMY REGULATION:** The Fund promotes environmental characteristics and is classified as an Article 8 pursuant to the Sustainable Finance Disclosure Regulation ((EU) 2019/2088).

The investments underlying the Fund do not take into account the EU criteria for environmentally sustainable economic activities, including enabling or transitional activities, within the meaning of the Taxonomy Regulation at this time and, therefore, there may be zero investments whose economic activities qualify as environmentally sustainable economic activities under the Taxonomy Regulation. However, in line with its ESG methodology, the Fund may hold investments that seek to contribute to climate change mitigation and climate change adaptation.

Investors should note that the "do no significant harm" principle under Taxonomy Regulation applies only to those investments underlying the Fund that take into account the EU criteria for environmentally sustainable economic activities. The investments underlying the remaining portion of the Fund do not take into account the EU criteria for environmentally sustainable economic activities under the Taxonomy Regulation.

The Fund may invest extensively in certain types of derivatives whether for investment purposes or the purposes of efficient portfolio management, as described in the "Investment Techniques and Instruments and Financial Derivative Instruments" section of the Base Prospectus, including, but not limited to, options, futures and options on futures, forward currency exchange contracts and warrants. The Fund may also use swaps, including but not limited to interest rate, total return and inflation swaps. To the extent that the Fund uses derivatives, and subject to the limit set out here, it will do so to gain exposure to any or all of the following: debt securities, interest rates, currencies, indices (including fixed income and commodity indices) which meet the eligibility requirements of the Central Bank. With respect to such asset types, the Fund may take short derivative positions, or long derivative positions where direct purchase would not be possible or would be less efficient.

Derivatives, in general, involve special risks and costs and may result in losses to the Fund. For a fuller description of the risks involved, please see the section entitled "Risk Factors" in the Base Prospectus.

The market risk of the Fund will be measured using the value-at-risk ("VaR") methodology. The absolute VaR of the Fund will not exceed 20% of the Fund's Net Asset Value. Investors should note that VaR is a risk measurement tool that makes certain assumptions, which could prove wrong, and has inherent limitations. Funds using VaR may still have substantial losses. When deemed appropriate by the Investment Manager, the Fund may hold short positions, on individual securities, credit indices, currencies and/or interest rates. The Fund will not directly short securities but instead will hold any short positions through derivatives of the types described above.

It is anticipated that under normal market conditions, the Fund may be leveraged up to 500% of the Fund's Net Asset Value, with potentially all or a significant portion of such exposure being generated by short positions. Under exceptional circumstances, the Fund may be leveraged up to 700% of its Net Asset Value, with potentially all or a significant portion of such exposure being generated by short positions. Exceptional circumstances may include periods characterised by: (i) lack of liquidity, particularly in securities listed, traded or dealt on a Regulated Market, such that the Investment Manager alternatively seeks exposure in derivative markets; (ii) volatility whereby the Investment Manager seeks to hedge or be opportunistic while respecting the investment policies and restrictions applicable to the Fund; (iii) imperfect correlations and unanticipated market conditions. Derivatives can vary in efficiency and those that correspond to short-date maturities or are short-term maturity instruments are generally less efficient than those with longer-dated maturities or which are long-term maturity instruments. When very short-term/dated instruments are used, comparatively higher leverage values will result. The Investment Manager does not expect allocations to extreme short-term/dated instruments to be central to achieving the Fund's objective, but they may be used. The Fund has high leverage limits. If it uses a high amount of leverage, especially the higher amount permitted in exceptional circumstances, it may have greater losses than would have occurred absent the high leverage.

The Fund may not invest more than 10% of its Net Asset Value in units or shares of other collective investment schemes within the meaning of Regulation 68(1)(e) of the UCITS Regulations, and such investments will be for the purposes of gaining exposure to the types of instruments described herein or otherwise to pursue the investment objective and policy of the Fund. The Fund may invest in debt securities issued or guaranteed by national governments and their agencies, instrumentalities and political sub-divisions (as well as the agencies and instrumentalities of such sub-divisions); STRIPS and inflation index-linked securities; and debt securities of supranational organisations such as freely transferable promissory notes, bonds and debentures; corporate debt securities such as freely transferable promissory notes, debentures, fixed and floating rate bonds, zero coupon bonds, non-convertible notes, contingent convertible bonds (a maximum of 5% of the Fund's Net Asset Value may be invested in contingent convertible bonds), commercial paper, certificates of deposit, and bankers' acceptances issued by industrial, utility, finance, commercial banking or bank holding company organisations; structured notes that are transferable securities, whose underlying exposure will be to fixed income securities, provided that the Fund would be permitted to invest directly in such underlying fixed income securities; securitised participations in loans that are transferable securities; mortgage-

backed securities that are structured as debt securities. The Fund may invest up to 10% of its Net Asset Value in collateralised loan obligations. (The structured notes and mortgage-backed securities in which the Fund may invest will not contain embedded derivatives.) Reverse Repurchase Agreements which will have debt securities as the underlying instruments may be utilised for efficient portfolio management purposes. Except to the extent permitted by the UCITS Regulations, the securities in which the Fund will invest will be listed or traded on a Regulated Market located anywhere in the world, as set out in Schedule III of the Base Prospectus.

The Fund may purchase unsecuritised participations in or assignments of floating rate mortgages or other commercial loans that are liquid and will provide for interest rate adjustments at least every 397 days and which may be secured by real estate or other assets. These participations may be interests in, or assignments of, the loan and may be acquired from banks or brokers that have made or the loan or members of the lending syndicate. Such participations, combined with any other investments that are subject to Clause 2.1 in Schedule II.A. of the Base Prospectus, will not exceed 10% of the Net Asset Value of the Fund in the aggregate.

The Investment Manager employs an actively managed strategy to invest in a combination of Investment Grade and high yield bonds. Higher yields are generally available from securities rated BB+ or lower by S&P or its equivalent as rated by another NRSRO.

The Investment Manager intends to employ an active currency strategy, which forms a significant part of the Investment Manager's overall investment strategy. Please see "Currency Transactions" section in the Base Prospectus for further information with respect to techniques and instruments which may be employed by the Fund. With regard to currency exposure, the Fund may be net long or net short any currency, by using forward currency exchange contracts or other eligible currency derivatives, provided that the aggregate net short exposure to currencies other than the US Dollar will not exceed 100% of the Net Asset Value, and the aggregate net long exposure to all currencies will not exceed 200% of the Net Asset Value. The Investment Manager will calculate leverage using the sum of the notionals of the derivatives held by the Fund.

The Fund's maximum exposure to total return swaps and SFTs, based on the notional value of such instruments, is 100% of its Net Asset Value, though the Fund is not currently expected to invest in such instruments.

Investors' attention is drawn to the section entitled "Further Information on the Securities in Which the Funds May Invest" in the Base Prospectus.

**BENCHMARK:** The Fund's benchmark index is the FTSE 3-month US Treasury Bill Index (the "Benchmark"). The Fund is actively managed. The Fund uses the Benchmark for performance comparison purposes only. The Benchmark does not constrain how the Investment Manager manages the Fund.

FUND CATEGORY: Fixed Income Fund.

**PROFILE OF A TYPICAL INVESTOR:** The Fund could be a suitable investment for investors who are looking to invest in a fund that is seeking to maximise income yield in all market conditions, as well as to preserve capital, and who are willing to accept fluctuations (sometimes significant) in the Net Asset Value per Share of the Fund. The Fund is suitable for medium to long-term investors.

#### **PRIMARY RISKS:** The Fund's primary risks are:

- Risks of Debt Securities
  - o Interest Rate Risk
  - Liquidity Risk
  - Credit Risk
  - Risk of Government Securities
  - Risk of High Yield Securities
  - Risk of Rated and Unrated Securities
- Risks of Emerging Markets
- · Custody and Settlement Risks

- Derivatives Risks
- Risks of Mortgage-Backed Securities
- Risks of Asset-Backed Securities
- Currency Risks
- Sustainability Risk
- Risks of Convertible Securities

**DERIVATIVE RISK MEASUREMENT METHODOLOGY:** Value at risk.

**INVESTMENT MANAGER:** Brandywine Global Investment Management, LLC.

BASE CURRENCY OF FUND: US Dollar.

#### **KEY INFORMATION FOR BUYING, SELLING AND EXCHANGING SHARES:** 16

Dealing Deadline: 4.00 pm in New York (Eastern Time) in the United States on the relevant

Dealing Day.

**Valuation Point:** 4.00 pm in New York (Eastern Time) in the United States.

Settlement: Three Business Days after the relevant Dealing Day. Three Business Days

from receipt by the Administrator of correct redemption documentation.

Business Day: A day on which the New York Stock Exchange is open for normal business or

any such other day as the Directors may determine and notify in advance to

Shareholders.

**Share Class Types:** See Summary of Shares table on the following page.

**Fees & Expenses:** See Summary of Shares table on the following page.

 $<sup>^{\</sup>rm 16}$  See the Base Prospectus for more detailed information.

## **SUMMARY OF SHARES:**

| SHARE CLASSES   |   | ſ  |   |   |   |  |                                   |                                  |                                   |   |                                  |                       |                         |                       |
|---|---|--|---|---|---|--|-----------------------------------|----------------------------------|-----------------------------------|---|----------------------------------|-----------------------|-------------------------|-----------------------|
|   | Class<br>A                                | Class<br>B                                     | Class<br>C                                    | Class<br>E                                    | Class<br>F  | Class                                    | Class<br>R                        | Class<br>T                       | Class<br>X                        | Premier<br>Class  | S<br>Class                       | Class<br>P1           | Class<br>P2             | LM<br>Class           |
| Accumulating<br>Share Classes                                   | Yes                                       | Yes  | Yes   | Yes   | Yes   | Yes                                      | Yes                               | Yes                              | Yes                               | Yes   | Yes                              | Yes                   | Yes                     | Yes                   |
| Distributing Share<br>Classes (other than<br>Plus (e) and Plus) | Yes                                       | Yes  | Yes   | Yes   | Yes   | Yes                                      | Yes                               | Yes                              | Yes                               | Yes   | Yes                              | Yes                   | Yes                     | Yes                   |
| Frequency of<br>Dividend<br>Declarations                        | Daily, m<br>annually                      |  | uarterly, s                                   | emi-annı                                      | ually, ann  | ually (exc                               | cept for C                        | lass J Di                        | stributing                        | Shares: mo  | nthly, qua                       | arterly, se           | mi-annua                | lly and               |
| Distributing Plus (e)<br>Share Classes                          | Yes                                       | No   | No  | Yes   | Yes   | Yes                                      | Yes                               | Yes                              | Yes                               | Yes   | Yes                              | Yes                   | Yes                     | Yes                   |
| Distributing Plus (u)<br>Share Classes                          | No  | No   | No  | No  | No  | No                                       | No                                | No                               | Yes                               | No  | No                               | No                    | No                      | No                    |
| Distributing Plus<br>Share Classes                              | Yes                                       | No   | No  | Yes   | Yes   | No                                       | Yes                               | Yes                              | Yes                               | Yes   | Yes                              | Yes                   | Yes                     | Yes                   |
| Frequency of<br>Dividend<br>Declarations                        | Monthly                                   | , quarterly                                    | y, semi-a                                     | nnually a                                     | nd annua  | illy.                                    |                                   |                                  |                                   |   |                                  |                       |                         |                       |
| FEES & EXPENSES   | ;   |  |   |   |   |  |                                   |                                  |                                   |   |                                  |                       |                         |                       |
| Initial Sales Charge  | 5.00%                                     | None   | None  | 2.50%   | None  | None                                     | None                              | None                             | None                              | None  | None                             | None                  | None                    | None                  |
| Contingent<br>Deferred Sales<br>Charges                         | None                                      | 5.00%  | 1.00%   | None  | None  | None                                     | None                              | 3.00%                            | None                              | None  | None                             | None                  | None                    | None                  |
| Annual<br>Management Fee  | 1.10%                                     | 1.35%  | 1.60%   | 1.70%   | 0.80%   | 0.45%                                    | 0.70%                             | 1.10%                            | 0.45%                             | 0.45%   | 0.45%                            | 0.45%                 | 0.35%                   | None                  |
| Annual<br>Shareholder<br>Services Fee                           | 0.15%                                     | 0.15%  | 0.15%   | 0.15%   | None  | None                                     | 0.15%                             | 0.15%                            | 0.15%                             | None  | None                             | None                  | None                    | None                  |
| Annual<br>Supplemental<br>Distribution Fee                      | None                                      | None   | None  | None  | None  | None                                     | None                              | 1.00%                            | None                              | None  | None                             | None                  | None                    | None                  |
| Annual<br>Administration and<br>Depositary Fee                  | 0.15%                                     | 0.15%  | 0.15%   | 0.15%   | 0.15%   | 0.15%                                    | 0.15%                             | 0.15%                            | 0.15%                             | 0.15%   | 0.15%                            | 0.15%                 | 0.15%                   | 0.15%                 |
| OTHER INFORMAT  | ION                                       |  |   |   |   |  |                                   |                                  |                                   |   |                                  |                       |                         |                       |
| Currency<br>Denominations                                       | Japanes<br>offshore<br>Hungari<br>Share c | se Yen (C<br>Chinese<br>an Forint<br>lasses in | IPY); Noi<br>renminb<br>(HUF); C<br>the curre | wegian h<br>i (CNH);<br>zech Kor<br>ncies oth | Kroner (N<br>Brazilian<br>runa (CZI<br>er than th | IOK); Sw<br>Real (Bl<br><).<br>ne Base ( | edish Kro<br>RL); New<br>Currency | onor (SE<br>Zealand<br>available | K); Hong<br>Dollars (<br>in unhed | Australian [<br>Kong Dolla<br>NZD); Kore<br>ged or hedg<br>Prospectus | ars (HKĎ)<br>an Won<br>ed versio | ; Canadia<br>(KRW); P | an Dollar<br>olish Zlot | s (CAD);<br>ty (PLN); |
| Minimum<br>Subscription<br>Amounts                              | Please ı                                  | refer to S                                     | chedule I                                     | X of the E                                    | Base Pros   | spectus.                                 |                                   |                                  |                                   |   |                                  |                       |                         |                       |
| Share Class<br>Eligibility &<br>Restrictions                    | Please i                                  | refer to S                                     | chedule \                                     | of the B                                      | ase Pros  | pectus.                                  |                                   |                                  |                                   |   |                                  |                       |                         |                       |
| Initial Offer Period  | end at 4                                  |  | (Irish time                                   | e) on 30                                      |   |  |                                   |                                  |                                   | t 9.00 am (I<br>rectors may   |                                  |                       |                         |                       |
| Initial Offer Price   |   | efer to th                                     |   | of the Ba                                     | ase Prosp   | ectus en                                 | titled "Adı                       | ministrati                       | on of the                         | Company –   | Minimum                          | Subscrip              | otion Amo               | unts and              |

Sustainable investment means an investment in an economic activity that contributes to an environmental or social objective, provided that the investment does not significantly harm any environmental or social objective and that the investee companies follow good governance practices.

a classification system laid down in Regulation (EU) 2020/852, establishing a list of environmentally sustainable economic activities. That Regulation does not lay down a list of socially sustainable economic activities. Sustainable investments with an environmental objective might be aligned with the

Taxonomy or not.

The **EU Taxonomy** is

Product name: FTGF Brandywine Global Income Optimiser Fund

Legal entity identifier: 549300373IZ316KVU890

# Environmental and/or social characteristics

Does this financial product have a sustainable investment objective? [tick and fill in as relevant, the percentage figure represents the minimum commitment to sustainable investments] It will make a minimum of It promotes Environmental/Social (E/S) Χ characteristics and while it does not have as sustainable investments with an its objective a sustainable investment, it will environmental objective: \_\_\_% have a minimum proportion of 1% of in economic activities that sustainable investments qualify as environmentally with an environmental objective in economic sustainable under the EU activities that qualify as environmentally Taxonomy sustainable under the EU Taxonomy in economic activities that do with an environmental objective in not qualify as environmentally Χ economic activities that do not qualify as sustainable under the EU environmentally sustainable under the EU Taxonomy Taxonomy with a social objective Χ It will make a minimum of It promotes E/S characteristics, but will not sustainable investments with a make any sustainable investments social objective: \_\_\_%



# What environmental and/or social characteristics are promoted by this financial product?

The Fund promotes environmental and social characteristics using several interconnected approaches. For sovereign issuers, each country is evaluated using the Investment Manager's 60+ input methodology to assess environmental, social, and governance conditions. These factors include assessments on physical and transition climate risks, environmental conservation and waste, labour rights, education, individual and institutional freedom, women and children's rights and protections, crime, corruption and may include other characteristics from time to time reflecting the unconstrained strategy pursued by the Fund. The Investment Manager's 60+ input ESG scoring methodology is used to create portfolio and investable universe scores and rankings, with the lowest scoring 10% excluded from consideration; these scores also drive material engagement topics to address with issuers in the second lowest decile (80th- 90th percentile scores) which also include GHG emissions, a mandatory sovereign PAI.

For corporate issuers, the Investment Manager converts third-party qualitative factors into a quantitative score, and ESG pillars are weighted based on a GICS sector. These factors are based on considerations including emissions, waste, renewable energy production and usage, labour rights and protections, diversity and inclusion, and the overall effectiveness and transparency of the senior management team.

Sustainability indicators measure how the environmental or social characteristics promoted by the financial product are attained.

Principal adverse impacts are the most significant negative impacts of investment decisions on sustainability factors relating to environmental, social and employee matters, respect for human rights, anticorruption and antibribery matters.

What sustainability indicators are used to measure the attainment of each of the environmental or social characteristics promoted by this financial product?

The sustainability indicators used to measure the attainment of the environmental or social characteristics promoted by the Fund are:

- relevant PAI indicators, such as PAI #15 (GHG intensity);
- specific inputs into the ESG scoring methodology employed by the Investment Manager which align with the environmental or social characteristics promoted by the Fund; and
- the use of bond proceeds by issuers, specifically the use of proceeds of green, social, sustainable and transition bonds that meet the Fund's sustainable investments as a percentage of net assets commitment.
- What are the objectives of the sustainable investments that the financial product partially intends to make and how does the sustainable investment contribute to such objectives?

The Fund invests at least 1% of its net assets in green, sustainable, and/or social bonds which are sustainable investments. The Fund makes such investments only where the use of the proceeds of such bonds are specified by the issuer (and verified by a third party or the Investment Manager) and benefit underlying environmental or social projects such as, but not limited to:

- the transition to or use of renewable energy;
- the development of the circular economy;
- the reduction of water and greenhouse gas emissions and the impact on biodiversity;
- global development projects, especially in under-served countries and communities; and
- o the reduction of poverty and food insecurity.
- How do the sustainable investments that the financial product partially intends to make, not cause significant harm to any environmental or social sustainable investment objective?

The Investment Manager will only consider bond issuances for potential sustainable investments that are labelled green, sustainable, social and/or transition bonds.

In step one of the do no significant harm testing (DNSH), the Investment Manager will eliminate from consideration any security whose issuer is in the bottom decile according to its internal ESG score, fails the UNGC (PAI 10), or falls into an excluded sector as set out below. For securities that progress through this initial DNSH screen, step two requires the Investment Manager to consider third-party DNSH tests to determine the eligibility as a sustainable investment. If a security has progressed through the first two steps, the third and final step of DNSH testing is conducted as follows:

-Review of offering documents and labelled bond frameworks (e.g. in order to assess use of proceeds, reporting requirements, etc. at time of purchase).

-Review of corresponding mandatory and/or optional PAI indicators (e.g. in order to ensure alignment to use of proceeds from labelled bond issuance).

For sustainable investments in securities issued by government-related entities, such assupranational organisations (and such entity does not have a specific mission statement that indicates that all the activities/projects being financed are sustainable), the Investment Manager evaluates the DNSH principle at use-of-proceeds level.

How have the indicators for adverse impacts on sustainability factors been taken into account?

With respect to sustainable investments only, mandatory PAI indicators for corporates and sovereigns will be tracked, measured, and reported. The Investment Manager will assess DNSH thresholds on a fundamental, sector/industry, country, and portfolio levels to make sustainable investment decisions. The Investment Manager's policy is to engage with issuers and then divest as a last resort. The Investment Manager may divest immediately if a material short-term risk is uncovered.

How are the sustainable investments aligned with the OECD Guidelines for Multinational Enterprises and the UN Guiding Principles on Business and Human Rights? Details:

The investment manager will track OECD/UNGC violations (sourced from a third party on an automated basis) and failures; companies that fail will be excluded from the portfolio/investment universe.

The EU Taxonomy sets out a "do not significant harm" principle by which Taxonomy-aligned investments should not significantly harm EU Taxonomy objectives and is accompanied by specific EU criteria.

The "do no significant harm" principle applies only to those investments underlying the financial product that take into account the EU criteria for environmentally sustainable economic activities. The investments underlying the remaining portion of this financial product do not take into account the EU criteria for environmentally sustainable economic activities.

Any other sustainable investments must also not significantly harm any environmental or social objectives.



# Does this financial product consider principal adverse impacts on sustainability factors?

Yes, Mandatory and optional PAI indicators for issuers will be tracked, measured, and reported. as part of the second lowest decile (ninth decile) process which requires the Investment Manager to engage on topics related to a composite E/S score. Additional details on the second lowest decile are included in the section on binding commitments. The PAI indicators will be used in conjunction with the Investment Manager's scores and related KPIs in order to assess opportunity, realize improvement, and guide engagement discussions for issuers in the second lowest decile, and will help inform related investment exposures and position sizes. Typically, PAI indicators are captured in the Investment Manager's scoring. For example, the two mandatory PAI indicators (PAI #15 (GHG intensity) and PAI #16 (Investee countries subject to social violations) are included in the Investment Manager's proprietary ESG scoring methodology.



#### What investment strategy does this financial product follow?

The Fund's investment objective is to maximize income yield in all market conditions while preserving capital.

In order to achieve this, the Investment Manager employs a combination of top-down macro-oriented analysis combined with rigorous bottom-up fundamental analysis. Incorporated in this approach is an assessment of ESG factors across the investible universe. This is done via a multipronged approach that utilizes both proprietary tools and third-party vendor analytics (see below for more details). These tools and metrics may be used in isolation and/or in tandem to complement and validate one another. This is carried out on a regular basis as existing investment are re-evaluated and new investments are considered.

Alongside traditional financial and economic analyses, the Investment Manager integrates an evaluation of the potential impacts of material environmental, social, governance ("ESG") factors on an issuer, to determine whether, in the Investment Manager's view, an issuer's ESG practices present a financial opportunity or risk

The investment strategy guides investment decisions based on factors such as investment objectives and risk tolerance. for an investment. This ESG integration will include qualitative research and may also include data driven risk analysis.

In addition to the integration of ESG factors, the Investment Manager utilises a multifaceted approach to assigned environmental and social ratings to at least 90% of the Fund's portfolio. This process is largely quantitative and utilizes data sources provided by third parties. Qualitative research for countries includes but is not limited to information derived from various third-party sources such as sell-side research, non-governmental agency reports, national agencies, supranational agencies, news sources, and country reported data and information. For companies, qualitative research includes but is not limited to third-party and sell-side research, information available on trading platforms, news, company reported data and information such as earnings calls, financial statements, and sustainability/ESG/CSR reports. This data is used for ESG scoring, to identify material risks, candidates for engagement, track progress on issuers, and ultimately make portfolio management decisions. The results of this analysis form the basis for portfolio exclusion where the bottom decile, as defined by the environmental and social factors for issuers, of the investable universe will be screened out. The Fund will not invest in the securities of an issuer with significant direct involvement, as determined by the Investment Manager and set forth below, in the following:

- Controversial weapons: all companies are excluded that are involved in the production, sale and distribution of anti-personnel mines, cluster munitions, chemical, biological weapons, white phosphorus, depleted uranium weapons and nuclear weapons.
- -Tobacco: All companies are excluded that are involved in production, sale and distribution generating more than 5% of revenues from any traditional tobacco products as well as related products (e-cigarettes and next-generation tobacco/nicotine products) and supporting services (filters, smoking halls, etc).
- -Nuclear Energy: All companies are excluded that are involved involved in production, sales and distribution generating more than 5% of revenues from uranium extraction, uranium concentration, refining, conversion and enrichment, the production of nuclear fuel structures, construction and use of nuclear reactors, treatment of spent nuclear fuel, nuclear decommissioning and radioactive waste management.
- -Adult Entertainment: All companies are excluded that generate more than 5% of revenue from the production, direction, and publishing of adult entertainment materials.
- -Fossil Fuels (Thermal Coal): All companies are excluded that generate more than 10% of revenues from coal-based power generation or the mining or distribution of thermal coal generating.

The Fund will not invest in any issuer if the issuer:

- is assessed as 'fail' under the United Nations Global Compact; or
- is a sovereign issuer identified in the United Nations Security Council Sanctions or as a high-risk jurisdiction by the Financial Action Task Force.

#### Additionally:

- Issuers in the lowest scoring 10% (the bottom decile) are excluded from the investable universe as a result of the ratings methodology deployed. The promotion of E and S factors is achieved via this exclusion.
- The Investment Manager will seek engagement with those issuers of securities in the 10 20% worst scoring (second lowest decile) if such securities are selected for inclusion in the Fund.
- Up to 90% of total portfolio holdings are tracked and monitored for environmental and social factor deterioration or improvements.

The Investment Manager will perform a screen of the Fund's investable universe via the multifaceted approach to identify securities for exclusion (bottom decile). As mentioned above, the Investment Manager will seek engagement with issuers of securities scoring in the second lowest decile of the investment universe, where such securities are selected for inclusion in the Fund. In addition to this, the Investment Manager will monitor current holdings for deterioration and improvement for Environmental and Social factors (as described in the section of the Prospectus entitled "Sustainability Risk).

In terms of sovereign issuers, the ESG analysis framework covers a wide range of ESG factors that include but are not limited to: deforestation and land usage/conservation, climate change vulnerability, overall greenhouse gas emissions, reliance on fossil fuel exports, water usage, civil and political rights, private sector oversight and regulation, particularly with respect to safety.

Regarding corporate issuers, the Investment Manager evaluates environmental and social issues that include but are not limited to: carbon emissions and greenhouse gas emissions, water usage and conservation.

Generally, the Investment Manager may seek to engage with issuers in the Fund's portfolio (including, without limitation, through interaction with corporate management teams, investor relations and sustainability teams, government officials, and policymakers) regarding their environmental and social performance.

Environmental and social performance is measured quantitatively when data is available, and also through qualitative research. After periodic engagement with, and reassessment of the ESG score of an issuer, the Investment Manager may reduce or eliminate the Fund's exposure to that issuer.

What are the binding elements of the investment strategy used to select the investments to attain each of the environmental or social characteristics promoted by this financial product?

The Fund will not invest in the securities of an issuer with significant direct involvement as clarified in the section headed "What investment strategy does this investment product follow?" and, as determined by the Investment Manager, in any of the following:

- tobacco
- thermal coal
- nuclear energy
- controversial weapons including nuclear weapons
- adult entertainment

The Fund will not invest in any issuer if the issuer:

- is assessed as 'fail' under the United Nations Global Compact; or
- is a sovereign issuer identified in the United Nations Security Council Sanctions or as a high-risk jurisdiction by the Financial Action Task Force.

#### Additionally:

- Issuers in the lowest scoring 10% (the bottom decile) are excluded from the investable universe as a result of the ratings methodology deployed. The promotion of environmental or social factors is achieved via this exclusion.
- Issuers in 10-20% worst scoring (2nd lowest decile) are not excluded, rather the Investment Manager will seek engagement with issuers of securities scoring in the second lowest decile of the investment universe, where such securities are selected for inclusion in the Fund.
- Up to 90% of total portfolio holdings are tracked and monitored for environmental and social factor deterioration or improvements.

The Fund commits to investing at least 1% of its net assets in sustainable investments with an environmental/social objectives, as defined by SFDR.

What is the committed minimum rate to reduce the scope of the investments considered prior to the application of that investment strategy?

10% (bottom decile) reduction.

What is the policy to assess good governance practices of the investee companies?

Good governance will be assessed through fundamental analysis. The Fund will also track and monitor PAI indicators for corporates and sovereigns. The Fund also relies on the MSCI ESG data to identify "UNGC failures" which are companies that have a high risk of violating the UNGC principles. These companies are excluded from the investments.

Good governance practices include sound management structures, employee relations, remuneration of staff and tax compliance.



what is the a

#### What is the asset allocation planned for this financial product?

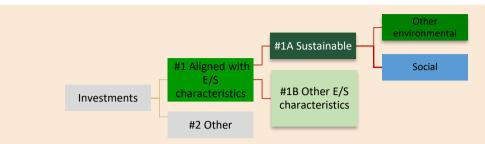
The Investment Manager employs a binding proprietary ESG methodology which is applied to a t least 90% of its current holdings. The remaining portion (<10%) is not aligned with the promoted characteristics and consists of liquid assets (ancillary liquid assets, bank deposits, money market instruments and money market funds).

Asset allocation describes the share of investments in specific assets.

Taxonomy-aligned activities are expressed as a share of:

- turnover reflecting the share of revenue from green activities of investee companies
- expenditure
  (CapEx) showing
  the green
  investments made
  by investee
  companies, e.g. for
  a transition to a
  green economy.
- operational expenditure (OpEx) reflecting green operational activities of investee companies.

Out of the Fund's portfolio segment which is aligned with the promoted environmental and/or social characteristics, the Fund undertakes a further commitment to invest a minimum of 1% of its portfolio to sustainable investments, with the portion of investments aligned with environmental and/or social characteristics



**#1 Aligned with E/S characteristics** includes the investments of the financial product used to attain the environmental or social characteristics promoted by the financial product.

**#2 Other** includes the remaining investments of the financial product which are neither aligned with the environmental or social characteristics, nor are qualified as sustainable investments.

The category **#1 Aligned with E/S characteristics** covers:

- The sub-category **#1A Sustainable** covers sustainable investments with environmental or social objectives.
- The sub-category **#1B Other E/S characteristics** covers investments aligned with the environmental or social characteristics that do not qualify as sustainable investments.
- How does the use of derivatives attain the environmental or social characteristics promoted by the financial product?

The ESG methodology is applied to the notional value of derivatives used to gain long exposure to bond futures and single-name credit derivatives.

Notional value for long positions is counted towards the ESG scoring.



# To what minimum extent are sustainable investments with an environmental objective aligned with the EU Taxonomy?

The Fund does not invest in sustainable investments with an environmental objective aligned with the EU Taxonomy.

Does the financial product invest in fossil gas and/or nuclear energy related activities that comply with the EU Taxonomy<sup>17</sup>?

|   | Yes: |               |                   |
|---|------|---------------|-------------------|
|   |      | In fossil gas | In nuclear energy |
| X | No   |               |                   |

<sup>&</sup>lt;sup>17</sup> Fossil gas and/or nuclear related activities will only comply with the EU Taxonomy where they contribute to limiting climate change ("climate change mitigation") and do not significantly harm any EU Taxonomy objective - see explanatory note in the left hand margin. The full criteria for fossil gas and nuclear energy economic activities that comply with the EU Taxonomy are laid down in Commission Delegated Regulation (EU) 2022/1214.


To comply with the EU Taxonomy, the criteria for fossil gas include limitations on emissions and switching to renewable power or low-carbon fuels by the end of 2035. For nuclear energy, the criteria include comprehensive safety and waste management rules. **Enabling activities** directly enable other activities to

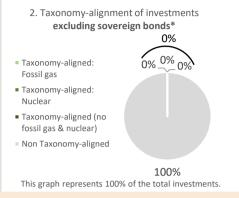
make a substantial contribution to an environmental objective. **Transitional** 

activities are activities for which low-carbon alternatives are not yet available and among others have greenhouse gas emission levels corresponding to the best performance.

are sustainable investments with an environmental objective that do not take into account the criteria for environmentally sustainable economic activities under the EU Taxonomy.

The two graphs below show in green the minimum percentage of investments that are aligned with the EU Taxonomy. As there is no appropriate methodology to determine the Taxonomy-alignment of sovereign bonds\*, the first graph shows the Taxonomy alignment in relation to all the investments of the financial product including sovereign bonds, while the second graph shows the Taxonomy alignment only in relation to the investments of the financial product other than sovereign bonds.





- For the purpose of these graphs, 'sovereign bonds' consist of all sovereign exposures
- What is the minimum share of investments in transitional and enabling activities? The Fund does not invest in transitional and enabling activities.



What is the minimum share of sustainable investments with an environmental objective that are not aligned with the EU Taxonomy?

0%. The minimum commitment to sustainable investments is 1% which can be achieved by a range of permutations, for example 1% in sustainable investments with an environmental objective not aligned with the EU Taxonomy and 0% in socially sustainable investments or vice versa.



#### What is the minimum share of socially sustainable investments?

0%. The minimum commitment to sustainable investments is 1% which can be achieved by a range of permutations, for example 0% in sustainable investments with an environmental objective not aligned with the EU Taxonomy and 1% in socially sustainable investments or vice versa.



What investments are included under "#2 Other", what is their purpose and are there any minimum environmental or social safeguards?

"#2 Other" comprises cash held on deposit and derivative instruments used for hedging and derivatives for which there are no minimum environmental or social safeguards.



Is a specific index designated as a reference benchmark to determine whether this financial product is aligned with the environmental and/or social characteristics that it promotes?

No.

How is the reference benchmark continuously aligned with each of the environmental or social characteristics promoted by the financial product?

N/A.

Reference benchmarks are indexes to measure whether the financial product attains the environmental or social characteristics that they promote. How is the alignment of the investment strategy with the methodology of the index ensured on a continuous basis?

N/A.

How does the designated index differ from a relevant broad market index?

N/A.

Where can the methodology used for the calculation of the designated index be found?

N/A.



Where can I find more product specific information online?

More product-specific information can be found on the website:

http://www.franklintempleton.ie/91037

# Fund Supplement for the FTGF Brandywine Global Opportunistic Fixed Income Fund

This Supplement is dated 21 February 2023.

This Supplement contains information specific to the FTGF Brandywine Global Opportunistic Fixed Income Fund (the "Fund"), a sub-fund of Franklin Templeton Global Funds plc. The Company is an umbrella fund with segregated liability between sub-funds. This Supplement forms part of and should be read in conjunction with the latest Base Prospectus.

**INVESTMENT OBJECTIVE AND POLICIES:** The Fund's investment objective is to maximise total return consisting of income and capital appreciation.

The Fund invests at least two-thirds of its Net Asset Value in debt securities that are listed or traded on Regulated Markets located anywhere in the world, including Emerging Market Countries, and as set out in Schedule III of the Base Prospectus.

The Fund's investments may include:

- debt securities issued or guaranteed by national governments, their agencies or instrumentalities and political sub-divisions (including inflation-protected securities);
- debt securities of supranational organisations such as freely transferable promissory notes, fixed or floating rate bonds and debentures; and
- corporate debt securities of issuers (diversified across a variety of industry sectors, including but not limited to communications, consumer, energy, financial, industrial, technology and utilities, etc.) located in or whose securities are listed or traded on Regulated Markets, including freely transferable promissory notes, debentures, fixed or floating rate bonds (including zero coupon bonds), convertible and non-convertible notes, commercial paper, certificates of deposits, and bankers acceptances issued by industrial, utility, finance, commercial banking or bank holding company organisations; and
- mortgage-backed securities (including collateralised debt obligations) and asset-backed securities; preferred shares and other open-ended collective investment schemes within the meaning of Regulation 68(1)(e) of the UCITS Regulations.

Except to the extent permitted by the UCITS Regulations, the securities in which the sub-fund will invest will be listed or traded on a Regulated Market located anywhere in the world, including Emerging Market Countries, and as set out in Schedule III of the Base Prospectus.

The Fund may purchase securities that at the time of purchase are rated below Investment Grade or if unrated deemed by the Investment Manager to be of comparable quality, so long as such purchase would not cause more than 35% of the Fund's Net Asset Value to be comprised of investments that are rated below Investment Grade or if unrated deemed by the Investment Manager to be of comparable credit quality. If a security is downgraded after its purchase by the Fund, the Fund may continue to hold such security if the Investment Manager determines that it is in the best interests of the Fund and continues to be consistent with the Fund's investment objective. See Schedule IV of the Base Prospectus for more information on the ratings of the various NRSROs.

A maximum of 10% of the Fund's Net Asset Value may be invested in units or shares of other collective investment schemes within the meaning of Regulation 68(1)(e) of the UCITS Regulations. No more than 5% of the Fund's Net Asset Value will be invested in debt securities issued by the same non-sovereign issuer.

The Fund may invest in securities denominated in local or foreign currency.

The Fund may invest in certain types of derivatives whether for investment purposes or the purposes of efficient portfolio management, as described in the "Investment Techniques and Instruments and Financial Derivative Instruments" section of the Base Prospectus, including options, swaps (including total return swaps), futures and options on futures, and forward currency exchange contracts. Where

the Fund uses derivatives, it will do so to gain or hedge exposure to currencies or interest rates. With regard to currency exposure, the Fund may not be net short any currency, or long more than 105% of the Net Asset Value of the Fund. The Fund will not directly short securities but instead may hold short positions exclusively through derivatives. The Fund will not be leveraged, including any synthetic short positions, in excess of 100% of its Net Asset Value. Subject to this limit, the Fund is expected to have net long exposure. The Fund may have long positions (including derivatives) of up to 200% of its Net Asset Value, as calculated using the commitment approach. The Fund may take long derivatives positions in any of the assets described in these investment policies (including derivatives on indices (which meet the eligibility requirements of the Central Bank) comprised of such assets). The Fund may also take short derivative positions to hedge long positions in currencies, interest rates and bonds, in order to try to mitigate volatility and preserve the value of the Fund. Derivatives, in general, involve special risks and costs and may result in losses to the Fund. For a fuller description of the risks involved, please see the section entitled "Risk Factors" in the Base Prospectus.

The Investment Manager follows a value approach to investing and therefore seeks to identify relative value in the global bond markets. The Investment Manager defines as undervalued those markets where real interest rates are high and the currency is undervalued and stable or appreciating. The Investment Manager's investment approach incorporates analysis of material environmental, social and governance (ESG) issues that may impact an investment's performance. When assessing a government issuer, the Investment Manager will particularly consider governance issues such as the rule of law, level of corruption, business freedom and protection of property rights in that country, and poor standards regarding any of these factors can reduce the attractiveness of the issuer. Regarding corporate issuers, the Investment Manager evaluates governance structures and positions on environmental and social issues. The Investment Manager uses this evaluation to identify legal, regulatory, product and reputational risk. The Investment Manager's ESG assessment of an issuer is an important but not necessarily determining factor in the overall investment assessment. Thus, the Fund may invest in an issuer despite a relatively weak ESG assessment or conversely may not invest in or hold an issuer despite a strong ESG assessment.

The Investment Manager will concentrate investments in those undervalued markets where cyclical business conditions as well as secular economic and political trends provide the best opportunity for declining interest rates and a return to lower real rates over time. The Investment Manager believes that such economic conditions provide the best potential to achieve capital appreciation. The Fund will normally hold a portfolio of debt securities of issuers located in a minimum of six countries.

The average weighed duration of the Fund's portfolio generally ranges from 1 to 10 years but for individual markets may be greater or lesser depending on the prospects for lower interest rates and the potential for capital gains.

The Fund may have exposure to Reverse Repurchase Agreements for efficient portfolio management purposes and subject to the requirements of the Central Bank. The Fund's maximum exposure to total return swaps and SFTs, based on the notional value of such instruments, is 25% of its Net Asset Value, though the Fund is not currently expected to invest in such instruments.

Investors' attention is drawn to the section entitled "Further Information on the Securities in Which the Funds May Invest" in the Base Prospectus.

Investors should note that an investment in the Fund should not constitute a substantial proportion of an investment portfolio and may not be appropriate for all investors.

**BENCHMARK:** The Fund's benchmark index is the FTSE World Government Bond Index (the "Benchmark"). The Fund is actively managed, and the Investment Manager has discretion in selecting investments within the Fund's objective and investment policies. The Investment Manager seeks to provide an average annualised return for the Fund, on a gross basis over rolling 3-year periods, equal to the return of the Benchmark plus 2%. There is no guarantee that the Investment Manager will meet its target, and the targeted return does not take into account the fees charged, which will reduce the Fund's return. The Fund is expected to have similar sector exposure as that of the Benchmark; however, the Benchmark does not constrain how the Investment Manager manages the Fund.

#### **FUND CATEGORY:** Fixed Income Fund.

**PROFILE OF A TYPICAL INVESTOR:** The Fund could be a suitable investment for investors who are looking to invest in a fund that is seeking total return over the long term through income and capital appreciation and who are willing to accept fluctuations (sometimes significant) in the Net Asset Value per share of the Fund during the short term.

#### **PRIMARY RISKS:** The Fund's primary risks are:

- Risks of Debt Securities
  - Interest Rate Risk
  - Liquidity Risk
  - o Credit Risk
  - Risk of Government Securities
  - Risk of High Yield Securities
  - Risk of Rated and Unrated Securities
- Risks of Emerging Markets
- Custody and Settlement Risks
- Derivatives Risks
- Currency Risks

**DERIVATIVE RISK MEASUREMENT METHODOLOGY:** Commitment approach.

**INVESTMENT MANAGER:** Brandywine Global Investment Management, LLC.

BASE CURRENCY OF FUND: US Dollar.

KEY INFORMATION FOR BUYING, SELLING AND EXCHANGING SHARES: 18

Dealing Deadline: 4.00 pm in New York (Eastern Time) in the United States on the relevant

Dealing Day.

Valuation Point: 4.00 pm in New York (Eastern Time) in the United States.

**Settlement:** Three Business Days after the relevant Dealing Day for Share subscriptions.

Three Business Days from receipt by the Administrator of correct redemption

documentation for Share redemptions.

Business Day: A day on which the New York Stock Exchange is open for normal business or

any such other day as the Directors may determine and notify in advance to

Shareholders.

**Share Class Types:** See Summary of Shares table on the following page.

**Fees & Expenses:** See Summary of Shares table on the following page.

232

<sup>&</sup>lt;sup>18</sup> See the Base Prospectus for more detailed information

#### **SUMMARY OF SHARES:**

|   | Class   | Class                              | Class   | Class   | Class  | Class   | Class   | Class  | Premie  | S  | LM                                    |
|---|---|------------------------------------|---|---|--|---|---|--|---|--|---------------------------------------|
|   | Α   | В                                  | С   | E   | F  | R   | Т   | X  | r Class   | Class  | Class                                 |
| Accumulating Share Classes                                | Yes   | Yes                                | Yes   | Yes   | Yes  | Yes   | Yes   | Yes  | Yes   | No   | Yes                                   |
| Distributing Share Classes (other than Plus (e) and Plus) | Yes   | Yes                                | Yes   | Yes   | Yes  | Yes   | Yes   | Yes  | Yes   | No   | Yes                                   |
| Frequency of Dividend Declarations                        |   |                                    |   | Daily, mo   | nthly, qua                                       | rterly, ser                                   | mi-annual                                       | ly, annual                                       | ly.   |  |                                       |
| Distributing Plus (e) Share Classes                       | Yes   | No                                 | No  | Yes   | Yes  | Yes   | Yes   | Yes  | Yes   | No   | Yes                                   |
| Distributing Plus (u) Share Classes                       | No  | No                                 | No  | No  | No   | No  | No  | Yes  | No  | No   | No                                    |
| Distributing Plus Share<br>Classes                        | Yes   | No                                 | No  | Yes   | Yes  | Yes   | Yes   | Yes  | Yes   | No   | Yes                                   |
| Frequency of Dividend Declarations                        | Monthly   | , quarterly                        | /, semi-ar  | nnually an  | d annuall  | y.  |   |  |   |  |                                       |
| FEES & EXPENSES   |   |                                    |   |   |  |   |   |  |   |  |                                       |
| Initial Sales Charge                                      | 5.00%   | None                               | None  | 2.50%   | None   | None  | None  | None   | None  | N/A  | None                                  |
| Contingent Deferred Sales<br>Charges                      | None  | 5.00%                              | 1.00%   | None  | None   | None  | 3.00%   | None   | None  | N/A  | None                                  |
| Annual Management Fee                                     | 1.15%   | 1.40%                              | 1.65%   | 1.75%   | 0.90%  | 0.75%   | 1.15%   | 0.65%  | 0.65%   | N/A  | None                                  |
| Annual Shareholder<br>Services Fee                        | 0.15%   | 0.15%                              | 0.15%   | 0.15%   | None   | 0.15%   | 0.15%   | 0.15%  | None  | N/A  | None                                  |
| Annual Supplemental Distribution Fee                      | None  | None                               | None  | None  | None   | None  | 1.00%   | None   | None  | N/A  | None                                  |
| Annual Administration and Custodian Fee                   | 0.15%   | 0.15%                              | 0.15%   | 0.15%   | 0.15%  | 0.15%   | 0.15%   | 0.15%  | 0.15%   | N/A  | 0.15%                                 |
| OTHER INFORMATION   | 1   |                                    |   |   |  |   |   |  |   |  |                                       |
| Currency Denominations                                    | Swiss Fr<br>Dollars (<br>Won (KI<br>(CZK).<br>Share c<br>versions | rancs (CH<br>HKD); Ca<br>RW); Poli | F); Japan<br>Inadian D<br>sh Zloty<br>the curre<br>hare class | ese Yen ( ollars (CA (PLN); So ncies oth s letter typ | JPY); Nor<br>AD); offshouth Africa<br>er than th | wegian K<br>ore renmi<br>an Rand<br>ne Base ( | roner (NC<br>nbi (CNH)<br>(ZAR); Hi<br>Currency | oK); Swed<br>); New Ze<br>ungarian<br>are availa | D); Australi ish Kronor ( aland Dolla Forint (HUF able in unh v variation - | (SEK); Ho<br>ars (NZD);<br>F); Czech<br>edged or | ng Kong<br>Korean<br>Koruna<br>hedged |
| Minimum Subscription<br>Amounts                           |   | ·                                  |   | of the Ba   | se Prosp   | ectus.  |   |  |   |  |                                       |
| Share Class Eligibility & Restrictions                    | Please r  | efer to Sc                         | hedule V  | of the Ba   | se Prospe  | ectus.  |   |  |   |  |                                       |
| Initial Offer Period                                      | on 22 Fe  | ebruary 2                          | 023 and   | shall end   | at 4.00 p  | m New Y                                       | ork (East                                       | ern Time)  | begin at 9.<br>on 21 Aug<br>nents of the                                    | just 2023  | or such                               |
| Initial Offer Price                                       |   | efer to the                        |   |   |  |   | tled "Adm                                       | inistration                                      | of the Con  | npany – N  | /linimum                              |

# Fund Supplement for the Legg Mason Brandywine Global Sovereign Credit Fund

This Supplement is dated 21 February 2023.

This Supplement contains information specific to the Legg Mason Brandywine Global Sovereign Credit Fund (the "Fund"), a sub-fund of Franklin Templeton Global Funds plc. The Company is an umbrella fund with segregated liability between sub-funds. This Supplement forms part of and should be read in conjunction with the latest Base Prospectus.

This Fund is closed to new subscriptions (including conversions into the Fund) and is in the process of being terminated.

#### **INVESTMENT OBJECTIVE AND POLICIES:**

Investors should note that an investment in the Fund should not constitute a substantial proportion of an investment portfolio and may not be appropriate for all investors.

The Fund's investment objective is to maximise total return consisting of income and capital appreciation.

The Fund invests at least two-thirds of its Net Asset Value in debt securities (such as freely transferable promissory notes, bonds and debentures) that are issued or guaranteed by national governments, their agencies or instrumentalities and political sub-divisions (and the agencies and instrumentalities of such sub-divisions) (collectively, "Governments") and that are listed or traded on Regulated Markets located anywhere in the world, including Emerging Market Countries, and as set out in Schedule III of the Base Prospectus. In selecting investments, the Investment Manager applies a macro, top-down, value-driven investment process focused on identifying currencies and interest rate valuation opportunities.

The Fund may invest up to one third of its Net Asset Value in:

- debt securities issued or guaranteed by supranational organisations, such as freely transferable promissory notes, bonds and debentures;
- short-term obligations of commercial banks, including freely transferable promissory notes, bankers' acceptances, commercial paper, certificates of deposits, deposits and bank notes;
- derivatives (as disclosed below); and
- other collective investment schemes (subject to limit disclosed below).

The Fund will not directly short securities but instead may as part of its investment strategy hold short positions exclusively through derivatives on currencies, interest rates or bonds. The Fund will not be leveraged, including any short positions, in excess of 100% of its Net Asset Value. Subject to this leverage limit and the requirements of the UCITS Regulations, there is no limit for short positions (other than for currencies, as discussed below), so short positions may be significant.

The Fund may invest in eligible securities issued or guaranteed by Governments of the following countries (subject to the limits set forth in Schedule II of the Base Prospectus):

| Argentina      | Hungary    | Romania      |
|----------------|------------|--------------|
| Australia      | India      | Russia       |
| Austria        | Indonesia  | Singapore    |
| Belgium        | Ireland    | Slovakia     |
| Brazil         | Israel     | Slovenia     |
| Canada         | Italy      | South Africa |
| Chile          | Japan      | South Korea  |
| Colombia       | Luxembourg | Spain        |
| Croatia        | Malaysia   | Sweden       |
| Cyprus         | Malta      | Switzerland  |
| Czech Republic | Mexico     | Taiwan       |

| Denmark   | Netherlands | Thailand       |
|-----------|-------------|----------------|
| Finland   | New Zealand | Turkey         |
| France    | Norway      | United Kingdom |
| Germany   | Peru        | USA            |
| Greece    | Poland      | Venezuela      |
| Hong Kong | Portugal    |                |

The Fund may only purchase debt securities that at the time of purchase are rated at least BB- by S&P, Ba3 by Moody's or the equivalent by another NRSRO. The Fund may only purchase short-term obligations that at the time of purchase are rated at least A1 by S&P, P-1 by Moody's or the equivalent by another NRSRO. The weighted average credit rating of the Fund's fixed income securities, shortterm obligations and cash will be at least A- or its equivalent (cash will be considered rated AAA). See Schedule IV of the Base Prospectus for more information on the ratings of the various NRSROs. Where securities are rated by one NRSRO, that rating shall apply. Where securities are rated by two NRSROs, the lower rating shall apply. Where securities are rated by three NRSROs, the mid of the three ratings shall apply. If that a security is downgraded after its purchase by the Fund to below B- by S&P, B3 by Moody's, or the equivalent by another NRSRO, according to the methodology outlined in the preceding sentences, the security will be sold within 6 months of the downgrade. If a security is downgraded after its purchase by the Fund to below BB- by S&P, Ba3 by Moody's or the equivalent by another NRSRO, but remains rated at least B- by S&P, B3 by Moody's, or the equivalent by another NRSRO, according to the methodology outlined in the preceding sentences, the Fund may continue to hold such security if the Investment Manager determines that it is in the best interests of the Fund and continues to be consistent with the Fund's investment objective.

The average weighted duration of the Fund's portfolio will not differ by more than 36 months from that of the Bloomberg 60/40 Sovereign Credit Index ex CNY (the "60/40 Index").

A maximum of 10% of the Fund's Net Asset Value may be invested in units or shares of other collective investment schemes within the meaning of Regulation 68(1)(e) of the UCITS Regulations. The purpose of such investments will be to gain exposure to the types of instruments described herein.

The Fund may invest in certain types of derivatives whether for investment purposes or the purposes of efficient portfolio management, as described in the "Investment Techniques and Instruments and Financial Derivative Instruments" section in the Base Prospectus, including options, swaps (including credit default swaps on sovereign issuers and total return swaps), futures and options on futures, forward currency exchange contracts and warrants. Where the Fund uses derivatives, it will do so to gain or hedge exposure to currencies, interest rates or debt securities that would be eligible for direct investment under these policies. The Fund will focus its investments primarily in undervalued markets through traditional long positions. However, when opportunities in markets deemed overvalued are available, the Fund will also take selective and measured short positions in interest rates and/or currencies. The Fund concentrates long positions in markets where the Investment Manager sees the highest real yields and returns potential. Markets with low real yields, high inflation risks, and with an evident catalyst present opportunities for short positions through interest rate and bond futures. The Investment Manager's investment approach incorporates analysis of material environmental, social and governance (ESG) issues that may impact an investment's performance. When assessing a government issuer, the Investment Manager will particularly consider governance issues such as the rule of law, level of corruption, business freedom and protection of property rights in that country, and poor standards regarding any of these factors can reduce the attractiveness of the issuer. The Investment Manager's ESG assessment of an issuer is an important but not necessarily determining factor in the overall investment assessment. Thus, the Fund may invest in an issuer despite a relatively weak ESG assessment or conversely may not invest in or hold an issuer despite a strong ESG assessment.

The Fund may also take short positions to hedge long positions in currencies, interest rates and bonds, in order to try to mitigate volatility and preserve the value of the Fund. The Fund will not be leveraged, including any synthetic short positions, in excess of 100% of its Net Asset Value. Short positions in currencies are also subject to the restrictions set forth in the next paragraph. Derivatives, in general, involve special risks and costs and may result in losses to the Fund. For a fuller description of the risks involved, please see the section entitled "Risk Factors".

The Investment Manager intends to employ an active currency strategy. Please see "Currency Transactions" for further information with respect to techniques and instruments which may be employed by the Fund. The net exposure of the Fund to the US\$ should not deviate from the currency's weighting in the 60/40 Index by more than -20% or +40%. For example, if the net exposure of the 60/40 Index to the US\$ is 40%, then the net exposure of the Fund to the US\$ must be at least 20% and no more than 80%. The net exposure of the Fund to the Euro should not deviate from the currency's weighting in the 60/40 Index by more than -20% or +40%. The net exposure of the Fund to the JPY should not deviate from the currency's weighting in the 60/40 Index by more than +/-20%. The net exposure of the Fund to any of the following currencies should not deviate from the currency's weighting in the 60/40 Index by more than +/-10%: CHF, AUD, NZD, CAD, SEK, NOK, DKK, KRW, BRL, GBP, MXN and PLN. For the remaining currencies represented in the 60/40 Index, the net exposure of the Fund to any such currency will not deviate by more than +/-5%. The Investment Manager monitors daily the Fund's currency exposures relative to the 60/40 Index.

The Investment Manager's currency strategy is to take long positions, or overweight positions relative to the 60/40 Index, in currencies that the Investment Manager believes are undervalued. Such positions may be taken defensively or to try to provide return. The Investment Manager may take short positions in currencies that it believes are overvalued and are likely to revert to their perceived intrinsic value.

The Fund may have exposure to Reverse Repurchase Agreements for efficient portfolio management purposes and subject to the requirements of the Central Bank. The Fund's maximum exposure to total return swaps and SFTs, based on the notional value of such instruments, is 25% of its Net Asset Value, though the Fund is not currently expected to invest in such instruments.

Investors' attention is drawn to the section entitled "Further Information on the Securities in Which the Funds May Invest" in the Base Prospectus.

**BENCHMARK:** The Fund's benchmark index is the 60/40 Index. The Fund is actively managed, and the Investment Manager has discretion in selecting investments within the Fund's objective and investment policies. The Investment Manager seeks to provide an average annualised return for the Fund, on a gross basis over rolling 3-year periods, equal to the return of the 60/40 Index plus at least 2.5%. There is no guarantee that the Investment Manager will meet its target, and the targeted return does not take into account the fees charged, which will reduce the Fund's return. There are limits on the extent to which the currency exposure and duration of the Fund can deviate from those of the 60/40 Index.

FUND CATEGORY: Fixed Income Fund.

**PROFILE OF A TYPICAL INVESTOR:** The Fund could be a suitable investment for investors who are looking to invest in a fund that is seeking total return over the long term through income and capital appreciation and are willing to accept fluctuations (sometimes significant) in the Net Asset Value per share of the Fund during the short term.

**PRIMARY RISKS:** The Fund's primary risks are:

- Risks of Debt Securities
  - Interest Rate Risk
  - Liquidity Risk
  - o Credit Risk
  - Risk of Government Securities
- Risks of Emerging Markets
- · Custody and Settlement Risks
- Derivatives Risks
- Currency Risks

**DERIVATIVE RISK MEASUREMENT METHODOLOGY:** Commitment approach.

**INVESTMENT MANAGER:** Brandywine Global Investment Management, LLC.

#### BASE CURRENCY OF FUND: US Dollar.

#### **KEY INFORMATION FOR BUYING, SELLING AND EXCHANGING SHARES:**19

Dealing Deadline: 4.00 pm in New York (Eastern Time) in the United States on the relevant

Dealing Day.

Valuation Point: 4.00 pm in New York (Eastern Time) in the United States.

**Settlement:** Three Business Days after the relevant Dealing Day for Share subscriptions.

Three Business Days from receipt by the Administrator of correct redemption

documentation for Share redemptions.

Business Day: A day on which the New York Stock Exchange is open for normal business or

any such other day as the Directors may determine and notify in advance to

Shareholders.

**Share Class Types:** See Summary of Shares table on the following page.

Fees & Expenses: See Summary of Shares table on the following page.

<sup>&</sup>lt;sup>19</sup> See the Base Prospectus for more detailed information.

## **SUMMARY OF SHARES:**

|  | Class<br>A                                      | Class<br>B                                     | Class<br>C  | Class<br>E  | Class<br>F                                      | Class<br>R                                       | Class<br>X                                      | Class<br>T                                     | BW<br>Premier                                   | Premier<br>Class  | BW LM<br>Class                                   | LM<br>Class                           |
|--|---|--|---|---|---|--|---|--|---|---|--|---------------------------------------|
| A 1.11 OI  |   |  |   |   |   |  |   |  | Class   |   |  |                                       |
| Accumulating Share Classes   | Yes   | Yes  | Yes   | Yes   | Yes   | Yes  | Yes   | Yes  | Yes   | Yes   | Yes  | Yes                                   |
| Distributing Share<br>Classes<br>(other than Plus (e) and<br>Plus) | Yes   | Yes  | Yes   | Yes   | Yes   | Yes  | Yes   | Yes  | Yes   | Yes   | Yes  | Yes                                   |
| Frequency of Dividend Declarations                                 | Daily,  | monthly,                                       | quarterly   |   |   |  | except for<br>nnually a                         |  |   | s C Distri  | buting Sh  | ares:                                 |
| Distributing Plus (e)<br>Share Classes                             | Yes   | No   | No  | Yes   | Yes   | Yes  | Yes   | Yes  | Yes   | Yes   | Yes  | Yes                                   |
| Distributing Plus Share Classes                                    | Yes   | No   | No  | Yes   | Yes   | Yes  | Yes   | Yes  | Yes   | Yes   | Yes  | Yes                                   |
| Frequency of Dividend<br>Declarations                              | Monthly   | , quarterly                                    | /, semi-a   | nnually a   | nd annua  | lly.   |   |  |   |   |  |                                       |
| FEES & EXPENSES  |   |  |   |   |   |  |   |  |   |   |  |                                       |
| Initial Sales Charge   | 5.00%   | None   | None  | 2.50%   | None  | None   | None  | None   | None  | None  | None   | None                                  |
| Contingent Deferred Sales Charges                                  | None  | 5.00%  | 1.00%   | None  | None  | None   | None  | 3.00%  | None  | None  | None   | None                                  |
| Annual Management<br>Fee   | 1.60%   | 1.85%  | 2.10%   | 2.35%   | 1.35%   | 0.90%  | 0.80%   | 1.60%  | 0.35%   | 0.80%   | None   | None                                  |
| Annual Shareholder<br>Services Fee                                 | 0.15%   | 0.15%  | 0.15%   | 0.15%   | None  | 0.15%  | 0.15%   | 0.15%  | None  | None  | None   | None                                  |
| Annual Supplemental Distribution Fee                               | None  | None   | None  | None  | None  | None   | None  | 1.00%  | None  | None  | None   | None                                  |
| Annual Administration and Depositary Fee                           | 0.15%   | 0.15%  | 0.15%   | 0.15%   | 0.15%   | 0.15%  | 0.15%   | 0.15%  | 0.15%   | 0.15%   | 0.15%  | 0.15%                                 |
| OTHER INFORMATION  |   |  |   |   |   |  |   |  |   |   |  |                                       |
| Currency<br>Denominations  | Swiss<br>Dollars<br>Korear<br>(CZK).<br>version | Francs (0<br>s (HKD);<br>n Won (Kl<br>Share cl | CHF); Jap<br>Canadiar<br>RW); Poli<br>asses in t<br>share cla | panese You<br>n Dollars<br>sh Zloty (<br>the currer<br>ass letter | en (JPY);<br>(CAD); o<br>PLN); So<br>ncies othe | Norwegi<br>ffshore C<br>uth Africa<br>er than th | an Krone<br>hinese re<br>In Rand (Z<br>e Base C | r (NOK);<br>enminbi (<br>ZAR); Hu<br>urrency a | Swedish<br>CNH); Ne<br>ngarian F<br>ire availal | Australia<br>Kronor (Sew Zealar<br>orint (HUI<br>ole in unh<br>ation – se | SEK); Hor<br>nd Dollars<br>F); Czech<br>edged or | ng Kong<br>(NZD);<br>Koruna<br>hedged |
| Minimum Subscription<br>Amounts                                    | Please  | refer to                                       | Schedule  | IX of the   | Base Pr   | ospectus   |   |  |   |   |  |                                       |
| Share Class Eligibility & Restrictions                             | Please  | e refer to                                     | Schedule  | V of the  | Base Pro  | spectus.   |   |  |   |   |  |                                       |
| Initial Offer Period   | 2 Dece  | mber 202                                       | 22 and sh   | all end a   | t 4.00 pm                                       | New Yo   | rk (Easte                                       | rn Time)                                       | on 2 Jun  | at 9.00 a<br>e 2023 o<br>tral Bank  | r such otl                                       |                                       |
| Initial Offer Price  |   | refer to                                       |   |   |   |  | entitled '                                      | "Administ                                      | tration of                                      | the Comp  | pany – M   | linimum                               |

# Fund Supplement for the FTGF Western Asset Asian Income Fund

This Supplement is dated 21 February 2023.

This Supplement contains information specific to the FTGF Western Asset Asian Income Fund (the "Fund"), a sub-fund of Franklin Templeton Global Funds plc. The Company is an umbrella fund with segregated liability between sub-funds. This Supplement forms part of and should be read in conjunction with the latest Base Prospectus.

**INVESTMENT OBJECTIVE AND POLICIES:** The Fund's investment objective is to generate income, with potential for capital appreciation.

The Fund invests at least 70% of its Net Asset Value in debt securities issued by Asian issuers listed or traded on Regulated Markets as set out in Schedule III of the Base Prospectus. The Fund seeks to achieve its investment objective by investing primarily in (i) debt securities issued or guaranteed by national governments located in Asian countries, their agencies, instrumentalities or political subdivisions; (ii) corporate debt securities issued by Asian companies such as freely transferable promissory notes, debentures, bonds (including zero coupon bonds), commercial paper, certificates of deposits and bankers acceptances issued by industrial, utility, finance, commercial banking or bank holding company organisations; (iii) securitised participations in loans that are transferable securities; (iv) structured notes that are transferable securities whose underlying exposure may be to fixed income securities; and (v) mortgage-backed and asset-backed securities that are structured as debt securities. At least 50% of the debt securities held by the Fund will be denominated in US Dollars. For purposes of this Fund, an Asian company is a company which has its registered office located in an Asian country or that conducts the predominant portion of its economic activities in Asia.

Subject to the above restrictions, the Fund may invest no more than 10% of its Net Asset Value in units or shares of other open-ended collective investment schemes within the meaning of Regulation 68(1)(e) of the UCITS Regulations. A maximum of 25% of the Fund's Net Asset Value may be invested in convertible notes, preferred shares, real estate investment trusts ("REITs"), other equity securities and/or warrants. A maximum of 5% of the Fund's Net Asset Value may be invested in warrants.

The Fund may invest in certain types of derivatives, as described in the "Investment Techniques and Instruments and Financial Derivative Instruments" section of the Base Prospectus, including options, futures and options on futures, swaps (including total return swaps) and forward currency exchange contracts. The Fund may be leveraged to up to 100% of its Net Asset Value (as calculated using the commitment approach) as a result of its use of derivative instruments. The Fund may have long positions (including derivatives) of up to 200% of its Net Asset Value, and the Fund may have short derivative positions of up to 100% of its Net Asset Value, as calculated using the commitment approach. Subject to these limits, the Fund is expected to be net long. The Fund may take long and short derivative positions on individual debt securities, indices (which meet the eligibility requirements of the Central Bank) comprised of the assets described in these policies, currencies and interest rates. However, the Fund will not take direct short positions on individual securities.

The Fund may have exposure to Reverse Repurchase Agreements for efficient portfolio management purposes and subject to the requirements of the Central Bank. The Fund's maximum exposure to total return swaps and SFTs, based on the notional value of such instruments, is 100% of its Net Asset Value. It is expected that the Fund will have exposure to these instruments in the range of 0% to 20% of its Net Asset Value.

The Investment Manager and Sub-Investment Managers (collectively, "Western Asset") expect to invest the Fund's portfolio in debt securities of issuers located in several different Asian countries, but may, when opportunities arise to further the Fund's investment objective, invest in securities of issuers located in a relatively small number of Asian countries. Western Asset may also invest the Fund's portfolio in any number of issuers, or may at times concentrate its assets in the securities of a small number of issuers.

The Fund invests in debt securities that are rated Investment Grade, debt securities rated below Investment Grade, and unrated debt securities.

Western Asset may take full advantage of the entire range of maturities and durations when purchasing debt securities for the Fund, and may adjust the average duration of the Fund's portfolio investments, depending on their assessment of the relative yields of securities of different maturities and durations and their expectations of future changes in interest rates.

The Fund is not a complete investment programme, and there can be no assurances it will achieve its investment objective.

Investors should note that an investment in the Fund should not constitute a substantial proportion of an investment portfolio and may not be appropriate for all investors.

Investors' attention is drawn to the section entitled "Further Information on the Securities in Which the Funds May Invest" in the Base Prospectus.

**BENCHMARK:** The Fund's benchmark index is the JP Morgan Asia Credit Index (the "Benchmark"). The Fund is actively managed, and the Investment Manager is not constrained by the Benchmark. The Investment Manager has discretion in selecting investments within the Fund's objective and investment policies. The Benchmark is used for performance comparison purposes and by the Investment Manager in measuring and managing investment risk. The Fund's investments will include components of the Benchmark, although the weightings of the fund's holdings may differ materially from those of the Benchmark and will normally include instruments not included in the Benchmark. The Investment Manager may invest in non-Benchmark instruments which it considers to offer attractive risk/reward characteristics.

FUND CATEGORY: Fixed Income Fund.

**PROFILE OF A TYPICAL INVESTOR:** The Fund could be a suitable investment for investors who are looking to invest in a fund that is seeking income and long term capital appreciation and who are willing to accept fluctuations (sometimes significant) in the Net Asset Value per Share of the Fund during the short term.

**PRIMARY RISKS:** The Fund's primary risks are:

- Risks of Debt Securities
  - o Interest Rate Risk
  - Liquidity Risk
  - Credit Risk
  - Risk of Government Securities
  - Risk of High Yield Securities
  - Risk of Rated and Unrated Securities
- Risks of Emerging Markets
- China Market Risks
- · Custody and Settlement Risks
- Concentration Risk
- Derivatives Risks
- Currency Risks

**DERIVATIVE RISK MEASUREMENT METHODOLOGY:** Commitment approach.

**INVESTMENT MANAGER:** Western Asset Management Company Limited

**SUB-INVESTMENT MANAGERS:** Western Asset Management Company, LLC and Western Asset Management Company Pte. Ltd.

BASE CURRENCY OF FUND: US Dollar.

### KEY INFORMATION FOR BUYING, SELLING AND EXCHANGING SHARES:20

Dealing Deadline: 4.00 pm in New York (Eastern Time) in the United States on the relevant

Dealing Day.

**Valuation Point:** 4.00 pm in New York (Eastern Time) in the United States.

**Settlement:** Three Business Days after the relevant Dealing Day for Share subscriptions.

Three Business Days from receipt by the Administrator of correct redemption

documentation for Share redemptions.

**Business Day:** A day on which the New York Stock Exchange is open for normal business or

any such other day as the Directors may determine and notify in advance to

Shareholders.

**Share Class Types:** See Summary of Shares table on the following page.

**Fees & Expenses:** See Summary of Shares table on the following page.

 $<sup>^{\</sup>rm 20}$  See the Base Prospectus for more detailed information.

#### **SUMMARY OF SHARES:**

| SHARE CLASSES AVAILABL                                    | .E   |  |   |  |  |  |  |   |  |                                  |                                |
|---|--|--|---|--|--|--|--|---|--|----------------------------------|--------------------------------|
|   | Class<br>A   | Class<br>B   | Class<br>C  | Class<br>E   | Class<br>F   | Class<br>R   | Class<br>T                                       | Class<br>X  | Premier<br>Class   | S<br>Class                       | LM<br>Class                    |
| Accumulating Share Classes                                | Yes  | Yes  | Yes   | Yes  | Yes  | Yes  | Yes  | Yes   | Yes  | No                               | Yes                            |
| Distributing Share Classes (other than Plus (e) and Plus) | Yes  | Yes  | Yes   | Yes  | Yes  | Yes  | Yes  | Yes   | Yes  | No                               | Yes                            |
| Frequency of Dividend Declarations                        | Daily, m   | onthly, qu   | arterly, se   | mi-annuall   | y, annuall   | y.   |  |   |  |                                  |                                |
| Distributing Plus (e) Share Classes                       | Yes  | No   | No  | Yes  | Yes  | Yes  | Yes  | Yes   | Yes  | No                               | Yes                            |
| Distributing Plus Share<br>Classes                        | Yes  | No   | No  | Yes  | Yes  | Yes  | Yes  | Yes   | Yes  | No                               | Yes                            |
| Frequency of Dividend Declarations                        | Monthly,   | quarterly  | semi-ann  | nually and   | annually.  |  |  |   |  |                                  |                                |
| FEES & EXPENSES   |  |  |   |  |  |  |  |   |  |                                  |                                |
| Initial Sales Charge                                      | 5.00%  | None   | None  | 2.50%  | None   | None   | None   | None  | None   | N/A                              | None                           |
| Contingent Deferred Sales<br>Charges                      | None   | 5.00%  | 1.00%   | None   | None   | None   | 3.00%  | None  | None   | N/A                              | None                           |
| Annual Management Fee                                     | 1.05%  | 1.30%  | 1.55%   | 1.65%  | 0.80%  | 0.65%  | 1.05%  | 0.55%   | 0.55%  | N/A                              | None                           |
| Annual Shareholder Services<br>Fee                        | 0.15%  | 0.15%  | 0.15%   | 0.15%  | None   | 0.15%  | 0.15%  | 0.15%   | None   | N/A                              | None                           |
| Annual Supplemental<br>Distribution Fee                   | None   | None   | None  | None   | None   | None   | 1.00%  | None  | None   | N/A                              | None                           |
| Annual Administration and Depositary Fee                  | 0.15%  | 0.15%  | 0.15%   | 0.15%  | 0.15%  | 0.15%  | 0.15%  | 0.15%   | 0.15%  | N/A                              | 0.15%                          |
| OTHER INFORMATION   |  |  |   |  |  |  |  |   |  | _                                |                                |
| Currency Denominations                                    | Francs (<br>(HKD); (<br>Won (KF<br>Share cl<br>Some sh | CHF); Jap<br>Canadian<br>RW); Polis<br>asses in th | eanese Ye<br>Dollars (C<br>h Zloty (Pl<br>ne currenc<br>letter type | n (JPY); N<br>CAD); offsh<br>LN); Hung<br>ies other th | lorwegian<br>nore Chine<br>arian Forir<br>nan the Ba | Kroner (Nese renminate (HUF); (Institute (HUF); (Institute (HUF); (Institute (HUF)); (Ins | OK); Swe<br>nbi (CNH)<br>Czech Kor<br>cy are ava | dish Krond<br>; New Zea<br>una (CZK)<br>iilable in ui | stralian Dollor (SEK); Holaland Dollar<br>b.<br>nhedged or<br>see Schedu | ong Kong<br>s (NZD);<br>hedged v | Dollars<br>Korean<br>rersions. |
| Minimum Subscription<br>Amounts                           | Please r   | efer to Sc   | nedule IX   | of the Bas   | e Prospec  | tus.   |  |   |  |                                  |                                |
| Share Class Eligibility & Restrictions                    | Please r   | efer to Sc   | nedule V d  | of the Base  | e Prospect   | us.  |  |   |  |                                  |                                |
| Initial Offer Period                                      | 22 Febru   | uary 2023  | and shall   | end at 4.00  | 0 pm New   | York (Eas  | tern Time  | ) on 21 Au  | jin at 9.00 a<br>gust 2023 c<br>entral Bank.                             |                                  |                                |
| Initial Offer Price                                       |  |  |   | of the Ba  |  | ctus entit   | ed "Admii  | nistration (  | of the Com   | pany – N                         | /linimum                       |

# Fund Supplement for the FTGF Western Asset Asian Opportunities Fund

This Supplement is dated 21 February 2023

This Supplement contains information specific to the FTGF Western Asset Asian Opportunities Fund (the "Fund"), a sub-fund of Franklin Templeton Global Funds plc. The Company is an umbrella fund with segregated liability between sub-funds. This Supplement forms part of and should be read in conjunction with the latest Base Prospectus.

**INVESTMENT OBJECTIVE AND POLICIES:** The Fund's investment objective is to maximise total return, through income and capital appreciation.

The Fund invests at least 70% of its Net Asset Value in debt securities issued by Asian issuers and in derivatives on Asian interest rates and currencies, which debt securities and derivatives are listed or traded on Regulated Markets as set out in Schedule III of the Base Prospectus. The Fund seeks to achieve its investment objective by investing primarily in (i) debt securities issued or guaranteed by national governments located in Asian countries, their agencies, instrumentalities or political subdivisions; (ii) corporate debt securities issued by Asian companies such as freely transferable promissory notes, debentures, bonds (including zero coupon bonds), contingent convertible bonds (a maximum of 10% of the Fund's Net Asset Value may be invested in contingent convertible bonds). commercial paper, certificates of deposits and bankers acceptances issued by industrial, utility, finance, commercial banking or bank holding company organisations; (iii) securitised participations in loans that are freely transferable securities; (iv) structured notes that are transferable securities whose underlying exposure may be to fixed income securities; (v) mortgage-backed and asset-backed securities that are structured as debt securities; (vi) derivatives on Asian interest rates and Asian bonds concluded with highly rated Asian or global credit institutions; (vii) Asian currencies and derivatives on those currencies. For purposes of this Fund, an Asian company is a company which has its registered office located in an Asian country or that conducts the predominant portion of its economic activities in Asia.

A maximum of 25% of the Fund's Net Asset Value may be invested in convertible notes and up to 10% of the Fund's Net Asset Value may be invested in preferred shares, other equity securities and/or warrants. A maximum of 5% of the Fund's Net Asset Value may be invested in warrants.

The types of derivatives that the Fund may use include options, futures and options on futures, swaps (including total return swaps) and forward currency exchange contracts. The Fund may be leveraged to up to 100% of its Net Asset Value (as calculated using the commitment approach) as a result of its use of derivatives. The Fund may have long positions (including derivatives) of up to 200% of its Net Asset Value, and the Fund may have short derivative positions of up to 100% of its Net Asset Value, as calculated using the commitment approach. Subject to these limits, the Fund is expected to be net long. The Fund may take long and short derivative positions on individual debt securities, indices (which meet the eligibility requirements of the Central Bank) comprised of the assets described in these policies, currencies and interest rates. However, the Fund will not take direct short positions on individual securities. For more information on derivatives, see the "Investment Techniques and Instruments and Financial Derivative Instruments" section of the Base Prospectus.

The Fund may have exposure to Reverse Repurchase Agreements for efficient portfolio management purposes and subject to the requirements of the Central Bank. The Fund's maximum exposure to total return swaps and SFTs, based on the notional value of such instruments, is 100% of its Net Asset Value. It is expected that the Fund will have exposure to these instruments in the range of 0% to 20% of its Net Asset Value.

The Investment Manager and Sub-Investment Managers (collectively, "Western Asset") expect to invest the Fund's portfolio in debt securities of issuers located in several different Asian countries, but may, when opportunities arise to further the Fund's investment objective, invest in securities of issuers located in a relatively small number of Asian countries. Western Asset may also invest the Fund's portfolio in any number of issuers, or may at times concentrate its assets in the securities of a small number of issuers.

The Fund invests in debt securities that are rated Investment Grade, debt securities rated below Investment Grade, and unrated debt securities. The Fund may invest more than 10% (but no more than 15%) of its Net Asset Value in debt securities issued or guaranteed by a single sovereign issuer (including its government, public or local authority) which is rated below Investment Grade or unrated if the relevant sovereign forms a significant part of the investment universe of the Fund as reflected by its weighting in the Markit iBoxx Asian Local Bond Index (the "Index"), which is the reference index of the Fund, and Western Asset determines that the debt securities issued or guaranteed by the sovereign issuer are attractively priced. The Fund is not an index-tracking fund but may take into account the constituent weighting of the Index in making investment decisions. However, the Fund will only purchase debt securities that are rated at least B- by S&P or its equivalent by another NRSRO or, if unrated, deemed to be of comparable quality by Western Asset.

Debt securities that qualify as asset-backed securities, credit-linked notes and similar assets (i.e. investments whose yield or repayment is linked to credit risks or that are used to transfer the credit risk of a third party) may only be purchased by the Fund if rated Investment Grade or if unrated deemed by Western Asset to be of comparable quality. The asset-backed securities and credit-linked notes in which the Fund may invest may contain embedded derivatives and/or leverage. The Fund may be leveraged as a result, subject to the overall leverage limits set forth above.

If more than one NRSRO rates a security and the ratings are not equivalent, the second highest rating will be considered the security's rating. If a security is downgraded after its purchase by a Fund to below the minimum required rating, subject to the current BaFin VAG requirements, if less than 3% of the fund's Net Asset Value is invested in assets lower than B- / B3, the downgraded assets can be held if the Investment Manager determines that the interests of the Fund are not adversely affected. See Schedule IV of the Base Prospectus for more information on the ratings of the various NRSROs.

Subject to the above restrictions, the Fund may invest up to 10% of its Net Asset Value in units or shares of other open-ended collective investment schemes within the meaning of Regulation 68(1)(e) of the UCITS Regulations, provided such collective investment schemes comply in making their investments with the minimum rating requirements applicable to debt securities and to asset-backed and similar securities, as set out above.

Western Asset may take full advantage of the entire range of maturities and durations when purchasing debt securities for the Fund, and may adjust the average duration of the Fund's portfolio investments, depending on their assessment of the relative yields of securities of different maturities and durations and their expectations of future changes in interest rates.

The Fund is not a complete investment programme, and there can be no assurances it will achieve its investment objective.

Due to its investment policies, this Fund may have particularly volatile performance.

Investors should note that an investment in the Fund should not constitute a substantial proportion of an investment portfolio and may not be appropriate for all investors.

Investors' attention is drawn to the section entitled "Further Information on the Securities in Which the Funds May Invest" in the Base Prospectus.

**BENCHMARK:** The Fund's benchmark index is the Markit iBoxx Asian Local Bond Index (the "Benchmark"). The Fund is actively managed, and the Investment Manager is not constrained by the Benchmark. The Investment Manager has discretion in selecting investments within the Fund's objective and investment policies. The Benchmark is used for performance comparison purposes and by the Investment Manager in measuring and managing investment risk. The Fund's investments will include components of the Benchmark, although the weightings of the Fund's holdings may differ materially from those of the Benchmark and will normally include instruments not included in the Benchmark. The Investment Manager may overweight such investments in the Benchmark and include other non-Benchmark instruments which it considers to offer more attractive risk/reward characteristics and may underweight or not invest at all in other Benchmark investments which the Investment Manager considers less attractive. The Benchmark is also relevant in defining the extent of permissible investments in certain sovereign issuers.

**FUND CATEGORY:** Fixed Income Fund.

**PROFILE OF A TYPICAL INVESTOR:** The Fund could be a suitable investment for investors who are looking to invest in a fund that is seeking total return over the long term through income and capital appreciation and who are willing to accept fluctuations (sometimes significant) in the Net Asset Value per Share of the Fund during the short term.

#### PRIMARY RISKS: The Fund's primary risks are:

- Risks of Debt Securities
  - Interest Rate Risk
  - Liquidity Risk
  - o Credit Risk
  - Risk of Government Securities
  - Risk of High Yield Securities
  - Risk of Rated and Unrated Securities
- Risks of Emerging Markets
- China Market Risks
- · Custody and Settlement Risks
- Concentration Risk
- Derivatives Risks
- Currency Risks
- Risks of Convertible Securities

#### **DERIVATIVE RISK MEASUREMENT METHODOLOGY:** Commitment approach.

**INVESTMENT MANAGER:** Western Asset Management Company Limited

**SUB-INVESTMENT MANAGERS:** Western Asset Management Company, LLC and Western Asset Management Company Pte. Ltd.

BASE CURRENCY OF FUND: US Dollar.

#### KEY INFORMATION FOR BUYING, SELLING AND EXCHANGING SHARES:<sup>21</sup>

Dealing Deadline: 4.00 pm in New York (Eastern Time) in the United States on the relevant

Dealing Day.

Valuation Point: 4.00 pm in New York (Eastern Time) in the United States.

**Settlement:** Three Business Days after the relevant Dealing Day for Share subscriptions.

Three Business Days from receipt by the Administrator of correct redemption

documentation for Share redemptions.

Business Day: A day on which the New York Stock Exchange and the retail banks in

Singapore are open for normal business or any such other day as the Directors

may determine and notify in advance to Shareholders.

**Share Class Types:** See Summary of Shares table on the following page.

**Fees & Expenses:** See Summary of Shares table on the following page.

245

<sup>&</sup>lt;sup>21</sup> See the Base Prospectus for more detailed information.

## **SUMMARY OF SHARES:**

|   | Class<br>A   | Class<br>B  | Class<br>C   | Class   | Class<br>F   | Class<br>R                       | Class<br>T                                    | Class<br>X                                       | Premier<br>Class  | S<br>Class  | LM<br>Class                                  |
|---|--|---|--|---|--|----------------------------------|---|--|---|---|--|
| Accumulating Share Classes                                      | Yes  | Yes   | Yes  | Yes   | Yes  | Yes                              | Yes   | Yes  | Yes   | No  | Yes  |
| Distributing Share<br>Classes (other than Plus<br>(e) and Plus) | Yes  | Yes   | Yes  | Yes   | Yes  | Yes                              | Yes   | Yes  | Yes   | No  | Yes  |
| Frequency of Dividend Declarations                              | Daily, m   | onthly, qu  | ıarterly, se   | emi-annua   | ally, annua  | ally.                            |   |  |   |   |  |
| Distributing Plus (e) Share Classes                             | Yes  | No  | No   | Yes   | Yes  | Yes                              | Yes   | Yes  | Yes   | No  | Yes  |
| Distributing Plus Share<br>Classes                              | Yes  | No  | No   | Yes   | Yes  | Yes                              | Yes   | Yes  | Yes   | No  | Yes  |
| Frequency of Dividend Declarations                              | Monthly  | , quarterly   | , semi-an  | nually and  | d annually   |                                  |   |  |   |   |  |
| FEES & EXENSES  |  |   |  |   |  |                                  |   |  |   |   |  |
| Initial Sales Charge  | 5.00%  | None  | None   | 2.50%   | None   | None                             | None  | None   | None  | N/A   | None   |
| Contingent Deferred Sales Charges                               | None   | 5.00%   | 1.00%  | None  | None   | None                             | 3.00%   | None   | None  | N/A   | None   |
| Annual Management Fee   | 1.10%  | 1.35%   | 1.60%  | 1.70%   | 0.85%  | 0.70%                            | 1.10%   | 0.60%  | 0.60%   | N/A   | None   |
| Annual Shareholder<br>Services Fee                              | 0.15%  | 0.15%   | 0.15%  | 0.15%   | None   | 0.15%                            | 0.15%   | 0.15%  | None  | N/A   | None   |
| Annual Supplemental Distribution Fee                            | None   | None  | None   | None  | None   | None                             | 1.00%   | None   | None  | N/A   | None   |
| Annual Administration and Depositary Fee                        | 0.15%  | 0.15%   | 0.15%  | 0.15%   | 0.15%  | 0.15%                            | 0.15%   | 0.15%  | 0.15%   | N/A   | 0.15%  |
| OTHER INFORMATION   |  |   |  |   |  |                                  |   |  |   |   |  |
| Currency Denominations  | Swiss F<br>Dollars<br>Korean (CZK).<br>Share oversions | rancs (CH<br>(HKD); Ca<br>Won (KRV<br>classes in<br>s. Some sl  | HF); Japar<br>anadian D<br>W); Polish<br>the curre<br>hare class | nese Yen<br>Pollars (CA<br>Zloty (PLI<br>encies oth<br>s letter typ | (JPY); No<br>AD); offsh<br>N); South<br>ner than t | rwegian kore Chine<br>African Ra | Kroner (NO<br>ese renminand (ZAR)<br>Currency | OK); Swed<br>hbi (CNH)<br>; Hungaria<br>are avai | dish Kronor<br>; New Zeala<br>an Forint (HI<br>lable in unh | (SEK); Ho<br>and Dollar<br>UF); Czec<br>nedged or | ong Kong<br>rs (NZD)<br>h Koruna<br>r hedged |
| Minimum Subscription<br>Amounts                                 | Please i   | efer to So  | chedule IX   | of the Ba   | se Prosp   | ectus.                           |   |  |   |   |  |
| Share Class Eligibility & Restrictions                          | Please r   | efer to So  | chedule V  | of the Ba   | se Prospe  | ctus.                            |   |  |   |   |  |
| Initial Offer Period  | 22 Febr  | 5.00% 1.00% None None None 3.00% None None N/A None  1.35% 1.60% 1.70% 0.85% 0.70% 1.10% 0.60% 0.60% N/A None  None None None None None 0.15% 0.15% 0.15% None N/A None  None None None None None None 1.00% None None N/A None  None None None None None None None N/A None  None None None None None None None N/A None  None None None None None N/A None  None None N/A None  None N/A None |  |   |  |                                  |   |  |   |   |  |
| Initial Offer Price   |  | refer to th   |  |   |  | ectus ent                        | titled "Adn                                   | ninistratio                                      | n of the Co   | mpany –   | Minimum                                      |

# Fund Supplement for the Legg Mason Western Asset EM Local Currency Debt Fund

This Supplement is dated 21 February 2023.

This Supplement contains information specific to the Legg Mason Western Asset EM Local Currency Debt Fund (the "Fund"), a sub-fund of Franklin Templeton Global Funds plc. The Company is an umbrella fund with segregated liability between sub-funds. This Supplement forms part of and should be read in conjunction with the latest Base Prospectus.

This Fund is closed to new subscriptions (including conversions into the Fund) and is in the process of being terminated.

**INVESTMENT OBJECTIVE AND POLICIES:** The Fund's investment objective is to maximise total return, through income and capital appreciation.

The Fund invests at least two-thirds of its Net Asset Value in debt securities that are (i) denominated in the local currency of the issuer, (ii) listed or traded on a Regulated Market set out in Schedule III of the Base Prospectus and (iii) issued by issuers located in an Emerging Market Country. If the issuer of a security held by the Fund no longer meets the requirements set out in (iii) above after the security is purchased by the Fund, thereby causing less than two-thirds of the Fund's investments to be issued by issuers meeting the criteria set forth in (iii) above, the Fund may continue to hold such security if the Investment Manager and Sub-Investment Managers (collectively, "Western Asset") determines that it is in the best interests of the Fund and continues to be consistent with the Fund's investment objective.

The Fund seeks to achieve its investment objective by investing in debt securities issued or guaranteed by national governments, their agencies or instrumentalities and political sub-divisions; STRIPS and inflation index-linked securities; and Reverse Repurchase Agreements with debt securities as the underlying instruments (for efficient portfolio management purposes only and subject to the requirements of the Central Bank). The Fund will not invest in units or shares of other UCITS or other collective investment schemes within the meaning of Regulation 68(1)(e) of the UCITS Regulations. At any given time, the Fund may hold, for temporary or defensive purposes, a portion of its assets in cash or obligations of the US government and its agencies and instrumentalities.

The Fund, in Western Asset's discretion, may invest in debt securities rated Investment Grade or below Investment Grade and in unrated debt securities. Although the Fund may purchase debt securities rated below Investment Grade, the Fund will only purchase those debt securities rated at least B- by S&P or its equivalent by another NRSRO or, if unrated, deemed to be of comparable quality by Western Asset. Debt securities that qualify as asset-backed securities, credit-linked notes and similar assets (i.e. investments whose yield or repayment is linked to credit risks or that are used to transfer the credit risk of a third party) may only be purchased by the Fund if rated Investment Grade or if unrated deemed by Western Asset to be of comparable quality.

If more than one NRSRO rates the security and the ratings are not equivalent, the second highest rating will be considered the security's rating. If a security is downgraded after its purchase by the Fund to below the minimum required rating, the security will be sold by the Fund within 6 months of the downgrade. See Schedule IV of the Base Prospectus for more information on the ratings of the various NRSROs.

Assets of the Fund will be invested in investments denominated in currencies other than the Base Currency. Therefore, the Fund may be exposed to currency risk due to fluctuations in the exchange rate between such other currencies and the Base Currency. Western Asset may or may not attempt to hedge against or mitigate this foreign currency risk. Western Asset selects the Fund's country and currency composition based on their evaluation of relative interest rates, inflation rates, exchange rates, monetary and fiscal policies, trade and current account balances, and any other specific factors that Western Asset considers relevant.

The Fund may invest in certain types of derivatives whether for investment purposes or the purposes of efficient portfolio management, as described in the "Investment Techniques and Instruments and Financial Derivative Instruments" section of the Base Prospectus, including options, futures and options on futures, swaps (including total return swaps) and forward currency exchange contracts. The Fund may be leveraged to up to 100% of its Net Asset Value as a result of its use of derivative instruments. The Fund may have long positions (including derivatives) of up to 200% of its Net Asset Value, and the Fund may have short derivative positions of up to 100% of its Net Asset Value, as calculated using the commitment approach. Subject to these limits, the Fund is expected to be net long. The Fund may take long and short derivative positions on individual debt securities, indices (which meet the eligibility requirements of the Central Bank) comprised of the assets described in these policies, currencies and/or interest rates. However, the Fund will not take direct short positions on individual securities.

The Fund's maximum exposure to total return swaps and SFTs, based on the notional value of such instruments, is 100% of its Net Asset Value. It is expected that the Fund will have exposure to these instruments in the range of 0% to 20% of its Net Asset Value.

Western Asset generally invest the assets of the Fund in the securities of issuers located in several different countries, but may at times invest the Fund's assets in the securities of issuers located in only one country or in a relatively small number of countries. The Fund may invest in any number of issuers, and, subject to the UCITS Regulations, may concentrate its assets in the securities of a small number of issuers.

In purchasing fixed income securities for the Fund, Western Asset may take full advantage of the entire range of maturities and durations. The average weighted duration of the Fund's portfolio holdings is expected to range between 0 to 15 years and will depend on Western Asset's forecast for interest rates and yields.

Due to the investment policies of the Fund, this Fund may have particularly volatile performance.

The Fund is not a complete investment programme, and there can be no assurances it will achieve its objective. Investors should note that an investment in the Fund should not constitute a substantial proportion of an investment portfolio and may not be appropriate for all investors.

Investors' attention is drawn to the section in the Base Prospectus entitled "Further Information on the Securities in Which the Funds May Invest" in the Base Prospectus.

FUND CATEGORY: Fixed Income Fund.

**PROFILE OF A TYPICAL INVESTOR:** The Fund could be a suitable investment for investors who are looking to invest in a fund that is seeking total return over the long term through income and capital appreciation and who are willing to accept fluctuations (sometimes significant) in the Net Asset Value per Share of the Fund during the short term.

#### **PRIMARY RISKS:** The Fund's primary risks are:

- Risks of Debt Securities
  - o Interest Rate Risk
  - Liquidity Risk
  - o Credit Risk
  - Risk of Government Securities
  - o Risk of High Yield Securities
  - Risk of Rated and Unrated Securities
- Risks of Emerging Markets
- · Custody and Settlement Risks
- Derivative Risks
- Currency Risks

**DERIVATIVE RISK MEASUREMENT METHODOLOGY:** Commitment approach.

**INVESTMENT MANAGER:** Western Asset Management Company Limited.

**SUB-INVESTMENT MANAGERS:** Western Asset Management Company, LLC and Western Asset Management Company Pte. Ltd

BASE CURRENCY OF FUND: US Dollar.

#### KEY INFORMATION FOR BUYING, SELLING AND EXCHANGING SHARES:22

Dealing Deadline: 4.00 pm in New York (Eastern Time) in the United States on the relevant

Dealing Day.

Valuation Point: 4.00 pm in New York (Eastern Time) in the United States.

**Settlement:** Three Business Days after the relevant Dealing Day for Share subscriptions.

Three Business Days from receipt by the Administrator of correct redemption

documentation for Share redemptions.

Business Day: A day on which the New York Stock Exchange is open for normal business or

any such other day as the Directors may determine and notify in advance to

Shareholders.

**Share Class Types:** See Summary of Shares table on the following page.

**Fees & Expenses:** See Summary of Shares table on the following page.

<sup>&</sup>lt;sup>22</sup> See the Base Prospectus for more detailed information.

#### **SUMMARY OF SHARES:**

| SHARE CLASSES AVAIL  |                                   |  |                                     |                            | Г                         |                          | Г                         |  |                           |                        |
|--|-----------------------------------|--|-------------------------------------|----------------------------|---------------------------|--------------------------|---------------------------|--|---------------------------|------------------------|
|  | Class<br>A                        | Class<br>B                                 | Class<br>C                          | Class<br>E                 | Class<br>F                | Class<br>R               | Class<br>X                | Premier<br>Class   | S<br>Class                | LM<br>Class            |
| Accumulating Share Classes   | Yes                               | No   | No                                  | No                         | No                        | No                       | No                        | Yes  | Yes                       | Yes                    |
| Distributing Share<br>Classes<br>(other than Plus (e) and<br>Plus) | Yes                               | No   | No                                  | No                         | No                        | No                       | No                        | Yes  | Yes                       | Yes                    |
| Frequency of Dividend Declarations                                 | Daily, mo                         | nthly, quart                               | erly, semi-a                        | nnually, an                | nually.                   |                          |                           |  |                           |                        |
| Distributing Plus (e)<br>Share Classes                             | Yes                               | No   | No                                  | No                         | No                        | No                       | No                        | Yes  | Yes                       | Yes                    |
| Distributing Plus Share<br>Classes                                 | Yes                               | No   | No                                  | No                         | No                        | No                       | No                        | Yes  | Yes                       | Yes                    |
| Frequency of Dividend Declarations                                 | Monthly.                          |  | •                                   |                            | 1                         |                          | 1                         |  | 1                         |                        |
| FEES & EXPENSES  |                                   |  | •                                   | ı                          |                           |                          |                           |  |                           | Ī                      |
| Initial Sales Charge   | 5.00%                             | N/A  | N/A                                 | N/A                        | N/A                       | N/A                      | N/A                       | None   | None                      | None                   |
| Contingent Deferred Sales Charges                                  | None                              | N/A  | N/A                                 | N/A                        | N/A                       | N/A                      | N/A                       | None   | None                      | None                   |
| Annual Management<br>Fee   | 1.20%                             | N/A  | N/A                                 | N/A                        | N/A                       | N/A                      | N/A                       | 0.50%  | 0.40%                     | None                   |
| Annual Shareholder<br>Services Fee                                 | 0.15%                             | N/A  | N/A                                 | N/A                        | N/A                       | N/A                      | N/A                       | None   | None                      | None                   |
| Annual Administration and Depositary Fee                           | 0.15%                             | N/A  | N/A                                 | N/A                        | N/A                       | N/A                      | N/A                       | 0.15%  | 0.15%                     | 0.15%                  |
| OTHER INFORMATION  |                                   |  |                                     |                            |                           |                          |                           | ·  | ·                         |                        |
| Currency Denominations   | Francs (0<br>(HKD); C<br>(KRW); P | CHF); Japai<br>anadian Do<br>olish Zloty ( | nese Yen (<br>llars (CAD)<br>(PLN). | JPY); Nord<br>; offshore ( | wegian Kro<br>Chinese rer | ner (NOK);<br>nminbi (CN | ; Swedish k<br>H); New Ze | ); Australian<br>(ronor (SEK)<br>aland Dollars<br>n unhedged o | ; Hong Kor<br>s (NZD); Ko | ng Dollars<br>rean Won |
| Minimum Subscription<br>Amounts                                    |                                   | fer to Sche                                |                                     |                            |                           |                          |                           |  |                           |                        |
| Share Class Eligibility & Restrictions                             | Please re                         | fer to Sche                                | dule V of the                       | e Base Pro                 | spectus.                  |                          |                           |  |                           |                        |

# Fund Supplement for the Legg Mason Western Asset Emerging Markets Corporate Bond Fund

This Supplement is dated 21 February 2023.

This Supplement contains information specific to the Legg Mason Western Asset Emerging Markets Corporate Bond Fund (the "Fund"), a sub-fund of Franklin Templeton Global Funds plc. The Company is an umbrella fund with segregated liability between sub-funds. This Supplement forms part of and should be read in conjunction with the latest Base Prospectus.

This Fund is closed to new subscriptions (including conversions into the Fund) and is in the process of being terminated.

**INVESTMENT OBJECTIVE AND POLICIES:** Investors should note that an investment in the Fund should not constitute a substantial proportion of an investment portfolio and may not be appropriate for all investors.

Due to the investment policies of the Fund, it may have highly volatile performance.

The Fund's investment objective is to maximise total return, consisting of income and capital appreciation.

The Fund invests at least 70% of its Net Asset Value in Emerging Market Corporate Bonds denominated in any currency, that are listed or traded on Regulated Markets, including (i) freely transferable promissory notes, debentures, fixed and floating rate bonds (including zero coupon bonds), convertible and non-convertible notes, commercial paper, certificates of deposits, and bankers acceptances issued by industrial, utility, finance, commercial banking or bank holding company organisations; (ii) mortgage-backed securities (including collateralised debt obligations); (iii) securitised participations in loans that are freely transferable securities; (iv) structured notes that are transferable securities whose underlying exposure may be to fixed income securities; and (v) asset-backed securities.

The Fund may invest up to 30% of its Net Asset Value in the following types of securities that are listed or traded on Regulated Markets (the following may be denominated in any currency) and where they are not Emerging Market Corporate Bonds: (i) debt securities issued or guaranteed by national governments located in any country, their agencies or instrumentalities and political sub-divisions (including inflation protected securities);(ii) corporate debt securities of issuers located in countries other than Emerging Market Countries whose securities are listed or traded on Regulated Markets, including freely transferable promissory notes, debentures, fixed and floating rate bonds (including zero coupon bonds), convertible and non-convertible notes, commercial paper, certificates of deposits, and bankers acceptances issued by industrial, utility, finance, commercial banking or bank holding company organisations; (iii) mortgage-backed securities (including collateralised debt obligations); (iv) securitised participations in loans that are freely transferable securities; (v) structured notes that are transferable securities whose underlying exposure may be to fixed income securities; (vi) asset-backed securities; (vii) preferred shares; and (viii) other open-ended collective investment schemes within the meaning of Regulation 68(1)(e) of the UCITS Regulations.

The Fund may invest in common stocks, preferred securities, convertible securities, warrants, rights and their equivalents, either pursuant to opportunities made available as a result of the Fund's holdings of certain debt securities, or in offerings unrelated to any debt security held by the Fund ("independent offerings"). The Fund will not invest more than 25% of its Net Asset Value in convertible debt securities issued in independent offerings and not more than 10% of its Net Asset Value in preferred shares issued in independent offerings. Investments in common stocks, preferred securities, warrants, rights and their equivalents (including through independent offerings and otherwise) in aggregate will not exceed 30% of the Fund's Net Asset Value.

As restrictions to the foregoing, the Fund may not invest more than 10% of its Net Asset Value, respectively, for the following types of securities: (i) mortgage-backed securities (including collateralised debt obligations); (ii) structured notes that are transferable securities whose underlying exposure may be to fixed income securities; and (iii) asset-backed securities. The mortgage-backed securities, asset-backed securities, structured notes and credit-linked notes in which the Fund may invest may contain embedded derivatives and/or leverage. The Fund may be leveraged as a result, subject to the overall leverage limits set forth below.

The Fund will only purchase debt securities rated at least B- by S&P or its equivalent by another NRSRO or, if unrated, deemed to be of comparable quality by the Investment Manager and Sub-Investment Managers (collectively, "Western Asset"). Debt securities that qualify as asset-backed securities, credit-linked notes and similar assets (i.e., investments whose yield or repayment is linked to credit risks or that are used to transfer the credit risk of a third party) may only be purchased by the Fund if rated Investment Grade or if unrated deemed by Western Asset to be of comparable quality.

If more than one NRSRO rates a security and the ratings are not equivalent, the second highest rating will be considered the security's rating. If a security is downgraded after its purchase by the Fund to below the minimum required rating, subject to the current BaFin VAG requirements, if less than 3% of the fund's Net Asset Value is invested in assets lower than B-/B3, the downgraded assets can be held if the Investment Manager determines that the interests of the Fund are not adversely affected. The Fund does not intend to invest more than 10% of its Net Asset Value in debt securities issued or guaranteed by any single sovereign issuer (including its government, public or local authority) which is rated below Investment Grade or unrated. See Schedule IV of the Base Prospectus for more information on the ratings of the various NRSROs.

Subject to the above restrictions, the Fund may invest up to 10% of its Net Asset Value in units or shares of other UCITS or other collective investment schemes within the meaning of Regulation 68(1)(e) of the UCITS Regulations, provided such collective investment schemes comply in making their investments with the minimum rating requirements applicable to debt securities and to asset-backed and similar securities, as set out above. The purpose of such investments will be to gain exposure to the types of investments described herein.

The Fund may purchase unsecuritised participations in or assignments of floating rate mortgages or other commercial loans that are liquid and will provide for interest rate adjustments at least every 397 days and which may be secured by real estate or other assets. These participations may be interests in, or assignments of, the loan and may be acquired from banks or brokers that have made the loan or members of the lending syndicate. Such participations, combined with any other investments that are subject to Clause 2.1 in Schedule II.A. of the Base Prospectus, will not exceed 10 per cent of the Net Asset Value of the Fund in the aggregate.

The Fund will typically purchase an Emerging Market Corporate Bond if Western Asset believes that the yield and potential for capital appreciation of the obligation are sufficiently attractive in light of the risks of ownership of the obligation. In determining whether the Fund should invest in a particular Emerging Market Corporate Bond, Western Asset will consider factors such as: price, coupon and yield to maturity; the Sub-Investment Manager's assessment of the credit quality of the issuer; the issuer's available cash flow and the related coverage ratios; the property, if any, securing the obligation and the express terms of the obligation, including default and early redemption provisions. In addition, Western Asset, in assessing potential investments of the Fund, will consider, and may rely upon in part, analyses performed by persons unaffiliated with Western Asset. The Fund may invest in debt securities (included any of the types mentioned in these policies) issued by Russian issuers, provided that such investment does not in the aggregate exceed 25 per cent of the Fund's Net Asset Value.

The Fund may invest (whether for investment purposes or the purposes of efficient portfolio management) in certain types of derivatives, as described in the "Investment Techniques and Instruments and Financial Derivative Instruments" section of the Base Prospectus, including options, futures and options on futures, swaps (including total return swaps) and options on swaps, and forward currency exchange contracts. To the extent that the Fund uses financial derivative instruments, and subject to the limit set out herein, it will do so to gain or hedge exposure to the investments, including Emerging Market Corporate Bonds, and countries contemplated in these investment policies. The Fund will not be leveraged in excess of 100% of its Net Asset Value. The Fund may have long positions

(including derivatives) of up to 200% of its Net Asset Value, and the Fund may have short derivative positions of up to 100% of its Net Asset Value, as calculated using the commitment approach. Subject to these limits, the Fund is expected to be net long. The Fund may take long and short derivative positions on individual debt securities, indices (which meet the eligibility requirements of the Central Bank) comprised of the assets described in these policies, currencies and interest rates. However, the Fund will not take direct short positions on individual securities.

Financial derivative instruments, in general, involve special risks and costs and may result in losses to the Fund. For a fuller description of the risks involved, please see the section entitled "Risk Factors" in the Base Prospectus.

The Fund may have exposure to Reverse Repurchase Agreements for efficient portfolio management purposes and subject to the requirements of the Central Bank. The Fund's maximum exposure to total return swaps and SFTs, based on the notional value of such instruments, is 100% of its Net Asset Value. It is expected that the Fund will have exposure to these instruments in the range of 0% to 20% of its Net Asset Value.

Investors' attention is drawn to the section entitled "Further Information on the Securities in Which the Funds May Invest" in the Base Prospectus.

**BENCHMARK:** The Fund's benchmark index is the JPMorgan Corporate Emerging Markets Bond Index Broad Diversified (the "Benchmark"). The Fund is actively managed, and the Investment Manager is not constrained by the Benchmark. The Investment Manager has discretion in selecting investments within the Fund's objective and investment policies. The Benchmark is used for performance comparison purposes and by the Investment Manager in measuring and managing investment risk. The Fund's investments will include components of the Benchmark, although the weightings of the Fund's holdings may differ materially from those of the Benchmark and will normally include instruments not included in the Benchmark. The Investment Manager may overweight such investments in the Benchmark and include other non-Benchmark instruments which it considers to offer more attractive risk/reward characteristics and may underweight or not invest at all in other Benchmark investments which the Investment Manager considers less attractive.

FUND CATEGORY: Fixed Income Fund.

**PROFILE OF A TYPICAL INVESTOR:** The Fund could be a suitable investment for investors who are looking to invest in a fund that is seeking total return over the long-term through income and capital appreciation and who are willing to accept fluctuations (sometimes significant) in the Net Asset Value per share of such Fund during the short term.

#### **PRIMARY RISKS:** The Fund's primary risks are:

- Risks of Debt Securities
  - Interest Rate Risk
  - o Liquidity Risk
  - Credit Risk
  - Risk of High Yield Securities
- Risks of Emerging Markets
- Custody and Settlement Risks
- Derivatives Risks

#### **DERIVATIVE RISK MEASUREMENT METHODOLOGY:** Commitment approach.

**INVESTMENT MANAGER:** Western Asset Management Company Limited

**SUB-INVESTMENT MANAGERS:** Western Asset Management Company, LLC, Western Asset Management Company Distribuidora de Títulos e Varoles Mobiliarios Limitada, Western Asset Management Company Pte. Ltd and Western Asset Management Company Ltd.

BASE CURRENCY OF FUND: US Dollar.

#### KEY INFORMATION FOR BUYING, SELLING AND EXCHANGING SHARES:23

Dealing Deadline: 4.00 pm in New York (Eastern Time) in the United States on the relevant

Dealing Day.

**Valuation Point:** 4.00 pm in New York (Eastern Time) in the United States.

**Settlement:** Three Business Days after the relevant Dealing Day for Share subscriptions.

Three Business Days from receipt by the Administrator of correct redemption

documentation for Share redemptions.

Business Day: A day on which the New York Stock Exchange is open for normal business or

any such other day as the Directors may determine and notify in advance to

Shareholders.

**Share Class Types:** See Summary of Shares table on the following page.

**Fees & Expenses:** See Summary of Shares table on the following page.

 $^{\rm 23}$  See the Base Prospectus for more detailed information.

\_

#### **SUMMARY OF SHARES:**

|   | Class                                   | Class  | Class  | Class  | Class<br>F   | Class   | Class<br>T   | Class<br>X                                   | Premier  | S   | LM                                |
|---|---|--|--|--|--|---|--|--|--|---|-----------------------------------|
| Accumulating Share Classes                                | A<br>Yes                                | B<br>Yes   | C<br>Yes   | Yes  | Yes  | R<br>Yes  | Yes  | Yes  | Class<br>Yes   | Class<br>Yes                                | Class<br>Yes                      |
| Distributing Share Classes (other than Plus (e) and Plus) | Yes                                     | Yes  | Yes  | Yes  | Yes  | Yes   | Yes  | Yes  | Yes  | Yes   | Yes                               |
| Frequency of Dividend Declarations                        | Daily, m                                | nonthly, qu                                      | uarterly, s  | emi-annua  | ally, annu   | ally.   |  |  |  |   |                                   |
| Distributing Plus (e) Share Classes                       | Yes                                     | No   | No   | Yes  | Yes  | Yes   | Yes  | Yes  | Yes  | Yes   | Yes                               |
| Distributing Plus Share<br>Classes                        | Yes                                     | No   | No   | Yes  | Yes  | Yes   | Yes  | Yes  | Yes  | Yes   | Yes                               |
| Frequency of Dividend Declarations                        | Monthly                                 | , quarterly                                      | /, semi-ar   | nually an  | d annually   | <b>/</b> .                                      |  |  |  |   |                                   |
| FEES & EXPENSES   |   |  |  |  |  |   |  |  |  |   |                                   |
| Initial Sales Charge                                      | 5.00%                                   | None   | None   | 2.50%  | None   | None  | None   | None   | None   | None  | None                              |
| Contingent Deferred Sales<br>Charges                      | None                                    | 5.00%  | 1.00%  | None   | None   | None  | 3.00%  | None   | None   | None  | None                              |
| Annual Management Fee                                     | 1.50%                                   | 1.75%  | 2.00%  | 2.10%  | 0.80%  | 1.10%   | 1.50%  | 0.75%  | 0.55%  | 0.45%                                       | None                              |
| Annual Shareholder<br>Services Fee                        | 0.15%                                   | 0.15%  | 0.15%  | 0.15%  | None   | 0.15%   | 0.15%  | 0.15%  | None   | None  | None                              |
| Annual Supplemental Distribution Fee                      | None                                    | None   | None   | None   | None   | None  | 1.00%  | None   | None   | None  | None                              |
| Annual Administration and Depositary Fee                  | 0.15%                                   | 0.15%  | 0.15%  | 0.15%  | 0.15%  | 0.15%   | 0.15%  | 0.15%  | 0.15%  | 0.15%                                       | 0.15%                             |
| OTHER INFORMATION   |   |  |  |  |  |   |  |  |  |   |                                   |
| Currency Denominations                                    | Swiss F<br>Dollars<br>Korean<br>Share o | rancs (CF<br>(HKD); Ca<br>Won (KR)<br>classes in | IF); Japar<br>anadian C<br>W); Polish<br>the curre<br>hare class | nese Yen Oollars (CA or Zloty (PL encies others type | (JPY); No<br>AD); offsh<br>⊾N); Hung<br>ner than t | rwegian k<br>ore Chine<br>arian For<br>the Base | Kroner (No<br>ese renmin<br>int (HUF);<br>Currency | OK); Swe<br>nbi (CNH)<br>Czech K<br>are avai | GD); Austra<br>dish Kronor<br>i; New Zeal<br>oruna (CZK<br>lable in unl<br>variation – | (SEK); Ho<br>and Dollar<br>().<br>hedged or | ong Kong<br>rs (NZD);<br>r hedged |
| Minimum Subscription<br>Amounts                           | Please                                  | refer to So                                      | chedule IX   | of the Ba  | ase Prosp  | ectus.  |  |  |  |   |                                   |
| Share Class Eligibility & Restrictions                    | Please                                  | refer to So                                      | chedule V  | of the Ba  | se Prospe  | ectus.  |  |  |  |   |                                   |
| Initial Offer Period                                      | 2 Decer                                 | nber 2022  | and shal   |  | 00 pm (Iri   | sh time) c                                      | n 2 June :   | 2023 or s                                    | begin at 9.0<br>uch other da   |   |                                   |
| Initial Offer Price                                       |   | refer to th                                      |  |  |  |   | itled "Adn   | ninistratio                                  | n of the Co  | mpany –                                     | Minimum                           |

## Fund Supplement for the Legg Mason Western Asset Emerging Markets Total Return Bond Fund

This Supplement is dated 21 February 2023.

This Supplement contains information specific to the Legg Mason Western Asset Emerging Markets Total Return Bond Fund (the "Fund"), a sub-fund of Franklin Templeton Global Funds plc. The Company is an umbrella fund with segregated liability between sub-funds. This Supplement forms part of and should be read in conjunction with the latest Base Prospectus.

This Fund is closed to new subscriptions (including conversions into the Fund) and is in the process of being terminated.

**INVESTMENT OBJECTIVE AND POLICIES:** The Fund's investment objective is to maximise total return, consisting of income and capital appreciation.

The Fund invests at least 80% of its Net Asset Value in (i) debt securities of issuers located in Emerging Market Countries (hereinafter "Emerging Market Debt Securities") that are listed or traded on Regulated Markets listed in Schedule III of the Base Prospectus, and (ii) units or shares of other collective investment schemes within the meaning of Regulation 68(1)(e) of the UCITS Regulations and such investments will be for the purpose of gaining exposure to the types of instruments described herein or otherwise to pursue the investment objective and policies of the Fund. The Fund may invest in the following types of securities that are listed or traded on Regulated Market: debt securities issued or quaranteed by national governments located in Developed Countries and Emerging Market Countries. their agencies or instrumentalities and political sub-divisions (including inflation protected securities); corporate debt securities of issuers located in developed and emerging markets whose securities are listed or traded on Regulated Markets, including freely transferable promissory notes, debentures, bonds (including zero coupon bonds), convertible and non-convertible notes, contingent convertible bonds (a maximum of 10% of the Fund's Net Asset Value may be invested in contingent convertible bonds), commercial paper, certificates of deposits, and bankers acceptances issued by industrial, utility, finance, commercial banking or bank holding company organisations; mortgage-backed securities (including collateralised debt obligations), securitised participations in loans that are freely transferable securities, structured notes that are transferable securities whose underlying exposure may be to fixed income securities; asset-backed securities; preferred shares and other open-ended collective investment schemes within the meaning of Regulation 68(1)(e) of the UCITS Regulations; and provided that at least two-thirds of the Fund's Net Asset Value is invested in non-convertible debt securities.

A maximum of 25% of the Fund's Net Asset Value may be invested in convertible debt securities. The Fund will not invest in equity securities, including warrants, except for: (1) preferred shares, provided that not more than 10% of the Fund's Net Asset Value may be invested in preferred shares listed or traded on Regulated Markets listed in Schedule III of the Base Prospectus and (2) equity securities acquired via conversions of convertible debt securities or via corporate actions of issuers (such as issuing equities to replace previously issued debt securities). The Fund may invest up to 15% of its Net Asset Value in securitised loan participations. The Fund may purchase unsecuritised participations in or assignments of floating rate mortgages or other commercial loans that are liquid and will provide for interest rate adjustments at least every 397 days and which may be secured by real estate or other assets. These participations may be interests in, or assignments of, the loan and may be acquired from banks or brokers that have made the loan or members of the lending syndicate. Such participations, combined with any other investments that are subject to Clause 2.1 in Schedule II.A. of the Base Prospectus, will not exceed 10% of the Net Asset Value of the Fund in the aggregate.

The Fund's investments may be denominated in currencies other than the Base Currency. Therefore, the Fund may be exposed to currency risk due to fluctuations in the exchange rate between such other currencies and the Base Currency. The Investment Manager and Sub-Investment Manager (collectively, "Western Asset") may or may not attempt to hedge against or mitigate this foreign currency

risk. Investors should note that an investment in the Fund should not constitute a substantial proportion of an investment portfolio and may not be appropriate for all investors.

Western Asset will determine the eligibility for investment of a particular investment for the Fund based generally on publicly available information and inquiries made of the issuing entity. The Fund will typically purchase an Emerging Market Debt Security if Western Asset believes that the yield and potential for capital appreciation of the obligation are sufficiently attractive in light of the risks of ownership of the obligation. In determining whether the Fund should invest in a particular Emerging Market Debt Security, Western Asset will consider factors such as: price, coupon and yield to maturity; Western Asset's assessment of the credit quality of the issuer; the issuer's available cash flow and the related coverage ratios; the property, if any, securing the obligation and the express terms of the obligation, including default and early redemption provisions. Western Asset will also review ratings, to the extent available, assigned to the Emerging Market Debt Security, although Western Asset's judgment as to credit quality of the obligation may differ from that suggested by the ratings published by a rating service. In addition, Western Asset, in assessing potential investments of the Fund, will consider, and may rely upon in part, analyses performed by persons unaffiliated with Western Asset.

The Fund may invest in certain types of derivatives, as described in the "Investment Techniques and Instruments and Financial Derivative Instruments" section of the Base Prospectus, including options, futures and options on futures, swaps (including total return swaps) and forward currency exchange contracts. The Fund may be leveraged up to 80% of its Net Asset Value as a result of its use of derivatives. The Fund may have long positions (including derivatives) of up to 140% of its Net Asset Value, and the Fund may have short derivative positions of up to 40% of its Net Asset Value, as calculated using the commitment approach. Subject to these limits, the Fund is expected to be net long. The Fund may take long and short derivative positions on individual debt securities, indices (which meet the eligibility requirements of the Central Bank) comprised of the assets described in these policies, currencies and interest rates. However, the Fund will not take direct short positions on individual securities.

The Fund may have exposure to Reverse Repurchase Agreements for efficient portfolio management purposes and subject to the requirements of the Central Bank. The Fund's maximum exposure to total return swaps and SFTs, based on the notional value of such instruments, is 100% of its Net Asset Value. It is expected that the Fund will have exposure to these instruments in the range of 0% to 20% of its Net Asset Value.

Western Asset expects to invest the Fund's portfolio in debt securities of issuers located in various countries, but may, when opportunities arise to further the Fund's investment objective, invest in securities of issuers located in a relatively small number of countries. Western Asset may also invest the Fund's portfolio in any number of issuers, or may, subject to compliance with the requirements of the Central Bank and the UCITS Regulations, at times concentrate its assets in the securities of a small number of issuers. In particular, the Fund may invest more than 10% (but no more than 35%) of its Net Asset Value in debt securities issued or guaranteed by a single sovereign issuer (including its government, public or local authority) which is rated below Investment Grade or unrated, if the Sub-Investment Manager determine that the debt securities issued or guaranteed by the sovereign issuer are attractively priced, having regard to the risks associated with such securities and Western Asset's outlook on the sovereign issuer.

The Fund will only purchase debt securities rated at least B- by S&P or its equivalent by another NRSRO or, if unrated, deemed to be of comparable quality by Western Asset. Debt securities that qualify as asset-backed securities, credit-linked notes and similar assets (i.e., investments whose yield or repayment is linked to credit risks or that are used to transfer the credit risk of a third party) may only be purchased by the Fund if rated Investment Grade or if unrated deemed by Western Asset to be of comparable quality.

If more than one NRSRO rates a security and the ratings are not equivalent, the second highest rating will be considered the security's rating. In the event that a security is downgraded after its purchase by the Fund to below the minimum required rating, subject to the current BaFin VAG requirements, if less than 3% of the fund's Net Asset Value is invested in assets lower than B- / B3, the downgraded assets can be held if the Investment Manager determines that the interests of the Fund are not adversely

affected. See Schedule IV of the Base Prospectus for more information on the ratings of the various NRSROs.

The Fund may invest up to 10 per cent of its Net Asset Value in units or shares of other UCITS or other collective investment schemes within the meaning of Regulation 68(1)(e) of the UCITS Regulations, provided such collective investment schemes comply in making their investments with the minimum rating requirements applicable to debt securities and to asset-backed and similar securities, as set out above.

Investors' attention is drawn to the section entitled "Further Information on the Securities in Which the Funds May Invest" in the Base Prospectus.

**BENCHMARK:** The Fund does not have a benchmark index. The Fund is actively managed. The Investment Manager has discretion in selecting investments within the Fund's investment objective and policies.

FUND CATEGORY: Fixed Income Fund.

**PROFILE OF A TYPICAL INVESTOR:** The Fund could be a suitable investment for investors who are looking to invest in a fund that is seeking total return over the long term through income and capital appreciation and who are willing to accept fluctuations (sometimes significant) in the Net Asset Value per Share of the Fund during the short term.

#### PRIMARY RISKS: The Fund's primary risks are:

- Risks of Debt Securities
  - o Interest Rate Risk
  - Liquidity Risk
  - Credit Risk
  - Risk of Government Securities
  - Risk of High Yield Securities
  - Risk of Rated and Unrated Securities
- Risks of Emerging Markets
- · Custody and Settlement Risks
- Derivatives Risks
- Concentration Risk
- Risks of Convertible Securities

#### **DERIVATIVE RISK MEASUREMENT METHODOLOGY:** Commitment approach.

**INVESTMENT MANAGER:** Western Asset Management Company Limited.

**SUB-INVESTMENT MANAGERS:** Western Asset Management Company, LLC and Western Asset Management Company Pte. Ltd

#### BASE CURRENCY OF FUND: US Dollar.

#### KEY INFORMATION FOR BUYING, SELLING AND EXCHANGING SHARES:24

Dealing Deadline: 4.00 pm in New York (Eastern Time) in the United States on the relevant

Dealing Day.

Valuation Point: 4.00 pm in New York (Eastern Time) in the United States.

**Settlement:** Three Business Days after the relevant Dealing Day for Share subscriptions.

Three Business Days from receipt by the Administrator of correct redemption

documentation for Share redemptions.

\_

<sup>&</sup>lt;sup>24</sup> See the Base Prospectus for more detailed information.

Business Day: A day on which the New York Stock Exchange is open for normal business or

any such other day as the Directors may determine and notify in advance to

Shareholders.

**Share Class Types:** See Summary of Shares table on the following page.

Fees & Expenses: See Summary of Shares table on the following page.

#### **SUMMARY OF SHARES:**

|  | Class  | Class  | Class   | Class  | Class   | Class   | Class   | Class   | Premier   | S  | LM                                |
|--|--|--|---|--|---|---|---|---|---|--|-----------------------------------|
|  | A  | В  | C   | E  | F   | R   | T   | X   | Class   | Class  | Class                             |
| Accumulating Share Classes   | Yes  | Yes  | Yes   | Yes  | Yes   | Yes   | Yes   | Yes   | Yes   | Yes  | Yes                               |
| Distributing Share<br>Classes<br>(other than Plus (e)<br>and Plus) | Yes  | Yes  | Yes   | Yes  | Yes   | Yes   | Yes   | Yes   | Yes   | Yes  | Yes                               |
| Frequency of Dividend Declarations                                 | Daily, m   | onthly, qua  | arterly, sei  | mi-annual  | y, annuall  | y.  |   |   |   |  |                                   |
| Distributing Plus (e)<br>Share Classes                             | Yes  | No   | No  | Yes  | Yes   | Yes   | Yes   | Yes   | Yes   | Yes  | Yes                               |
| Distributing Plus Share Classes                                    | Yes  | No   | No  | Yes  | Yes   | Yes   | Yes   | Yes   | Yes   | Yes  | Yes                               |
| Frequency of Dividend Declarations                                 | Monthly  | , quarterly  | , semi-ann  | ually and  | annually.   |   | l   | l   |   |  | 1                                 |
| FEES & EXPENSES  |  |  |   |  |   |   |   |   |   |  |                                   |
| Initial Sales Charge   | 5.00%  | None   | None  | 2.50%  | None  | None  | None  | None  | None  | None   | None                              |
| Contingent Deferred Sales Charges                                  | None   | 5.00%  | 1.00%   | None   | None  | None  | 3.00%   | None  | None  | None   | None                              |
| Annual Management<br>Fee   | 1.50%  | 1.75%  | 2.00%   | 2.10%  | 0.80%   | 1.10%   | 1.50%   | 0.75%   | 0.55%   | 0.45%  | None                              |
| Annual Shareholder<br>Services Fee                                 | 0.15%  | 0.15%  | 0.15%   | 0.15%  | None  | 0.15%   | 0.15%   | 0.15%   | None  | None   | None                              |
| Annual Supplemental Distribution Fee                               | None   | None   | None  | None   | None  | None  | 1.00%   | None  | None  | None   | None                              |
| Annual Administration and Depositary Fee                           | 0.15%  | 0.15%  | 0.15%   | 0.15%  | 0.15%   | 0.15%   | 0.15%   | 0.15%   | 0.15%   | 0.15%  | 0.15%                             |
| OTHER INFORMATION  | N  |  |   |  |   |   |   |   |   |  |                                   |
| Currency<br>Denomination   | Francs (C<br>(HKD); C<br>(KRW); P<br>Share cla<br>Some sha | CHF); Japa<br>anadian D<br>olish Zloty<br>sses in th | anese Yei<br>ollars (CA<br>(PLN); So<br>e currenci<br>letter type | n (JPY); N<br>.D); offsho<br>outh Africa<br>es other t | Norwegian<br>re Chines<br>In Rand (Z<br>han the B | Kroner (I<br>e renminb<br>AR); Hun<br>ase Curre | NOK); Sw<br>ii (CNH); N<br>garian For<br>ncy are a\ | edish Kro<br>New Zeala<br>int (HUF);<br>vailable in | Australian Do<br>nor (SEK); H<br>nd Dollars (I<br>Czech Koru<br>unhedged o<br>see Sched | Hong Kong<br>NZD); Korg<br>na (CZK).<br>r hedged | g Dollars<br>ean Won<br>versions. |
| Minimum<br>Subscription<br>Amounts                                 | Please re  | fer to Sch   | edule IX o  | f the Base   | Prospect  | us.   |   |   |   |  |                                   |
| Share Class Eligibility & Restrictions                             | Please re  | fer to Sch   | edule V of  | the Base   | Prospectu   | IS.   |   |   |   |  |                                   |
| Initial Offer Period   | 2 Decemb   |  | ınd shall e   | nd at 4.00   | pm (Irish   | time) on 2                                      | June 202  |   | egin at 9.00 other date as  | •  |                                   |
| Initial Offer Price  |  | efer to the  |   |  |   | ectus ent                                       | itled "Adm  | ninistration  | of the Cor  | mpany –  | Minimum                           |

## GRANDFATHERED SHARE CLASSES

|   | Class A (G)                         | Class B (G)      | Class L (G) |
|---|-------------------------------------|------------------|-------------|
| Accumulating Share Classes                                      | Yes                                 | Yes              | Yes         |
| Distributing Share Classes<br>(other than Plus (e) and<br>Plus) | Yes                                 | Yes              | Yes         |
| Frequency of Dividend Declarations                              | Daily.                              |                  |             |
| Currency Denomination   | US\$                                | US\$             | US\$        |
| FEES & EXPENSES   |                                     |                  |             |
| Initial Sales Charge  | None                                | None             | None        |
| Contingent Deferred Sales<br>Charges                            | None                                | 4.50%            | 1.00%       |
| Annual Management Fee   | 1.25%                               | 1.75%            | 1.75%       |
| Annual Shareholder<br>Services Fee                              | None                                | None             | None        |
| Annual Administration and Depositary Fee                        | 0.15%                               | 0.15%            | 0.15%       |
| OTHER INFORMATION   |                                     |                  |             |
| Share Class Eligibility & Restrictions                          | Please refer to Schedule V of the E | Base Prospectus. |             |

## Fund Supplement for the FTGF Western Asset Euro Core Plus Bond Fund

This Supplement is dated 21 February 2023.

This Supplement contains information specific to the FTGF Western Asset Euro Core Plus Bond Fund (the "Fund"), a sub-fund of Franklin Templeton Global Funds plc. The Company is an umbrella fund with segregated liability between sub-funds. This Supplement forms part of and should be read in conjunction with the latest Base Prospectus.

**INVESTMENT OBJECTIVE AND POLICIES:** The Fund's investment objective is to maximise total return, through capital appreciation and income.

The Fund invests at least 70% of its Net Asset Value in debt securities denominated in Euro that are listed or traded on Regulated Markets located in Developed Countries and Emerging Market Countries as set out in Schedule III of the Base Prospectus. The Fund invests in the following types of securities that are listed or traded on Regulated Markets: debt securities issued or guaranteed by national governments of Developed Countries and Emerging Market Countries, their agencies, instrumentalities, and political sub-divisions (including inflation-protected securities); debt securities of supranational organisations such as freely transferable promissory notes, bonds and debentures; corporate debt securities of issuers located in or whose securities are listed or traded on Regulated Markets in Developed Countries and Emerging Market Countries, including freely transferable promissory notes, debentures, commercial paper, certificates of deposits, and bankers acceptances issued by industrial, utility, finance, commercial banking or bank holding company organisations; contingent convertible bonds (a maximum of 10% of the Fund's Net Asset Value may be invested in contingent convertible bonds); mortgage-backed and asset-backed securities; preferred shares; and other open-ended collective investment schemes within the meaning of Regulation 68(1)(e) of the UCITS Regulations. A maximum of 25% of the Fund's Net Asset Value may be invested in convertible debt securities.

The Fund will not invest in equity securities, including warrants, except for (1) preferred shares to a maximum of 10% of the Fund's Net Asset Value; and (2) equity securities acquired via conversions of convertible debt securities or via corporate actions of issuers (such as issuing equities to replace previously issued debt securities).

Any exposure to non-Euro currencies will be hedged back to the Euro, except that up to 10% of the Fund's Net Asset Value may be exposed to other European currencies without being hedged back to the Euro.

The Fund may invest in certain types of derivatives, as described in the "Investment Techniques and Instruments and Financial Derivative Instruments" section of the Base Prospectus, including options, futures and options on futures, swaps (including total return swaps) and forward currency exchange contracts. The Fund may be leveraged up to 100% of its Net Asset Value (as calculated using the commitment approach) as a result of its use of derivatives. The Fund may have long positions (including derivatives) up to 200% of its Net Asset Value, and the Fund may have short derivative positions of up to 100% of its Net Asset Value, as calculated using the commitment approach. Subject to these limits, the Fund is expected to be net long. The Fund may take long and short derivative positions to gain or hedge exposure to individual debt securities, indices (which meet the eligibility requirements of the Central Bank) comprised of the assets described in these policies, currencies and interest rates, or to adjust the average weighted duration of the Fund's portfolio. However, the Fund will not take direct short positions on individual securities.

The Fund may have exposure to Reverse Repurchase Agreements for efficient portfolio management purposes and subject to the requirements of the Central Bank. The Fund's maximum exposure to total return swaps and SFTs, based on the notional value of such instruments, is 100% of its Net Asset Value. It is expected that the Fund will have exposure to these instruments in the range of 0% to 20% of its Net Asset Value.

The Fund will only purchase debt securities rated at least B- by S&P or its equivalent by another NRSRO or, if unrated, deemed to be of comparable quality by the Investment Manager and Sub-Investment Manager (collectively, "Western Asset"). Debt securities that qualify as asset-backed securities, credit-linked notes and similar assets (i.e., investments whose yield or repayment is linked to credit risks or that are used to transfer the credit risk of a third party) may only be purchased by the Fund if rated Investment Grade or if unrated deemed by Western Asset to be of comparable quality.

If more than one NRSRO rates a security and the ratings are not equivalent, the second highest rating will be considered the security's rating. If a security is downgraded after its purchase by the Fund to below the minimum required rating, subject to the current BaFin VAG requirements, if less than 3% of the fund's Net Asset Value is invested in assets lower than B- / B3, the downgraded assets can be held if the Investment Manager determines that the interests of the Fund are not adversely affected. See Schedule IV of the Base Prospectus for more information on the ratings of the various NRSROs.

The Fund may purchase unsecuritised participations in or assignments of floating rate mortgages or other commercial loans that are liquid and will provide for interest rate adjustments at least every 397 days and which may be secured by real estate or other assets. These participations may be interests in, or assignments of, the loan and may be acquired from banks or brokers that have made the loan or members of the lending syndicate. Such participations, combined with any other investments that are subject to Clause 2.1 in Schedule II.A. of the Base Prospectus, will not exceed 10% of the Net Asset Value of the Fund in the aggregate.

Subject to the above restrictions, the Fund may invest up to 10% of its Net Asset Value in units or shares of other UCITS or other collective investment schemes within the meaning of Regulation 68(1)(e) of the UCITS Regulations, provided such collective investment schemes comply in making their investments with the minimum rating requirements applicable to debt securities and to asset-backed and similar securities, as set out above.

Investors' attention is drawn to the section entitled "Further Information on the Securities in Which the Funds May Invest" in the Base Prospectus.

**BENCHMARK:** The Fund's benchmark index is the FTSE Euro Broad Investment Grade Index (the "Benchmark"). The Fund is actively managed, and the Investment Manager is not constrained by the Benchmark. The Investment Manager has discretion in selecting investments within the Fund's objective and investment policies. The Benchmark is used for performance comparison purposes and by the Investment Manager in measuring and managing investment risk. The Fund's investments will include components of the Benchmark, although the weightings of the Fund's holdings may differ materially from those of the Benchmark and will normally include instruments not included in the Benchmark. The Investment Manager may overweight such investments in the Benchmark and include other non-Benchmark instruments which it considers to offer more attractive risk/reward characteristics and may underweight or not invest at all in other Benchmark investments which the Investment Manager considers less attractive. The Fund's exposure to currencies will not differ more than 10% from the Benchmark's exposure to currencies.

FUND CATEGORY: Fixed Income Fund.

**PROFILE OF A TYPICAL INVESTOR:** The Fund could be a suitable investment for investors who are looking to invest in a fund that is seeking total return over the long-term through income and capital appreciation and who are willing to accept fluctuations (sometimes significant) in the Net Asset Value per Share of the Fund during the short term.

**PRIMARY RISKS:** The Fund's primary risks are:

- Risks of Debt Securities
  - o Interest Rate Risk
  - Liquidity Risk
  - o Credit Risk
  - o Risk of Government Securities
  - Risk of Rated and Unrated Securities
  - Risk of Unsecured European Bank Debt Instruments

- Eurozone Risks
- Risks of Emerging Markets
- Custody and Settlement Risks
- Derivative Risks
- Risks of Asset-Backed Securities
- Risks of Mortgage-Backed Securities
- Risks of Convertible Securities

**DERIVATIVE RISK MEASUREMENT METHODOLOGY:** Commitment approach.

**INVESTMENT MANAGER:** Western Asset Management Company Limited.

SUB-INVESTMENT MANAGER: Western Asset Management Company, LLC

BASE CURRENCY OF FUND: Euro.

KEY INFORMATION FOR BUYING, SELLING AND EXCHANGING SHARES:25

**Dealing Deadline:** 4.00 pm in New York (Eastern Time) in the United States on the relevant

Dealing Day.

**Valuation Point:** 4.00 pm in New York (Eastern Time) in the United States.

**Settlement:** Three Business Days after the relevant Dealing Day for Share subscriptions.

Three Business Days from receipt by the Administrator of correct redemption

documentation for Share redemptions.

Business Day: A day on which retail banks in London are open for normal business or any

such other day as the Directors may determine and notify in advance to

Shareholders.

**Share Class Types:** See Summary of Shares table on the following page.

**Fees & Expenses:** See Summary of Shares table on the following page.

<sup>&</sup>lt;sup>22</sup> See the Base Prospectus for more detailed information.

#### **SUMMARY OF SHARES:**

|   | Class<br>A                              | Class<br>B                       | Class<br>C   | Class<br>E   | Class<br>F   | Class<br>R  | Class<br>T  | Class<br>X                                       | Premier<br>Class  | S<br>Class                           | LM<br>Class                      |
|---|---|----------------------------------|--|--|--|---|---|--|---|--------------------------------------|----------------------------------|
| Accumulating Share Classes                                      | Yes                                     | Yes                              | Yes  | Yes  | Yes  | Yes   | Yes   | Yes  | Yes   | Yes                                  | Yes                              |
| Distributing Share Classes<br>(other than Plus (e) and<br>Plus) | Yes                                     | Yes                              | Yes  | Yes  | Yes  | Yes   | Yes   | Yes  | Yes   | Yes                                  | Yes                              |
| Frequency of Dividend Declarations                              | Daily, m                                | onthly, qu                       | arterly, se  | emi-annua  | lly, annual  | ly.   |   |  |   |                                      |                                  |
| Distributing Plus (e) Share Classes                             | Yes                                     | No                               | No   | Yes  | Yes  | Yes   | Yes   | Yes  | Yes   | Yes                                  | Yes                              |
| Distributing Plus Share<br>Classes                              | Yes                                     | No                               | No   | Yes  | Yes  | Yes   | Yes   | Yes  | Yes   | Yes                                  | Yes                              |
| Frequency of Dividend Declarations                              | Monthly,                                | quarterly,                       | semi-anr   | nually and   | annually.  |   |   |  |   |                                      |                                  |
| FEES & EXPENSES   |   |                                  |  |  |  |   |   |  |   |                                      |                                  |
| Initial Sales Charge  | 5.00%                                   | None                             | None   | 2.50%  | None   | None  | None  | None   | None  | None                                 | None                             |
| Contingent Deferred Sales<br>Charges                            | None                                    | 5.00%                            | 1.00%  | None   | None   | None  | 3.00%   | None   | None  | None                                 | None                             |
| Annual Management Fee   | 0.80%                                   | 1.05%                            | 1.30%  | 1.40%  | 0.55%  | 0.40%   | 0.80%   | 0.30%  | 0.30%   | 0.20%                                | None                             |
| Annual Shareholder<br>Services Fee                              | 0.15%                                   | 0.15%                            | 0.15%  | 0.15%  | None   | 0.15%   | 0.15%   | 0.15%  | None  | None                                 | None                             |
| Annual Supplemental Distribution Fee                            | None                                    | None                             | None   | None   | None   | None  | 1.00%   | None   | None  | None                                 | None                             |
| Annual Administration and Depositary Fee                        | 0.15%                                   | 0.15%                            | 0.15%  | 0.15%  | 0.15%  | 0.15%   | 0.15%   | 0.15%  | 0.15%   | 0.15%                                | 0.15%                            |
| OTHER INFORMATION   |   |                                  |  |  |  |   |   |  |   |                                      |                                  |
| Currency Denominations  | Swiss F<br>Dollars<br>Korean<br>Share o | rancs (Cl<br>(HKD); C<br>Won (KR | ĤF); Japa<br>canadian<br>W); Polisl<br>the currer<br>s letter ty   | nese Yen<br>Dollars (C<br>n Zloty (PL<br>ncies other | (JPY); No<br>AD); offsh<br>N); Hunga<br>than the E | orwegian k<br>lore Chine<br>arian Forir<br>Base Curre | Kroner (No<br>ese renmin<br>et (HUF); (<br>ency are a | OK); Swe<br>nbi (CNH)<br>Czech Ko<br>vailable ir | GD); Austral<br>dish Kronor<br>); New Zeala<br>runa (CZK).<br>n unhedged o<br>– see Scheo | (SEK); Ho<br>and Dollar<br>or hedged | ong Kong<br>rs (NZD)<br>versions |
| Minimum Subscription<br>Amounts                                 | Please                                  | refer to S                       | chedule I  | X of the Ba  | ase Prospe   | ectus.  |   |  |   |                                      |                                  |
| Share Class Eligibility & Restrictions                          | Please                                  | refer to S                       | chedule V  | of the Ba  | se Prospe  | ctus.   |   |  |   |                                      |                                  |
| Initial Offer Period  | 22 Febr                                 | ruary 2023                       | 3 and sha  | ll end at 4.   | 00 pm Ne   | w York (Ea  | astern Tim  | ne) on 21 .                                      | egin at 9.00<br>August 2023<br>Central Ban  | or sùch o                            |                                  |
| Initial Offer Price   |   |                                  | as the Directors may determine, in accordance with the requirements of the Central Bank.  Please refer to the section of the Base Prospectus entitled "Administration of the Company – Minimum Subscription Amounts and Initial Offer Prices." |  |  |   |   |  |   |                                      |                                  |

| GRANDFATHERED SHARE CLA                                   | SSES   |          |  |  |  |  |  |
|---|--|----------|--|--|--|--|--|
|   | Class GA   | Class GE |  |  |  |  |  |
| Accumulating Share Classes                                | Yes  | Yes      |  |  |  |  |  |
| Distributing Share Classes (other than Plus (e) and Plus) | Yes  | No       |  |  |  |  |  |
| Frequency of Dividend Declarations                        | Annual   | N/A      |  |  |  |  |  |
| Currency Denomination                                     | Euro   | Euro     |  |  |  |  |  |
| FEES & EXPENSES   |  |          |  |  |  |  |  |
| Initial Sales Charge                                      | None   | None     |  |  |  |  |  |
| Contingent Deferred Sales<br>Charges                      | None   | None     |  |  |  |  |  |
| Annual Management Fee                                     | 0.82%  | 1.42%    |  |  |  |  |  |
| Annual Shareholder Services<br>Fee                        | None   | None     |  |  |  |  |  |
| Annual Administration and Depositary Fee                  | 0.15%  | 0.15%    |  |  |  |  |  |
| OTHER INFORMATION   |  |          |  |  |  |  |  |
| Share Class Eligibility & Restrictions                    | The Grandfathered Share Classes may be made available subscriptions by existing Shareholders in the Shareh |          |  |  |  |  |  |

#### Fund Supplement for the Legg Mason Western Asset Euro High Yield Fund

This Supplement is dated 21 February 2023.

This Supplement contains information specific to the Legg Mason Western Asset Euro High Yield Fund (the "Fund"), a sub-fund of Franklin Templeton Global Funds plc. The Company is an umbrella fund with segregated liability between sub-funds. This Supplement forms part of and should be read in conjunction with the latest Base Prospectus.

This Fund is closed to new subscriptions (including conversions into the Fund) and is in the process of being terminated.

**INVESTMENT OBJECTIVE AND POLICIES:** The Fund's investment objective is to provide a high level of current income.

The Fund invests at least two-thirds (and up to 100%) of its Net Asset Value in high-yielding debt securities (as described in the next paragraph) that are denominated in Euro, listed or traded on Regulated Markets listed in Schedule III of the Base Prospectus, and from issuers located anywhere in the world. Such high-yielding debt securities are rated below Investment Grade or are unrated securities deemed to be of equivalent quality by the Investment Manager and Sub-Investment Managers (collectively, "Western Asset"). Western Asset does not rely solely on the ratings of rated securities in making investment decisions but also evaluate other economic and business factors affecting the issuer.

The Fund seeks to achieve its investment objective by investing in debt securities, including (i) debt securities issued or guaranteed by national governments, their agencies, instrumentalities and political sub-divisions; (ii) corporate debt securities, including freely transferable promissory notes, debentures, adjustable rate bonds, floating rate bonds, planned amortisation bonds, targeted amortisation bonds, principal only bonds, Eurobonds, Eurodollar bonds and Yankee dollar instruments, payment-in-kind bonds, zero coupon bonds, non-convertible notes, commercial paper, certificates of deposit, and bankers' acceptances issued by industrial, utility, finance, commercial banking or bank holding company organisations; (iii) securitised participations in loans that are transferable securities; (iv) structured notes that are transferable securities; (v) mortgage-backed securities; and (vi) asset-backed securities that are structured as debt securities. Whether such securities will form part of the high-yielding debt securities or otherwise will depend on their ratings.

Further, subject to the above restrictions, the Fund's remaining assets (being not more than one-third of its Net Asset Value) may be held in (i) debt securities rated above BB+ by S&P or the equivalent by another NRSRO, or unrated securities deemed by Western Asset to be of equivalent quality; (ii) preferred shares and warrants when such investments are consistent with the Fund's investment objective of high current income; as well as (iii) cash or short term money market instruments with remaining maturities of 13 months or less, which are instruments normally dealt in on the money market which are liquid (i.e., capable of being converted to cash within 7 business days at a price closely approximating its current valuation and may include any of the following investments with maturities of 13 months of less; (a) debt securities that are issued or guaranteed by the national governments, their agencies, instrumentalities or political sub-divisions; (b) corporate debt securities including freely transferable promissory notes, debentures, bonds (including zero coupon bonds), convertible and nonconvertible notes, commercial paper, certificates of deposit, and bankers' acceptances issued by industrial, utility, finance, commercial banking or bank holding company organisations; (c) mortgagebacked securities; (d) structured notes that are transferable securities; (e) securitised participations in loans that are transferable securities; (f) warrants; (g) asset-backed securities; and (h) Reverse Repurchase Agreements (for efficient portfolio management purposes only and subject to the requirements of the Central Bank). A maximum of 25% of the Fund's Net Asset Value may be invested in convertible debt securities and/or debt securities with an option to acquire equity securities. The Fund will not purchase equity securities or beneficial interests in equity securities except for preferred shares or warrants, provided that no more than 10% of the Fund's Net Asset Value may be invested in preferred shares and warrants in aggregate. The Fund may not invest more than 10% of its Net Asset Value in

units or shares of other UCITS or other collective investment schemes within the meaning of Regulation 68(1)(e) of the UCITS Regulations.

As restrictions to the foregoing, the Fund may not invest more than 10% of its Net Asset Value, respectively, for the following types of securities: (i) mortgage-backed securities; (ii) structured notes that are transferable securities; (iii) asset-backed securities; and (iv) Reverse Repurchase Agreements (for efficient portfolio management purposes only and subject to the requirements of the Central Bank). Further, the mortgage-backed and asset-backed securities in which the Fund may invest will not contain embedded derivatives. The structured notes in which the Fund may invest may contain embedded derivatives. The Fund may be leveraged as a result, subject to the overall leverage limits set forth below.

The Fund does not intend to invest more than 10% of its Net Asset Value in debt securities issued by or guaranteed by any single sovereign issuer (including its government, public or local authority) which is rated below Investment Grade or unrated.

The Fund may purchase unsecuritised participations in or assignments of floating rate mortgages or other commercial loans that are liquid and will provide for interest rate adjustments at least every 397 days and which may be secured by real estate or other assets. These participations may be interests in, or assignments of, the loan and may be acquired from banks or brokers that have made the loan or members of the lending syndicate. Such participations, combined with any other investments that are subject to Clause 2.1 in Schedule II.A of the Base Prospectus, will not exceed 10% of the Net Asset Value of the Fund in the aggregate.

At least two-thirds of the Fund's Net Asset Value will be invested in debt securities denominated in Euro. Thus, a maximum of one-third of the Fund's Net Asset Value may be invested in non-Euro denominated investments; however, the Fund will attempt to hedge all non-Euro positions to Euro, so that no more than 5% of the Fund's Net Asset Value may be exposed to currencies other than the Euro.

The Fund may invest in certain types of derivatives whether for investment purposes or the purposes of efficient portfolio management, as described in the "Investment Techniques and Instruments and Financial Derivative Instruments" section of the Base Prospectus, including options, futures and options on futures, swaps (including total return swaps) and forward currency exchange contracts. The Fund may be leveraged to up to 100% of its Net Asset Value (as calculated using the commitment approach) as a result of its use of derivative instruments. The Fund may have long positions (including derivatives) of up to 200% of its Net Asset Value, and the Fund may have short derivative positions of up to 100% of its Net Asset Value, as calculated using the commitment approach. Subject to these limits, the Fund is expected to be net long. The Fund may take long and short derivative positions on individual debt securities, indices (which meet the eligibility requirements of the Central Bank) comprised of the assets described in these policies, currencies and interest rates. However, the Fund will not take direct short positions on individual securities.

The Fund's maximum exposure to total return swaps and SFTs, based on the notional value of such instruments, is 25% of its Net Asset Value. It is expected that the Fund will have exposure to these instruments in the range of 0% to 20% of its Net Asset Value.

In purchasing securities for the Fund, Western Asset may take full advantage of the entire range of maturities and durations, and may adjust the average maturity or duration of the investments held by the Fund from time to time, depending on their assessment of the relative yields of securities of different maturities and durations and their expectations of future changes in interest rates. The average weighted duration of the Fund's portfolio holdings is expected to range between 2 and 12 years depending on Western Asset's forecast for interest rates and yields.

The Fund is not a complete investment programme, and there can be no assurances it will achieve its objective. Investors should note that an investment in the Fund should not constitute a substantial proportion of an investment portfolio and may not be appropriate for all investors.

Investors' attention is drawn to the section entitled "Further Information on the Securities in Which the Funds May Invest" in the Base Prospectus.

**BENCHMARK:** The Fund's benchmark index is the ICE BofA European Currency High Yield (ex. Financials), 2% Constrained Index (Hedged) EUR (the "Benchmark"). The Fund is actively managed, and the Investment Manager is not constrained by the Benchmark. The Investment Manager has discretion in selecting investments within the Fund's objective and investment policies. The Benchmark is used for performance comparison purposes and by the Investment Manager in measuring and managing investment risk. The Fund's investments will include components of the Benchmark, although the weightings of the Fund's holdings may differ materially from those of the Benchmark and will normally include instruments not included in the Benchmark. The Investment Manager may overweight such investments in the Benchmark and include other non-Benchmark instruments which it considers to offer more attractive risk/reward characteristics and may underweight or not invest at all in other Benchmark investments which the Investment Manager considers less attractive.

**FUND CATEGORY:** Fixed Income Fund.

**PROFILE OF A TYPICAL INVESTOR:** The Fund could be a suitable investment for investors who are looking to invest in a fund that is seeking a high level of current income and who are willing to accept fluctuations (sometimes significant) in the Net Asset Value per Share of the Fund. The Fund is suitable for medium to long-term investors.

#### PRIMARY RISKS: The Fund's primary risks are:

- Risks of Debt Securities
  - Interest Rate Risk
  - o Liquidity Risk
  - o Credit Risk
  - Risk of Government Securities
  - o Risk of High Yield Securities
  - Risk of Rated and Unrated Securities
- Derivatives Risks
- Eurozone Risks

**DERIVATIVE RISK MEASUREMENT METHODOLOGY:** Commitment approach.

**INVESTMENT MANAGER:** Western Asset Management Company Limited

**SUB-INVESTMENT MANAGERS:** Western Asset Management Company, LLC, and Western Asset Management Company Pte. Ltd.

**BASE CURRENCY OF FUND: Euro.** 

KEY INFORMATION FOR BUYING, SELLING AND EXCHANGING SHARES:26

Dealing Deadline: 4.00 pm in New York (Eastern Time) in the United States on the relevant

Dealing Day.

Valuation Point: 4.00 pm in New York (Eastern Time) in the United States.

**Settlement:** Three Business Days after the relevant Dealing Day for Share subscriptions.

Three Business Days from receipt by the Administrator of correct redemption

documentation for Share redemptions.

Business Day: A day on which retail banks in London are open for normal business or any

such other day as the Directors may determine and notify in advance to

Shareholders.

**Share Class Types:** See Summary of Shares table on the following page.

Fees & Expenses: See Summary of Shares table on the following page.

269

<sup>&</sup>lt;sup>26</sup> See the Base Prospectus for more detailed information.

#### **SUMMARY OF SHARES:**

|  | Class   | Class   | Class      | Class       | Class     | Class      | Class       | Class        | Premier                                 | S         | LM      |
|--|---|---|------------|-------------|-----------|------------|-------------|--------------|---|-----------|---------|
|  | A   | В   | С          | E           | F         | R          | T           | X            | Class                                   | Class     | Class   |
| Accumulating Share Classes   | Yes   | Yes   | Yes        | Yes         | Yes       | Yes        | Yes         | Yes          | Yes                                     | Yes       | Yes     |
| Distributing Share<br>Classes<br>(other than Plus (e) and<br>Plus) | Yes   | Yes   | Yes        | Yes         | Yes       | Yes        | Yes         | Yes          | Yes                                     | Yes       | Yes     |
| Frequency of Dividend Declarations                                 | Daily, m  | Paily, monthly, quarterly, semi-annually, annually.   |            |             |           |            |             |              |   |           |         |
| Distributing Plus (e)<br>Share Classes                             | Yes   | No  | No         | Yes         | Yes       | Yes        | Yes         | Yes          | Yes                                     | Yes       | Yes     |
| Distributing Plus Share<br>Classes                                 | Yes   | No  | No         | Yes         | Yes       | Yes        | Yes         | Yes          | Yes                                     | Yes       | Yes     |
| Frequency of Dividend Declarations                                 | Monthly   | , quarterly   | , semi-anr | nually and  | annually. |            |             |              |   |           |         |
| FEES & EXPENSES  |   |   |            |             |           |            |             |              |   |           |         |
| Initial Sales Charge   | 5.00%   | None  | None       | 2.50%       | None      | None       | None        | None         | None                                    | None      | None    |
| Contingent Deferred Sales Charges                                  | None  | 5.00%   | 1.00%      | None        | None      | None       | 3.00%       | None         | None                                    | None      | None    |
| Annual Management<br>Fee   | 1.15%   | 1.40%   | 1.65%      | 1.75%       | 0.70%     | 0.75%      | 1.15%       | 0.575%       | 0.45%                                   | 0.35%     | None    |
| Annual Shareholder<br>Services Fee                                 | 0.15%   | 0.15%   | 0.15%      | 0.15%       | None      | 0.15%      | 0.15%       | 0.15%        | None                                    | None      | None    |
| Annual Supplemental<br>Distribution Fee                            | None  | None  | None       | None        | None      | None       | 1.00%       | None         | None                                    | None      | None    |
| Annual Administration and Depositary Fee                           | 0.15%   | 0.15%   | 0.15%      | 0.15%       | 0.15%     | 0.15%      | 0.15%       | 0.15%        | 0.15%                                   | 0.15%     | 0.15%   |
| OTHER INFORMATION  |   |   |            |             |           |            |             |              |   |           |         |
| Currency<br>Denomination   | Francs (<br>(HKD); (<br>(KRW); I<br>Share cl<br>Some sh | JS Dollars (US\$); Euro (€); Pound Sterling (GBP); Singapore Dollars (SGD); Australian Dollars (AUD); Swiss Francs (CHF); Japanese Yen (JPY); Norwegian Kroner (NOK); Swedish Kronor (SEK); Hong Kong Dollars (HKD); Canadian Dollars (CAD); offshore Chinese renminbi (CNH); New Zealand Dollars (NZD); Korean Won KRW); Polish Zloty (PLN); Hungarian Forint (HUF); Czech Koruna (CZK).  Share classes in the currencies other than the Base Currency are available in unhedged or hedged versions. Some share class letter types are not available in every currency variation – see Schedule IX of the Base Prospectus for details. |            |             |           |            |             |              |   |           |         |
| Minimum Subscription<br>Amounts                                    | Please r  | efer to Sch   | nedule IX  | of the Bas  | e Prospec | tus.       |             |              |   |           |         |
| Share Class Eligibility & Restrictions                             | Please r  | efer to Sch   | nedule V d | of the Base | e Prospec | us.        |             |              |   |           |         |
| Initial Offer Period   | 2 Decem   | ber 2022  | and shall  | end at 4.0  | 00 pm Ne  | v York (Ea | astern Tim  |              | gin at 9.00<br>ne 2023 or :<br>ll Bank. |           |         |
| Initial Offer Price  |   | refer to th   |            |             |           | pectus en  | titled "Adn | ninistration | of the Cor                              | mpany – I | Minimun |

# Fund Supplement for the FTGF Western Asset Short Duration Blue Chip Bond Fund

This Supplement is dated 28 April 2023.

This Supplement contains information specific to the FTGF Western Asset Short Duration Blue Chip Bond Fund (the "Fund"), a sub-fund of Franklin Templeton Global Funds plc. The Company is an umbrella fund with segregated liability between sub-funds. This Supplement forms part of and should be read in conjunction with the latest Base Prospectus.

Prospective investors should refer to the annex to this Supplement regarding the Fund's environmental and / or social characteristics.

**INVESTMENT OBJECTIVE AND POLICIES:** The Fund's investment objective is to achieve total return, through income and capital appreciation.

The Fund invests primarily in debt securities that are:

- (i) rated A- or higher by S&P or the equivalent by another NRSRO, or if unrated deemed to be of comparable quality;
- (ii) (a) issued by corporate issuers domiciled in any jurisdiction other than an Emerging Market Country which are, at the time of purchase and in the opinion of the Sub-Investment Managers, "blue chip" companies, meaning they have a long-term debt rating of A- or higher by S&P or the equivalent by another NRSRO, or if unrated are deemed to be of comparable quality, and/or (b) issued by supranational organisations which have a long-term debt rating of A- or higher by S&P or the equivalent by another NRSRO, or if unrated are deemed to be of comparable quality, and
- (iii) listed or traded on Regulated Markets set out in Schedule III of the Base Prospectus.

The Fund will only invest in those corporate debt securities that in the opinion of the Investment Manager and Sub-Investment Managers (collectively, "Western Asset") are ranked at least senior unsecured corporate debt securities of the relevant issuer. The types of corporate debt securities in which the Fund may invest include freely transferable promissory notes, fixed and floating rate bonds, zero coupon bonds, debentures, non-convertible notes, commercial paper, certificates of deposit and bankers' acceptances issued by industrial, utility, finance, commercial banking or bank holding company organisations. In addition, the Fund may invest in securities issued or guaranteed by national governments (including STRIPS and inflation index-linked securities), their agencies, instrumentalities and political sub-divisions, securities of supranational organisations such as freely transferable promissory notes, bonds and debentures; Reverse Repurchase Agreements with debt securities as the underlying instruments (for efficient portfolio management purposes only and subject to the requirements of the Central Bank); and other open-ended collective investment schemes within the meaning of Regulation 68(1)(e) of the UCITS Regulations. The Fund may invest no more than 10% of its Net Asset Value in units or shares of other UCITS or other collective investment schemes within the meaning of Regulation 68(1)(e) of the UCITS Regulations.

The Fund's portfolio will maintain an average MSCI environmental, social and governance ("ESG") rating of BBB or better. The Fund may invest no more than 10% of its Net Asset Value in securities of issuers with MSCI ESG ratings of BB or below at the time of purchase.

The Fund may invest in securities denominated in any currency; however, the Fund will attempt to hedge all non-US Dollar positions to the US Dollar, so that the Fund is not exposed to any currencies other than the US Dollar. Due to changes in asset value and portfolio composition, the Fund may from time to time have exposure to currencies other than the US Dollar, but such exposure is not expected under normal market conditions to exceed 1% of the Fund's Net Asset Value.

The Fund will only purchase debt securities that are rated A- or higher by S&P or the equivalent by an NRSRO or, if unrated, deemed by Western Asset to be of comparable quality, and that are issued by issuers whose long-term debt is rated A- or higher by S&P or the equivalent by another NRSRO, or if unrated, deemed by Western Asset to be of comparable quality. If a security or the long-term debt of its issuer is downgraded after its purchase by the Fund, the Fund may continue to hold such security if Western Asset determines that it is in the best interests of the Fund and continues to be consistent with the Fund's investment objective. See Schedule IV of the Base Prospectus for more information on the ratings of the various NRSROs.

**ENVIRONMENTAL, SOCIAL AND GOVERNANCE FACTORS:** The securities comprising the investment universe of the Fund are evaluated using a proprietary system and MSCI's ESG framework in order to determine the ESG rating of the overall investment universe and individual issuer and its securities and thereafter the Investment Manager selects investments for the Fund having regard to the investment policy of the Fund and the ESG ratings of the issuers of relevant securities.

While MSCI data is the primary source of ESG ratings, where MSCI ESG ratings data is unavailable, the portfolio manager may rely on a relevant Western Asset ESG rating for the issuer.

As part of the assessment, the Fund uses third party ESG data, from but not limited to, MSCI and the World Bank, to measure, amongst other elements, carbon intensity for corporate and for sovereign issuers, respectively. UNSDG alignment is measured using Western Asset's proprietary framework based on the data obtained from third party data providers.

The Fund seeks to invest in securities of issuers that, in the aggregate, achieve a weighted average portfolio carbon intensity<sup>27</sup> which is at least 20% lower than the ICE BofA Global Corporate 1-5 year AAA-A Global Large Cap Corporate 30% Financial Constrained Index (the "Benchmark"). Weighted average carbon emissions intensity refers to the Greenhouse Gas ("GHG") Protocol Scope  $1^{28}$  and Scope  $2^{29}$  carbon emitted by an issuer.

As set out in the investment policy, the Fund's portfolio will maintain an average MSCI ESG rating of BBB or better which, according to MSCI's methodology, is an average or better rating compared to industry peers, indicating a credible alignment to ESG characteristics. The Fund may invest no more than 10% of its Net Asset Value in securities of issuers with MSCI ESG ratings of BB or below at the time of purchase.

The Investment Manager employs a binding proprietary ESG methodology which is applied to at least 80% of the Fund. The Fund will maintain a portfolio ESG rating higher than that of the Fund's investment universe.

Additionally, the Fund will seek to invest at least 20% of its Net Asset Value in securities of issuers whose activities contribute to at least 1 of 8 selected United Nations Sustainable Development Goals ("UNSDGs") (collectively, "UNSDGs Issuers"). The basis for determining alignment with UNSDGs will be based on the definition as described in points 1-3 below. The Investment Manager defines alignment through three lenses:

- 1) Thematic (green, social, sustainability and sustainability-linked) bonds, where use of proceeds directly finance projects that advance the UNSDGs;
- Companies that contribute to a positive transformation in their industry through their best-inclass sustainable business practices. This typically includes, but is not limited to, companies that feature in the upper quartile vs their peer-group or other suitable best in class bucket, for their relevant sector or relevant sustainability theme. Various metrics may be used for the assessment. These metrics may include, but are not limited to, % energy reduction, % renewable energy use, % raw materials consumed, % recycled, waste management, water efficiency metrics, % women and minorities in board and management; and

<sup>28</sup> Scope 1 emissions are direct GHG emissions that occur from sources that are controlled or owned by an organization (e.g., emissions associated with fuel combustion in boilers, furnaces, vehicles).

<sup>29</sup> Scope 2 emissions are indirect GHG emissions associated with the purchase of electricity, steam, heat, or cooling.

<sup>&</sup>lt;sup>27</sup> Weighted Average Carbon Intensity: a portfolio's exposure to carbon-intensive companies, calculated as metric tons CO2 /USD 1 million revenues for corporates and calculated as metric tons of CO2 / per PPP\$ million GDP for sovereigns.

Companies that operate in industries that provide products and services that advance the UNSDGs (i.e. companies which operate in industries which naturally align with the UNSDGs such as, but not limited to, biotech, pharmaceuticals, medical equipment and devices, renewable energy, carbon capture & emissions reduction, water purification and recycling, gender and income inequality) and that are not subject to the exclusions listed below.

The Fund will exclude investments in securities of the following issuers:

- Issuers that do not follow good governance practices, as determined by the Investment Manager having regard to the governance factors contained in the Prospectus section entitled "Sustainability Risk".
- Issuers deriving over 5% of revenue from tobacco production and/or distribution:
- Issuers deriving over 10% of revenue from:
  - civilian firearms (manufacturing/ supply)
  - · any involvement in conventional weapons
  - thermal coal mining (production/distribution)
- Issuers deriving over 5% of revenue from the production of nuclear weapons.
- Issuers that manufacture controversial weapons <sup>30</sup> (i.e. anti-personnel landmines, biochemical weapons, blinding laser weapons, depleted uranium, incendiary weapons, and non-detectable fragments), own a controversial weapons company, or are owned by a controversial weapons company.
- Issuers assessed as "fail" under the UN Global Compact.
- State and/or sovereign issuers that score inadequately according to the Freedom House Index

The Investment Manager will engage with issuers on environmental, social and governance practices through conversations with management. The Investment Manager's engagement process seeks to align with the United Nations Global Compact principles<sup>31</sup>, widely accepted corporate sustainability guidelines that meet fundamental responsibilities in the areas of anti-corruption, human rights, labour and the environment. The Ten Principles of the United Nations Global Compact are derived from the Universal Declaration of Human Rights, the International Labor Organization's Declaration on Fundamental Principles and Rights at Work, the Rio Declaration on Environment and Development, and the United Nations Convention Against Corruption.

**TAXONOMY REGULATION:** The Fund promotes environmental characteristics and is classified as an Article 8 pursuant to the Sustainable Finance Disclosure Regulation ((EU) 2019/2088).

The investments underlying the Fund do not take into account the EU criteria for environmentally sustainable economic activities, including enabling or transitional activities, within the meaning of the Taxonomy Regulation at this time and, therefore, there may be zero investments whose economic activities qualify as environmentally sustainable economic activities under the Taxonomy Regulation. However, in line with its ESG methodology, the Fund may hold investments that seek to contribute to climate change mitigation and climate change adaptation.

Investors should note that the "do no significant harm" principle under Taxonomy Regulation applies only to those investments underlying the Fund that take into account the EU criteria for environmentally sustainable economic activities. The investments underlying the remaining portion of the Fund do not take into account the EU criteria for environmentally sustainable economic activities under the Taxonomy Regulation.

<sup>&</sup>lt;sup>30</sup> (a) Weapons according to (i) The Convention of the Prohibition of the Use, Stockpiling, Production and Transfer of Anti-Personnel Mines and on their Destruction and (ii) The Convention on the Prohibition of Cluster Munitions and (b) weapons classed as either B- or C- weapons pursuant to the United Nations Biological Weapons Convention and the United Nations Chemical Weapons Convention respectively.

<sup>&</sup>lt;sup>31</sup> The UN Global Compact is a corporate sustainability initiative and requires participating companies to produce an annual Communication on Progress ("COP") that details their work to embed the Ten Principles into their strategies and operations, as well as efforts to support the societal priorities of labour, environment, human rights and anti-corruption. The COP is a visible expression of commitment to sustainability and stakeholders can view it on a company's profile page.

The Fund will not invest in any of the following: securitised participations in loans; structured notes; mortgage-backed securities (including collateralised mortgage obligations); asset-backed securities structured as debt instruments; and securities issued by issuers located in Emerging Market Countries.

Western Asset expects the average duration of the Fund's investment to range between 0 and 5 years, depending on Western Asset's forecast for interest rates and yields. However, the Fund may invest in individual securities of any duration.

The Fund may invest in certain types of derivatives whether for investment purposes or the purposes of efficient portfolio management, as described in the "Investment Techniques and Instruments and Financial Derivative Instruments" section of the Base Prospectus, including options, swaps (including total return swaps), futures and options on futures, and forward currency exchange contracts. The Fund's leverage arising from derivatives is not expected to exceed 50% (as calculated using the commitment approach) of its total net asset value. The Fund may have long positions (including derivatives) of up to 150% of its Net Asset Value, and the Fund may have short derivative positions of up to 50% of its Net Asset Value, as calculated using the commitment approach. Subject to these limits, the Fund is expected to be net long. The Fund may take long and short derivative positions to gain or hedge exposure to individual debt securities, indices (which meet the eligibility requirements of the Central Bank) comprised of the assets described in these policies, currencies and interest rates, or to adjust the average weighted duration of the Fund's portfolio. However, the Fund will not take direct short positions on individual securities.

The Fund's maximum exposure to total return swaps and SFTs, based on the notional value of such instruments, is 100% of its Net Asset Value. It is expected that the Fund will have exposure to these instruments in the range of 0% to 20% of its Net Asset Value.

The Fund is not a complete investment programme, and there can be no assurances it will achieve its objective.

The Fund may invest in securities of "blue chip" corporate issuers as defined above. These securities, like other debt securities, are subject to investment risk and may decline in value.

Investors' attention is drawn to the section entitled "Further Information on the Securities in Which the Funds May Invest" in the Base Prospectus.

**BENCHMARK:** The Benchmark is not used for performance comparison purposes. The Fund is actively managed. The Investment Manager has discretion in selecting investments within the Fund's objective and investment policies.

The Benchmark is used by the Investment Manager to compare the weighted average of carbon emissions intensity of securities held within the Fund's portfolio and to compare alignment with UNSDGs. It is not, however, used to determine whether the Fund is aligned with the ESG characteristics as set out above. Fund guidelines are coded in the Investment Manager's proprietary compliance system, which enables the Investment and Compliance Teams to monitor the Fund's alignment to UNSDGs and Weighted Average Carbon Intensity. The Investment Team is able to utilise a suite of reports, which assist in providing an overview of ESG data and Fund's position in relation to various ESG metrics, including weighted average of carbon emissions intensity and alignment with UNSDGs.

**FUND CATEGORY:** Fixed Income Fund.

**PROFILE OF A TYPICAL INVESTOR:** The Fund could be a suitable investment for investors who are looking to invest in a fund that is seeking total return over the long term through income and capital appreciation and who are willing to accept fluctuations (sometimes significant) in the Net Asset Value per Share of the Fund during the short term.

#### **PRIMARY RISKS:** The Fund's primary risks are:

- · Risks of Debt Securities
  - o Interest Rate Risk
  - o Liquidity Risk
  - o Credit Risk
  - o Risk of Unsecured European Bank Debt Instruments
- Derivatives Risks
- Sustainability Risk

#### **DERIVATIVE RISK MEASUREMENT METHODOLOGY:** Commitment approach.

**INVESTMENT MANAGER:** Western Asset Management Company Limited

**SUB-INVESTMENT MANAGERS:** Western Asset Management Company, LLC, Western Asset Management Company Pte. Ltd and Western Asset Management Company Ltd.

BASE CURRENCY OF FUND: US Dollar.

#### KEY INFORMATION FOR BUYING, SELLING AND EXCHANGING SHARES:32

**Dealing Deadline:** 4.00 pm in New York (Eastern Time) in the United States on the relevant

Dealing Day.

**Valuation Point:** 4.00 pm in New York (Eastern Time) in the United States.

**Settlement:** Three Business Days after the relevant Dealing Day for Share subscriptions.

Three Business Days from receipt by the Administrator of correct

redemption documentation for Share redemptions.

**Business Day:** A day on which the New York Stock Exchange is open for normal business

or any such other day as the Directors may determine and notify in advance

to Shareholders.

**Share Class Types:** See Summary of Shares table on the following page.

**Fees & Expenses:** See Summary of Shares table on the following page.

\_

<sup>&</sup>lt;sup>32</sup> See the Base Prospectus for more detailed information.

#### **SUMMARY OF SHARES:**

| SHARE CLASSES AVAILA  | BLE  |   |   |   |  |  |  |   |  |                                       |  |
|---|--|---|---|---|--|--|--|---|--|---------------------------------------|--|
|   | Class<br>A                                   | Class<br>B  | Class<br>C  | Class<br>E  | Class<br>F   | Class<br>R   | Class<br>T   | Class<br>X  | Premier<br>Class                         | S<br>Class                            | LM Class   |
| Accumulating Share Classes                                      | Yes  | Yes   | Yes   | Yes   | Yes  | Yes  | Yes  | Yes   | Yes                                      | Yes                                   | Yes  |
| Distributing Share Classes<br>(other than Plus (e) and<br>Plus) | Yes  | Yes   | Yes   | Yes   | Yes  | Yes  | Yes  | Yes   | Yes                                      | Yes                                   | Yes  |
| Frequency of Dividend Declarations                              | Daily, m                                     | nonthly, qu   | uarterly, se                                      | emi-annua   | lly, annua   | lly.   |  |   |  |                                       |  |
| Distributing Plus (e) Share Classes                             | Yes  | No  | No  | Yes   | Yes  | Yes  | Yes  | Yes   | Yes                                      | Yes                                   | Yes  |
| Distributing Plus Share<br>Classes                              | Yes  | No  | No  | Yes   | Yes  | Yes  | Yes  | Yes   | Yes                                      | Yes                                   | Yes  |
| Frequency of Dividend Declarations                              | Monthly                                      | , quarterly   | , semi-anr  | nually, anr   | nually.  |  |  |   |  |                                       |  |
| FEES & EXPENSES   |  |   |   |   |  |  |  |   |  |                                       |  |
| Initial Sales Charge  | 5.00%  | None  | None  | 2.50%   | None   | None   | None   | None  | None                                     | None                                  | None   |
| Contingent Deferred Sales<br>Charges                            | None   | 5.00%   | 1.00%   | None  | None   | None   | 3.00%  | None  | None                                     | None                                  | None   |
| Annual Management Fee   | 0.85%  | 1.10%   | 1.35%   | 1.45%   | 0.60%  | 0.45%  | 0.85%  | 0.35%   | 0.35%                                    | 0.25%                                 | None   |
| Annual Shareholder<br>Services Fee                              | 0.15%  | 0.15%   | 0.15%   | 0.15%   | None   | 0.15%  | 0.15%  | 0.15%   | None                                     | None                                  | None   |
| Annual Supplemental Distribution Fee                            | None   | None  | None  | None  | None   | None   | 1.00%  | None  | None                                     | None                                  | None   |
| Annual Administration and Depositary Fee                        | 0.15%  | 0.15%   | 0.15%   | 0.15%   | 0.15%  | 0.15%  | 0.15%  | 0.15%   | 0.15%                                    | 0.15%                                 | 0.15%  |
| OTHER INFORMATION   |  |   |   |   |  |  |  |   |  |                                       |  |
| Currency Denominations  | (CHF); J<br>Dollars (<br>(PLN); S<br>Share c | lapanese`<br>(CAD); off<br>South Afric<br>lasses in | Yen (JPÝ)<br>shore Chi<br>an Rand (<br>currencies | ; Norwegia<br>nese renr<br>(ZAR); Hu<br>s other tha | an Kroner on the control of the cont | (NOK); Sw<br>H); New Z<br>orint (HUF)<br>se Currence | redish Krond<br>ealand Doll<br>); Czech Ko<br>cy are avail | or (SĖK); Ho<br>ars (NZD);<br>runa (CZK).<br>able in unhe | ong Kong Do<br>Korean Wor<br>edged or he | ollars (HKD<br>n (KRW);<br>edged vers | wiss Francs ); Canadian Polish Zloty ions. Some ospectus for |
| Minimum Subscription<br>Amounts                                 | Please r                                     | efer to Sc  | hedule IX   | of the Bas  | se Prospe  | ctus.  |  |   |  |                                       |  |
| Share Class Eligibility & Restrictions                          | Please r                                     | efer to Sc  | hedule V  | of the Bas  | e Prospec  | tus.   |  |   |  |                                       |  |
| Initial Offer Period  | 2023 an                                      | d shall en  | d at 4.00 p                                       | m New Yo  | ork (Easte   | rn Time) o   |  |   |  |                                       | 22 February<br>rectors may                                   |
| Initial Offer Price   |  |   | section o   |   | Prospect   | us entitled  | "Administra  | ation of the (  | Company –                                | Minimum \$                            | Subscription   |

Sustainable investment means an investment in an economic activity that contributes to an environmental or social objective, provided that the investment does not significantly harm any environmental or social objective and that the investee companies follow good governance practices.

The EU Taxonomy is a classification system laid down in Regulation (EU) 2020/852, establishing a list of environmentally sustainable economic activities. That Regulation does not lay down a list of

not lay down a list of socially sustainable economic activities. Sustainable investments with an environmental objective might be aligned with the Taxonomy or not.

Product name: FTGF Western Asset Short Duration Blue Chip Bond Fund

Legal entity identifier: 5493000382HJNRHILX42

#### Environmental and/or social characteristics

| Does this financial product have a sustant relevant, the percentage figure represents the minim  | ainable investment objective? [tick and fill in as um commitment to sustainable investments]  No  |
|--|---|
| It will make a minimum of sustainable investments with an environmental objective:%  in economic activities that qualify as environmentally sustainable under the EU Taxonomy  in economic activities that do not qualify as environmentally sustainable under the EU Taxonomy | It promotes Environmental/Social (E/S) characteristics and while it does not have as its objective a sustainable investment, it will have a minimum proportion of 1% of sustainable investments  with an environmental objective in economic activities that qualify as environmentally sustainable under the EU Taxonomy  with an environmental objective in economic activities that do not qualify as environmentally sustainable under the EU Taxonomy  with a social objective |
| It will make a minimum of sustainable investments with a social objective:%  | It promotes E/S characteristics, but will not make any sustainable investments  |



### What environmental and/or social characteristics are promoted by this financial product?

The Fund promotes the following environmental and/or social characteristics:

- alignment with one or more UN Sustainable Development Goals ("SDGs") compared to the Fund's benchmark through investment in green, social, sustainable and sustainability-linked bonds and through best-in-class investment;
- alignment with the following PAI indicators:
  - GHG Intensity (PAI #3 and PAI #15);
  - Social and Employee Matters (PAI #10);
  - Controversial Weapons (PAI #14); and
  - o Investee Countries subject to Social Violations (PAI #16).

No reference benchmark has been designated for the purpose of attaining the environmental or social characteristics promoted by the Fund.

# Sustainability indicators measure how the environmental or social characteristics promoted by the financial product are attained.

What sustainability indicators are used to measure the attainment of each of the environmental or social characteristics promoted by this financial product?

The sustainability indicators used to measure the attainment of each of the environmental or social characteristics promoted by the Fund are:

- the following PAI indicators:
  - #3 and #15 to measure the GHG intensity of corporate and sovereign issuers against the Fund's benchmark
  - #10 to measure alignment of issuers with UN Global Compact ("UNGC") principles and OECD Guidelines for Multinational Enterprises;
  - #14 to assess exposure to issuers involved in the manufacture or sale of controversial weapons;
  - #16 to exclude investee countries subject to social violations; and
- the allocation (expressed in % of AuM) to green, social, sustainable and sustainability-linked bonds.
  - What are the objectives of the sustainable investments that the financial product partially intends to make and how does the sustainable investment contribute to such objectives?

The Fund's sustainable investments are in green, social, sustainable and sustainability-linked bonds which are achieved through a minimum allocation to issuers aligned with the SDGs compared to the Fund's benchmark and issuers that meet best-in-class thresholds. The proceeds of such bonds shall be used for projects, or have sustainability-linked KPIs, including, but not limited to:

- Green Projects: renewable energy, energy efficiency, pollution prevention and control, environmentally sustainable management of living natural resources and land use, biodiversity, clean transportation, sustainable water and wastewater management, climate change adaptation, circular economy and green buildings; and
- Social Projects: affordable housing, affordable infrastructure (clean drinking water, sanitation), employment programmes and socio-economic advancement such as, but not restricted to, education, diversity, equality and inclusion to name a few.
- How do the sustainable investments that the financial product partially intends to make, not cause significant harm to any environmental or social sustainable investment objective?

The Investment Manager uses proprietary research and PAIs to ensure that sustainable investment do not cause significant harm to any environmental or social sustainable investment objective.

The Investment Manager's PAI tool uses data from multiple sources (external 3rd party vendors such as, but not limited to, MSCI ESG, ISS, World Bank, BloombergNEF, S&P Trucost, Transition Pathway Initiative, NGOs, and academic institutions) which, together with its proprietary research, helps to identify issuers that demonstrate weak sustainability attributes / adverse impacts as measured by the reference to PAI indicators. This enables the Investment Manager to invest in issuers which align with the PAI indicators while avoiding issuers which do not align. As part of the Fund's investment in green, social, sustainable and sustainability-linked bonds, the Investment Manager applies this approach to determine whether a bond meets sustainability criteria.

Additionally, sovereign issuers are subjected to tests based on their political liberties and/or corruption.

When deploying funds to sustainable investments, especially the minimum 1% of portfolio of the Fund committed towards environmental objectives, the Investment Manager applies additional qualitative assessment (based on internal research or on external third-party opinion) of the issuerand of the projects "do no significant harm" eligibility.

Further, a number of exclusions are applied to the Fund to preclude issuers that cause significant harm, as detailed further in this annex.

How have the indicators for adverse impacts on sustainability factors been taken into account?

Principal adverse impacts are the most significant negative impacts of investment decisions on sustainability factors relating to environmental, social and employee matters, respect for human rights, anticorruption and antibribery matters.

The Investment Manager has developed a proprietary PAI tool which can take into account all mandatory PAIs and which helps measure the Fund's portfolio alignment with respect to PAI indicators that are deemed to be material to the Fund. The PAI tool identifies issuers that lag their peers with respect to their PAIs and allows the Investment Manager to assess the Fund's exposure to PAIs compared to its benchmark.

PAIs serve as a useful barometer to gauge which issuers to seek to invest in: PAI #3 for corporates and PAI #15 for sovereign GHG intensity, respectively; exclusions based on PAI #10 on issuers that fail as per UNGC and OECD Principles; PAI #14 on issuers that fail on controversial weapons across the whole Fund compared to those in the investable universe; and PAI #16 on investee countries that fail at being designated as free by the Freedom House. Therefore, the PAI tool is a useful input to evaluate appropriate portfolio actions, such as but not limited to, engagement, divestment, inclusions, and exclusions.

While the Fund has not committed to having a PAI average better than its benchmark, the difference between those two metrics helps to inform how successful the Fund is in managing adverse impacts.

How are the sustainable investments aligned with the OECD Guidelines for Multinational Enterprises and the UN Guiding Principles on Business and Human Rights? Details:

The Fund adheres to explicit guidelines on issuers that fail as per UNGC Principles and OECD Guidelines by excluding issuers that fail these guidelines. Fails are based on internal research which identifies gaps. In addition, the Investment Manager's engagement is built on the principles of UNGC and OECD Guidelines. Issuers that are deemed to fail as per UNGC are added to an ESG Red List which is then used to exclude issuers from investment by the Fund. The Investment Manager seeks to engage with issuers where it has concerns, which may or may not yet have explicitly failed as per the underlying guidelines. These issuers may be put onto an ESG Red List or ESG Watch List which is evaluated regularly to assess progress made by issuers in meeting criteria that helps move them away from failing as per UNGC principles.

Issuers that are in the ESG Red List or ESG Watch List are considered internally by the Investment Manager's ESG Cross Mandate Task Force in order to determine progress made by the issuer to mitigate the risk and to ensure that issuer inclusion / exclusion is based not on backward looking data alone, but rather that trends and progress (or lack thereof) is identified as soon as possible.

The EU Taxonomy sets out a "do not significant harm" principle by which Taxonomy-aligned investments should not significantly harm EU Taxonomy objectives and is accompanied by specific EU criteria.

The "do no significant harm" principle applies only to those investments underlying the financial product that take into account the EU criteria for environmentally sustainable economic activities. The investments underlying the remaining portion of this financial product do not take into account the EU criteria for environmentally sustainable economic activities.

Any other sustainable investments must also not significantly harm any environmental or social objectives.



## Does this financial product consider principal adverse impacts on sustainability factors?

Yes, the manner in which PAIs are considered and taken into account is set out in further detail above.



The investment strategy guides investment decisions based on factors such as investment objectives and risk tolerance.

#### What investment strategy does this financial product follow?

The broad investment philosophy of the Investment Manager is long-term fundamental value investing with diversified strategies to manage overall portfolio risk, employing multiple independent strategies so that no single allocation or strategy dominates risk or returns. Investment Manager's investment decision-making process and organisation are specifically designed to align with and to support this philosophy. Sector and security selection opportunities are informed by disciplined bottom-up credit analysis and research from regional and sector teams around the world. The focus is to build transparent and liquid portfolios, which invest primarily in larger, well traded, transferable fixed-income securities, with derivatives used where appropriate for hedging and efficient portfolio management purposes.

#### **ESG** Research

ESG considerations are fully integrated into the Investment Manager's research, investment process and risk management. The Investment Manager's research analysts are responsible for providing fundamental analysis at the industry and issuer levels and opining on industry and issuer risk/reward characteristics. The Investment Manager's research analysts have designed proprietary frameworks that identify material E, S and G risks across sovereigns, various credit sectors and securitised fixed-income asset classes. The Investment Manager's proprietary research on issuers' ESG risks is used in the context of ensuring that, in addition to overall issuer assessment, securities held in the Fund that are classified as "sustainable investments" according to SFDR regulations do no significant harm to any other environmental or social sustainable objectives. In addition, the Investment Manager utilises ESG data and issuer industry-exposure screens as part of its proprietary research to identify issuers that fail certain industry guidelines. These include the OECD Guidelines for Multinational Enterprises and the UN Guiding Principles on Business and Human Rights, which are described in further detail in this annex. Furthermore, the assessment of ESG risks as part of the Investment Manager's fundamental research enables the Investment Manager to assess the key issues likely to affect the creditworthiness of issuers and to engage with issuers on ESG risks, as further described below.

The Investment Manager's research analysts document the E, S and G factors deemed relevant and financially material for each issuer. Analysts opine on the ESG factors' potential impact on the sustainability of the issuer's business model and on the risk premium associated with the issuer's securities that is appropriate for its ESG profile. The Investment Manager seeks to identify issuers with improving ESG profiles and avoid issuers with deteriorating ESG profiles and to assess the extent to which these profiles are appropriately reflected in security valuations. The Investment Manager believes that its research analysts are best equipped to analyse ESG factors in conjunction with traditional credit metrics given their deep expertise of the sectors and industries they cover.

#### **Portfolio Construction**

The primary responsibility of Investment Manager's portfolio managers is to synthesise the fundamental and relative value opinions of the research analysts with the input of the traders on liquidity and market technicals in order to construct a portfolio that reflects the Investment Manager's investment views within the context of each portfolio's guidelines and risk tolerance. Building on the rigorous ESG research conducted by the research analysts as outlined above, the Investment Manager constructs investment portfolios to capitalise on investment opportunities identified by the research analysts while adhering to investors' risk tolerance including the mitigation of ESG risks. The portfolio undergoes rigorous top-down analysis that draws on various metrics, including ESG considerations such that ESG factors are evaluated when setting the Invesment Manager's sector and issuer positioning across the portfolio. The Invesment Manager considers that issuers with superior ESG practices have a lower cost of debt, favourable future bond spreads and tend to experience lower drawdowns during periods of market stress, while the converse is considered true for issuers deemed to be lower in ESG quality. Further, the Investment Manager considers that poor quality ESG issuers are more likely to be adversely affected by developments such as legal sanctions, the introduction of new regulations, or shifts in consumer sentiment.

The Invesment Manager has developed a proprietary SDG framework that seeks to identify issuers that contribute to the advancement of the SDGs either through their issuance of bonds with sustainability-aligned use of proceeds or through their best-in-class sustainability practices. The Investment Manager uses various metrics to identify issuers that align with SDGs. Some of these metrics include, but are not limited to, the percentage of renewable energy production, water efficiency and recycling targets, the percentage of women on the board and the percentage of minorities in management roles. These metrics are compared with peers to understand if the issuer aligns with the relevant SDG. SDG themes covered include: Renewable Energy (SDG 7), Water Management (SDG 6), Resource Conservation (SDG 12, 13), Diversity and Inclusion (SDG 5, 8, 10)

and Health and Well Being (SDG 3). When identifying "best in class" issuers, the Investment Manager seeks to exclude issuers that suffer from very severe controversies so that issuers that qualify as "best in class" as per one metric but fail on another are not inadvertently selected.

#### Risk Management

The Investment Manager incorporates an assessment of material ESG risks such as climate change – physical risks and transition risks from a move to a low carbon economy; human rights and supply chain management, product safety and security, diversity and development of talent, transparency, board structure and governance, to better assess the risks that are likely to affect creditworthiness and valuation. Therefore, every proprietary framework used for valuation identifies and assesses material E, S and G risks.

Post-investment, the research analysts monitor, evaluate and engage with companies relating to material ESG issues, Additionally, Invesment Manager has developed a proprietary methodology to conduct stress tests on the impact of climate change on investment portfolios to further support the investment process.

#### Enaaaement

Engagement with issuers' management allows the research analysts to obtain additional perspectives on ESG concerns that are inadequately addressed by existing policies and disclosures. The information gleaned through engagement provides important inputs into the Investment Manager's research. Although bondholders possess very different legal rights than shareholders, the Invesment Manager believes it can impact ESG practices given its role in determining issuers' cost of debt capital. As long-term, value-oriented investors, issuers that lag their peers in ESG practicies, in particular due to historical ESG deficiencies, may still be held in portfolios as long as the Investment Manager believes that the issuers' ESG profiles will improve. However, the Invesment Manager may avoid or hold less exposure to such issuers or require their securities to offer more compensation in the form of higher yields or wider yield spreads to government bonds. By reinforcing the linkage between ESG practices and the cost of capital in its meetings with issuer management, the Invesment Manager pushes issuers to improve their behaviour around material issues. The Invesment Manager's engagement process is aliqued with the principles of the United Nations Global Compact. The Investment Manager principally seeks to engage with issuers on themes including:

- Climate Risk and Environmental Management
- Diversity and Development of Talent
- **Human Rights and Supply Chain Management**
- Transparency in Reporting
- Governance and Corporate Management
  - What are the binding elements of the investment strategy used to select the investments to attain each of the environmental or social characteristics promoted by this financial product?

The binding elements of the investment strategy are:

- the Fund's portfolio will have a minimum ESG rating of BBB as rated by MSCI;
- 2. the Fund will maintain a portfolio ESG rating higher than that of the investment universe;
- the Fund's portfolio will have a weighted average carbon intensity 20% lower than that of the benchmark<sup>33</sup> (using Scope 1 and Scope 2 emissions), aligning with PAI indicators #3 and #15;
- the Fund's aggregate exposure to issuers aligned with one or more SDGs will exceed 20%;

 $<sup>^{33}</sup>$  ICE BofA Global Corporate 1 - 5 year AAA-A Global Large Cap Corporate 30% Financial Constrained Index). The Benchmark is not used for performance comparison purposes. The Fund is actively managed. The Benchmark is used by the Investment Manager to compare the weighted average of carbon emissions intensity of securities held within the Fund's portfolio

#### 5. the Fund will not invest in:

- a. issuers that do not follow good governance practices, as determined by the Investment Manager having regard to the governance factors contained in the Prospectus section entitled "Sustainability Risk";
- b. issuers deriving over 5% of revenue from tobacco production and/or distribution and the production of nuclear weapons;
- c. issuers deriving over 10% of revenue from civilian firearms (manufacture or supply), conventional weapons or thermal coal mining (production or distribution);
- d. issuers that manufacture controversial weapons (anti-personnel landmines, biochemical weapons, blinding laser weapons, depleted uranium, incendiary weapons, and non-detectable fragments), own a controversial weapons company, or are owned by a controversial weapons company, aligning with PAI indicator #14;
- e. issuers that 'Fail' UN Global Compact and OECD principles based on internal research which seeks to identify gaps in issuers meeting their goals, aligning with PAI indicator #10; and
- f. state and/or sovereign issuers that fail to be designated as "free" by the Freedom House Index, aligning with PAI indicator #16;
- **6.** the Fund will invest no more than 10% of its net assets in securities with MSCI ESG ratings of BB or below at the time of purchase;
- 7. the Investment Manager will apply ESG methodology to at least 80% of the securities in which the Fund invests
- What is the committed minimum rate to reduce the scope of the investments considered prior to the application of that investment strategy?

There is no committed minimum rate to reduce the scope of the investments considered prior to the application of the investment strategy.

What is the policy to assess good governance practices of the investee companies?

The Investment Manager's research analysts assess board and senior management's experience, qualification, and diversity to determine leadership quality. Research analysts evaluate board independence to gauge the effectiveness of board oversight, issuer ownership structure, capital management, and bond covenants to protect against potentially conflicting interests of shareholders and deal sponsors to form a holistic assessment on the effectiveness of board oversight.

In addition, the Investment Manager's PAI tool helps to demonstrate strong sustainability attributes as measured by PAIs which has been detailed previously. Issuers that are deemed to have failed PAI indicator #10 and PAI indicator #14, as described above, will not be included in the Fund.

#### What is the asset allocation planned for this financial product?

The Investment Manager employs a binding proprietary ESG methodology which is applied to at least 80% of the Fund's portfolio. The remaining portion (<20%) of the portfolio is not aligned with the promoted characteristics and consists of liquid assets (ancillary liquid assets, bank deposits, money market instruments and money market funds).

Good governance practices include sound management structures, employee relations, remuneration of staff and tax compliance.

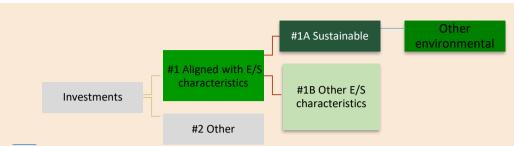


Asset allocation describes the share of investments in specific assets.

Taxonomy-aligned activities are expressed as a share of:

- turnover reflecting the share of revenue from green activities of investee companies
- expenditure
  (CapEx) showing
  the green
  investments made
  by investee
  companies, e.g. for
  a transition to a
  green economy.
- operational expenditure (OpEx) reflecting green operational activities of investee companies.

Out of the Fund's portfolio segment which is aligned with the promoted environmental and/or social characteristics, the Fund undertakes a further commitment to invest a minimum of 1% of its portfolio to sustainable investments, with the portion of investments aligned with environmental and/or social characteristics



**#1** Aligned with E/S characteristics includes the investments of the financial product used to attain the environmental or social characteristics promoted by the financial product.

**#20ther** includes the remaining investments of the financial product which are neither aligned with the environmental or social characteristics, nor are qualified as sustainable investments.

The category **#1 Aligned with E/S characteristics** covers:

- The sub-category **#1A Sustainable** covers sustainable investments with environmental or social objectives.
- The sub-category **#1B Other E/S characteristics** covers investments aligned with the environmental or social characteristics that do not qualify as sustainable investments.

How does the use of derivatives attain the environmental or social characteristics promoted by the financial product?

The Fund may invest in certain types of derivatives for investment purposes or efficient portfolio management purposes, but these do not attain the environmental or social characteristics of the Fund.



To what minimum extent are sustainable investments with an environmental objective aligned with the EU Taxonomy?


0%

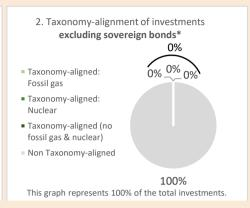
|   |     | nancial product i<br>th the EU Taxono | t in fossil gas and/or nu<br>!? | clear energy | related activi | ties that |
|---|-----|---------------------------------------|---------------------------------|--------------|----------------|-----------|
|   | Yes | :                                     |                                 |              |                |           |
|   |     | In fossil gas                         | In nuclear energy               |              |                |           |
| X | No  |                                       |                                 |              |                |           |

<sup>&</sup>lt;sup>34</sup> Fossil gas and/or nuclear related activities will only comply with the EU Taxonomy where they contribute to limiting climate change ("climate change mitigation") and do not significantly harm any EU Taxonomy objective - see explanatory note in the left hand margin. The full criteria for fossil gas and nuclear energy economic activities that comply with the EU Taxonomy are laid down in Commission Delegated Regulation (EU) 2022/1214.

To comply with the EU Taxonomy, the criteria for fossil gas include limitations on emissions and switching to renewable power or low-carbon fuels by the end of 2035. For nuclear energy, the criteria include comprehensive safety and waste management rules. **Enabling activities** directly enable other activities to make a substantial contribution to an environmental objective. **Transitional** activities are activities for which low-carbon alternatives are not yet available and among others have greenhouse gas emission levels corresponding to the best

The two graphs below show in green the minimum percentage of investments that are aligned with the EU Taxonomy. As there is no appropriate methodology to determine the Taxonomy-alignment of sovereign bonds\*, the first graph shows the Taxonomy alignment in relation to all the investments of the financial product including sovereign bonds, while the second graph shows the Taxonomy alignment only in relation to the investments of the financial product other than sovereign bonds.





\* For the purpose of these graphs, 'sovereign bonds' consist of all sovereign exposures

What is the minimum share of investments in transitional and enabling activities?

What is the minimum share of sustainable investments with an environmental objective that are not aligned with the EU Taxonomy?

1%



What is the minimum share of socially sustainable investments?



What investments are included under "#2 Other", what is their purpose and are there any minimum environmental or social safeguards?

'#2 Other' includes cash and derivatives for which there are no minimum environmental or social safeguards.



Is a specific index designated as a reference benchmark to determine whether this financial product is aligned with the environmental and/or social characteristics that it promotes?



No

How is the reference benchmark continuously aligned with each of the environmental or social characteristics promoted by the financial product?

N/A

How is the alignment of the investment strategy with the methodology of the index ensured on a continuous basis?

N/A

are sustainable investments with an environmental objective that do not take into account the criteria for environmentally sustainable economic activities under the EU Taxonomy.

performance.

Reference benchmarks are indexes to measure whether the financial product attains the environmental or social characteristics that they promote.

How does the designated index differ from a relevant broad market index?

N/A

Where can the methodology used for the calculation of the designated index be found?

N/A



Where can I find more product specific information online?

More product-specific information can be found on the website:

http://www.franklintempleton.ie/90703

## Fund Supplement for the FTGF Western Asset Global Core Plus Bond Fund

The date of this Supplement is 28 April 2023.

This Supplement contains information specific to the FTGF Western Asset Global Core Plus Bond Fund (the "Fund"), a sub-fund of Franklin Templeton Global Funds plc. The Company is an umbrella fund with segregated liability between sub-funds. This Supplement forms part of and should be read in conjunction with the latest Base Prospectus.

Prospective investors should refer to the annex to this Supplement regarding the Fund's environmental and / or social characteristics.

**INVESTMENT OBJECTIVE AND POLICIES:** The Fund's investment objective is to maximise total return through income and capital appreciation.

The Fund invests at least two-thirds of its Net Asset Value in the global fixed income markets. The Fund invests primarily in debt securities (either directly or indirectly in other collective investment schemes that primarily invest in such securities, subject to the restrictions herein) that are denominated in US Dollars, Euro, Japanese Yen, Pound Sterling and variety of other currencies and are listed or traded on Regulated Markets in Developed Countries and Emerging Market Countries with a bias toward nonsovereign debt securities, especially corporate debt securities and mortgage-backed securities. The Fund seeks to achieve its investment objective by investing in securities issued or guaranteed by national governments, their agencies, instrumentalities, and political sub-divisions (including STRIPS and inflation index-linked securities); securities of supranational organisations such as freely transferable promissory notes, bonds and debentures; corporate debt securities such as freely transferable promissory notes, debentures, adjustable rate bonds, floating rate bonds, planned amortisation bonds, targeted amortisation bonds, principal only bonds, Eurobonds, Eurodollar bonds and Yankee dollar instruments, payment-in-kind bonds, zero coupon bonds, non-convertible notes, contingent convertible bonds (a maximum of 10% of the Fund's Net Asset Value may be invested in contingent convertible bonds), commercial paper, certificates of deposit, and bankers' acceptances issued by industrial, utility, finance, commercial banking or bank holding company organisations: mortgage-backed and asset-backed securities that are structured as debt securities: and Reverse Repurchase Agreements with debt securities as the underlying instruments (for efficient portfolio management purposes only and subject to the requirements of the Central Bank). A maximum of 25% of the Fund's Net Asset Value may be invested in convertible debt securities and/or debt securities with an option to acquire equity securities. The Fund will not purchase equity securities or beneficial interests in equity securities except for (1) preferred shares or warrants, provided that no more than 10% of the Fund's Net Asset Value may be invested in preferred shares and/or warrants (a maximum of 10% of the Fund's Net Asset Value may be invested in warrants); and (2) equity securities acquired via conversions of convertible debt securities or via corporate actions of issuers (such as issuing equities to replace previously issued debt securities).

The Investment Manager and Sub-Investment Managers (collectively, "Western Asset") will invest at least 85% of the Fund's Net Asset Value in investments which are listed or traded on Regulated Markets which have a long-term debt rating of BBB- or higher by S&P or rated with a similar rating by another NRSRO. Therefore, up to 15% of the Fund's Net Asset Value may be invested in debt securities that are rated below Investment Grade or if unrated, deemed by the relevant Sub-Investment Manager to be of comparable quality. The Fund may invest up to 25% of the Fund's Net Asset Value in investments issued by issuers located in countries that are not members of the OECD. The Fund will only purchase debt securities rated at least B- by S&P or its equivalent by another NRSRO or, if unrated, deemed to be of comparable quality by Western Asset.

The Fund's portfolio will maintain an average MSCI environmental, social and governance ("ESG") rating of BBB or better.

Debt securities that qualify as asset-backed securities, credit-linked notes and similar assets (i.e., investments whose yield or repayment is linked to credit risks or that are used to transfer the credit risk

of a third party) may only be purchased by the Fund if rated Investment Grade or if unrated deemed by Western Asset to be of comparable quality. The asset-backed securities and credit-linked notes in which the Fund may invest may contain embedded derivatives and/or leverage. The Fund may be leveraged as a result, subject to the overall leverage limits set forth below.

If more than one NRSRO rates a security and the ratings are not equivalent, the second highest rating will be considered the security's rating. If a security is downgraded after its purchase by the Fund to below the minimum required rating, subject to the current BaFin VAG requirements, if less than 3% of the fund's Net Asset Value is invested in assets lower than B- / B3, the downgraded assets can be held if the Investment Manager determines that the interests of the Fund are not adversely affected. See Schedule IV of the Base Prospectus for more information on the ratings of the various NRSROs.

The Fund may invest in non-US denominated securities, currencies and derivatives, provided that the aggregate exposure to currencies other than US Dollars (after hedging) is no more than 50% of the Fund's Net Asset Value.

Subject to the above restrictions, the Fund may invest up to 10% of its Net Asset Value in units or shares of other UCITS or other collective investment schemes within the meaning of Regulation 68(1)(e) of the UCITS Regulations, provided such collective investment schemes comply in making their investments with the minimum rating requirements applicable to debt securities and to asset-backed and similar securities, as set out above.

In purchasing debt securities for the Fund, Western Asset may take full advantage of the entire range of maturities and durations, and may adjust the average maturity or duration of the investments held by the Fund from time to time, depending on their assessment of the relative yields of securities of different maturities and durations and their expectations of future changes in interest rates. The average weighted duration of the Fund's portfolio holdings is expected to range between 2 and 10 years depending on Western Asset's forecast for interest rates and yields.

The Fund may purchase unsecuritised participations in or assignments of floating rate mortgages or other commercial loans that are liquid and will provide for interest rate adjustments at least every 397 days and which may be secured by real estate or other assets. These participations may be interests in, or assignments of, the loan and may be acquired from banks or brokers that have made the loan or members of the lending syndicate. Such participations, combined with any other investments that are subject to Clause 2.1 in Schedule II.A of the Base Prospectus, will not exceed 10% of the Net Asset Value of the Fund in the aggregate.

The Fund may invest in certain types of derivatives whether for investment purposes or the purposes of efficient portfolio management, as described in the "Investment Techniques and Instruments and Financial Derivative Instruments" section of the Base Prospectus, including options (including options on swaps), futures and options on futures, swaps (including total return swaps) and forward currency exchange contracts. The Fund may be leveraged to up to 100% of its Net Asset Value as a result of its use of derivatives. The Fund may have long positions (including derivatives) of up to 200% of its Net Asset Value, as calculated using the commitment approach. Subject to these limits, the Fund is expected to be net long. The Fund may take long and short derivative positions to gain or hedge exposure to individual debt securities, indices (which meet the eligibility requirements of the Central Bank) comprised of the assets described in these policies, currencies and interest rates, or to adjust the average weighted duration of the Fund's portfolio. However, the Fund will not take direct short positions on individual securities.

The Fund's maximum exposure to total return swaps and SFTs, based on the notional value of such instruments, is 100% of its Net Asset Value. It is expected that the Fund will have exposure to these instruments in the range of 0% to 20% of its Net Asset Value.

**ENVIRONMENTAL**, **SOCIAL AND GOVERNANCE FACTORS**: The securities comprising the investment universe of the Fund are evaluated using a proprietary system and MSCI's ESG framework in order to determine the ESG rating of the overall investment universe and individual issuer and its securities and thereafter the Investment Manager selects investments for the Fund having regard to the investment policy of the Fund and the ESG ratings of the issuers of the relevant securities.

While MSCI data is the primary source of ESG ratings, where MSCI ESG ratings data is unavailable, the portfolio manager may rely on a relevant Western Asset ESG rating for the issuer.

As part of the assessment, the Fund uses third party ESG data, from but not limited to, MSCI and the World Bank, to measure, amongst other elements, carbon intensity for corporate and for sovereign issuers, respectively. UNSDG alignment is measured using Western Asset's proprietary framework based on the data obtained from third party data providers.

The Fund seeks to invest in securities of issuers that, in the aggregate, achieve a weighted average portfolio carbon intensity<sup>35</sup> which is at least 20% lower than the Bloomberg Global Aggregate Index (Hedged) USD (the "Benchmark. Weighted average carbon emissions intensity refers to the Greenhouse Gas ("GHG") Protocol Scope 1<sup>36</sup> and Scope 2<sup>37</sup> carbon emitted by an issuer.

As set out in the investment policy, the Fund's portfolio will maintain an average MSCI ESG rating of BBB or better which, according to MSCI's methodology, is an average or better rating compared to industry peers, indicating a credible alignment to ESG characteristics.

Additionally, the Fund will seek to align, better than the Benchmark, with regards to investments in securities of issuers whose activities contribute to at least 1 of 8 selected United Nations Sustainable Development Goals ("UNSDGs") (collectively, "UNSDGs Issuers"). This implies that the Fund will have a higher allocation to UNSDG Issuers than the Benchmark. The basis for determining alignment with UNSDGs will be based on the definition as described in points 1-3 below. The Investment Manager defines alignment through three lenses:

- 1) Thematic (green, social, sustainability and sustainability-linked) bonds, where use of proceeds directly finance projects that advance the UNSDGs;
- 2) Companies that contribute to a positive transformation in their industry through their best-inclass sustainable business practices. This typically includes, but is not limited to, companies that feature in the upper quartile vs their peer-group or other suitable best in class bucket, for their relevant sector or relevant sustainability theme. Various metrics may be used for the assessment. These metrics may include, but are not limited to, % energy reduction, % renewable energy use, % raw materials consumed, % recycled, waste management, water efficiency metrics, % women and minorities in board and management; and
- Companies that operate in industries that provide products and services that advance the UNSDGs (i.e. companies which operate in industries which naturally align with the UNSDGs such as, but not limited to, biotech, pharmaceuticals, medical equipment and devices, renewable energy, carbon capture & emissions reduction, water purification and recycling, gender and income inequality) and that are not subject to the exclusions listed below.

The Fund will exclude investments in securities of the following issuers:

- Issuers that do not follow good governance practices, as determined by the Investment Manager having regard to the governance factors contained in the Prospectus section entitled "Sustainability Risk".
- Issuers deriving over 5% of revenue from tobacco production and/or distribution:
- Issuers deriving over 10% of revenue from:
  - civilian firearms (manufacturing/ supply)
  - anv involvement in conventional weapons
  - thermal coal mining (production/distribution)
- Issuers deriving over 5% of revenue from the production of nuclear weapons.

<sup>&</sup>lt;sup>35</sup> Weighted Average Carbon Intensity: a portfolio's exposure to carbon-intensive companies, calculated as metric tons CO2 /USD 1 million revenues for corporates and calculated as metric tons of CO2 / per PPP\$ million GDP for sovereigns.

<sup>&</sup>lt;sup>36</sup> Scope 1 emissions are direct GHG emissions that occur from sources that are controlled or owned by an organization (e.g., emissions associated with fuel combustion in boilers, furnaces, vehicles).

<sup>&</sup>lt;sup>37</sup> Scope 2 emissions are indirect GHG emissions associated with the purchase of electricity, steam, heat, or cooling.

- Issuers that manufacture controversial weapons <sup>38</sup> (i.e. anti-personnel landmines, biochemical weapons, blinding laser weapons, depleted uranium, incendiary weapons, and non-detectable fragments), own a controversial weapons company, or are owned by a controversial weapons company.
- Issuers assessed as "fail" under the UN Global Compact.

The Investment Manager will engage with issuers on environmental, social and governance practices through conversations with management. The Investment Manager's engagement process seeks to align with the United Nations Global Compact principles <sup>39</sup> which are widely accepted corporate sustainability guidelines that meet fundamental responsibilities in the areas of anti-corruption, human rights, labour and the environment. The Ten Principles of the United Nations Global Compact are derived from the Universal Declaration of Human Rights, the International Labor Organization's Declaration on Fundamental Principles and Rights at Work, the Rio Declaration on Environment and Development, and the United Nations Convention Against Corruption.

**TAXONOMY REGULATION:** The Fund promotes environmental characteristics and is classified as an Article 8 pursuant to the Sustainable Finance Disclosure Regulation ((EU) 2019/2088).

The investments underlying the Fund do not take into account the EU criteria for environmentally sustainable economic activities, including enabling or transitional activities, within the meaning of the Taxonomy Regulation at this time and, therefore, there may be zero investments whose economic activities qualify as environmentally sustainable economic activities under the Taxonomy Regulation. However, in line with its ESG methodology, the Fund may hold investments that seek to contribute to climate change mitigation and climate change adaptation.

Investors should note that the "do no significant harm" principle under Taxonomy Regulation applies only to those investments underlying the Fund that take into account the EU criteria for environmentally sustainable economic activities. The investments underlying the remaining portion of the Fund do not take into account the EU criteria for environmentally sustainable economic activities under the Taxonomy Regulation.

The Fund is not a complete investment programme, and there can be no assurances it will achieve its objective. Investors should note that an investment in the Fund should not constitute a substantial proportion of an investment portfolio and may not be appropriate for all investors.

Investors' attention is drawn to the section entitled "Further Information on the Securities in Which the Funds May Invest" in the Base Prospectus.

BENCHMARK: The Fund's benchmark index is the Bloomberg Global Aggregate Index (Hedged) USD (the "Benchmark"). The Fund is actively managed, and the Investment Manager is not constrained by the Benchmark. The Investment Manager has discretion in selecting investments within the Fund's investment objective and policies. The Benchmark is used for performance comparison purposes and by the Investment Manager in measuring and managing investment risk. The Fund's investments will include components of the Benchmark, although the weightings of the Fund's holdings may differ materially from those of the Benchmark and will normally include instruments not included in the Benchmark. The Investment Manager may overweight such investments in the Benchmark and include other non-Benchmark instruments which it considers tooffer more attractive risk/reward characteristics and may underweight or not invest at all in other Benchmark investments which the Investment Manager considers less attractive. The Fund's exposure to high yield securities will not differ more than 15% from the Benchmark's exposure to high yield securities. The Fund's exposure to currencies will not differ more than 25% from the Benchmark's exposure to currencies.

-

<sup>&</sup>lt;sup>38</sup> (a) Weapons according to (i) The Convention of the Prohibition of the Use, Stockpiling, Production and Transfer of Anti-Personnel Mines and on their Destruction and (ii) The Convention on the Prohibition of Cluster Munitions and (b) weapons classed as either B- or C- weapons pursuant to the United Nations Biological Weapons Convention and the United Nations Chemical Weapons Convention respectively.

<sup>&</sup>lt;sup>39</sup> The UN Global Compact is a corporate sustainability initiative and requires participating companies to produce an annual Communication on Progress ("COP") that details their work to embed the Ten Principles into their strategies and operations, as well as efforts to support the societal priorities of labour, environment, human rights and anti-corruption. The COP is a visible expression of commitment to sustainability and stakeholders can view it on a company's profile page.

The Benchmark is also used by the Investment Manager to compare the weighted average of carbon emissions intensity of securities held within the Fund's portfolio and to compare alignment with UNSDGs. Fund guidelines are coded in the Investment Manager's proprietary compliance system, which enables the Investment and Compliance Teams to monitor the Fund's alignment to UNSDGs and Weighted Average Carbon Intensity. The Investment Team is able to utilise a suite of reports, which assist in providing an overview of ESG data and Fund's position in relation to various ESG metrics, including weighted average of carbon emissions intensity and alignment with UNSDGs.

FUND CATEGORY: Fixed Income Fund.

PROFILE OF A TYPICAL INVESTOR: The Fund could be a suitable investment for investors who are looking to invest in a fund that is seeking total return over the long term through income and capital appreciation and who are willing to accept fluctuations (sometimes significant) in the Net Asset Value per Share of the Fund during the short term.

#### PRIMARY RISKS: The Fund's primary risks are:

- Risks of Debt Securities
  - Interest Rate Risk
  - Liquidity Risk
  - Credit Risk
  - Risk of Government Securities
  - Risk of Rated and Unrated Securities
- Risks of Emerging Markets
- Custody and Settlement Risks
- **Derivative Risks**
- Risks of Mortgage-Backed Securities
- Risks of Asset-Backed Securities
- Currency Risks
- Sustainability Risk
- Risks of Convertible Securities

#### **DERIVATIVE RISK MEASUREMENT METHODOLOGY:** Commitment approach.

**INVESTMENT MANAGER:** Western Asset Management Company Limited

SUB-INVESTMENT MANAGERS: Western Asset Management Company, LLC, Western Asset Management Company Pte. Ltd. and Western Asset Management Company Ltd

BASE CURRENCY OF FUND: US Dollar.

#### KEY INFORMATION FOR BUYING, SELLING AND EXCHANGING SHARES:40

**Dealing Deadline:** 4.00 pm in New York (Eastern Time) in the United States on the relevant

Dealing Day.

**Valuation Point:** 4.00 pm in New York (Eastern Time) in the United States.

**Settlement:** Three Business Days after the relevant Dealing Day for Share subscriptions.

Three Business Days from receipt by the Administrator of correct redemption

documentation for Share redemptions.

A day on which the New York Stock Exchange is open for normal business or **Business Day:** 

any such other day as the Directors may determine and notify in advance to

Shareholders.

**Share Class Types:** See Summary of Shares table on the following page.

Fees & Expenses: See Summary of Shares table on the following page.

<sup>&</sup>lt;sup>40</sup> See the Base Prospectus for more detailed information.

#### **SUMMARY OF SHARES:**

|   | Class  | Class   | Class                   | Class      | Class     | Class     | Class       | Class       | Premier   | s         | LM       |
|---|--|---|-------------------------|------------|-----------|-----------|-------------|-------------|---|-----------|----------|
|   | A  | B   | C                       | E          | F         | R         | T           | X           | Class   | Class     | Class    |
| Accumulating Share Classes                                | Yes  | Yes   | Yes                     | Yes        | Yes       | Yes       | Yes         | Yes         | Yes   | Yes       | Yes      |
| Distributing Share Classes (other than Plus (e) and Plus) | Yes  | Yes   | Yes                     | Yes        | Yes       | Yes       | Yes         | Yes         | Yes   | Yes       | Yes      |
| Frequency of Dividend Declarations                        | Daily, n   | Daily, monthly, quarterly, semi-annually, annually. |                         |            |           |           |             |             |   |           |          |
| Distributing Plus (e) Share Classes                       | Yes  | No  | No                      | Yes        | Yes       | Yes       | Yes         | Yes         | Yes   | Yes       | Yes      |
| Distributing Plus Share<br>Classes                        | Yes  | No  | No                      | Yes        | Yes       | Yes       | Yes         | Yes         | Yes   | Yes       | Yes      |
| Frequency of Dividend Declarations                        | Monthly  | / quarterl  | y, semi-a               | nnually, a | innually. |           |             |             |   |           |          |
| FEES & EXPENSES   |  |   |                         |            |           |           |             |             |   |           |          |
| Initial Sales Charge                                      | 5.00%  | None  | None                    | 2.50%      | None      | None      | None        | None        | None  | None      | None     |
| Contingent Deferred Sales<br>Charges                      | None   | 5.00%   | 1.00%                   | None       | None      | None      | 3.00%       | None        | None  | None      | None     |
| Annual Management Fee                                     | 0.90%  | 1.15%   | 1.40%                   | 1.50%      | 0.65%     | 0.50%     | 0.90%       | 0.40%       | 0.40%   | 0.30%     | None     |
| Annual Shareholder Services<br>Fee                        | 0.15%  | 0.15%   | 0.15%                   | 0.15%      | None      | 0.15%     | 0.15%       | 0.15%       | None  | None      | None     |
| Annual Supplemental Distribution Fee                      | None   | None  | None                    | None       | None      | None      | 1.00%       | None        | None  | None      | None     |
| Annual Administration and Depositary Fee                  | 0.15%  | 0.15%   | 0.15%                   | 0.15%      | 0.15%     | 0.15%     | 0.15%       | 0.15%       | 0.15%   | 0.15%     | 0.15%    |
| OTHER INFORMATION   |  |   |                         |            |           |           |             |             |   |           |          |
| Currency Denomination                                     | US Dollars (US\$); Euro (€); Pound Sterling (GBP); Singapore Dollars (SGD); Australian Dollars (AUD); Swiss Francs (CHF); Japanese Yen (JPY); Norwegian Kroner (NOK); Swedish Kronor (SEK); Hong Kong Dollars (HKD); Canadian Dollars (CAD); offshore Chinese renminbi (CNH); New Zealand Dollars (NZD); Korean Won (KRW); Polish Zloty (PLN); South African Rand (ZAR); Hungarian Forint (HUF); Czech Koruna (CZK). |   |                         |            |           |           |             |             |   |           |          |
|   | Share classes in the currencies other than the Base Currency are available in unhedged or hedged versions. Some share class letter types are not available in every currency variation – see Schedule IX of the Base Prospectus for details.   |   |                         |            |           |           |             |             |   |           |          |
| Minimum Subscription<br>Amounts                           | Please refer to Schedule IX of the Base Prospectus.  |   |                         |            |           |           |             |             |   |           |          |
| Share Class Eligibility & Restrictions                    |  | Please refer to Schedule V of the Base Prospectus.  |                         |            |           |           |             |             |   |           |          |
| Initial Offer Period                                      | on 22 F  | ebruary   | 2023 and                | shall end  | d at 4.00 | pm (Irish | time) on    | 21 Augus    | ll begin at 9.<br>st 2023 or si<br>e Central Ba | uch other |          |
| Initial Offer Price                                       |  |   | ne sectior<br>ounts and |            |           |           | titled "Adr | ninistratio | n of the Con                                    | npany – N | /linimum |

Sustainable **investment** means an investment in an economic activity that contributes to an environmental or social objective, provided that the investment does not significantly harm any environmental or social objective and that the investee companies follow good governance practices.

The **EU Taxonomy** is a classification system laid down in Regulation (EU) 2020/852, establishing a list of environmentally sustainable economic activities. That Regulation does not lay down a list of socially sustainable economic activities. Sustainable investments with an environmental objective might be aligned with the Taxonomy or not.

Product name: FTGF Western Asset Global Core Plus Bond Fund

Legal entity identifier: 54930030VHR7UP4BBZ30

#### Environmental and/or social characteristics

| Does this financial product have a sustant relevant, the percentage figure represents the minimal Yes  | ainable investment objective? [tick and fill in as num commitment to sustainable investments]  No   |
|--|---|
| It will make a minimum of sustainable investments with an environmental objective:%  in economic activities that qualify as environmentally sustainable under the EU Taxonomy  in economic activities that do not qualify as environmentally sustainable under the EU Taxonomy | It promotes Environmental/Social (E/S) characteristics and while it does not have as its objective a sustainable investment, it will have a minimum proportion of 1% of sustainable investments  with an environmental objective in economic activities that qualify as environmentally sustainable under the EU Taxonomy  with an environmental objective in economic activities that do not qualify as environmentally sustainable under the EU Taxonomy  with a social objective |
| It will make a minimum of sustainable investments with a social objective:%  | It promotes E/S characteristics, but will not make any sustainable investments  |



### What environmental and/or social characteristics are promoted by this financial product?

The Fund promotes the following environmental and/or social characteristics:

- alignment with one or more UN Sustainable Development Goals ("SDGs") compared to the Fund's benchmark through investment in green, social, sustainable and sustainability-linked bonds and through best-in-class investment;
- alignment with the following PAI indicators:
  - o GHG Intensity (PAI #3 and PAI #15);
  - Social and Employee Matters (PAI #10); and
  - o Controversial Weapons (PAI #14).

No reference benchmark has been designated for the purpose of attaining the environmental or social characteristics promoted by the Fund.

# Sustainability indicators measure how the environmental or social characteristics promoted by the financial product are attained.

#### What sustainability indicators are used to measure the attainment of each of the environmental or social characteristics promoted by this financial product?

The sustainability indicators used to measure the attainment of each of the environmental or social characteristics promoted by the Fund are:

- the following PAI indicators:
  - #3 and #15 to measure the GHG intensity of corporate and sovereign issuers against the Fund's benchmark;
  - #10 to measure alignment of issuers with UN Global Compact ("UNGC") principles and OECD Guidelines for Multinational Enterprises;
  - #14 to assess exposure to issuers involved in the manufacture or sale of controversial weapons;
     and
- the allocation to green, social, sustainable and sustainability-linked bonds.

#### What are the objectives of the sustainable investments that the financial product partially intends to make and how does the sustainable investment contribute to such objectives?

The objective of the Fund's sustainable investments is to reduce GHG emissions as measured through weighted average carbon intensity. The Fund's sustainable investments are in green, social, sustainable and sustainability-linked bonds which are achieved through a minimum allocation to issuers aligned with the SDGs compared to the Fund's benchmark and issuers that meet best-in-class thresholds. The proceeds of such bonds shall be used for projects, or have sustainability-linked KPIs, including, but not limited to:

- Green Projects: renewable energy, energy efficiency, pollution prevention and control, environmentally sustainable management of living natural resources and land use, biodiversity, clean transportation, sustainable water and wastewater management, climate change adaptation, circular economy and green buildings; and
- Social Projects: affordable housing, affordable infrastructure (clean drinking water, sanitation), employment programmes and socio-economic advancement as, but not restricted to, education, diversity, equality and inclusion to name a few

#### How do the sustainable investments that the financial product partially intends to make, not cause significant harm to any environmental or social sustainable investment objective?

The Investment Manager uses proprietary research and PAIs to ensure that sustainable investment do not cause significant harm to any environmental or social sustainable investment objective.

The Investment Manager's PAI tool uses data from multiple sources (external 3rd party vendors such as, but not limited to, MSCI ESG, ISS, World Bank, BloombergNEF, S&P Trucost, Transition Pathway Initiative, NGOs, and academic institutions) which, together with its proprietary research, helps to identify issuers that demonstrate weak sustainability attributes / adverse impacts as measured by the reference to PAI indicators. This enables the Investment Manager to invest in issuers which align with the PAI indicators while avoiding issuers which do not align. As part of the Fund's investment in green, social, sustainable and sustainability-linked bonds, the Investment Manager applies this approach to determine whether a bond meets sustainability criteria.

Additionally, sovereign issuers are subjected to tests based on their political liberties and/or corruption.

When deploying funds to sustainable investments, especially the minimum 1% of portfolio of the Fund committed towards environmental objectives, the Investment Manager applies additional qualitative assessment (based on internal research or on external third-party opinion) of the issuers'and of the projects" do no significant harm" eligibility.

Further, a number of exclusions are applied to the Fund to preclude issuers that cause significant harm, as detailed further in this annex.

Principal adverse impacts are the most significant negative impacts of investment decisions on sustainability factors relating to environmental, social and employee matters, respect for human rights, anticorruption and antibribery matters.

—— How have the indicators for adverse impacts on sustainability factors been taken into account?

The Investment Manager has developed a proprietary PAI tool which can take into account all mandatory PAIs and which helps measure the Fund's portfolio alignment with respect to PAI indicators that are deemed to be material to the Fund. The PAI tool identifies issuers that lag their peers with respect to their PAIs and allows the Investment Manager to assess the Fund's exposure to PAIs compared to its benchmark.

PAIs serve as a useful barometer to gauge which issuers to seek to invest in: PAI #3 for corporate GHG Intensity and PAI #15 for sovereign GHG intensity, respectively; exclusions based on PAI #10 on issuers that fail as per UNGC and OECD Principles and PAI #14 on issuers that fail on controversial weapons across the whole Fund compared to those in the investable universe; and investee countries that are deemed inappropriate based on the Investment Manager's own assessment and third party data. Therefore, the PAI tool is a useful input to evaluate appropriate portfolio actions, such as but not limited to, engagement, divestment, inclusions, and exclusions.

While the Fund has not committed to having a PAI average better than its benchmark, the difference between those two metrics helps to inform how successful the Fund is in managing adverse impacts.

— How are the sustainable investments aligned with the OECD Guidelines for Multinational Enterprises and the UN Guiding Principles on Business and Human Rights? Details:

The Fund adheres to explicit guidelines on issuers that fail as per UNGC Principles and OECD Guidelines by excluding issuers that fail these guidelines. Fails are based on internal research which identifies gaps. In addition, the Investment Manager's engagement is built on the principles of UNGC and OECD Guidelines. Issuers that are deemed to fail as per UNGC are added to an ESG Red List which is then used to exclude issuers from investment by the Fund. The Investment Manager seeks to engage with issuers where it has concerns, which may or may not yet have explicitly failed as per the underlying guidelines. These issuers may be put onto an ESG Red List or ESG Watch List which is evaluated regularly to assess progress made by issuers in meeting criteria that helps move them away from failing as per UNGC principles.

Issuers that are in the ESG Red List or ESG Watch List are considered internally by the Investment Manager's ESG Cross Mandate Task Force in order to determine progress made by the issuer to mitigate the risk and to ensure that issuer inclusion / exclusion is based not on backward looking data alone, but rather that trends and progress (or lack thereof) is identified as soon as possible.

The EU Taxonomy sets out a "do not significant harm" principle by which Taxonomy-aligned investments should not significantly harm EU Taxonomy objectives and is accompanied by specific EU criteria.

The "do no significant harm" principle applies only to those investments underlying the financial product that take into account the EU criteria for environmentally sustainable economic activities. The investments underlying the remaining portion of this financial product do not take into account the EU criteria for environmentally sustainable economic activities.

Any other sustainable investments must also not significantly harm any environmental or social objectives.



## Does this financial product consider principal adverse impacts on sustainability factors?

Yes, the manner in which PAIs are considered and taken into account is set out in further detail above.



The investment strategy guides investment decisions based on factors such as investment objectives and risk tolerance.

#### What investment strategy does this financial product follow?

The broad investment philosophy of the Investment Manager is long-term fundamental value investing with diversified strategies to manage overall portfolio risk, employing multiple independent strategies so that no single allocation or strategy dominates risk or returns. Investment Manager's investment decision-making process and organisation are specifically designed to align with and to support this philosophy. Sector and security selection opportunities are informed by disciplined bottom-up credit analysis and research from regional and sector teams around the world. The focus is to build transparent and liquid portfolios, which invest primarily in larger, well traded, transferable fixed-income securities, with derivatives used where appropriate for hedging and efficient portfolio management purposes.

#### **ESG** Research

ESG considerations are fully integrated into the Investment Manager's research, investment process and risk management. The Investment Manager's research analysts are responsible for providing fundamental analysis at the industry and issuer levels and opining on industry and issuer risk/reward characteristics. The Investment Manager's research analysts have designed proprietary frameworks that identify material E, S and G risks across sovereigns, various credit sectors and securitised fixed-income asset classes. The Investment Manager's proprietary research on issuers' ESG risks is used in the context of ensuring that, in addition to overall issuer assessment, securities held in the Fund that are classified as "sustainable investments" according to SFDR regulations do no significant harm to any other environmental or social sustainable objectives. In addition, the Investment Manager utilises ESG data and issuer industry-exposure screens as part of its proprietary research to identify issuers that fail certain industry guidelines. These include the OECD Guidelines for Multinational Enterprises and the UN Guiding Principles on Business and Human Rights, which are described in further detail in this annex. Furthermore, the assessment of ESG risks as part of the Investment Manager's fundamental research enables the Investment Manager to assess the key issues likely to affect the creditworthiness of issuers and to engage with issuers on ESG risks, as further described below.

The Investment Manager's research analysts document the E, S and G factors deemed relevant and financially material for each issuer. Analysts opine on the ESG factors' potential impact on the sustainability of the issuer's business model and on the risk premium associated with the issuer's securities that is appropriate for its ESG profile. The Investment Manager seeks to identify issuers with improving ESG profiles and avoid issuers with deteriorating ESG profiles and to assess the extent to which these profiles are appropriately reflected in security valuations. The Investment Manager believes that its research analysts are best equipped to analyse ESG factors in conjunction with traditional credit metrics given their deep expertise of the sectors and industries they cover.

#### **Portfolio Construction**

The primary responsibility of Investment Manager's portfolio managers is to synthesise the fundamental and relative value opinions of the research analysts with the input of the traders on liquidity and market technicals in order to construct a portfolio that reflects the Investment Manager's investment views within the context of each portfolio's guidelines and risk tolerance. Building on the rigorous ESG research conducted by the research analysts as outlined above, the Investment Manager constructs investment portfolios to capitalise on investment opportunities identified by the research analysts while adhering to investors' risk tolerance including the mitigation of ESG risks. The portfolio undergoes rigorous top-down analysis that draws on various metrics, including ESG considerations such that ESG factors are evaluated when setting the Invesment Manager's sector and issuer positioning across the portfolio. The Invesment Manager considers that issuers with superior ESG practices have a lower cost of debt, favourable future bond spreads and tend to experience lower drawdowns during periods of market stress, while the converse is considered true for issuers deemed to be lower in ESG quality. Further, the Investment Manager considers that poor quality ESG issuers are more likely to be adversely affected by developments such as legal sanctions, the introduction of new regulations, or shifts in consumer sentiment.

The Invesment Manager has developed a proprietary SDG framework that seeks to identify issuers that contribute to the advancement of the SDGs either through their issuance of bonds with sustainability-aligned use of proceeds or through their best-in-class sustainability practices. The Investment Manager uses various metrics to identify issuers that align with SDGs. Some of these metrics include, but are not limited to, the percentage of renewable energy production, water efficiency and recycling targets, the percentage of women on the board and the percentage of minorities in management roles. These metrics are compared with peers to understand if the issuer aligns with the relevant SDG. SDG themes covered include: Renewable Energy (SDG 7), Water Management (SDG 6), Resource Conservation (SDG 12, 13), Diversity and Inclusion (SDG 5, 8, 10) and Health and Well Being (SDG 3). When identifying "best in class" issuers, the Investment Manager seeks to

exclude issuers that suffer from very severe controversies so that issuers that qualify as "best in class" as per one metric but fail on another are not inadvertently selected.

#### **Risk Management**

The Investment Manager incorporates an assessment of material ESG risks such as climate change – physical risks and transition risks from a move to a low carbon economy; human rights and supply chain management, product safety and security, diversity and development of talent, transparency, board structure and governance, to better assess the risks that are likely to affect creditworthiness and valuation. Therefore, every proprietary framework used for valuation identifies and assesses material E, S and G risks.

Post-investment, the research analysts monitor, evaluate and engage with companies relating to material ESG issues. Additionally, Invesment Manager has developed a proprietary methodology to conduct stress tests on the impact of climate change on investment portfolios to further support the investment process.

#### **Engagement**

Engagement with issuers' management allows the research analysts to obtain additional perspectives on ESG concerns that are inadequately addressed by existing policies and disclosures. The information gleaned through engagement provides important inputs into the Investment Manager's research. Although bondholders possess very different legal rights than shareholders, the Invesment Manager believes it can impact ESG practices given its role in determining issuers' cost of debt capital. As long-term, value-oriented investors, issuers that lag their peers in ESG practicies, in particular due to historical ESG deficiencies, may still be held in portfolios as long as the Investment Manager believes that the issuers' ESG profiles will improve. However, the Invesment Manager may avoid or hold less exposure to such issuers or require their securities to offer more compensation in the form of higher yields or wider yield spreads to government bonds. By reinforcing the linkage between ESG practices and the cost of capital in its meetings with issuer management, the Invesment Manager pushes issuers to improve their behaviour around material issues. The Invesment Manager's engagement process is aligned with the principles of the United Nations Global Compact. The Investment Manager principally seeks to engage with issuers on themes including:

- Climate Risk and Environmental Management
- Diversity and Development of Talent
- Human Rights and Supply Chain Management
- Transparency in Reporting
- Governance and Corporate Management
  - What are the binding elements of the investment strategy used to select the investments to attain each of the environmental or social characteristics promoted by this financial product?

The binding elements of the investment strategy are:

- 8. the Fund's portfolio will have a minimum ESG rating of BBB as rated by MSCI;
- 9. the Fund's portfolio will have a weighted average carbon intensity 20% lower than that of the benchmark (using Scope 1 and Scope 2 emissions), aligning with PAI indicators #3 and #15;
- 10. the Fund's aggregate exposure to issuers aligned with one or more SDGs will exceed that of the benchmark;
- 11. the Fund will not invest in:
  - a. issuers that do not follow good governance practices, as determined by the Investment Manager having regard to the governance factors contained in the Prospectus section entitled "Sustainability Risk";
  - b. issuers deriving over 5% of revenue from tobacco production and/or distribution and the production of nuclear weapons;
  - c. issuers deriving over 10% of revenue from civilian firearms (manufacture or supply), conventional weapons or thermal coal mining (production or distribution);

Good governance practices include sound management structures, employee relations, remuneration of staff and tax compliance.



Taxonomy-aligned activities are expressed as a share of:

- turnover
   reflecting the
   share of revenue
   from green
   activities of
   investee
   companies
- capital
  expenditure
  (CapEx) showing
  the green
  investments made
  by investee
  companies, e.g. for
  a transition to a
  green economy.
- operational
   expenditure
   (OpEx) reflecting
   green operational
   activities of
   investee
   companies.

- d. issuers that manufacture controversial weapons (anti-personnel landmines, biochemical weapons, blinding laser weapons, depleted uranium, incendiary weapons, and non-detectable fragments), own a controversial weapons company, or are owned by a controversial weapons company, aligning with PAI indicator #14; and
- e. issuers that 'Fail' UNGC and OECD principles based on internal research which seeks to identify gaps in issuers meeting their goals, aligning with PAI indicator #10.
- What is the committed minimum rate to reduce the scope of the investments considered prior to the application of that investment strategy?

There is no committed minimum rate to reduce the scope of the investments considered prior to the application of the investment strategy.

What is the policy to assess good governance practices of the investee companies?

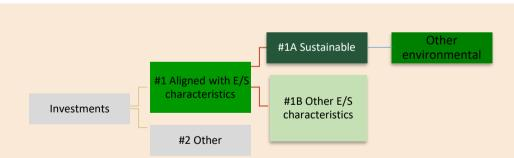
The Investment Manager's research analysts assess board and senior management's experience, qualification, and diversity to determine leadership quality. Analysts evaluate board independence to gauge the effectiveness of board oversight, issuer ownership structure, capital management, and bond covenants to protect against potentially conflicting interests of shareholders and deal sponsors to form a holistic assessment on the effectiveness of board oversight.

In addition, the Investment Manager's PAI tool helps to demonstrate strong sustainability attributes as measured by PAIs which has been detailed previously. Issuers that are deemed to have failed PAI indicator #10 and PAI indicator #14, as described above, will not be included in the portfolio.

#### What is the asset allocation planned for this financial product?

The Investment Manager employs a binding proprietary ESG methodology which is applied to at least 80% of the Fund's portfolio. The remaining portion (<20%) of the portfolio is not aligned with the promoted characteristics and consists of liquid assets (ancillary liquid assets, bank deposits, money market instruments and money market funds).

Out of the Fund's portfolio segment which is aligned with the promoted environmental and/or social characteristics, the Fund undertakes a further commitment to invest a minimum of 1% of its portfolio to sustainable investments, with the portion of investments aligned with environmental and/or social characteristics.



**#1 Aligned with E/S characteristics** includes the investments of the financial product used to attain the environmental or social characteristics promoted by the financial product.

**#20ther** includes the remaining investments of the financial product which are neither aligned with the environmental or social characteristics, nor are qualified as sustainable investments.

The category #1 Aligned with E/S characteristics covers:

- The sub-category **#1A Sustainable** covers sustainable investments with environmental or social objectives.
- The sub-category **#1B Other E/S characteristics** covers investments aligned with the environmental or social characteristics that do not qualify as sustainable investments.

How does the use of derivatives attain the environmental or social characteristics promoted by the financial product?

The Fund may invest in certain types of derivatives for investment purposes or efficient portfolio management purposes, but these do not attain the environmental or social characteristics of the Fund.

To comply with the EU Taxonomy, the criteria for fossil gas include limitations on emissions and switching to renewable power or low-carbon fuels by the end of 2035. For nuclear energy, the criteria include comprehensive safety and waste management rules.

Enabling activities directly enable other activities to make a substantial contribution to an environmental objective.

Transitional

activities are
activities for which
low-carbon
alternatives are not
yet available and
among others have
greenhouse gas
emission levels
corresponding to
the best
performance.

are sustainable investments with an environmental objective that do not take into account the criteria for environmentally sustainable economic activities under the EU Taxonomy.



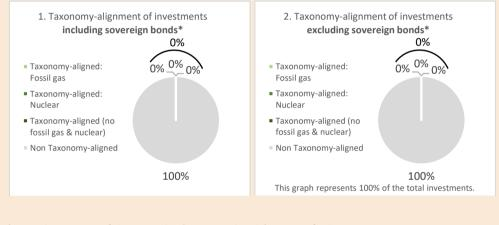
To what minimum extent are sustainable investments with an environmental objective aligned with the EU Taxonomy?

0%

Does the financial product invest in fossil gas and/or nuclear energy related activities that comply with the EU Taxonomy<sup>41</sup>?



The two graphs below show in green the minimum percentage of investments that are aligned with the EU Taxonomy. As there is no appropriate methodology to determine the Taxonomy-alignment of sovereign bonds\*, the first graph shows the Taxonomy alignment in relation to all the investments of the financial product including sovereign bonds, while the second graph shows the Taxonomy alignment only in relation to the investments of the financial product other than sovereign bonds.



For the purpose of these graphs, 'sovereign bonds' consist of all sovereign exposures

What is the minimum share of investments in transitional and enabling activities?



What is the minimum share of sustainable investments with an environmental objective that are not aligned with the EU Taxonomy?



What is the minimum share of socially sustainable investments?



What investments are included under "#2 Other", what is their purpose and are there any minimum environmental or social safeguards?

<sup>&</sup>lt;sup>41</sup> Fossil gas and/or nuclear related activities will only comply with the EU Taxonomy where they contribute to limiting climate change ("climate change mitigation") and do not significantly harm any EU Taxonomy objective - see explanatory note in the left hand margin. The full criteria for fossil gas and nuclear energy economic activities that comply with the EU Taxonomy are laid down in Commission Delegated Regulation (EU) 2022/1214.

'#2 Other' includes cash and derivatives for which there are no minimum environmental or social safeguards.



Reference

the financial

social

**benchmarks** are indexes to measure whether

product attains the environmental or

characteristics that

they promote.

Is a specific index designated as a reference benchmark to determine whether this financial product is aligned with the environmental and/or social characteristics that it promotes?

No

How is the reference benchmark continuously aligned with each of the environmental or social characteristics promoted by the financial product?

NI/A

How is the alignment of the investment strategy with the methodology of the index ensured on a continuous basis?

N/A

How does the designated index differ from a relevant broad market index?

N/A

Where can the methodology used for the calculation of the designated index be found?

N/A



Where can I find more product specific information online?

More product-specific information can be found on the website:

http://www.franklintempleton.ie/90765

## Fund Supplement for the FTGF Western Asset Global Credit Fund

This Supplement is dated 21 February 2023.

This Supplement contains information specific to the FTGF Western Asset Global Credit Fund (the "Fund"), a sub-fund of Franklin Templeton Global Funds plc. The Company is an umbrella fund with segregated liability between sub-funds. This Supplement forms part of and should be read in conjunction with the latest Base Prospectus.

**INVESTMENT OBJECTIVE AND POLICIES:** The Fund's investment objective is to maximise total return through income and capital appreciation.

The Fund invests at least two-thirds of its Net Asset Value in corporate debt securities and debt securities issued by supranational organisations that are (i) denominated in US Dollars, Japanese Yen, Euro, Pound Sterling and a variety of other currencies, and (ii) listed or traded on Regulated Markets set out in Schedule III of the Base Prospectus. The types of corporate debt securities in which the Fund may invest include freely transferable promissory notes, fixed and floating rate bonds, zero coupon bonds, debentures, non-convertible notes, contingent convertible bonds (a maximum of 10% of the Fund's Net Asset Value may be invested in contingent convertible bonds), commercial paper, certificates of deposit and bankers' acceptances issued by industrial, utility, finance, commercial banking or bank holding company organisations. In addition, the Fund may invest in securities issued or guaranteed by national governments (including STRIPS and inflation index-linked securities), their agencies, instrumentalities and political sub-divisions, securities of supranational organisations such as freely transferable promissory notes, bonds and debentures; securitised participations in loans that are freely transferable securities; structured notes that are freely transferable securities; mortgagebacked securities (including collateralised mortgage obligations); asset-backed securities structured as debt instruments; Reverse Repurchase Agreements with debt securities as the underlying instruments (for efficient portfolio management purposes only and subject to the requirements of the Central Bank); and other open-ended collective investment schemes within the meaning of Regulation 68(1)(e) of the UCITS Regulations.

Subject to the above restriction, a maximum of 25% of the Fund's Net Asset Value may be invested in convertible debt securities and/or debt securities with an option to acquire equity securities. The Fund will not purchase equity securities or beneficial interests in equity securities except for (1) preferred shares or warrants, provided that no more than 10% of the Fund's Net Asset Value may be invested in preferred shares and/or warrants (a maximum of 10% of the Fund's Net Asset Value may be invested in warrants); and (2) equity securities acquired via conversions of convertible debt securities or via corporate actions of issuers (such as issuing equities to replace previously issued debt securities). No more than 5% of the Fund's Net Asset Value may be exposed to currencies other than the US Dollar. Subject to the above restrictions, the Fund may invest no more than 10% of its Net Asset Value in units or shares of other UCITS or other collective investment schemes within the meaning of Regulation 68(1)(e) of the UCITS Regulations.

The Fund may purchase securities that at the time of purchase are rated below Investment Grade or, if unrated, deemed by the Investment Manager and Sub-Investment Managers (collectively, "Western Asset") to be of comparable quality, so long as such purchase would not cause more than 10% of the Fund's Net Asset Value to be comprised of investments that are rated below Investment Grade or if unrated deemed by Western Asset to be of comparable quality. If a security is downgraded after its purchase by the Fund, the Fund may continue to hold such security if Western Asset determine that it is in the best interests of the Fund and continues to be consistent with the Fund's investment objective. See Schedule IV of the Base Prospectus for more information on the ratings of the various NRSROs.

Western Asset may take full advantage of the entire range of maturities and durations when purchasing debt securities for the Fund, and may adjust the average duration of the Fund's portfolio investments from time to time, depending on their assessment of the relative yields of securities of different maturities and durations and their expectations of future changes in interest rates. Western Asset

expects the average duration of the Fund's investment to range between 5 and 15 years depending on their forecast for interest rates and yields.

The Fund may invest in certain types of derivatives whether for investment purposes or the purposes of efficient portfolio management, as described in the "Investment Techniques and Instruments and Financial Derivative Instruments" section of the Base Prospectus, including options, futures and options on futures, swaps (including total return swaps) and options on swaps, and forward currency exchange contracts. The Fund may be leveraged to up to 100% of its Net Asset Value (as calculated using the commitment approach) as a result of its use of derivative instruments. The Fund may have long positions (including derivatives) up to 200% of its Net Asset Value, and the Fund may have short derivative positions of up to 100% of its Net Asset Value, as calculated using the commitment approach. Subject to these limits, the Fund is expected to be net long. The Fund may take long and short derivative positions on individual debt securities, indices (which meet the eligibility requirements of the Central Bank) comprised of the assets described in these policies, currencies and interest rates. However, the Fund will not take direct short positions on individual securities.

The Fund's maximum exposure to total return swaps and SFTs, based on the notional value of such instruments, is 100% of its Net Asset Value. It is expected that the Fund will have exposure to these instruments in the range of 0% to 20% of its Net Asset Value.

The Fund is not a complete investment programme, and there can be no assurances it will achieve its objective. Investors should note that an investment in the Fund should not constitute a substantial proportion of an investment portfolio and may not be appropriate for all investors.

Investors' attention is drawn to the section entitled "Further Information on the Securities in Which the Funds May Invest" in the Base Prospectus.

**BENCHMARK:** The Fund's benchmark index is the Bloomberg Global Aggregate Credit Index (Hedged) USD (the "Benchmark"). The Fund is actively managed, and the Investment Manager is not constrained by the Benchmark. The Investment Manager has discretion in selecting investments within the Fund's investment objective and policies. The Benchmark is used for performance comparison purposes and by the Investment Manager in measuring and managing investment risk. The Fund's investments will include components of the Benchmark, although the weightings of the Fund's holdings may differ materially from those of the Benchmark and will normally include instruments not included in the Benchmark. The Investment Manager may overweight such investments in the Benchmark and include other non-Benchmark instruments which it considers to offer more attractive risk/reward characteristics and may underweight or not invest at all in other Benchmark investments which the Investment Manager considers less attractive.

**FUND CATEGORY:** Fixed Income Fund.

**PROFILE OF A TYPICAL INVESTOR:** The Fund could be a suitable investment for investors who are looking to invest in a fund that is seeking total return over the long term through income and capital appreciation and who are willing to accept fluctuations (sometimes significant) in the Net Asset Value per Share of the Fund during the short term.

#### PRIMARY RISKS: The Fund's primary risks are:

- Risks of Debt Securities
  - Interest Rate Risk
  - o Liquidity Risk
  - Credit Risk
  - Risk of Government Securities
  - o Risk of Rated and Unrated Securities
  - Risk of Unsecured European Bank Debt Instruments
- Risks of Emerging Markets
- · Custody and Settlement Risks
- Derivative Risks
- Risks of Convertible Securities

**DERIVATIVE RISK MEASUREMENT METHODOLOGY:** Commitment approach.

**INVESTMENT MANAGER:** Western Asset Management Company Limited

**SUB-INVESTMENT MANAGERS:** Western Asset Management Company, LLC, Western Asset Management Company Pte. Ltd. and Western Asset Management Company Pty Limited

BASE CURRENCY OF FUND: US Dollar.

#### KEY INFORMATION FOR BUYING, SELLING AND EXCHANGING SHARES:42

Dealing Deadline: 4.00 pm in New York (Eastern Time) in the United States on the relevant

Dealing Day.

Valuation Point: 4.00 pm in New York (Eastern Time) in the United States.

**Settlement:** Three Business Days after the relevant Dealing Day for Share subscriptions.

Three Business Days from receipt by the Administrator of correct redemption

documentation for Share redemptions.

**Business Day:** A day on which the New York Stock Exchange is open for normal business or

any such other day as the Directors may determine and notify in advance to

Shareholders.

**Share Class Types:** See Summary of Shares table on the following page.

**Fees & Expenses:** See Summary of Shares table on the following page.

<sup>&</sup>lt;sup>42</sup> See the Base Prospectus for more detailed information.

#### **SUMMARY OF SHARES:**

| SHARE CLASSES AVAIL   | .ABLE  |   |             |             |             |               |              |            |                                |            |             |
|---|--|---|-------------|-------------|-------------|---------------|--------------|------------|--------------------------------|------------|-------------|
|   | Class<br>A   | Class<br>B  | Class<br>C  | Class<br>E  | Class<br>F  | Class<br>R    | Class<br>T   | Class<br>X | Premier<br>Class               | S<br>Class | LM<br>Class |
| Accumulating Share Classes                                      | Yes  | Yes   | Yes         | Yes         | Yes         | Yes           | Yes          | Yes        | Yes                            | Yes        | Yes         |
| Distributing Share<br>Classes (other than Plus<br>(e) and Plus) | Yes  | Yes   | Yes         | Yes         | Yes         | Yes           | Yes          | Yes        | Yes                            | Yes        | Yes         |
| Frequency of Dividend Declarations                              | Daily, mo  | onthly, qua   | rterly, sem | i-annually  | and annuall | y.            |              |            |                                |            |             |
| Distributing Plus (e)<br>Share Classes                          | Yes  | No  | No          | Yes         | Yes         | Yes           | Yes          | Yes        | Yes                            | Yes        | Yes         |
| Distributing Plus Share<br>Classes                              | Yes  | No  | No          | Yes         | Yes         | Yes           | Yes          | Yes        | Yes                            | Yes        | Yes         |
| Frequency of Dividend Declarations                              | Monthly,   | quarterly, s  | emi-annua   | ally and an | nually.     |               |              |            |                                |            |             |
| FEES & EXPENSES   |  |   |             |             |             |               |              |            |                                |            |             |
| Initial Sales Charge  | 5.00%  | None  | None        | 2.50%       | None        | None          | None         | None       | None                           | None       | None        |
| Contingent Deferred Sales Charges                               | None   | 5.00%   | 1.00%       | None        | None        | None          | 3.00%        | None       | None                           | None       | None        |
| Annual Management<br>Fee  | 0.85%  | 1.10%   | 1.35%       | 1.45%       | 0.60%       | 0.65%         | 0.85%        | 0.35%      | 0.35%                          | 0.25%      | None        |
| Annual Shareholder<br>Services Fee                              | 0.15%  | 0.15%   | 0.15%       | 0.15%       | None        | 0.15%         | 0.15%        | 0.15%      | None                           | None       | None        |
| Annual Supplemental Distribution Fee                            | None   | None  | None        | None        | None        | None          | 1.00%        | None       | None                           | None       | None        |
| Annual Administration and Depositary Fee                        | 0.15%  | 0.15%   | 0.15%       | 0.15%       | 0.15%       | 0.15%         | 0.15%        | 0.15%      | 0.15%                          | 0.15%      | 0.15%       |
| OTHER INFORMATION   |  |   |             |             |             |               |              |            |                                |            |             |
| Currency<br>Denominations                                       | US Dollars (US\$); Euro (€); Pound Sterling (GBP); Singapore Dollars (SGD); Australian Dollars (AUD); Swiss Francs (CHF); Japanese Yen (JPY); Norwegian Kroner (NOK); Swedish Kronor (SEK); Hong Kong Dollars (HKD); Canadian Dollars (CAD); offshore Chinese renminbi (CNH); New Zealand Dollars (NZD); Korean Won (KRW); Polish Zloty (PLN); South African Rand (ZAR); Hungarian Forint (HUF); Czech Koruna (CZK).  Share classes in the currencies other than the Base Currency are available in unhedged or hedged versions. Some share class letter types are not available in every currency variation − see Schedule IX of the Base Prospectus for details. |   |             |             |             |               |              |            |                                |            |             |
| Minimum Subscription<br>Amounts                                 | Please re  | Please refer to Schedule IX of the Base Prospectus. |             |             |             |               |              |            |                                |            |             |
| Share Class Eligibility & Restrictions                          | Please re  | Please refer to Schedule V of the Base Prospectus.  |             |             |             |               |              |            |                                |            |             |
| Initial Offer Period  | and shall  | end at 4.   | 00 pm Ne    | w York (E   |             | e) on 21 Au   | gust 2023    |            | n (Irish time)<br>other date a |            |             |
| Initial Offer Price   |  | efer to the s                                       |             |             | Prospectus  | entitled "Adr | ministratior | of the Co  | mpany – M                      | inimum Sub | scription   |

## Fund Supplement for the FTGF Western Asset Global High Yield Fund

This Supplement is dated 28 April 2023.

This Supplement contains information specific to the FTGF Western Asset Global High Yield Fund (the "Fund"), a sub-fund of Franklin Templeton Global Funds plc. The Company is an umbrella fund with segregated liability between sub-funds. This Supplement forms part of and should be read in conjunction with the latest Base Prospectus.

Prospective investors should refer to the annex to this Supplement regarding the Fund's environmental and / or social characteristics.

**INVESTMENT OBJECTIVE AND POLICIES:** The Fund's primary investment objective is to generate total return. The generation of high current income is a secondary objective.

The Fund invests at least 70% of its Net Asset Value in high yielding debt securities listed or traded on Regulated Markets listed in Schedule III of the Base Prospectus. Higher yields are generally available from securities rated BB+ or lower by S&P, or the equivalent by another NRSRO, or unrated securities of equivalent quality. See Schedule IV of the Base Prospectus for more information on the ratings of the various NRSROs. Debt securities rated below Investment Grade are deemed by these agencies to be predominantly speculative with respect to the issuer's capacity to pay interest and repay principal and may involve major risk of exposure to adverse conditions. The Fund may invest in debt securities rated as low as D by S&P or the equivalent by another NRSRO, which ratings indicate that the obligations are highly speculative and may be in default or in danger of default as to principal and interest. The Investment Manager and Sub-Investment Managers do not rely solely on the ratings of rated securities in making investment decisions but also evaluate other economic and business factors affecting the issuer. It is not expected that the Fund will invest more than 45% of its Net Asset Value in high yield securities issued in Emerging Market Countries, Emerging European Countries and/or Emerging Asia/Pacific Countries. It is expected that the Fund will invest in at least 10 different countries. The Fund is a global fund, however, and is not confined to investing in any specific country or region.

The types of debt securities in which the Fund may invest include: debt securities issued or guaranteed by national governments, their agencies, instrumentalities and political sub-divisions; debt securities of supranational organisations such as freely transferable promissory notes, bonds and debentures; corporate debt securities, including freely transferable promissory notes, debentures, bonds; convertible and non-convertible notes; contingent convertible bonds (a maximum of 10% of the Fund's Net Asset Value may be invested in contingent convertible bonds); commercial paper, certificates of deposits, and bankers acceptances issued by industrial, utility, finance, commercial banking or bank holding company organisations; structured notes that are transferable securities whose underlying exposure may be to fixed income securities; mortgage-backed and asset-backed securities that are structured as debt securities; securitised participations in loans that are transferable securities; Eurodollar bonds and Yankee dollar instruments (including senior and subordinated notes); and Rule 144A securities. These debt securities may contain any type of interest rate payment or reset terms, including fixed rate, adjustable rate, zero coupon, contingent, deferred, payment-in-kind and those with auction rate features.

The Fund may purchase unsecuritised participations in or assignments of floating rate mortgages or other commercial loans that are liquid and will provide for interest rate adjustments at least every 397 days and which may be secured by real estate or other assets. These participations may be interests in, or assignments of, the loan and may be acquired from banks or brokers that have made the loan or members of the lending syndicate. Such participations, combined with any other investments that are subject to Clause 2.1 in Schedule II.A. of the Base Prospectus, will not exceed 10% of the Net Asset Value of the Fund in the aggregate.

The Fund may invest in aggregate up to 30% of its Net Asset Value in Money Market Instruments and in non-publicly traded securities. A maximum of 25% of the Fund's Net Asset Value may be invested in convertible debt securities. Up to 10% of the Fund's Net Asset Value may be invested in preferred

shares or other equity securities, including warrants (a maximum of 5 per cent of the Fund's Net Asset Value may be invested in warrants). A maximum of 10% of the Fund's Net Asset Value may be invested in units or shares of other collective investment schemes within the meaning of Regulation 68(1)(e) of the UCITS Regulations. The Fund may invest in certain types of derivatives, as described in the "Investment Techniques and Instruments and Financial Derivative Instruments" section of the Base Prospectus, including options, futures and options on futures, swaps (including total return swaps) and options on swaps, and forward currency exchange contracts. The Fund may be leveraged to up to 100% of its Net Asset Value (as calculated using the commitment approach) as a result of its use of derivative instruments. The Fund may have long positions (including derivatives) of up to 200% of its Net Asset Value, and the Fund may have short derivative positions of up to 100% of its Net Asset Value, as calculated using the commitment approach. Subject to these limits, the Fund is expected to be net long. The Fund may take long and short derivative positions on individual debt securities, indices (which meet the eligibility requirements of the Central Bank) comprised of the assets described in these policies, currencies and interest rates. However, the Fund will not take direct short positions on individual securities.

The Fund may have exposure to Reverse Repurchase Agreements for efficient portfolio management purposes and subject to the requirements of the Central Bank. The Fund's maximum exposure to total return swaps and SFTs, based on the notional value of such instruments, is 100% of its Net Asset Value. It is expected that the Fund will have exposure to these instruments in the range of 0% to 20% of its Net Asset Value.

**ENVIRONMENTAL**, **SOCIAL AND GOVERNANCE FACTORS**: The securities comprising the investment universe of the Fund are evaluated using a proprietary system and MSCI's ESG framework in order to determine the ESG rating of the overall investment universe and individual issuer and its securities and thereafter the Investment Manager selects investments for the Fund having regard to the investment policy of the Fund and the ESG ratings of the issuers of the relevant securities.

While MSCI data is the primary source of ESG ratings, where MSCI ESG ratings data is unavailable, the portfolio manager may rely on a relevant Western Asset ESG rating for the issuer.

As part of the assessment, the Fund uses third party ESG data, from but not limited to, MSCI and the World Bank, to measure, amongst other elements, carbon intensity for corporate and for sovereign issuers, respectively. UNSDG alignment is measured using Western Asset's proprietary framework based on the data obtained from third party data providers.

The Fund seeks to invest in securities of issuers that, in the aggregate, achieve a weighted average portfolio carbon intensity<sup>43</sup> which is at least 20% lower than the Bloomberg Barclays Global High Yield Index (Hedged) USD (the "Benchmark"). Weighted average carbon emissions intensity refers to the Greenhouse Gas ("GHG") Protocol Scope 1<sup>44</sup> and Scope 2<sup>45</sup> carbon emitted by an issuer.

Additionally, the Fund will seek to align, better than the Benchmark, with regards to investments in securities of issuers whose activities contribute to at least 1 of 8 selected United Nations Sustainable Development Goals ("UNSDGs") (collectively, "UNSDGs Issuers"). This implies that the Fund will have a higher allocation to UNSDG Issuers than the Benchmark. The basis for determining alignment with UNSDGs will be based on the definition as described in points 1-3 below. The Investment Manager defines alignment through three lenses:

- 1) Thematic (green, social, sustainability and sustainability-linked) bonds, where use of proceeds directly finance projects that advance the UNSDGs:
- 2) Companies that contribute to a positive transformation in their industry through their best-inclass sustainable business practices. This typically includes, but is not limited to, companies that feature in the upper quartile vs their peer-group or other suitable best in class bucket, for their relevant sector or relevant sustainability theme. Various metrics may be used for the

<sup>44</sup> Scope 1 emissions are direct GHG emissions that occur from sources that are controlled or owned by an organization (e.g., emissions associated with fuel combustion in boilers, furnaces, vehicles).

<sup>&</sup>lt;sup>43</sup> Weighted Average Carbon Intensity: a portfolio's exposure to carbon-intensive companies, calculated as metric tons CO2 /USD 1 million revenues for corporates and calculated as metric tons of CO2 / per PPP\$ million GDP for sovereigns.

<sup>&</sup>lt;sup>45</sup> Scope 2 emissions are indirect GHG emissions associated with the purchase of electricity, steam, heat, or cooling.

- assessment. These metrics may include, but are not limited to, % energy reduction, % renewable energy use, % raw materials consumed, % recycled, waste management, water efficiency metrics, % women and minorities in board and management; and
- 3) Companies that operate in industries that provide products and services that advance the UNSDGs (i.e. companies which operate in industries which naturally align with the UNSDGs such as, but not limited to, biotech, pharmaceuticals, medical equipment and devices, renewable energy, carbon capture & emissions reduction, water purification and recycling, gender and income inequality) and that are not subject to the exclusions listed below.

The Fund will exclude investments in securities of the following issuers:

- Issuers that do not follow good governance practices, as determined by the Investment Manager having regard to the governance factors contained in the Prospectus section entitled "Sustainability Risk".
- Issuers deriving over 5% of revenue from tobacco production and/or distribution:
- Issuers deriving over 10% of revenue from:
  - civilian firearms (manufacturing/ supply)
  - any involvement in conventional weapons
  - thermal coal mining (production/distribution)
- Issuers deriving over 5% of revenue from the production of nuclear weapons.
- Issuers that manufacture controversial weapons <sup>46</sup> (i.e. anti-personnel landmines, biochemical weapons, blinding laser weapons, depleted uranium, incendiary weapons, and non-detectable fragments), own a controversial weapons company, or are owned by a controversial weapons company.
- Issuers assessed as "fail" under the UN Global Compact.

The Investment Manager will engage with issuers on environmental, social and governance practices through conversations with management. The Investment Manager's engagement process seeks to align with the United Nations Global Compact principles <sup>47</sup>, which are widely accepted corporate sustainability guidelines that meet fundamental responsibilities in the areas of anti-corruption, human rights, labour and the environment. The Ten Principles of the United Nations Global Compact are derived from the Universal Declaration of Human Rights, the International Labor Organization's Declaration on Fundamental Principles and Rights at Work, the Rio Declaration on Environment and Development, and the United Nations Convention Against Corruption.

**TAXONOMY REGULATION:** The Fund promotes environmental characteristics and is classified as an Article 8 pursuant to the Sustainable Finance Disclosure Regulation ((EU) 2019/2088).

The investments underlying the Fund do not take into account the EU criteria for environmentally sustainable economic activities, including enabling or transitional activities, within the meaning of the Taxonomy Regulation at this time and, therefore, there may be zero investments whose economic activities qualify as environmentally sustainable economic activities under the Taxonomy Regulation. However, in line with its ESG methodology, the Fund may hold investments that seek to contribute to climate change mitigation and climate change adaptation.

Investors should note that the "do no significant harm" principle under Taxonomy Regulation applies only to those investments underlying the Fund that take into account the EU criteria for environmentally sustainable economic activities. The investments underlying the remaining portion of the Fund do not take into account the EU criteria for environmentally sustainable economic activities under the Taxonomy Regulation.

<sup>&</sup>lt;sup>46</sup> (a) Weapons according to (i) The Convention of the Prohibition of the Use, Stockpiling, Production and Transfer of Anti-Personnel Mines and on their Destruction and (ii) The Convention on the Prohibition of Cluster Munitions and (b) weapons classed as either B- or C- weapons pursuant to the United Nations Biological Weapons Convention and the United Nations Chemical Weapons Convention respectively.

<sup>&</sup>lt;sup>47</sup> The UN Global Compact is a corporate sustainability initiative and requires participating companies to produce an annual Communication on Progress ("COP") that details their work to embed the Ten Principles into their strategies and operations, as well as efforts to support the societal priorities of labour, environment, human rights and anti-corruption. The COP is a visible expression of commitment to sustainability and stakeholders can view it on a company's profile page.

Investors should note that an investment in the Fund should not constitute a substantial proportion of an investment portfolio and may not be appropriate for all investors.

Investors' attention is drawn to the section entitled "Further Information on the Securities in Which the Funds May Invest" in the Base Prospectus.

**BENCHMARK:** The Fund's benchmark index is the Bloomberg Barclays Global High Yield Index (Hedged) USD (the "Benchmark"). The Fund is actively managed, and the Investment Manager is not constrained by the Benchmark. The Investment Manager has discretion in selecting investments within the Fund's objective and investment policies. The Benchmark is used for performance comparison purposes and by the Investment Manager in measuring and managing investment risk. The Fund's investments will include components of the Benchmark, although the weightings of the Fund's holdings may differ materially from those of the Benchmark and will normally include instruments not included in the Benchmark. The Investment Manager may overweight such investments in the Benchmark and include other non-Benchmark instruments which it considers to offer more attractive risk/reward characteristics and may underweight or not invest at all in other

Benchmark investments which the Investment Manager considers less attractive.

The Benchmark is also used by the Investment Manager to compare the weighted average of carbon emissions intensity of securities held within the Fund's portfolio and to compare alignment with UNSDGs. Fund guidelines are coded in the Investment Manager's proprietary compliance system, which enables the Investment and Compliance Teams to monitor the Fund's alignment to UNSDGs and Weighted Average Carbon Intensity. The Investment Team is able to utilise a suite of reports, which assist in providing an overview of ESG data and Fund's position in relation to various ESG metrics, including weighted average of carbon emissions intensity and alignment with UNSDGs.

FUND CATEGORY: Fixed Income Fund.

**PROFILE OF A TYPICAL INVESTOR:** The Fund could be a suitable investment for investors who are looking to invest in a fund that is seeking total return over the long term through income and capital appreciation and who are willing to accept fluctuations (sometimes significant) in the Net Asset Value per Share of the Fund during the short term.

#### **PRIMARY RISKS:** The Fund's primary risks are:

- Risks of Debt Securities
  - Interest Rate Risk
  - Liquidity Risk
  - Credit Risk
  - o Risk of Government Securities
  - o Risk of High Yield Securities
  - Risk of Rated and Unrated Securities
- Risks of Emerging Markets
- Custody and Settlement Risks
- Derivatives Risks
- Currency Risks
- Sustainability Risk
- Risks of Convertible Securities

#### **DERIVATIVE RISK MEASUREMENT METHODOLOGY:** Commitment approach.

**INVESTMENT MANAGER:** Western Asset Management Company Limited

**SUB-INVESTMENT MANAGERS:** Western Asset Management Company, LLC, and Western Asset Management Company Pte. Ltd.

BASE CURRENCY OF FUND: US Dollar.

#### KEY INFORMATION FOR BUYING, SELLING AND EXCHANGING SHARES:48

Dealing Deadline: 4.00 pm in New York (Eastern Time) in the United States on the relevant

Dealing Day.

**Valuation Point:** 4.00 pm in New York (Eastern Time) in the United States.

**Settlement:** Three Business Days after the relevant Dealing Day for Share subscriptions.

Three Business Days from receipt by the Administrator of correct redemption

documentation for Share redemptions.

Business Day: A day on which the New York Stock Exchange is open for normal business or

any such other day as the Directors may determine and notify in advance to

Shareholders.

**Share Class Types:** See Summary of Shares table on the following page.

**Fees & Expenses:** See Summary of Shares table on the following page.

.

<sup>&</sup>lt;sup>48</sup> See the Base Prospectus for more detailed information.

#### **SUMMARY OF SHARES:**

|   | Class<br>A  | Class<br>B  | Class<br>C  | Class<br>E | Class       | Class<br>R | Class<br>T  | Class<br>X  | Premier<br>Class                       | S<br>Class | LM<br>Class |
|---|---|---|-------------|------------|-------------|------------|-------------|-------------|--|------------|-------------|
| Accumulating Share Classes                                | Yes   | Yes   | Yes         | Yes        | Yes         | Yes        | Yes         | Yes         | Yes                                    | Yes        | Yes         |
| Distributing Share Classes (other than Plus (e) and Plus) | Yes   | Yes   | Yes         | Yes        | Yes         | Yes        | Yes         | Yes         | Yes                                    | Yes        | Yes         |
| Frequency of Dividend Declarations                        | Daily, m  | onthly, qu  | arterly, se | emi-annua  | ally and ar | inually.   |             |             |  |            |             |
| Distributing Plus (e)<br>Share Classes                    | Yes   | No  | No          | Yes        | Yes         | Yes        | Yes         | Yes         | Yes                                    | Yes        | Yes         |
| Distributing Plus Share<br>Classes                        | Yes   | No  | No          | Yes        | Yes         | Yes        | Yes         | Yes         | Yes                                    | Yes        | Yes         |
| Frequency of Dividend Declarations                        | Monthly   | , quarterly   | , semi-an   | nually and | d annually  |            |             | I           | •                                      |            | l           |
| FEES & EXPENSES   |   |   |             |            |             |            |             |             |  |            |             |
| Initial Sales Charge                                      | 5.00%   | None  | None        | 2.50%      | None        | None       | None        | None        | None                                   | None       | None        |
| Contingent Deferred Sales Charges                         | None  | 5.00%   | 1.00%       | None       | None        | None       | 3.00%       | None        | None                                   | None       | None        |
| Annual Management Fee                                     | 0.95%   | 1.25%   | 1.45%       | 1.55%      | 0.70%       | 0.85%      | 0.95%       | 0.45%       | 0.45%                                  | 0.30%      | None        |
| Annual Shareholder<br>Services Fee                        | 0.15%   | 0.15%   | 0.15%       | 0.15%      | None        | 0.15%      | 0.15%       | 0.15%       | None                                   | None       | None        |
| Annual Supplemental Distribution Fee                      | None  | None  | None        | None       | None        | None       | 1.00%       | None        | None                                   | None       | None        |
| Annual Administration and Depositary Fee                  | 0.15%   | 0.15%   | 0.15%       | 0.15%      | 0.15%       | 0.15%      | 0.15%       | 0.15%       | 0.15%                                  | 0.15%      | 0.15%       |
| OTHER INFORMATION   | L   | -   | -           | _          | L           | _          |             |             | -                                      | _          |             |
| Currency Denominations                                    | US Dollars (US\$); Euro (€); Pound Sterling (GBP); Singapore Dollars (SGD); Australian Dollars (AUD); Swiss Francs (CHF); Japanese Yen (JPY); Norwegian Kroner (NOK); Swedish Kronor (SEK); Hong Kong Dollars (HKD); Canadian Dollars (CAD); offshore Chinese renminbi (CNH); New Zealand Dollars (NZD); Korean Won (KRW); Polish Zloty (PLN); South African Rand (ZAR); Hungarian Forint (HUF); Czech Koruna (CZK). Share classes in the currencies other than the Base Currency are available in unhedged or hedged versions. Some share class letter types are not available in every currency variation – see Schedule IX of the Base Prospectus for details. |   |             |            |             |            |             |             |  |            |             |
| Minimum Subscription<br>Amounts                           | Please refer to Schedule IX of the Base Prospectus.   |   |             |            |             |            |             |             |  |            |             |
| Share Class Eligibility & Restrictions                    | Please r  | Please refer to Schedule V of the Base Prospectus.  |             |            |             |            |             |             |  |            |             |
| Initial Offer Period                                      | 22 Febru  | uary 2023   | and shall   | end at 4.  | 00 pm Ne    | w York (Ea | astern Time | ) on 21 Aug | gin at 9.00<br>Just 2023 or<br>I Bank. |            |             |
| Initial Offer Price                                       |   | the Directors may determine, in accordance with the requirements of the Central Bank.  Please refer to the section of the Base Prospectus entitled "Administration of the Company – Minimum Subscription Amounts and Initial Offer Prices." |             |            |             |            |             |             |  |            |             |

| GRANDFATHERED SHARE CLASSES                                  |  |             |  |  |  |  |  |  |
|--|--|-------------|--|--|--|--|--|--|
|  | Class A (G)  | Class L (G) |  |  |  |  |  |  |
| Currency Denomination  | US\$   | US\$        |  |  |  |  |  |  |
| Accumulating Share Classes                                   | Yes  | Yes         |  |  |  |  |  |  |
| Distributing Share Classes<br>(other than Plus (e) and Plus) | Yes  | Yes         |  |  |  |  |  |  |
| Frequency of Dividend Declarations                           | Daily.   |             |  |  |  |  |  |  |
| Currency Denomination  | US\$   | US\$        |  |  |  |  |  |  |
| FEES & EXPENSES  |  |             |  |  |  |  |  |  |
| Initial Sales Charge   | None   | None        |  |  |  |  |  |  |
| Contingent Deferred Sales Charges <sup>1</sup>               | None   | 1.00%       |  |  |  |  |  |  |
| Annual Management Fee  | 1.25%  | 1.75%       |  |  |  |  |  |  |
| Annual Shareholder Services Fee                              | None   | None        |  |  |  |  |  |  |
| Annual Administration and Depositary Fee                     | 0.15%  | 0.15%       |  |  |  |  |  |  |
| OTHER INFORMATION  |  |             |  |  |  |  |  |  |
| Share Class Eligibility & Restrictions                       | Please refer to Schedule V of the Base Prospectus. |             |  |  |  |  |  |  |

Sustainable investment means an investment in an economic activity that contributes to an environmental or social objective, provided that the investment does not significantly harm any environmental or social objective and that the investee companies follow good governance practices.

The **EU Taxonomy** is a classification system laid down in Regulation (EU) 2020/852, establishing a list of environmentally sustainable economic activities. That Regulation does not lay down a list of socially sustainable economic activities. Sustainable investments with an environmental objective might be aligned with the Taxonomy or not.

Product name: FTGF Western Asset Global High Yield Fund

Legal entity identifier: 5493004GEBFENJC57G38

#### Environmental and/or social characteristics

| Does this financial product have a sustant relevant, the percentage figure represents the minim  | ainable investment objective? [tick and fill in as um commitment to sustainable investments]  |
|--|---|
| Yes  | ● ○ 🗶 No  |
| It will make a minimum of sustainable investments with an environmental objective:%  in economic activities that qualify as environmentally sustainable under the EU Taxonomy  in economic activities that do not qualify as environmentally sustainable under the EU Taxonomy | It promotes Environmental/Social (E/S) characteristics and while it does not have as its objective a sustainable investment, it will have a minimum proportion of 1% of sustainable investments  with an environmental objective in economic activities that qualify as environmentally sustainable under the EU Taxonomy  with an environmental objective in economic activities that do not qualify as environmentally sustainable under the EU Taxonomy  with a social objective |
| It will make a minimum of sustainable investments with a social objective:%  | It promotes E/S characteristics, but will not make any sustainable investments  |



## What environmental and/or social characteristics are promoted by this financial product?

The Fund promotes the following environmental and/or social characteristics:

- alignment with one or more UN Sustainable Development Goals ("SDGs") compared to the Fund's benchmark through investment in green, social, sustainable and sustainability-linked bonds and through best-in-class investment;
- alignment with the following PAI indicators:
  - GHG Intensity (PAI #3 and PAI #15);
  - Social and Employee Matters (PAI #10); and
  - o Controversial Weapons (PAI #14).

No reference benchmark has been designated for the purpose of attaining the environmental or social characteristics promoted by the Fund.

What sustainability indicators are used to measure the attainment of each of the environmental or social characteristics promoted by this financial product? Sustainability indicators measure how the environmental or social characteristics promoted by the financial product are attained.

Principal adverse impacts are the most significant negative impacts of investment decisions on sustainability factors relating to environmental, social and employee matters, respect for human rights, anticorruption and antibribery matters.

The sustainability indicators used to measure the attainment of each of the environmental or social characteristics promoted by the Fund are:

- the following PAI indicators:
  - PAI #3 and PAI #15, as applicable, to measure the GHG intensity of corporate and sovereign issuers against the Fund's benchmark;
  - PAI #10 to measure alignment of issuers with UN Global Compact ("UNGC") principles and OECD Guidelines for Multinational Enterprises;
  - PAI #14 to assess exposure to issuers involved in the manufacture or sale of controversial weapons; and
- the allocation to green, social, sustainable and sustainability-linked bonds.

#### What are the objectives of the sustainable investments that the financial product partially intends to make and how does the sustainable investment contribute to such objectives?

The Fund's sustainable investments are in green, social, sustainable and sustainability-linked bonds which are achieved through a minimum allocation to issuers aligned with the SDGs compared to the Fund's benchmark and issuers that meet best-in-class thresholds. The proceeds of such bonds shall be used for projects, or have sustainability-linked KPIs, including, but not limited to:

- Green Projects: renewable energy, energy efficiency, pollution prevention and control, environmentally sustainable management of living natural resources and land use, biodiversity, clean transportation, sustainable water and wastewater management, climate change adaptation, circular economy and green buildings; and
- Social Projects: affordable housing, affordable infrastructure (clean drinking water, sanitation), employment programmes and socio-economic advancement such as, but not restricted to, education, diversity, equality and inclusion to name a few.

#### How do the sustainable investments that the financial product partially intends to make, not cause significant harm to any environmental or social sustainable investment objective?

The Investment Manager uses proprietary research and PAIs to ensure that sustainable investment do not cause significant harm to any environmental or social sustainable investment objective.

The Investment Manager's PAI tool uses data from multiple sources (external 3rd party vendors such as, but not limited to, MSCI ESG, ISS, World Bank, BloombergNEF, S&P Trucost, Transition Pathway Initiative, NGOs, and academic institutions) which, together with its proprietary research, helps to identify issuers that demonstrate weak sustainability attributes / adverse impacts as measured by the reference to PAI indicators. This enables the Investment Manager to invest in issuers which align with the PAI indicators while avoiding issuers which do not align. As part of the Fund's investment in green, social, sustainable and sustainability-linked bonds, the Investment Manager applies this approach to determine whether a bond meets sustainability criteria.

Additionally, sovereign issuers are subjected to tests based on their political liberties and/or corruption.

When deploying funds to sustainable investments, especially the minimum 1% of portfolio of the Fund committed towards environmental objectives, the Investment Manager applies additional qualitative assessment (based on internal research or on external third-party opinion) of the issuer and of the projects "do no significant harm" eligibility.

Further, a number of exclusions are applied to the Fund to preclude issuers that cause significant harm, as detailed further in this annex.

How have the indicators for adverse impacts on sustainability factors been taken into account?

The Investment Manager has developed a proprietary PAI tool which can take into account all mandatory PAIs and which helps measure the Fund's portfolio alignment with respect to PAI indicators that are deemed to be material to the Fund. The PAI tool identifies issuers that lag

their peers with respect to their PAIs and allows the Investment Manager to assess the Fund's exposure to PAIs compared to its benchmark.

PAIs serve as a useful barometer to gauge which issuers to seek to invest in: PAI #3 for corporates and PAI #15 for sovereign GHG intensity, respectively; exclusions based on PAI #10 on issuers that fail as per UNGC and OECD Principles; and PAI #14 on issuers that fail on controversial weapons across the whole Fund compared to those in the investable universe; and investee countries that are deemed inappropriate based on the Investment Manager's own assessment and third party data. Therefore, the PAI tool is a useful input to evaluate appropriate portfolio actions, such as but not limited to, engagement, divestment, inclusions, and exclusions.

While the Fund has not committed to having a PAI average better than its benchmark, the difference between those two metrics helps to inform how successful the Fund is in managing adverse impacts.

How are the sustainable investments aligned with the OECD Guidelines for Multinational Enterprises and the UN Guiding Principles on Business and Human Rights? Details:

The Fund adheres to explicit guidelines on issuers that fail as per UNGC Principles and OECD Guidelines by excluding issuers that fail these guidelines. Fails are based on internal research which identifies gaps. In addition, the Investment Manager's engagement is built on the principles of UNGC and OECD Guidelines. Issuers that are deemed to fail as per UNGC are added to an ESG Red List which is then used to exclude issuers from investment by the Fund. The Investment Manager seeks to engage with issuers where it has concerns, which may or may not yet have explicitly failed as per the underlying guidelines. These issuers may be put onto an ESG Red List or ESG Watch List which is evaluated regularly to assess progress made by issuers in meeting criteria that helps move them away from failing as per UNGC principles.

Issuers that are in the ESG Red List or ESG Watch List are considered internally by the Investment Manager's ESG Cross Mandate Task Force in order to determine progress made by the issuer to mitigate the risk and to ensure that issuer inclusion / exclusion is based not on backward looking data alone, but rather that trends and progress (or lack thereof) is identified as soon as possible.

The EU Taxonomy sets out a "do not significant harm" principle by which Taxonomy-aligned investments should not significantly harm EU Taxonomy objectives and is accompanied by specific EU criteria.

The "do no significant harm" principle applies only to those investments underlying the financial product that take into account the EU criteria for environmentally sustainable economic activities. The investments underlying the remaining portion of this financial product do not take into account the EU criteria for environmentally sustainable economic activities.

Any other sustainable investments must also not significantly harm any environmental or social objectives.



## Does this financial product consider principal adverse impacts on sustainability factors?

Yes, the manner in which PAIs are considered and taken into account is set out in further detail above.



#### What investment strategy does this financial product follow?

The broad investment philosophy of the Investment Manager is long-term fundamental value investing with diversified strategies to manage overall portfolio risk, employing multiple independent strategies so that no single allocation or strategy dominates risk or returns. Investment Manager's investment decision-making process and organisation are specifically designed to align with and to support this philosophy. Sector and security selection opportunities are informed by disciplined bottom-up credit analysis and research from

The investment strategy guides investment decisions based on factors such as investment objectives and risk tolerance. regional and sector teams around the world. The focus is to build transparent and liquid portfolios, which invest primarily in larger, well traded, transferable fixed-income securities, with derivatives used where appropriate for hedging and efficient portfolio management purposes.

#### **ESG** Research

ESG considerations are fully integrated into the Investment Manager's research, investment process and risk management. The Investment Manager's research analysts are responsible for providing fundamental analysis at the industry and issuer levels and opining on industry and issuer risk/reward characteristics. The Investment Manager's research analysts have designed proprietary frameworks that identify material E, S and G risks across sovereigns, various credit sectors and securitised fixed-income asset classes. The Investment Manager's proprietary research on issuers' ESG risks is used in the context of ensuring that, in addition to overall issuer assessment, securities held in the Fund that are classified as "sustainable investments" according to SFDR regulations do no significant harm to any other environmental or social sustainable objectives. In addition, the Investment Manager utilises ESG data and issuer industry-exposure screens as part of its proprietary research to identify issuers that fail certain industry guidelines. These include the OECD Guidelines for Multinational Enterprises and the UN Guiding Principles on Business and Human Rights, which are described in further detail in this annex. Furthermore, the assessment of ESG risks as part of the Investment Manager's fundamental research enables the Investment Manager to assess the key issues likely to affect the creditworthiness of issuers and to engage with issuers on ESG risks, as further described below.

The Investment Manager's research analysts document the E, S and G factors deemed relevant and financially material for each issuer. Analysts opine on the ESG factors' potential impact on the sustainability of the issuer's business model and on the risk premium associated with the issuer's securities that is appropriate for its ESG profile. The Investment Manager seeks to identify issuers with improving ESG profiles and avoid issuers with deteriorating ESG profiles and to assess the extent to which these profiles are appropriately reflected in security valuations. The Investment Manager believes that its research analysts are best equipped to analyse ESG factors in conjunction with traditional credit metrics given their deep expertise of the sectors and industries they cover.

#### **Portfolio Construction**

The primary responsibility of Investment Manager's portfolio managers is to synthesise the fundamental and relative value opinions of the research analysts with the input of the traders on liquidity and market technicals in order to construct a portfolio that reflects the Investment Manager's investment views within the context of each portfolio's guidelines and risk tolerance. Building on the rigorous ESG research conducted by the research analysts as outlined above, the Investment Manager constructs investment portfolios to capitalise on investment opportunities identified by the research analysts while adhering to investors' risk tolerance including the mitigation of ESG risks. The portfolio undergoes rigorous top-down analysis that draws on various metrics, including ESG considerations such that ESG factors are evaluated when setting the Invesment Manager's sector and issuer positioning across the portfolio. The Invesment Manager considers that issuers with superior ESG practices have a lower cost of debt, favourable future bond spreads and tend to experience lower drawdowns during periods of market stress, while the converse is considered true for issuers deemed to be lower in ESG quality. Further, the Investment Manager considers that poor quality ESG issuers are more likely to be adversely affected by developments such as legal sanctions, the introduction of new regulations, or shifts in consumer sentiment.

The Invesment Manager has developed a proprietary SDG framework that seeks to identify issuers that contribute to the advancement of the SDGs either through their issuance of bonds with sustainability-aligned use of proceeds or through their best-in-class sustainability practices. The Investment Manager uses various metrics to identify issuers that align with SDGs. Some of these metrics include, but are not limited to, the percentage of renewable energy production, water efficiency and recycling targets, the percentage of women on the board and the percentage of minorities in management roles. These metrics are compared with peers to understand if the issuer aligns with the relevant SDG. SDG themes covered include: Renewable Energy (SDG 7), Water Management (SDG 6), Resource Conservation (SDG 12, 13), Diversity and Inclusion (SDG 5, 8, 10) and Health and Well Being (SDG 3). When identifying "best in class" issuers, the Investment Manager seeks to exclude issuers that suffer from very severe controversies so that issuers that qualify as "best in class" as per one metric but fail on another are not inadvertently selected.

#### Risk Manaaement

The Investment Manager incorporates an assessment of material ESG risks such as climate change – physical risks and transition risks from a move to a low carbon economy; human rights and supply chain management, product safety and security, diversity and development of talent, transparency, board structure and governance, to better assess the risks that are likely to affect creditworthiness and valuation. Therefore, every proprietary framework used for valuation identifies and assesses material E, S and G risks.

Post-investment, the research analysts monitor, evaluate and engage with companies relating to material ESG issues. Additionally, Invesment Manager has developed a proprietary methodology to conduct stress tests on the impact of climate change on investment portfolios to further support the investment process.

#### **Engagement**

Engagement with issuers' management allows the research analysts to obtain additional perspectives on ESG concerns that are inadequately addressed by existing policies and disclosures. The information gleaned through engagement provides important inputs into the Investment Manager's research. Although bondholders possess very different legal rights than shareholders, the Invesment Manager believes it can impact ESG practices given its role in determining issuers' cost of debt capital. As long-term, value-oriented investors, issuers that lag their peers in ESG practicies, in particular due to historical ESG deficiencies, may still be held in portfolios as long as the Investment Manager believes that the issuers' ESG profiles will improve. However, the Invesment Manager may avoid or hold less exposure to such issuers or require their securities to offer more compensation in the form of higher yields or wider yield spreads to government bonds. By reinforcing the linkage between ESG practices and the cost of capital in its meetings with issuer management, the Invesment Manager pushes issuers to improve their behaviour around material issues. The Invesment Manager's engagement process is aligned with the principles of the United Nations Global Compact. The Investment Manager principally seeks to engage with issuers on themes including:

- Climate Risk and Environmental Management
- Diversity and Development of Talent
- Human Rights and Supply Chain Management
- Transparency in Reporting
- Governance and Corporate Management
- What are the binding elements of the investment strategy used to select the investments to attain each of the environmental or social characteristics promoted by this financial product?

The binding elements of the investment strategy are:

- the Fund's portfolio will have a weighted average carbon intensity 20% lower than that of the benchmark (using Scope 1 and Scope 2 emissions), aligning with PAI indicators #3 and #15;
- the Fund's aggregate exposure to issuers aligned with one or more SDGs will exceed that of the benchmark;
- 3. the Fund will not invest in:
  - a. issuers that do not follow good governance practices, as determined by the Investment Manager having regard to the governance factors contained in the Prospectus section entitled "Sustainability Risk";
  - issuers deriving over 5% of revenue from tobacco production and/or distribution and the production of nuclear weapons;
  - issuers deriving over 10% of revenue from civilian firearms (manufacture or supply), conventional weapons or thermal coal mining (production or distribution);
  - d. issuers that manufacture controversial weapons (anti-personnel landmines, biochemical weapons, blinding laser weapons, depleted uranium, incendiary weapons, and non-detectable fragments), own a controversial weapons company, or are owned by a controversial weapons company, aligning with PAI indicator #14; and

- e. issuers that 'Fail' UNGC and OECD principles based on internal research which seeks to identify gaps in issuers meeting their goals, aligning with PAI indicator #10.
- What is the committed minimum rate to reduce the scope of the investments considered prior to the application of that investment strategy?

There is no committed minimum rate to reduce the scope of the investments considered prior to the application of the investment strategy.

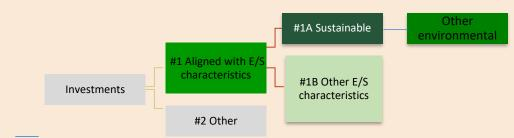
What is the policy to assess good governance practices of the investee companies? The Investment Manager's research analysts assess board and senior management's experience, qualification, and diversity to determine leadership quality. Analysts evaluate board independence to gauge the effectiveness of board oversight, issuer ownership structure, capital management, and bond covenants to protect against potentially conflicting interests of shareholders and deal sponsors to form a holistic assessment on the effectiveness of board oversight.

In addition, the Investment Manager's PAI tool helps to demonstrate strong sustainability attributes as measured by PAIs which has been detailed previously. Issuers that are deemed to have failed PAI indicator #10 and PAI indicator #14, as described above, will not be included in the portfolio.

#### What is the asset allocation planned for this financial product?

The Investment Manager employs a binding proprietary ESG methodology which is applied to at least 80% of the Fund's portfolio. The remaining portion (<20%) of the portfolio is not aligned with the promoted characteristics and consists of liquid assets (ancillary liquid assets, bank deposits, money market instruments and money market funds).

Out of the Fund's portfolio segment which is aligned with the promoted environmental and/or social characteristics, the Fund undertakes a further commitment to invest a minimum of 1% of its portfolio to



**#1** Aligned with E/S characteristics includes the investments of the financial product used to attain the environmental or social characteristics promoted by the financial product.

**#20ther** includes the remaining investments of the financial product which are neither aligned with the environmental or social characteristics, nor are qualified as sustainable investments.

The category **#1 Aligned with E/S characteristics** covers:

- The sub-category **#1A Sustainable** covers sustainable investments with environmental or social objectives.
- The sub-category **#1B Other E/S characteristics** covers investments aligned with the environmental or social characteristics that do not qualify as sustainable investments.

sustainable investments, with the portion of investments aligned with environmental and/or social characteristics.

promoted by the financial product?

The Fund may invest in certain types of derivatives for investment purposes or efficient portfolio

management purposes, but these do not attain the environmental or social characteristics of the Fund.

How does the use of derivatives attain the environmental or social characteristics

Good governance practices include sound management structures, employee relations, remuneration of staff and tax compliance.



## Asset allocation describes the share of investments in specific assets.

Taxonomy-aligned activities are expressed as a share of:

- turnover
   reflecting the
   share of revenue
   from green
   activities of
   investee
   companies
- capital
  expenditure
  (CapEx) showing
  the green
  investments made
  by investee
  companies, e.g. for
  a transition to a
  green economy.
- operational expenditure (OpEx) reflecting green operational activities of investee companies.

To comply with the EU Taxonomy, the criteria for fossil gas include limitations on emissions and switching to renewable power or low-carbon fuels by the end of 2035. For nuclear energy, the criteria include comprehensive safety and waste management rules. **Enabling activities** directly enable other activities to make a substantial contribution to an environmental objective. **Transitional** activities are activities for which low-carbon alternatives are not yet available and

are
sustainable
investments with an
environmental
objective that do not
take into account
the criteria for
environmentally
sustainable economic
activities under the
EU Taxonomy.

among others have

greenhouse gas emission levels corresponding to

the best performance.

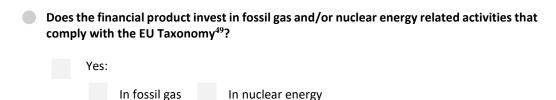


To what minimum extent are sustainable investments with an environmental objective aligned with the EU Taxonomy?


0%

X

No



The two graphs below show in green the minimum percentage of investments that are aligned with the EU Taxonomy. As there is no appropriate methodology to determine the Taxonomy-alignment of sovereign bonds\*, the first graph shows the Taxonomy alignment in relation to all the investments of the financial product including sovereign bonds, while the second graph shows the Taxonomy alignment only in relation to the investments of the financial product other than sovereign bonds.



What is the minimum share of investments in transitional and enabling activities?  $^{0\%}$ 



What is the minimum share of sustainable investments with an environmental objective that are not aligned with the EU Taxonomy?

1%



What is the minimum share of socially sustainable investments?

<sup>&</sup>lt;sup>49</sup> Fossil gas and/or nuclear related activities will only comply with the EU Taxonomy where they contribute to limiting climate change ("climate change mitigation") and do not significantly harm any EU Taxonomy objective - see explanatory note in the left hand margin. The full criteria for fossil gas and nuclear energy economic activities that comply with the EU Taxonomy are laid down in Commission Delegated Regulation (EU) 2022/1214.



What investments are included under "#2 Other", what is their purpose and are there any minimum environmental or social safeguards?

'#2 Other' includes cash and derivatives for which there are no minimum environmental or social safeguards.



Is a specific index designated as a reference benchmark to determine whether this financial product is aligned with the environmental and/or social characteristics that it promotes?

No

Reference benchmarks are indexes to measure whether the financial product attains the environmental or social characteristics that they promote.

How is the reference benchmark continuously aligned with each of the environmental or social characteristics promoted by the financial product?

N/A

How is the alignment of the investment strategy with the methodology of the index ensured on a continuous basis?

N/A

How does the designated index differ from a relevant broad market index?

N/A

Where can the methodology used for the calculation of the designated index be found?

N/A



Where can I find more product specific information online?

More product-specific information can be found on the website:

http://www.franklintempleton.ie/90547

#### Fund Supplement for the Legg Mason Western Asset Global Inflation Management Fund

This Supplement is dated 21 February 2023.

This Supplement contains information specific to the Legg Mason Western Asset Global Inflation Management Fund (the "Fund"), a sub-fund of Franklin Templeton Global Funds plc. The Company is an umbrella fund with segregated liability between sub-funds. This Supplement forms part of and should be read in conjunction with the latest Base Prospectus.

This Fund is closed to new subscriptions (including conversions into the Fund) and is in the process of being terminated.

**INVESTMENT OBJECTIVE AND POLICIES:** The Fund's primary investment objective is to generate total return. The generation of current income is a secondary objective.

The Fund will seek to achieve its investment objective by investing at least 80% of its Net Asset Value in inflation-protected securities or other securities that the Investment Manager and Sub-Investment Manager (collectively, "Western Asset") believe will provide protection against inflation that are issued by national governments of countries that are members of the OECD, their agencies, instrumentalities and political sub-divisions, supranational organisations and corporate issuers such as freely transferable promissory notes, debentures and bonds and are listed or traded on Regulated Markets listed in Schedule III of the Base Prospectus.

The Fund may also invest up to 20% of its Net Asset Value in any other types of debt securities listed or traded on Regulated Markets listed in Schedule III of the Base Prospectus that may or may not be indexed to inflation including debt securities issued or guaranteed by the national governments, their agencies, instrumentalities, and political sub-divisions (including STRIPS securities); corporate debt securities such as freely transferable promissory notes, debentures, bonds (including zero coupon bonds, step-up securities, and payment-in-kind securities), commercial paper, certificates of deposit, and bankers' acceptances issued by industrial, utility, finance, commercial banking or bank holding company organisations; mortgage-backed and asset-backed securities structured as debt instruments; Reverse Repurchase Agreements with debt securities as the underlying instruments (for efficient portfolio management purposes only and subject to the requirements of the Central Bank); structured notes that are transferable securities whose underlying exposure may be to fixed income securities; securitised participations in loans that are freely transferable securities; Money Market Instruments; units or shares of other open-ended collective investment schemes within the meaning of Regulation 68(1)(e) of the UCITS Regulations; and (subject to a limit of 10% of the Fund's Net Asset Value) preferred shares and other equity and equity related securities. A maximum of 10% of the Fund's Net Asset Value may be invested in units or shares of other collective investment schemes within the meaning of Regulation 68(1)(e) of the UCITS Regulations. Furthermore, a maximum of 5% of the Fund's Net Asset Value may be invested in warrants. The Fund will not invest in securities rated below Investment Grade. A maximum of 5% of the Fund's Net Asset Value may be invested in securities which are listed or traded on a Regulated Market in any Emerging Market Country, Emerging European Country or Emerging Asia/Pacific Country.

The Fund may invest in non-US Dollar denominated securities, currencies and derivatives, provided that no more than 10% of the Fund's Net Asset Value may be exposed to currencies other than the US Dollar.

It is expected that the Fund will maintain an average credit quality between A and AAA (S&P) / A2 and Aaa (Moody's). If a security is downgraded after its purchase by the Fund, Western Asset may continue to hold such security on behalf of the Fund if Western Asset determines that it is in the best interests of the Fund and continues to be consistent with the Fund's investment objective. See Schedule IV of the Base Prospectus for more information on the ratings of the various NRSROs. The Fund's average portfolio duration is expected to be between one and fifteen years. However, the Fund may invest in

individual securities of any duration. The Fund may invest in certain types of derivatives, as described in the "Investment Techniques and Instruments and Financial Derivative Instruments" section of the Base Prospectus, including options, futures and options on futures, swaps (including total return swaps) and forward currency exchange contracts. The Fund may be leveraged to up to 100% of its Net Asset Value (as calculated using the commitment approach) as a result of its use of derivative instruments. The Fund may have long positions (including derivatives) of up to 200% of its Net Asset Value, and the Fund may have short derivative positions of up to 100% of its Net Asset Value, as calculated using the commitment approach. Subject to these limits, the Fund is expected to be net long. The Fund may take long and short derivative positions on individual debt securities, indices (which meet the eligibility requirements of the Central Bank) comprised of the assets described in these policies, currencies and interest rates. However, the Fund will not take direct short positions on individual securities.

The Fund's maximum exposure to total return swaps and SFTs, based on the notional value of such instruments, is 100% of its Net Asset Value. It is expected that the Fund will have exposure to these instruments in the range of 0% to 20% of its Net Asset Value.

Investors' attention is drawn to the section entitled "Further Information on the Securities in Which the Funds May Invest" in the Base Prospectus.

**BENCHMARK:** The Fund's benchmark index is the Bloomberg Global Inflation-Linked 1-10 Years Index (USD Hedged) (the "Benchmark"). The Fund is actively managed, and the Investment Manager is not constrained by the Benchmark. The Investment Manager has discretion in selecting investments within the Fund's objective and investment policies. The Benchmark is used for performance comparison purposes and by the Investment Manager in measuring and managing investment risk. The Fund's investments will include components of the Benchmark, although the weightings of the Fund's holdings may differ materially from those of the Benchmark and will normally include instruments not included in the Benchmark. The Investment Manager may overweight such investments in the Benchmark and include other non-Benchmark instruments which it considers to offer more attractive risk/reward characteristics and may underweight or not invest at all in other Benchmark investments which the Investment Manager considers less attractive. The Fund's exposure to currencies will not differ more than 25% from the Benchmark's exposure to currencies.

FUND CATEGORY: Fixed Income Fund.

**PROFILE OF A TYPICAL INVESTOR:** The Fund could be a suitable investment for investors who are looking to invest in a fund that is seeking total return over the long term through income and capital appreciation and who are willing to accept fluctuations (sometimes significant) in the Net Asset Value per Share of the Fund during the short term. The typical investor for this Fund will have an investment horizon of three to five years.

#### **PRIMARY RISKS:** The Fund's primary risks are:

- Risks of Debt Securities
  - Interest Rate Risk
  - o Liquidity Risk
  - Credit Risk
  - Risk of Government Securities
  - Risks of Rated and Unrated Securities
- Derivatives Risks
- Concentration Risk
- Risks of Inflation-Protected Securities
- Currency Risks

**DERIVATIVE RISK MEASUREMENT METHODOLOGY:** Commitment approach.

**INVESTMENT MANAGER:** Western Asset Management Company Limited.

SUB-INVESTMENT MANAGER: Western Asset Management Company, LLC

#### BASE CURRENCY OF FUND: US Dollar.

#### KEY INFORMATION FOR BUYING, SELLING AND EXCHANGING SHARES:50

Dealing Deadline: 4.00 pm in New York (Eastern Time) in the United States on the relevant

Dealing Day.

**Valuation Point:** 4.00 pm in New York (Eastern Time) in the United States.

**Settlement:** Three Business Days after the relevant Dealing Day for Share subscriptions.

Three Business Days from receipt by the Administrator of correct redemption

documentation for Share redemptions.

**Business Day:** A day on which the New York Stock Exchange is open for normal business or

any such other day as the Directors may determine and notify in advance to

Shareholders.

**Share Class Types:** See Summary of Shares table below.

Fees & Expenses: See Summary of Shares table below.

<sup>&</sup>lt;sup>50</sup> See the Base Prospectus for more detailed information.

#### **SUMMARY OF SHARES:**

|   | Class  | Class   | Class<br>C  | Class      | Class      | Class      | Class<br>T | Class       | Premier                                    | S            | LM           |
|---|--|---|-------------|------------|------------|------------|------------|-------------|--|--------------|--------------|
| Accumulating Share  | A<br>Yes   | B<br>Yes  | Yes         | E<br>Yes   | Yes        | R<br>Yes   | Yes        | Yes         | Class                                      | Class<br>Yes | Class<br>Yes |
| Classes Distributing Share Classes (other than Plus (e) and Plus) | Yes  | Yes   | Yes         | Yes        | Yes        | Yes        | Yes        | Yes         | Yes  | Yes          | Yes          |
| Frequency of Dividend Declarations                                | Daily, m   | onthly, qu  | arterly, se | emi-annua  | lly and an | nually.    |            |             |  |              |              |
| Distributing Plus (e)<br>Share Classes                            | Yes  | No  | No          | Yes        | Yes        | Yes        | Yes        | Yes         | Yes  | Yes          | Yes          |
| Distributing Plus Share<br>Classes                                | Yes  | No  | No          | Yes        | Yes        | Yes        | Yes        | Yes         | Yes  | Yes          | Yes          |
| Frequency of Dividend Declarations                                | Monthly  | , quarterly   | , semi-an   | nually and | l annually |            |            |             |  |              |              |
| FEES & EXPENSES   |  |   |             |            |            |            |            |             |  |              |              |
| Initial Sales Charge  | 5.00%  | None  | None        | 2.50%      | None       | None       | None       | None        | None                                       | None         | None         |
| Contingent Deferred Sales Charges                                 | None   | 5.00%   | 1.00%       | None       | None       | None       | 3.00%      | None        | None                                       | None         | None         |
| Annual Management Fee   | 0.90%  | 1.15%   | 1.40%       | 1.50%      | 0.60%      | 0.55%      | 0.90%      | 0.45%       | 0.35%                                      | 0.25%        | None         |
| Annual Shareholder<br>Services Fee                                | 0.15%  | 0.15%   | 0.15%       | 0.15%      | None       | 0.15%      | 0.15%      | 0.15%       | None                                       | None         | None         |
| Annual Supplemental Distribution Fee                              | None   | None  | None        | None       | None       | None       | 1.00%      | None        | None                                       | None         | None         |
| Annual Administration and Depositary Fee                          | 0.15%  | 0.15%   | 0.15%       | 0.15%      | 0.15%      | 0.15%      | 0.15%      | 0.15%       | 0.15%                                      | 0.15%        | 0.15%        |
| OTHER INFORMATION   |  |   |             |            |            |            |            |             |  |              |              |
| Currency Denominations  | US Dollars (US\$); Euro (€); Pound Sterling (GBP); Singapore Dollars (SGD); Australian Dollars (AUD); Swiss Francs (CHF); Japanese Yen (JPY); Norwegian Kroner (NOK); Swedish Kronor (SEK); Hong Kong Dollars (HKD); Canadian Dollars (CAD); offshore Chinese renminbi (CNH); New Zealand Dollars (NZD); Korean Won (KRW); Polish Zloty (PLN); Hungarian Forint (HUF); Czech Koruna (CZK).  Share classes in the currencies other than the Base Currency are available in unhedged or hedged versions. Some share class letter types are not available in every currency variation – see Schedule IX of the Base Prospectus for details. |   |             |            |            |            |            |             |  |              |              |
| Minimum Subscription<br>Amounts                                   | Please refer to Schedule IX of the Base Prospectus.  |   |             |            |            |            |            |             |  |              |              |
| Share Class Eligibility & Restrictions                            | Please r   | Please refer to Schedule V of the Base Prospectus.  |             |            |            |            |            |             |  |              |              |
| Initial Offer Period  | 2 Decen  | nber 2022   | and shall   | end at 4.0 | 00 pm Ne   | w York (Ea | astern Tim | ne) on 2 Ji | egin at 9.00<br>une 2023 or<br>ntral Bank. |              |              |
| Initial Offer Price   |  | the Directors may determine, in accordance with the requirements of the Central Bank.  Please refer to the section of the Base Prospectus entitled "Administration of the Company – Minimum Subscription Amounts and Initial Offer Prices." |             |            |            |            |            |             |  |              |              |

| GRANDFATHERED SHARE CLASSES  |                   |             |  |  |  |  |  |  |
|--|-------------------|-------------|--|--|--|--|--|--|
|  | Class A (G)       | Class L (G) |  |  |  |  |  |  |
| Accumulating Share Classes   | Yes               | Yes         |  |  |  |  |  |  |
| Distributing Share Classes<br>(other than Plus (e) and Plus)                 | Yes               | Yes         |  |  |  |  |  |  |
| Frequency of Dividend Declarations   | Annual.           |             |  |  |  |  |  |  |
| Currency Denomination  | US\$              | US\$        |  |  |  |  |  |  |
| FEES & EXPENSES  |                   |             |  |  |  |  |  |  |
| Initial Sales Charge   | None              | None        |  |  |  |  |  |  |
| Contingent Deferred Sales<br>Charges   | None              | 1.00%       |  |  |  |  |  |  |
| Annual Management Fee  | 1.10%             | 1.60%       |  |  |  |  |  |  |
| Annual Shareholder Services<br>Fee   | None              | None        |  |  |  |  |  |  |
| Annual Administration and Depositary Fee                                     | 0.15%             | 0.15%       |  |  |  |  |  |  |
| OTHER INFORMATION  | OTHER INFORMATION |             |  |  |  |  |  |  |
| Share Class Eligibility & Please refer to Schedule V of the Base Prospectus. |                   |             |  |  |  |  |  |  |

## Fund Supplement for the FTGF Western Asset Global Multi Strategy Fund

This Supplement is dated 28 April 2023.

This Supplement contains information specific to the FTGF Western Asset Global Multi Strategy Fund (the "Fund"), a sub-fund of Franklin Templeton Global Funds plc. The Company is an umbrella fund with segregated liability between sub-funds. This Supplement forms part of and should be read in conjunction with the latest Base Prospectus.

Prospective investors should refer to the annex to this Supplement regarding the Fund's environmental and / or social characteristics.

**INVESTMENT OBJECTIVE AND POLICIES:** The Fund's investment objective is to maximise total return through income and capital appreciation.

The Fund invests primarily in debt securities denominated in US Dollars, Japanese Yen, Pound Sterling, Euro and a variety of other currencies and that are traded on or listed on any of the Regulated Markets located in Developed Countries and Emerging Market Countries as set out in Schedule III of the Base Prospectus. The Fund may invest in the following types of securities that are listed or traded on Regulated Markets: debt securities issued or guaranteed by national governments of Developed Countries and Emerging Market Countries, their agencies or instrumentalities and political sub-divisions (including inflation-protected securities); debt securities of supranational organisations such as freely transferable promissory notes, bonds and debentures; corporate debt securities of issuers located in or whose securities are listed or traded on Regulated Markets in Developed Countries and Emerging Market Countries, including freely transferable promissory notes, debentures, bonds (including zero coupon bonds), Emerging Market debt securities (including Eurobonds, domestic and international bonds issued under the laws of a developing country), convertible and non-convertible notes, contingent convertible bonds (a maximum of 10% of the Fund's Net Asset Value may be invested in contingent convertible bonds), credit-linked notes, commercial paper, certificates of deposits, and bankers acceptances issued by industrial, utility, finance, commercial banking or bank holding company organisations; mortgage-backed and asset-backed securities; preferred shares and other open ended collective investment schemes within the meaning of Regulation 68(1)(e) of the UCITS Regulations. The credit-linked notes in which the Fund invests may contain embedded derivatives and/or leverage, and the Fund may be leveraged as a result, subject to the overall leverage limits set forth below. A maximum of 10% of the Fund's Net Asset Value may be invested in units or shares of other collective investment schemes within the meaning of Regulation 68(1)(e) of the UCITS Regulations.

The Fund may invest in certain types of derivatives, as described under the "Investment Techniques and Instruments and Financial Derivative Instruments" section of the Base Prospectus, including options, futures and options on futures, swaps (including total return swaps) and options on swaps, and forward currency exchange contracts. The Fund may be leveraged up to 100% of its Net Asset Value as a result of its use of derivatives. The Fund may have long positions (including derivatives) of up to 200% of its Net Asset Value, and the Fund may have short derivative positions of up to 100% of its Net Asset Value, as calculated using the commitment approach. Subject to these limits, the Fund is expected to be net long. The Fund may take long and short derivative positions on individual debt securities, indices (which meet the eligibility requirements of the Central Bank) comprised of the assets described in these policies, currencies and interest rates. However, the Fund will not take direct short positions on individual securities.

The Fund's portfolio will maintain an average MSCI environmental, social and governance ("ESG") rating of BBB or better.

The Fund may have exposure to Reverse Repurchase Agreements for efficient portfolio management purposes and subject to the requirements of the Central Bank. The Fund's maximum exposure to total return swaps and SFTs, based on the notional value of such instruments, is 100% of its Net Asset Value. It is expected that the Fund will have exposure to these instruments in the range of 0% to 20% of its Net Asset Value.

The Fund will not invest in equity securities, including warrants, except (1) for preferred shares, provided that not more than 10% of the Fund's Net Asset Value may be invested in preferred shares and (2) equity securities acquired via conversions of convertible debt securities or via corporate actions of issuers (such as issuing equities to replace previously issued debt securities).

The Fund may purchase unsecuritised participations in or assignments of floating rate mortgages or other commercial loans that are liquid and will provide for interest rate adjustments at least every 397 days and which may be secured by real estate or other assets. These participations may be interests in, or assignments of, the loan and may be acquired from banks or brokers that have made the loan or members of the lending syndicate. Such participations, combined with any other investments that are subject to Clause 2.1 in Schedule II.A. of the Base Prospectus, will not exceed 10% of the Net Asset Value of the Fund in the aggregate.

More than 40% (and up to 100%) of the Fund's Net Asset Value will be held in debt securities rated Investment Grade at the time of purchase or, if not rated, deemed by the Investment Manager and Sub-Investment Managers (collectively, "Western Asset") to be of comparable quality. The Fund will also invest in high yielding debt securities, which shall include debt securities rated BB or lower by S&P or the equivalent by another NRSRO and as low as D by S&P or the equivalent by another NRSRO, or in non-rated securities deemed by Western Asset to be of comparable quality. Securities rated D by S&P or the equivalent by another NRSRO indicate that the obligations are highly speculative and may be in default or in danger of default as to principal and interest. See Schedule IV of the Base Prospectus for more information on the ratings of the various NRSROs.

**ENVIRONMENTAL**, **SOCIAL AND GOVERNANCE FACTORS**: The securities comprising the investment universe of the Fund are evaluated using a proprietary system and MSCI's ESG framework in order to determine the ESG rating of the overall investment universe and individual issuer and its securities and thereafter the Investment Manager selects investments for the Fund having regard to the investment policy of the Fund and the ESG ratings of the issuers of the relevant securities.

While MSCI data is the primary source of ESG ratings, where MSCI ESG ratings data is unavailable, the portfolio manager may rely on a relevant Western Asset ESG rating for the issuer.

As part of the assessment, the Fund uses third party ESG data, from but not limited to, MSCI and the World Bank, to measure, amongst other elements, carbon intensity for corporate and for sovereign issuers, respectively. UNSDG alignment is measured using Western Asset's proprietary framework based on the data obtained from third party data providers.

The Fund seeks to invest in securities of issuers that, in the aggregate, achieve a weighted average portfolio carbon intensity<sup>51</sup> which is at least 20% lower than the 50% Bloomberg Global Aggregate Index, 25% JP Morgan Global Emerging Markets Diversified Index and 25% Bloomberg US High Yield Index (the "Benchmark"). Weighted average carbon emissions intensity refers to the Greenhouse Gas ("GHG") Protocol Scope 1<sup>52</sup> and Scope 2<sup>53</sup> carbon emitted by an issuer.

As set out in the investment policy, the Fund's portfolio will maintain an average MSCI ESG rating of BBB or better which, according to MSCI's methodology, is an average or better rating compared to industry peers, indicating a credible alignment to ESG characteristics.

Additionally, the Fund will seek to invest at least 20% of its Net Asset Value in securities of issuers whose activities contribute to at least 1 of 8 selected United Nations Sustainable Development Goals ("UNSDGs") The basis for determining alignment with UNSDGs will be based on the definition as described in points 1-3 below. The Investment Manager defines alignment through three lenses:

1) Thematic (green, social, sustainability and sustainability-linked) bonds, where use of proceeds directly finance projects that advance the UNSDGs;

<sup>53</sup> Scope 2 emissions are indirect GHG emissions associated with the purchase of electricity, steam, heat, or cooling.

<sup>&</sup>lt;sup>51</sup> Weighted Average Carbon Intensity: a portfolio's exposure to carbon-intensive companies, calculated as metric tons CO2 /USD 1 million revenues for corporates and calculated as metric tons of CO2 / per PPP\$ million GDP for sovereigns.

<sup>&</sup>lt;sup>52</sup> Scope 1 emissions are direct GHG emissions that occur from sources that are controlled or owned by an organization (e.g., emissions associated with fuel combustion in boilers, furnaces, vehicles).

- 2) Companies that contribute to a positive transformation in their industry through their best-inclass sustainable business practices. This typically includes, but is not limited to, companies that feature in the upper quartile vs their peer-group or other suitable best in class bucket, for their relevant sector or relevant sustainability theme. Various metrics may be used for the assessment. These metrics may include, but are not limited to, % energy reduction, % renewable energy use, % raw materials consumed, % recycled, waste management, water efficiency metrics, % women and minorities in board and management; and
- 3) Companies that operate in industries that provide products and services that advance the UNSDGs (i.e. companies which operate in industries which naturally align with the UNSDGs such as, but not limited to, biotech, pharmaceuticals, medical equipment and devices, renewable energy, carbon capture & emissions reduction, water purification and recycling, gender and income inequality) and that are not subject to the exclusions listed below.

The Fund will exclude investments in securities of the following issuers:

- Issuers that do not follow good governance practices, as determined by the Investment Manager having regard to the governance factors contained in the Prospectus section entitled "Sustainability Risk".
- Issuers deriving over 5% of revenue from tobacco production and/or distribution:
- Issuers deriving over 10% of revenue from:
  - civilian firearms (manufacturing/ supply)
  - any involvement in conventional weapons
  - thermal coal mining (production/distribution)
- Issuers deriving over 5% of revenue from the production of nuclear weapons.
- Issuers that manufacture controversial weapons <sup>54</sup> (i.e. anti-personnel landmines, biochemical weapons, blinding laser weapons, depleted uranium, incendiary weapons, and non-detectable fragments), own a controversial weapons company, or are owned by a controversial weapons company.
- Issuers assessed as "fail" under the UN Global Compact.

The Investment Manager will engage with issuers on environmental, social and governance practices through conversations with management. The Investment Manager's engagement process seeks to align with the United Nations Global Compact principles<sup>55</sup>, widely accepted corporate sustainability guidelines that meet fundamental responsibilities in the areas of anti-corruption, human rights, labour and the environment. The Ten Principles of the United Nations Global Compact are derived from the Universal Declaration of Human Rights, the International Labor Organization's Declaration on Fundamental Principles and Rights at Work, the Rio Declaration on Environment and Development, and the United Nations Convention Against Corruption.

**TAXONOMY REGULATION:** The Fund promotes environmental characteristics and is classified as an Article 8 pursuant to the Sustainable Finance Disclosure Regulation ((EU) 2019/2088).

The investments underlying the Fund do not take into account the EU criteria for environmentally sustainable economic activities, including enabling or transitional activities, within the meaning of the Taxonomy Regulation at this time and, therefore, there may be zero investments whose economic activities qualify as environmentally sustainable economic activities under the Taxonomy Regulation. However, in line with its ESG methodology, the Fund may hold investments that seek to contribute to climate change mitigation and climate change adaptation.

Investors should note that the "do no significant harm" principle under Taxonomy Regulation applies only to those investments underlying the Fund that take into account the EU criteria for environmentally

<sup>&</sup>lt;sup>54</sup> (a) Weapons according to (i) The Convention of the Prohibition of the Use, Stockpiling, Production and Transfer of Anti-Personnel Mines and on their Destruction and (ii) The Convention on the Prohibition of Cluster Munitions and (b) weapons classed as either B- or C- weapons pursuant to the United Nations Biological Weapons Convention and the United Nations Chemical Weapons Convention respectively.

<sup>&</sup>lt;sup>55</sup> The UN Global Compact is a corporate sustainability initiative and requires participating companies to produce an annual Communication on Progress ("COP") that details their work to embed the Ten Principles into their strategies and operations, as well as efforts to support the societal priorities of labour, environment, human rights and anti-corruption. The COP is a visible expression of commitment to sustainability and stakeholders can view it on a company's profile page.

sustainable economic activities. The investments underlying the remaining portion of the Fund do not take into account the EU criteria for environmentally sustainable economic activities under the Taxonomy Regulation.

Investors' attention is drawn to the section entitled "Further Information on the Securities in Which the Funds May Invest" in the Base Prospectus.

**BENCHMARK:** The Fund's benchmark index is the ICE BofA US Dollar 3-Month Deposit Offered Rate Constant Maturity Index (the "Benchmark"). The Fund is actively managed, and the Investment Manager is not constrained by the Benchmark. The Investment Manager has discretion in selecting investments within the Fund's objective and investment policies. The Benchmark is used for performance comparison purposes only.

The Benchmark is also used by the Investment Manager to compare the weighted average of carbon emissions intensity of securities held within the Fund's portfolio and to compare alignment with UNSDGs. Fund guidelines are coded in the Investment Manager's proprietary compliance system, which enables the Investment and Compliance Teams to monitor the Fund's alignment to UNSDGs and Weighted Average Carbon Intensity. The Investment Team is able to utilise a suite of reports, which assist in providing an overview of ESG data and Fund's position in relation to various ESG metrics, including weighted average of carbon emissions intensity and alignment with UNSDGs.

FUND CATEGORY: Fixed Income Fund.

**PROFILE OF A TYPICAL INVESTOR:** The Fund could be a suitable investment for investors who are looking to invest in a fund that is seeking total return over the long term through income and capital appreciation and who are willing to accept fluctuations (sometimes significant) in the Net Asset Value per Share of the Fund during the short term.

**PRIMARY RISKS:** The Fund's primary risks are:

- Risks of Debt Securities
  - Interest Rate Risk
  - o Liquidity Risk
  - Credit Risk
  - o Risk of Government Securities
  - Risk of High Yield Securities
  - o Risk of Rated and Unrated Securities
- Risks of Emerging Markets
- Custody and Settlement Risks
- Derivatives Risks
- Risks of Mortgage-Backed Securities
- Risks of Asset-Backed Securities
- Currency Risks
- Sustainability Risk
- Risks of Convertible Securities

**DERIVATIVE RISK MEASUREMENT METHODOLOGY:** Commitment approach.

**INVESTMENT MANAGER:** Western Asset Management Company Limited.

**SUB-INVESTMENT MANAGERS:** Western Asset Management Company, LLC and Western Asset Management Company Pte. Ltd

BASE CURRENCY OF FUND: US Dollar.

# KEY INFORMATION FOR BUYING, SELLING AND EXCHANGING SHARES:56

Dealing Deadline: 4.00 pm in New York (Eastern Time) in the United States on the relevant

Dealing Day.

**Valuation Point:** 4.00 pm in New York (Eastern Time) in the United States.

**Settlement:** Three Business Days after the relevant Dealing Day for Share subscriptions.

Three Business Days from receipt by the Administrator of correct redemption

documentation for Share redemptions.

**Business Day:** A day on which the New York Stock Exchange is open for normal business or

any such other day as the Directors may determine and notify in advance to

Shareholders.

**Share Class Types:** See Summary of Shares table on the following page.

**Fees & Expenses:** See Summary of Shares table on the following page.

\_

 $<sup>^{\</sup>rm 56}$  See the Base Prospectus for more detailed information.

## **SUMMARY OF SHARES:**

| SHARE CLASSES AV   |   |   |  |   |  |  |  |   |   |   |                                  |
|--|---|---|--|---|--|--|--|---|---|---|----------------------------------|
|  | Class<br>A  | Class<br>B  | Class<br>C   | Class<br>E  | Class<br>F   | Class<br>R                                       | Class<br>T   | Class<br>X  | Premie<br>r Class   | S<br>Class                                      | LM<br>Class                      |
| Accumulating Share Classes   | Yes   | Yes   | Yes  | Yes   | Yes  | Yes  | Yes  | Yes   | Yes   | No  | Yes                              |
| Distributing Share<br>Classes<br>(other than Plus (e)<br>and Plus) | Yes   | Yes   | Yes  | Yes   | Yes  | Yes  | Yes  | Yes   | Yes   | No  | Yes                              |
| Frequency of<br>Dividend<br>Declarations                           | Daily, mo   | onthly, qua   | arterly, ser   | ni-annually   | , annually   |  |  |   |   |   |                                  |
| Distributing Plus (e)<br>Share Classes                             | Yes   | No  | No   | Yes   | Yes  | Yes  | Yes  | Yes   | Yes   | No  | Yes                              |
| Distributing Plus<br>Share Classes                                 | Yes   | No  | No   | Yes   | Yes  | Yes  | Yes  | Yes   | Yes   | No  | Yes                              |
| Frequency of Dividend Declarations                                 | Monthly,  | quarterly,  | semi-ann   | ually, annu   | ially.   |  |  |   |   |   | l                                |
| FEES & EXPENSES  |   |   |  |   |  |  |  |   |   |   |                                  |
| Initial Sales Charge   | 5.00%   | None  | None   | 2.50%   | None   | None   | None   | None  | None  | N/A   | None                             |
| Contingent Deferred<br>Sales Charges                               | None  | 5.00%   | 1.00%  | None  | None   | None   | 3.00%  | None  | None  | N/A   | None                             |
| Annual Management<br>Fee   | 1.10%   | 1.35%   | 1.60%  | 1.70%   | 0.65%  | 0.70%  | 1.10%  | 0.55%   | 0.40%   | N/A   | None                             |
| Annual Shareholder<br>Services Fee                                 | 0.15%   | 0.15%   | 0.15%  | 0.15%   | None   | 0.15%  | 0.15%  | 0.15%   | None  | N/A   | None                             |
| Annual<br>Supplemental<br>Distribution Fee                         | None  | None  | None   | None  | None   | None   | 1.00%  | None  | None  | N/A   | None                             |
| Annual Administration and Depositary Fee                           | 0.15%   | 0.15%   | 0.15%  | 0.15%   | 0.15%  | 0.15%  | 0.15%  | 0.15%   | 0.15%   | N/A   | 0.15%                            |
| OTHER INFORMATIO   | ON  |   |  |   |  |  |  |   |   |   |                                  |
| Currency<br>Denomination   | Francs (<br>(HKD); (<br>(KRW); I<br>Share cl<br>Some sh | CHF); Jar<br>Canadian I<br>Polish Zlot<br>asses in th | panese Ye<br>Dollars (CA<br>y (PLN); S<br>ne currence<br>letter type | en (JPY); I<br>AD); offsho<br>south Africa<br>ies other t | Norwegian<br>ore Chines<br>an Rand (2<br>han the B | Kroner (I<br>e renminb<br>ZAR); Hun<br>ase Curre | NOK); Swo<br>oi (CNH); N<br>garian For<br>ncy are av | edish Kror<br>lew Zealar<br>int (HUF);<br>railable in | ustralian Do<br>nor (SEK); I<br>nd Dollars (<br>Czech Koru<br>unhedged o<br>see Sched | Hong Kon<br>NZD); Kor<br>una (CZK)<br>or hedged | g Dollars<br>ean Wor<br>versions |
| Minimum<br>Subscription<br>Amounts                                 | Please r  | efer to Sch   | nedule IX o  | of the Base   | e Prospect   | us.  |  |   |   |   |                                  |
| Share Class<br>Eligibility &<br>Restrictions                       | Please r  | efer to Sch   | nedule V o   | f the Base  | Prospecti  | JS.  |  |   |   |   |                                  |
| Initial Offer Period   | 22 Febru  | ary 2023  | and shall e  | end at 4.00   | pm New   | York (East                                       |  | on 21 Aug   | gin at 9.00<br>Just 2023 or<br>I Bank.  |   |                                  |
| Initial Offer Price  |   | refer to th   |  |   |  | ectus enti                                       | itled "Adm   | inistration   | of the Co   | mpany –   | Minimum                          |

Sustainable investment means an investment in an economic activity that contributes to an environmental or social objective, provided that the investment does not significantly harm any environmental or social objective and that the investee companies follow good governance practices.

The EU Taxonomy is a classification system laid down in Regulation (EU) 2020/852, establishing a list of environmentally sustainable economic activities. That Regulation does

not lay down a list of socially sustainable economic activities. Sustainable investments with an environmental objective might be aligned with the Taxonomy or not.

Product name: FTGF Western Asset Global Multi Strategy Fund

Legal entity identifier: 5493004ZO0T2R3JB1A61

# Environmental and/or social characteristics

| Does this financial product have a sustained relevant, the percentage figure represents the minim  Yes  | ainable investment objective? [tick and fill in as um commitment to sustainable investments]  No  |
|---|---|
| in economic activities that qualify as environmentally sustainable under the EU Taxonomy  in economic activities that qualify as environmentally sustainable under the EU Taxonomy  in economic activities that do not qualify as environmentally sustainable under the EU Taxonomy | It promotes Environmental/Social (E/S) characteristics and while it does not have as its objective a sustainable investment, it will have a minimum proportion of 1% of sustainable investments  with an environmental objective in economic activities that qualify as environmentally sustainable under the EU Taxonomy  with an environmental objective in economic activities that do not qualify as environmentally sustainable under the EU Taxonomy  with a social objective |
| It will make a minimum of sustainable investments with a social objective:%   | It promotes E/S characteristics, but will not make any sustainable investments  |



# What environmental and/or social characteristics are promoted by this financial product?

The Fund promotes the following environmental and/or social characteristics:

- alignment with one or more UN Sustainable Development Goals ("SDGs") compared to the Fund's benchmark through investment in green, social, sustainable and sustainability-linked bonds and through best-in-class investment;
- alignment with the following PAI indicators:
  - GHG Intensity (PAI #3 and PAI #15);
  - Social and Employee Matters (PAI #10); and
  - o Controversial Weapons (PAI #14).

No reference benchmark has been designated for the purpose of attaining the environmental or social characteristics promoted by the Fund.

What sustainability indicators are used to measure the attainment of each of the environmental or social characteristics promoted by this financial product?

The sustainability indicators used to measure the attainment of each of the environmental or social characteristics promoted by the Fund are:

- the following PAI indicators:

Sustainability indicators measure how the environmental or social characteristics promoted by the financial product are attained.

- PAI #3 and PAI #15, as applicable, to measure the GHG intensity of corporate and sovereign issuers against the Fund's benchmark;
- PAI #10 to measure alignment of issuers with UN Global Compact ("UNGC") principles and OECD Guidelines for Multinational Enterprises;
- PAI #14 to assess exposure to issuers involved in the manufactur or sale of controversial weapons; and
- the allocation to green, social, sustainable and sustainability-linked bonds.

## What are the objectives of the sustainable investments that the financial product partially intends to make and how does the sustainable investment contribute to such objectives?

The Fund's sustainable investments are in green, social, sustainable and sustainability-linked bonds which are achieved through a minimum allocation to issuers aligned with the SDGs compared to the Fund's benchmark and issuers that meet best-in-class thresholds. The proceeds of such bonds shall be used for projects, or have sustainability-linked KPIs, including, but not limited to:

- Green Projects: renewable energy, energy efficiency, pollution prevention and control, environmentally sustainable management of living natural resources and land use, biodiversity, clean transportation, sustainable water and wastewater management, climate change adaptation, circular economy and green buildings; and
- Social Projects: affordable housing, affordable infrastructure (clean drinking water, sanitation), employment programmes and socio-economic advancement such as, but not restricted to, education, diversity, equality and inclusion to name a few.

# How do the sustainable investments that the financial product partially intends to make, not cause significant harm to any environmental or social sustainable investment objective?

The Investment Manager uses proprietary research and PAIs to ensure that sustainable investment do not cause significant harm to any environmental or social sustainable investment objective.

The Investment Manager's PAI tool uses data from multiple sources (external 3rd party vendors such as, but not limited to, MSCI ESG, ISS, World Bank, BloombergNEF, S&P Trucost, Transition Pathway Initiative, NGOs, and academic institutions) which, together with its proprietary research, helps to identify issuers that demonstrate weak sustainability attributes / adverse impacts as measured by the reference to PAI indicators. This enables the Investment Manager to invest in issuers which align with the PAI indicators while avoiding issuers which do not align. As part of the Fund's investment in green, social, sustainable and sustainability-linked bonds, the Investment Manager applies this approach to determine whether a bond meets sustainability criteria.

Additionally, sovereign issuers are subjected to tests based on their political liberties and/or corruption.

When deploying funds to sustainable investments, especially the minimum 1% of portfolio of the Fund committed towards environmental objectives, the Investment Managers apply additional qualitative assessment (based on internal research or on external third-party opinion) of the issuer and of the projects "do no significant harm" eligibility.

Further, a number of exclusions are applied to the Fund to preclude issuers that cause significant harm, as detailed further in this annex.

# — How have the indicators for adverse impacts on sustainability factors been taken into account?

The Investment Manager has developed a proprietary PAI tool which can take into account all mandatory PAIs and which helps measure the Fund's portfolio alignment with respect to PAI indicators that are deemed to be material to the Fund. The PAI tool identifies issuers that lag their peers with respect to their PAIs and allows the Investment Manager to assess the Fund's exposure to PAIs compared to its benchmark.

Principal adverse impacts are the most significant negative impacts of investment decisions on sustainability factors relating to environmental, social and employee matters, respect for human rights, anticorruption and antibribery matters.

PAIs serve as a useful barometer to gauge which issuers to seek to invest in: PAI #3 for corporate GHG intensity and PAI #15 for sovereign GHG intensity, respectively; exclusions based on PAI #10 on issuers that fail as per UNGC and OECD Principles and PAI #14 on issuers that fail on controversial weapons across the whole Fund compared to those in the investable universe and investee countries that are deemed inappropriate based on the Investment Manager's own assessment and third party data. Therefore, the PAI tool is a useful input to evaluate appropriate portfolio actions, such as but not limited to, engagement, divestment, inclusions, and exclusions.

While the Fund has not committed to having a PAI average better than its benchmark, the difference between those two metrics helps to inform how successful the Fund is in managing adverse impacts.

How are the sustainable investments aligned with the OECD Guidelines for Multinational Enterprises and the UN Guiding Principles on Business and Human Rights? Details:

The Fund adheres to explicit guidelines on issuers that fail as per UNGC Principles and OECD Guidelines by excluding issuers that fail these guidelines. Fails are based on internal research which identifies gaps. In addition, the Investment Manager's engagement is built on the principles of UNGC and OECD Guidelines. Issuers that are deemed to fail as per UNGC are added to an ESG Red List which is then used to exclude issuers from investment by the Fund. The Investment Manager seeks to engage with issuers where it has concerns, which may or may not yet have explicitly failed as per the underlying guidelines. These issuers may be put onto an ESG Red List or ESG Watch List which is evaluated regularly to assess progress made by issuers in meeting criteria that helps move them away from failing as per UNGC principles.

Issuers that are in the ESG Red List or ESG Watch List are considered internally by the Investment Manager's ESG Cross Mandate Task Force in order to determine progress made by the issuer to mitigate the risk and to ensure that issuer inclusion / exclusion is based not on backward looking data alone, but rather that trends and progress (or lack thereof) is identified as soon as possible.

The EU Taxonomy sets out a "do not significant harm" principle by which Taxonomy-aligned investments should not significantly harm EU Taxonomy objectives and is accompanied by specific EU criteria.

The "do no significant harm" principle applies only to those investments underlying the financial product that take into account the EU criteria for environmentally sustainable economic activities. The investments underlying the remaining portion of this financial product do not take into account the EU criteria for environmentally sustainable economic activities.

Any other sustainable investments must also not significantly harm any environmental or social objectives.



# Does this financial product consider principal adverse impacts on sustainability factors?

Yes, the manner in which PAIs are considered and taken into account is set out in further detail above.



### What investment strategy does this financial product follow?

The broad investment philosophy of the Investment Manager is long-term fundamental value investing with diversified strategies to manage overall portfolio risk, employing multiple independent strategies so that no single allocation or strategy dominates risk or returns. Investment Manager's investment decision-making process and organisation are specifically designed to align with and to support this philosophy. Sector and security selection opportunities are informed by disciplined bottom-up credit analysis and research from regional and sector teams around the world. The focus is to build transparent and liquid portfolios, which invest primarily in larger, well traded, transferable fixed-income securities, with derivatives used where appropriate for hedging and efficient portfolio management purposes.

The investment strategy guides investment decisions based on factors such as investment objectives and risk tolerance.

#### **ESG** Research

ESG considerations are fully integrated into the Investment Manager's research, investment process and risk management. The Investment Manager's research analysts are responsible for providing fundamental analysis at the industry and issuer levels and opining on industry and issuer risk/reward characteristics. The Investment Manager's research analysts have designed proprietary frameworks that identify material E, S and G risks across sovereigns, various credit sectors and securitised fixed-income asset classes. The Investment Manager's proprietary research on issuers' ESG risks is used in the context of ensuring that, in addition to overall issuer assessment, securities held in the Fund that are classified as "sustainable investments" according to SFDR regulations do no significant harm to any other environmental or social sustainable objectives. In addition, the Investment Manager utilises ESG data and issuer industry-exposure screens as part of its proprietary research to identify issuers that fail certain industry guidelines. These include the OECD Guidelines for Multinational Enterprises and the UN Guiding Principles on Business and Human Rights, which are described in further detail in this annex. Furthermore, the assessment of ESG risks as part of the Investment Manager's fundamental research enables the Investment Manager to assess the key issues likely to affect the creditworthiness of issuers and to engage with issuers on ESG risks, as further described below.

The Investment Manager's research analysts document the E, S and G factors deemed relevant and financially material for each issuer. Analysts opine on the ESG factors' potential impact on the sustainability of the issuer's business model and on the risk premium associated with the issuer's securities that is appropriate for its ESG profile. The Investment Manager seeks to identify issuers with improving ESG profiles and avoid issuers with deteriorating ESG profiles and to assess the extent to which these profiles are appropriately reflected in security valuations. The Investment Manager believes that its research analysts are best equipped to analyse ESG factors in conjunction with traditional credit metrics given their deep expertise of the sectors and industries they cover.

### **Portfolio Construction**

The primary responsibility of Investment Manager's portfolio managers is to synthesise the fundamental and relative value opinions of the research analysts with the input of the traders on liquidity and market technicals in order to construct a portfolio that reflects the Investment Manager's investment views within the context of each portfolio's guidelines and risk tolerance. Building on the rigorous ESG research conducted by the research analysts as outlined above, the Investment Manager constructs investment portfolios to capitalise on investment opportunities identified by the research analysts while adhering to investors' risk tolerance including the mitigation of ESG risks. The portfolio undergoes rigorous top-down analysis that draws on various metrics, including ESG considerations such that ESG factors are evaluated when setting the Invesment Manager's sector and issuer positioning across the portfolio. The Invesment Manager considers that issuers with superior ESG practices have a lower cost of debt, favourable future bond spreads and tend to experience lower drawdowns during periods of market stress, while the converse is considered true for issuers deemed to be lower in ESG quality. Further, the Investment Manager considers that poor quality ESG issuers are more likely to be adversely affected by developments such as legal sanctions, the introduction of new regulations, or shifts in consumer sentiment.

The Invesment Manager has developed a proprietary SDG framework that seeks to identify issuers that contribute to the advancement of the SDGs either through their issuance of bonds with sustainability-aligned use of proceeds or through their best-in-class sustainability practices. The Investment Manager uses various metrics to identify issuers that align with SDGs. Some of these metrics include, but are not limited to, the percentage of renewable energy production, water efficiency and recycling targets, the percentage of women on the board and the percentage of minorities in management roles. These metrics are compared with peers to understand if the issuer aligns with the relevant SDG. SDG themes covered include: Renewable Energy (SDG 7), Water Management (SDG 6), Resource Conservation (SDG 12, 13), Diversity and Inclusion (SDG 5, 8, 10) and Health and Well Being (SDG 3). When identifying "best in class" issuers, the Investment Manager seeks to exclude issuers that suffer from very severe controversies so that issuers that qualify as "best in class" as per one metric but fail on another are not inadvertently selected.

### Risk Management

The Investment Manager incorporates an assessment of material ESG risks such as climate change – physical risks and transition risks from a move to a low carbon economy; human rights and supply chain management, product safety and security, diversity and development of talent, transparency, board structure and governance, to better assess the risks that are likely to affect creditworthiness and valuation. Therefore, every proprietary framework used for valuation identifies and assesses material E, S and G risks.

Post-investment, the research analysts monitor, evaluate and engage with companies relating to material ESG issues. Additionally, Invesment Manager has developed a proprietary methodology to conduct stress tests on the impact of climate change on investment portfolios to further support the investment process.

#### Engagement

Engagement with issuers' management allows the research analysts to obtain additional perspectives on ESG concerns that are inadequately addressed by existing policies and disclosures. The information gleaned through engagement provides important inputs into the Investment Manager's research. Although bondholders possess very different legal rights than shareholders, the Invesment Manager believes it can impact ESG practices given its role in determining issuers' cost of debt capital. As long-term, value-oriented investors, issuers that lag their peers in ESG practicies, in particular due to historical ESG deficiencies, may still be held in portfolios as long as the Investment Manager believes that the issuers' ESG profiles will improve. However, the Invesment Manager may avoid or hold less exposure to such issuers or require their securities to offer more compensation in the form of higher yields or wider yield spreads to government bonds. By reinforcing the linkage between ESG practices and the cost of capital in its meetings with issuer management, the Invesment Manager pushes issuers to improve their behaviour around material issues. The Invesment Manager's engagement process is aligned with the principles of the United Nations Global Compact. The Investment Manager principally seeks to engage with issuers on themes including:

- Climate Risk and Environmental Management
- Diversity and Development of Talent
- Human Rights and Supply Chain Management
- Transparency in Reporting
- Governance and Corporate Management
  - What are the binding elements of the investment strategy used to select the investments to attain each of the environmental or social characteristics promoted by this financial product?

The binding elements of the investment strategy are:

- 1. the Fund's portfolio will have a minimum ESG rating of BBB as rated by MSCI;
- 2. the Fund's portfolio will have a weighted average carbon intensity 20% lower than that of the "Benchmark" (using Scope 1 and Scope 2 emissions), aligning with PAI indicators #3 and #15;
- 3. the Fund's aggregate exposure to issuers aligned with one or more SDGs will exceed 20%;
- 4. the Fund will not invest in:
  - a. issuers that do not follow good governance practices, as determined by the Investment Manager having regard to the governance factors contained in the Prospectus section entitled "Sustainability Risk";
  - b. issuers deriving over 5% of revenue from tobacco production and/or distribution and the production of nuclear weapons;
  - c. issuers deriving over 10% of revenue from civilian firearms (manufacture or supply), conventional weapons or thermal coal mining (production or distribution);
  - d. issuers that manufacture controversial weapons (anti-personnel landmines, biochemical weapons, blinding laser weapons, depleted uranium, incendiary weapons, and non-detectable fragments), own a controversial weapons company, or are owned by a controversial weapons company, aligning with PAI indicator #14; and
  - e. issuers that 'Fail' UN Global Compact and OECD principles based on internal research which seeks to identify gaps in issuers meeting their goals, aligning with PAI indicator #10.

Good governance practices include sound management structures, employee relations, remuneration of staff and tax compliance.



Asset allocation describes the share of investments in specific assets.

Taxonomy-aligned activities are expressed as a share of:

- turnover
   reflecting the
   share of revenue
   from green
   activities of
   investee
   companies
- expenditure
  (CapEx) showing
  the green
  investments made
  by investee
  companies, e.g. for
  a transition to a
  green economy.
- expenditure
  (OpEx) reflecting
  green operational
  activities of
  investee
  companies.

What is the committed minimum rate to reduce the scope of the investments considered prior to the application of that investment strategy?

There is no committed minimum rate to reduce the scope of the investments considered prior to the application of the investment strategy.

What is the policy to assess good governance practices of the investee companies?

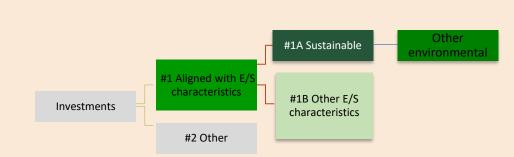
The Investment Manager's research analysts assess board and senior management's experience, qualification, and diversity to determine leadership quality. Analysts evaluate board independence to gauge the effectiveness of board oversight, issuer ownership structure, capital management, and bond covenants to protect against potentially conflicting interests of shareholders and deal sponsors to form a holistic assessment on the effectiveness of board oversight.

In addition, the Investment Manager's PAI tool helps to demonstrate strong sustainability attributes as measured by PAIs which has been detailed previously. Issuers that are deemed to have failed PAI indicator #10 and PAI indicator #14, as described above, will not be included in the portfolio.

### What is the asset allocation planned for this financial product?

The Investment Manager employs a binding proprietary ESG methodology which is applied to at least 80% of the Fund's portfolio. The remaining portion (<20%) of the portfolio is not aligned with the promoted characteristics and consists of liquid assets (ancillary liquid assets, bank deposits, money market instruments and money market funds).

Out of the Fund's portfolio segment which is aligned with the promoted environmental and/or social characteristics, the Fund undertakes a further commitment to invest a minimum of 1% of its portfolio to sustainable investments, with the portion of investments aligned with environmental and/or social characteristics.



**#1** Aligned with E/S characteristics includes the investments of the financial product used to attain the environmental or social characteristics promoted by the financial product.

**#20ther** includes the remaining investments of the financial product which are neither aligned with the environmental or social characteristics, nor are qualified as sustainable investments.

The category **#1 Aligned with E/S characteristics** covers:

- The sub-category **#1A Sustainable** covers sustainable investments with environmental or social objectives.
- The sub-category **#1B Other E/S characteristics** covers investments aligned with the environmental or social characteristics that do not qualify as sustainable investments.

# How does the use of derivatives attain the environmental or social characteristics promoted by the financial product?

The Fund may invest in certain types of derivatives for investment purposes or efficient portfolio management purposes, but these do not attain the environmental or social characteristics of the Fund.

To comply with the EU Taxonomy, the criteria for fossil gas include limitations on emissions and switching to renewable power or low-carbon fuels by the end of 2035. For nuclear energy, the criteria include comprehensive safety and waste management rules. **Enabling activities** 

directly enable other activities to make a substantial contribution to an environmental objective.

Transitional

activities are
activities for which
low-carbon
alternatives are not
yet available and
among others have
greenhouse gas
emission levels
corresponding to
the best
performance.

are sustainable investments with an environmental objective that do not take into account the criteria for environmentally sustainable economic activities under the EU Taxonomy.



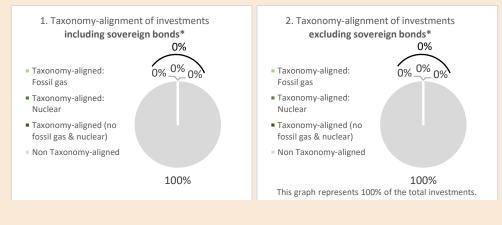
To what minimum extent are sustainable investments with an environmental objective aligned with the EU Taxonomy?

0%

Does the financial product invest in fossil gas and/or nuclear energy related activities that comply with the EU Taxonomy<sup>57</sup>?



The two graphs below show in green the minimum percentage of investments that are aligned with the EU Taxonomy. As there is no appropriate methodology to determine the Taxonomy-alignment of sovereign bonds\*, the first graph shows the Taxonomy alignment in relation to all the investments of the financial product including sovereign bonds, while the second graph shows the Taxonomy alignment only in relation to the investments of the financial product other than sovereign bonds.



For the purpose of these graphs, 'sovereign bonds' consist of all sovereign exposures

What is the minimum share of investments in transitional and enabling activities? 0%



What is the minimum share of sustainable investments with an environmental objective that are not aligned with the EU Taxonomy?

1%



What is the minimum share of socially sustainable investments?



What investments are included under "#2 Other", what is their purpose and are there any minimum environmental or social safeguards?

'#2 Other' includes cash and derivatives for which there are no minimum environmental or social safeguards.

<sup>&</sup>lt;sup>57</sup> Fossil gas and/or nuclear related activities will only comply with the EU Taxonomy where they contribute to limiting climate change ("climate change mitigation") and do not significantly harm any EU Taxonomy objective - see explanatory note in the left hand margin. The full criteria for fossil gas and nuclear energy economic activities that comply with the EU Taxonomy are laid down in Commission Delegated Regulation (EU) 2022/1214.



Is a specific index designated as a reference benchmark to determine whether this financial product is aligned with the environmental and/or social characteristics that it promotes?

No

Reference benchmarks are indexes to measure whether the financial product attains the environmental or social characteristics that

they promote.

How is the reference benchmark continuously aligned with each of the environmental or social characteristics promoted by the financial product?

N/A

How is the alignment of the investment strategy with the methodology of the index ensured on a continuous basis?

N/A

How does the designated index differ from a relevant broad market index?

N/A

Where can the methodology used for the calculation of the designated index be found?

N/A



Where can I find more product specific information online?

More product-specific information can be found on the website:

http://www.franklintempleton.ie/90258

# Fund Supplement for the Legg Mason Western Asset Global Total Return Investment Grade Bond Fund

This Supplement is dated 21 February 2023.

This Supplement contains information specific to the Legg Mason Western Asset Global Total Return Investment Grade Bond Fund (the "Fund"), a sub-fund of Franklin Templeton Global Funds plc. The Company is an umbrella fund with segregated liability between sub-funds. This Supplement forms part of and should be read in conjunction with the latest Base Prospectus.

The Fund is closed to new subscriptions (including conversions into the Fund) and is in the process of being terminated.

INVESTMENT OBJECTIVE AND POLICIES: An investment in this Fund should not constitute a substantial proportion of an investment portfolio and may not be appropriate for all investors.

The Fund's investment objective is to seek to maximise total return, consisting of income and capital appreciation.

The Fund will invest in the global fixed income markets. The Fund will invest primarily in debt securities that are denominated in US Dollars, Euro, Japanese Yen, Pound Sterling and a variety of other currencies and are listed or traded on Regulated Markets located in any country in the world, including Emerging Market Countries, and as listed in Schedule III of the Base Prospectus. In addition, the Fund may invest extensively in financial derivative instruments to gain exposure to the asset classes contemplated by the investment policies set out herein, as explained below.

The Fund may invest in debt securities issued or guaranteed by national governments, their agencies, instrumentalities and political sub-divisions (including STRIPS and inflation index-linked securities); securities of supranational organisations such as freely transferable promissory notes, bonds and debentures; corporate debt securities such as freely transferable promissory notes, debentures, adjustable rate bonds, floating rate bonds, planned amortisation bonds, targeted amortisation bonds, principal only bonds, Eurobonds, Eurodollar bonds and Yankee dollar instruments, payment-in-kind bonds, zero coupon bonds, convertible and non-convertible notes, preferred shares, commercial paper, certificates of deposit, and bankers' acceptances issued by industrial, utility, finance, commercial banking or bank holding company organisations; money market instruments; mortgage-backed and asset-backed securities that are structured as debt securities; and Repurchase Agreements and Reverse Repurchase Agreements with debt securities as the underlying instruments (for efficient portfolio management purposes and subject to the requirements of the Central Bank).

In managing this Fund, the Investment Manager and Sub-Investment Managers (collectively, "Western Asset") use diversified strategies that seek long-term value and include active management of duration, yield curve, country, currency, sector and security selection. For duration strategy, views are compared against market expectations taking more or less risk as they diverge/converge to Western Asset's predetermined target. For yield curve strategy, macroeconomic factors and expectations of central bank policy drive curve strategies, which have proven to be an important source of value during periods of extreme market volatility. For country allocation, relative country exposure is determined by market valuations and based on Western Asset's fundamental analysis of fair value. Active currency positions are established based on Western Asset's assessment of relative macroeconomic and monetary policy trends, valuations relative to fair value as well as correlation to specific sectors to evaluate diversification benefits. Sector allocation is established using a top-down approach entailing analysis of the economic environment, business cycle, technical factors, risk environment and their potential impact on sector performance. Security selection is primarily a bottom-up process to determine mispriced/undervalued securities which offer more value and greater potential for appreciation relative to other such securities. These strategies combined, allow Western Asset to direct the Fund's exposure opportunistically towards segments of the global fixed income markets that Western Asset believes represent strong value opportunities.

The Fund will only purchase debt securities qualifying as asset-backed securities, credit-linked notes and similar assets (i.e. investments whose yield or repayment is linked to credit risks or that are used to transfer the credit risk of a third party) ("structured products") whose second-highest long-term debt rating from an NRSRO is Investment Grade. The Fund will only purchase other debt securities (which are not structured products) whose highest long-term debt rating from an NRSRO is Investment Grade and whose second-highest long-term debt rating from an NRSRO is no lower than B- or the equivalent. The foregoing rating requirements (for structured and non-structured products) shall apply at the time of purchase by the Fund. If a structured product is subsequently downgraded below Investment Grade by the second highest NRSRO, or a non-structured product is downgraded below B- by the second highest NRSRO, the relevant security will be sold by the Fund within 6 months of the downgrade.

The mortgage-backed securities, asset-backed securities, convertible securities and credit-linked notes in which the Fund may invest may contain embedded derivatives and/or leverage. The Fund may be leveraged as a result, subject to the overall leverage limits set forth below.

The Fund may invest in non-US Dollar denominated securities, currencies and financial derivative instruments, provided that the aggregate exposure to currencies other than the US Dollar (after hedging) is no more than 50% of the Fund's Net Asset Value.

The Fund may extensively invest (whether for investment purposes or the purposes of efficient portfolio management) in certain types of derivatives including options (including on futures, currencies and swaps), futures, forward currency exchange contracts, and swaps (including total return swaps, credit default swaps (index, sovereign and single name) and index swaps), as described in the section of the Base Prospectus entitled "Investment Techniques and Instruments and Financial Derivative Instruments" section of the Base Prospectus, including instruments to gain exposure to individual debt securities, currencies, interest rates and indices meeting the eligibility requirements of the Central Bank. To the extent that the Fund uses derivatives, and subject to the limit set out herein, it will do so to gain or hedge exposure to the investments contemplated in these investment policies, or to adjust the average weighted duration of the Fund's portfolio. The Fund may hold short positions, on individual debt securities, indices, currencies and/or interest rates. The Fund will not directly short securities but instead will hold any short positions exclusively through derivatives of the types described above. The Fund is not required to hold any particular allocation to long positions or short positions, and this allows Western Asset the flexibility to take long or short positions opportunistically depending on their current views of the relevant market.

The market risk of the Fund will be measured using the value-at-risk ("VaR") methodology. The absolute VaR of the Fund will not exceed 20% of the Fund's Net Asset Value. When deemed appropriate by Western Asset, the Fund may hold short derivative positions, on individual securities, indices, currencies and/or interest rates. The Fund will not directly short securities but instead will hold any short positions exclusively through derivatives of the types described above. It is expected that under normal market conditions, the Fund's leverage, as calculated using the sum of the notionals of the derivatives held by the Fund (the "Notionals Approach"), will be less than 850% of the Fund's Net Asset Value. Therefore, under normal market conditions, the Fund may hold long positions of up to 950% of the Fund's Net Asset Value and may hold short derivative positions of up to 850% of the Fund's Net Asset Value which, when combined together, cannot exceed 850% of the Fund's Net Asset Value. Under exceptional circumstances, it is expected that the Fund may be leveraged up to 1,000% (using the Notionals Approach) of the Fund's Net Asset Value. Therefore, under exceptional circumstances, the Fund may hold long positions of up to 1,100% of the Fund's Net Asset Value and may hold short derivative positions of up to 1,000% of the Fund's Net Asset Value which, when combined together, cannot exceed 1,000% of the Fund's Net Asset Value. Exceptional circumstances may include periods characterised by (i) lack of liquidity, particularly in securities listed, traded or dealt on a Regulated Market, causing the Sub-Investment Managers to seek exposure in derivatives markets; (ii) volatility where the Sub-Investment Managers seek to hedge or be opportunistic while respecting the investment policies and restrictions applicable to the Fund: or (iii) imperfect correlations and unanticipated market conditions. If the Fund uses a high amount of leverage, especially the higher amount permitted in exceptional circumstances, it may have greater losses that would have occurred absent the high leverage. Investors should note that VaR is a risk measurement tool that makes certain assumptions, which could prove wrong, and has inherent limitations. Funds using VaR may still have substantial losses. The calculation of the absolute VaR is carried out daily. For further information in relation to the VaR methodology and the associated parameters, please see the section entitled "Investment Techniques and Instruments and Financial Derivative Instruments" in the Base Prospectus.

If the Fund uses a high amount of leverage, it may have greater losses than would have occurred absent the high leverage. Derivatives, in general, involve special risks and costs and may result in losses to the Fund. For a fuller description of the risks involved, please see the section entitled "Risk Factors" in the Base Prospectus.

The Fund's maximum exposure to total return swaps and SFTs, based on the notional value of such instruments, is 100% of its Net Asset Value. It is expected that the Fund will have exposure to these instruments in the range of 0% to 20% of its Net Asset Value.

The Fund may invest up to 10% of its Net Asset Value in units or shares of other UCITS or other collective investment schemes within the meaning of Regulation 68(1)(e) of the UCITS Regulations. The Fund will only invest in collective investment schemes which comply in making their investments with the minimum rating requirements applicable to debt securities and to asset-backed and similar securities, as set out below. Any such investments in collective investment schemes will be made to gain exposure to the investments contemplated in these investment policies.

A maximum of 5% of the Fund's Net Asset Value may be invested in convertible debt securities and/or debt securities with an option to acquire equity securities. The Fund will not purchase equity securities or beneficial interests in equity securities except for preferred shares or warrants, provided that no more than 5% of the Fund's Net Asset Value may be invested in preferred shares and/or warrants. The Fund may purchase unsecuritised participations in or assignments of floating rate mortgages or other commercial loans that are liquid and will provide for interest rate adjustments at least every 397 days and which may be secured by real estate or other assets. These participations may be interests in, or assignments of, the loan and may be acquired from banks or brokers that have made the loan or members of the lending syndicate. Such participations, combined with any other investments that are subject to Clause 2.1 in Schedule II.A. of the Base Prospectus, will not exceed 10% of the Net Asset Value of the Fund in the aggregate. The Fund may invest up to 10% of its Net Asset Value in securities issued by Russian issuers.

In purchasing debt securities for the Fund, Western Asset may take full advantage of the entire range of maturities and durations, and may adjust the average maturity or duration of the investments held by the Fund from time to time, depending on their assessment of the relative yields of securities of different maturities and durations and their expectations of future changes in interest rates. The average weighted duration of the Fund's portfolio holdings is expected to range between -3 and +8 years depending on the Sub-Investment Managers' forecast for interest rates and yields.

Investors' attention is drawn to the section entitled "Further Information on the Securities in Which the Funds May Invest" in the Base Prospectus.

FUND CATEGORY: Fixed Income Fund.

**PROFILE OF A TYPICAL INVESTOR:** The Fund could be a suitable investment for investors who are looking to invest in a fund that is seeking total return over the long term through income and capital appreciation and who are willing to accept fluctuations (sometimes significant) in the Net Asset Value per Share of the Fund during the short term.

PRIMARY RISKS: The Fund's primary risks are:

- Risks of Debt Securities
  - Interest Rate Risk
  - Liquidity Risk
  - Credit Risk
  - Risk of Government Securities
- · Custody and Settlement Risks
- Derivatives Risks
- Risks of Mortgage-Backed Securities
- Risks of Asset-Backed Securities
- Currency Risks

#### **DERIVATIVE RISK MEASUREMENT METHODOLOGY: Value at risk**

**INVESTMENT MANAGER:** Western Asset Management Company Limited

**SUB-INVESTMENT MANAGERS:** Western Asset Management Company, LLC, Western Asset Management Company Pte. Ltd, Western Asset Management Company Ltd, Western Asset Management Company Pty Limited and Western Asset Management Company Distribuidora de Titulos e Valores Mobiliários Limitada.

BASE CURRENCY OF FUND: US Dollar.

### KEY INFORMATION FOR BUYING, SELLING AND EXCHANGING SHARES:58

Dealing Deadline: 4.00 pm in New York (Eastern Time) in the United States on the relevant

Dealing Day.

**Valuation Point:** 4.00 pm in New York (Eastern Time) in the United States.

**Settlement:** Three Business Days after the relevant Dealing Day for Share subscriptions.

Three Business Days from receipt by the Administrator of correct redemption

documentation for Share redemptions.

Business Day: A day on which the New York Stock Exchange is open for normal business or

any such other day as the Directors may determine and notify in advance to

Shareholders.

**Share Class Types:** See Summary of Shares table on the following page.

**Fees & Expenses:** See Summary of Shares table on the following page.

<sup>&</sup>lt;sup>58</sup> See the Base Prospectus for more detailed information.

## **SUMMARY OF SHARES:**

| SHARE CLASSES  | AVAILAB                                | LE  |                        |            |            |          |            |            |                  |            |             |
|--|--|---|------------------------|------------|------------|----------|------------|------------|------------------|------------|-------------|
|  | Class<br>A                             | Class<br>B  | Class<br>C             | Class<br>E | Class<br>F | Class    | Class<br>R | Class<br>X | Premier<br>Class | S<br>Class | LM<br>Class |
| Accumulating<br>Share Classes                                      | Yes                                    | Yes   | Yes                    | Yes        | Yes        | Yes      | Yes        | Yes        | Yes              | Yes        | Yes         |
| Distributing Share<br>Classes<br>(other than Plus (e)<br>and Plus) | Yes                                    | Yes   | Yes                    | Yes        | Yes        | Yes      | Yes        | Yes        | Yes              | Yes        | Yes         |
| Frequency of<br>Dividend<br>Declarations                           |  |   | quarterly<br>ly, semi- |            |            |          | ually (ex  | cept for   | Class J Dis      | tributing  | Shares:     |
| Distributing Plus<br>(e) Share Classes                             | Yes                                    | No  | No                     | Yes        | Yes        | Yes      | Yes        | Yes        | Yes              | Yes        | Yes         |
| Distributing Plus<br>Share Classes                                 | Yes                                    | No  | No                     | Yes        | Yes        | No       | Yes        | Yes        | Yes              | Yes        | Yes         |
| Frequency of Dividend Declarations                                 | Monthly                                | Monthly (except for Class J Distributing Plus (e) Shares: monthly, semi-annually and annually).   |                        |            |            |          |            |            |                  |            |             |
| FEES & EXPENSES  | 5                                      |   |                        |            |            |          |            |            |                  |            |             |
| Initial Sales<br>Charge  | 5.00%                                  | None  | None                   | 2.50%      | None       | None     | None       | None       | None             | None       | None        |
| Contingent<br>Deferred Sales<br>Charges                            | None                                   | 5.00%   | 1.00%                  | None       | None       | None     | None       | None       | None             | None       | None        |
| Annual<br>Management Fee   | 1.20%                                  | 1.45%   | 1.70%                  | 1.95%      | 0.70%      | 0.40%    | 0.75%      | 0.60%      | 0.60%            | 0.40%      | None        |
| Annual<br>Shareholder<br>Services Fee                              | 0.15%                                  | 0.15%   | 0.15%                  | 0.15%      | None       | None     | 0.15%      | 0.15%      | None             | None       | None        |
| Annual Administration and Depositary Fee                           | 0.15%                                  | 0.15%   | 0.15%                  | 0.15%      | 0.15%      | 0.15%    | 0.15%      | 0.15%      | 0.15%            | 0.15%      | 0.15%       |
| OTHER INFORMAT   | ION                                    |   |                        |            |            |          |            |            |                  |            |             |
| Currency<br>Denominations  | (AUD);<br>Hong K<br>Dollars<br>Class J | US Dollars (US\$); Euro (€); Pound Sterling (GBP); Singapore Dollars (SGD); Australian Dollars (AUD); Swiss Francs (CHF); Japanese Yen (JPY); Norwegian Kroner (NOK); Swedish Kronor (SEK); Hong Kong Dollars (HKD); Canadian Dollars (CAD); offshore Chinese renminbi (CNH); New Zealand Dollars (NZD); Korean Won (KRW); Polish Zloty (PLN).  Class J is available only in JPY, US\$ and €.  Share classes in the currencies other than the Base Currency are available in unhedged or hedged |                        |            |            |          |            |            |                  |            |             |
| Minimum<br>Subscription<br>Amounts                                 | Please                                 | refer to S  | Schedule               | IX of the  | Base Pro   | ospectus |            |            |                  |            |             |
| Share Class<br>Eligibility &<br>Restrictions                       | Please                                 | refer to \$   | Schedule               | V of the   | Base Pro   | spectus. |            |            |                  |            |             |

# Fund Supplement for the FTGF Western Asset Macro Opportunities Bond Fund

This Supplement is dated 21 February 2023.

This Supplement contains information specific to the FTGF Western Asset Macro Opportunities Bond Fund (the "Fund"), a sub-fund of Franklin Templeton Global Funds plc. The Company is an umbrella fund with segregated liability between sub-funds This Supplement forms part of and should be read in conjunction with the latest Base Prospectus.

**INVESTMENT OBJECTIVE AND POLICIES:** The Fund's investment objective is to maximise total return, consisting of income and capital appreciation.

The Fund invests in (i) debt securities, convertible bonds, preferred shares and warrants that are listed or traded on Regulated Markets located anywhere in the world, including Emerging Market Countries, as set out in Schedule III of the Base Prospectus; (ii) units or shares of other collective investment schemes within the meaning of Regulation 68(1)(e) of the UCITS Regulations and such investments will be for the purposes of gaining exposure to the types of instruments described herein or otherwise to pursue the investment objective and policies of the Fund, and (iii) derivatives.

The Fund may invest in corporate debt securities such as freely transferable promissory notes, debentures, fixed and floating rate bonds, zero coupon bonds, non-convertible notes, contingent convertible bonds (a maximum of 10% of the Fund's Net Asset Value may be invested in contingent convertible bonds), commercial paper, certificates of deposit, and bankers' acceptances issued by industrial, utility, finance, commercial banking or bank holding company organisations; structured notes that are transferable securities, whose underlying exposure may be to fixed income securities, provided that the Fund would be permitted to invest directly in such underlying fixed income securities; securitised participations in loans that are transferable securities; mortgage-backed and asset-backed securities that are structured as debt securities; and Reverse Repurchase Agreements with debt securities as the underlying instruments (for efficient portfolio management purposes only); debt securities issued or guaranteed by national governments and their agencies, instrumentalities and political sub-divisions; STRIPS and inflation index-linked securities; and debt securities of supranational organisations such as freely transferable promissory notes, bonds and debentures. Except to the extent permitted by the UCITS Regulations, the securities in which the Fund will invest will be listed or traded on a Regulated Market located anywhere in the world, as set out in Schedule III of the Base Prospectus. The structured notes, asset-backed securities, mortgage-backed securities and credit-linked notes in which the Fund will invest may embed derivatives.

The Fund employs an actively managed strategy to invest in a combination of Investment Grade and high yield debt securities. The Fund may purchase any investment that at the time of purchase is rated below Investment Grade or if unrated deemed by the Investment Manager and Sub-Investment Managers (collectively, "Western Asset") to be of comparable quality, so long as such purchase would not cause more than 50% of the Fund's Net Asset Value to be comprised of investments that are rated below Investment Grade or if unrated deemed by Western Asset to be of comparable credit quality. All debt securities purchased by the Fund will be, at the time of purchase, rated at least B3 or B- by an NRSRO or if unrated of a comparable quality as determined by Western Asset.

Debt securities that qualify as asset-backed securities, credit-linked notes and similar assets (i.e. investments whose yield or repayment is linked to credit risks or that are used to transfer the credit risk of a third party) may only be purchased by the Fund if rated Investment Grade or if unrated deemed by Western Asset to be of comparable quality.

If more than one NRSRO rates a security and the ratings are not equivalent, the second highest rating will apply. If a security is downgraded after its purchase by the Fund to below the minimum required rating, subject to the current BaFin VAG requirements, if less than 3% of the fund's Net Asset Value is

invested in assets lower than B- / B3, the downgraded assets can be held if the Investment Manager determines that the interests of the Fund are not adversely affected.

The Fund may invest in non-US Dollar denominated securities, currencies and financial derivative instruments, provided that the aggregate exposure to currencies other than the US Dollar (after hedging) is no more than 50% of the Fund's Net Asset Value.

The Fund may extensively invest (whether for investment purposes or the purposes of efficient portfolio management) in certain types of derivatives including options (including options on swaps), futures and options on futures, swaps, including total return, credit default, inflation and currency swaps, and forward currency exchange contracts, as described in the "Investment Techniques and Instruments and Financial Derivative Instruments" section of the Base Prospectus, including instruments to gain exposure to individual debt securities, currencies, interest rates and indices meeting the eligibility requirements of the Central Bank. To the extent that the Fund uses derivatives, and subject to the limit set out herein, it will do so to gain or hedge exposure to the investments contemplated in these investment policies, or to adjust the average weighted duration of the Fund's portfolio. The Fund may hold long positions on individual debt securities, indices (including credit default swap and equity indices), currencies and interest rates. Short positions may be held on individual debt securities, indices (including credit default swap, volatility and equity indices), currencies and interest rates. The Fund will not directly short securities but instead will hold any short positions exclusively through derivatives of the types described above. The Fund will not invest more than 10% of its Net Asset Value in derivatives (including long and short positions) on equities and equity indices. The Fund may hold long positions of up to 2100% of the Fund's Net Asset Value and may hold short positions of up to 2000% of the Fund's Net Asset Value.

The market risk of the Fund will be measured using the VaR methodology. The absolute VaR of the Fund will not exceed 20% of the Fund's Net Asset Value. Investors should note that VaR is a risk measurement tool that makes certain assumptions, which could prove wrong, and has inherent limitations. Funds using VaR may still have substantial losses. The Fund's leverage, as calculated using the sum of the notionals of the derivatives held by the Fund, will be less than 2,000% of the Fund's Net Asset Value. The Fund has a high leverage limit. If the Fund uses a high amount of leverage, it may have greater losses than would have occurred absent the high leverage. Derivatives, in general, involve special risks and costs and may result in losses to the Fund. For a fuller description of the risks involved, please see the section entitled "Risk Factors" in the Base Prospectus.

The Fund's maximum exposure to total return swaps and SFTs, based on the notional value of such instruments, is 100% of its Net Asset Value. It is expected that the Fund will have exposure to these instruments in the range of 0% to 20% of its Net Asset Value.

The Fund may invest up to 10% of its Net Asset Value in units or shares of open-ended collective investment schemes within the meaning of Regulation 68(1)(e) of the UCITS Regulations, provided such collective investment schemes comply in making their investments with the minimum rating requirements applicable to debt securities and to asset-backed and similar securities, as set out above. The Fund may invest up to 25% of its Net Asset Value in securities issued by Russian Issuers.

The Fund may invest up to 10% of its Net Asset Value in convertible securities, equities and preferred shares. With the exception of preferred shares, the Fund will only hold equities directly pursuant to a conversion of a convertible bond or via a corporate action.

As mentioned above, the Fund will not invest more than 10% of its Net Asset Value in derivatives (including long and short positions) on equities and equity indices. Equity indices are used in several ways. The Fund may take long exposure to equity indices to try to capture a diversified source of income, such as preferred shares, or as an efficient way to increase exposure to a credit market, particularly within a specific economic sector of the market. Furthermore, the Fund may take short exposure to equity indices to reduce exposure to a credit market to hedge a portion of the long credit exposure in the Fund. The equity indices that will be used to increase or decrease exposure to a credit market will be those demonstrating a high correlation to the relevant credit market.

The Fund may purchase unsecuritised participations in or assignments of floating rate mortgages or other commercial loans that are liquid and will provide for interest rate adjustments at least every 397

days and which may be secured by real estate or other assets. These participations may be interests in, or assignments of, the loan and may be acquired from banks or brokers that have made the loan or members of the lending syndicate. Such participations, combined with any other investments that are subject to Clause 2.1 in Schedule II.A., will not exceed 10% of the Net Asset Value of the Fund in the aggregate.

Western Asset may take full advantage of the entire range of maturities and durations when purchasing debt securities for the Fund, and may adjust the average duration of the Fund's portfolio investments from time to time, depending on their assessment of the relative yields of securities of different maturities and durations and their expectations of future changes in interest rates. Western Asset expects the average duration of the Fund's investments to range between -5 and +10 years, depending on the Sub-Investment Managers' forecast for interest rates and yields. The Fund is permitted to have a negative average weighted duration. This may result from holding certain instruments that themselves have negative duration, such as interest-only mortgage-backed securities, or through the use of financial derivative instruments.

In managing this Fund, Western Asset uses a global, macro strategy that seeks long-term value and includes active management of duration, yield curve and volatility. Western Asset seeks to identify which securities and sectors in the global fixed-income markets offer more value and greater potential for appreciation (or conversely, offer less value and greater potential for depreciation) relative to other such securities and sectors. The strategy allows Western Asset to direct the Fund's exposures opportunistically towards segments of the global markets that Western Asset believes represent strong value opportunities.

The Fund is not a complete investment programme, and there can be no assurances that it will achieve its objective.

Due to the investment policies of the Fund, it may have particularly volatile performance.

Investors' attention is drawn to the section in the Base Prospectus entitled "Further Information on the Securities in Which the Funds May Invest".

**BENCHMARK:** The Fund does not have a benchmark index. The Fund is actively managed. The Investment Manager has discretion in selecting investments within the Fund's objective and investment policies.

FUND CATEGORY: Fixed Income Fund.

**PROFILE OF A TYPICAL INVESTOR:** The Fund could be a suitable investment for investors who are looking to invest in a fund that is seeking total return over the long term through income and capital appreciation and who are willing to accept fluctuations (sometimes significant) in the Net Asset Value per Share of the Fund during the short term.

# PRIMARY RISKS: The Fund's primary risks are:

- Risks of Debt Securities
  - o Interest Rate Risk
  - Liquidity Risk
  - o Credit Risk
  - Risk of Government Securities
  - Risk of High Yield Securities
  - Risk of Rated and Unrated Securities
- Risks of Emerging Markets
- Custody and Settlement Risks
- Derivatives Risks
- Risks of Mortgage-Backed Securities
- Risks of Asset-Backed Securities
- Currency Risks
- Risks of Convertible Securities

### **DERIVATIVE RISK MEASUREMENT METHODOLOGY:** Value at risk.

**INVESTMENT MANAGER:** Western Asset Management Company Limited

**SUB-INVESTMENT MANAGERS:** Western Asset Management Company, LLC, Western Asset Management Company Pte. Ltd and Western Asset Management Company Ltd.

BASE CURRENCY OF FUND: US Dollar.

# KEY INFORMATION FOR BUYING, SELLING AND EXCHANGING SHARES:59

Dealing Deadline: 4.00 pm in New York (Eastern Time) in the United States on the relevant

Dealing Day.

Valuation Point: 4.00 pm in New York (Eastern Time) in the United States.

**Settlement:** Three Business Days after the relevant Dealing Day for Share subscriptions.

Three Business Days from receipt by the Administrator of correct redemption

documentation for Share redemptions.

Business Day: A day on which the New York Stock Exchange is open for normal business or

any such other day as the Directors may determine and notify in advance to

Shareholders.

**Share Class Types:** See Summary of Shares table on the following page.

Fees & Expenses: See Summary of Shares table on the following page.

<sup>&</sup>lt;sup>59</sup> See the Base Prospectus for more detailed information.

## **SUMMARY OF SHARES:**

|  | Class<br>A   | Class<br>B                                 | Class<br>C   | Class<br>E                          | Class<br>F                     | Class<br>R                       | Class  | Class<br>X                                    | Class<br>Y  | Premier<br>Class  | S<br>Class                                     | LM<br>Class                             |
|--|--|--|--|-------------------------------------|--------------------------------|----------------------------------|--|---|---|---|--|---|
| Accumulating Share Classes   | Yes  | Yes  | Yes  | Yes                                 | Yes                            | Yes                              | Yes  | Yes   | Yes   | Yes   | Yes  | Yes                                     |
| Distributing Share<br>Classes<br>(other than Plus (e),<br>Plus (u) and Plus) | Yes  | Yes  | Yes  | Yes                                 | Yes                            | Yes                              | Yes  | Yes   | Yes   | Yes   | Yes  | Yes                                     |
| Frequency of Dividend Declarations   | Daily, mo<br>semi-ann                                      |  |  |                                     | ally, annı                     | ually (exc                       | ept for Cl                                       | ass B an                                      | d C Distri  | buting Shar   | es: daily,                                     | monthly                                 |
| Distributing Plus (e)<br>Share Classes                                       | Yes  | No   | No   | Yes                                 | Yes                            | Yes                              | Yes  | Yes   | Yes   | Yes   | Yes  | Yes                                     |
| Distributing Plus (u)<br>Share Classes                                       | No   | No   | No   | No                                  | No                             | No                               | No   | Yes   | Yes   | No  | No   | No                                      |
| Distributing Plus<br>Share Classes   | Yes  | No   | No   | Yes                                 | Yes                            | Yes                              | Yes  | Yes   | Yes   | Yes   | Yes  | Yes                                     |
| Frequency of<br>Dividend<br>Declarations                                     | Monthly,   | quarterly                                  | , semi-an  | nually and                          | d annually                     | y.                               | I  |   |   |   |  |   |
| FEES & EXPENSES  |  |  |  |                                     |                                |                                  |  |   |   |   |  |   |
| Initial Sales Charge   | 5.00%  | None                                       | None   | 2.50%                               | None                           | None                             | None   | None  | None  | None  | None   | None                                    |
| Contingent Deferred Sales Charges  | None   | 5.00%                                      | 1.00%  | None                                | None                           | None                             | 3.00%  | None  | None  | None  | None   | None                                    |
| Annual Management<br>Fee   | 1.50%  | 1.75%                                      | 2.00%  | 2.10%                               | 1.25%                          | 1.10%                            | 1.50%  | 1.00%   | 1.00%   | 1.00%   | 0.60%  | None                                    |
| Annual Shareholder<br>Services Fee   | 0.15%  | 0.15%                                      | 0.15%  | 0.15%                               | None                           | 0.15%                            | 0.15%  | 0.15%   | None  | None  | None   | None                                    |
| Annual Supplemental Distribution Fee   | None   | None                                       | None   | None                                | None                           | None                             | 1.00%  | None  | None  | None  | None   | None                                    |
| Annual<br>Administration and<br>Depositary Fee                               | 0.15%  | 0.15%                                      | 0.15%  | 0.15%                               | 0.15%                          | 0.15%                            | 0.15%  | 0.15%   | 0.15%   | 0.15%   | 0.15%  | 0.15%                                   |
| OTHER INFORMATIO   | N  |  |  |                                     |                                |                                  |  |   |   |   |  |   |
| Currency<br>Denomination   | Francs<br>(HKD);<br>(NZD);<br>Koruna<br>Share of<br>Some s | (CHF); J<br>Canadiar<br>Korean V<br>(CZK). | apanese n Dollars ( Von (KR) the curre ss letter t | Yen (JP'<br>(CAD); of<br>V); Polish | Y); Norwerfshore Chan Zloty (F | egian Kroninese rer<br>PLN), Sou | oner (NOI<br>nminbi (C<br>uth Africa<br>Currency | K); Swed<br>NH); Braz<br>n Rand (<br>are avai | ish Kronc<br>zilian Rea<br>ZAR); Hu<br>lable in u | stralian Doll<br>or (SEK); Ho<br>I (BRL); Nev<br>Ingarian For<br>Inhedged or<br>see Schedul | ong Kong<br>v Zealand<br>int (HUF)<br>hedged v | Dollars<br>Dollars<br>Czech<br>ersions. |
| Minimum<br>Subscription<br>Amounts   | Please   | refer to S                                 | chedule I  | X of the E                          | Base Pros                      | spectus.                         |  |   |   |   |  |   |
| Share Class<br>Eligibility &<br>Restrictions                                 | Please   | refer to S                                 | chedule \  | of the B                            | ase Pros                       | pectus.                          |  |   |   |   |  |   |
| Initial Offer Period   | 22 Febr  | uary 202                                   | 3 and sha  | all end at                          | 4.00 pm l                      | New York                         | (Eastern   | Time) or                                      |   | in at 9.00 a<br>st 2023 or s<br>3ank.   |  |   |
| Initial Offer Price  |  | refer to                                   |  | •                                   |                                |                                  |  |   |   |   | pany – N                                       | /linimum                                |

# Fund Supplement for the FTGF Western Asset Infrastructure Debt Fund

This Supplement is dated 21 February 2023.

This Supplement contains information specific to the FTGF Western Asset Infrastructure Debt Fund (the "Fund"), a sub-fund of Franklin Templeton Global Funds plc. The Company is an umbrella fund with segregated liability between sub-funds. This Supplement forms part of and should be read in conjunction with the latest Base Prospectus.

**INVESTMENT OBJECTIVE AND POLICIES**: Investors should note that an investment in the Fund should not constitute a substantial proportion of an investment portfolio and may not be appropriate for all investors.

The Fund's investment objective is to maximise total return consisting of income and capital appreciation.

The Fund invests at least 75% of its Net Asset Value in infrastructure debt securities (defined below) that are (i) rated Investment Grade at the time of purchase or if unrated deemed by the Investment Manager and Sub-Investment Managers (collectively "Western Asset") to be of comparable credit quality; and (ii) listed or traded on Regulated Markets (as set out in Schedule III of the Base Prospectus) located anywhere in the world. The types of debt securities in which the Fund may invest include securities issued or guaranteed by national governments (including STRIPS and inflation index-linked securities), their agencies, instrumentalities and political sub-divisions; securities of supranational organisations such as freely transferable promissory notes, bonds and debentures; corporate debt securities including freely transferable promissory notes, fixed and floating rate bonds, inflation indexlinked bonds, zero coupon bonds, debentures, non-convertible notes, commercial paper, certificates of deposit and bankers' acceptances issued by industrial, utility, or finance organisations; securitised participations in loans that are freely transferable securities; structured notes that are freely transferable securities; asset-backed securities structured as debt securities and Reverse Repurchase Agreements with debt securities as the underlying instruments (for efficient portfolio management purposes only and subject to the requirements of the Central Bank). The structured notes and in which the Fund may invest may contain embedded derivatives. The Fund may be leveraged as a result, subject to the overall leverage limits set forth below. The asset-backed securities in which the Fund may invest will not contain embedded derivatives.

The Fund may purchase unsecuritised participations in or assignments of floating rate mortgages or other commercial loans that are liquid and will provide for interest rate adjustments at least every 397 days and which may be secured by real estate or other assets. These participations may be interests in, or assignments of, the loan and may be acquired from banks or brokers that have made the loan or members of the lending syndicate. Such participations, combined with any other investments that are subject to Clause 2.1 in Schedule II.A. of the Base Prospectus, will not exceed 10% of the Net Asset Value of the Fund in the aggregate.

Infrastructure debt securities are debt securities issued (i) in order to fund infrastructure projects including, for example, rail, roads, distribution/transmission utilities (gas, electric, water), social housing, private finance initiative and public-private partnership projects, ports, airports, telecommunications networks, power generators/integrated utilities, telecommunication operators and renewable energy or (ii) by issuers with significant activities related to infrastructure projects.

The Fund may purchase infrastructure debt securities (listed above) that at the time of purchase are rated below Investment Grade or if unrated deemed by Western Asset to be of comparable quality, so long as such purchase would not cause more than 10% of the Fund's Net Asset Value to be comprised of investments that are rated below Investment Grade or if unrated deemed by Western Asset to be of comparable credit quality. If a security is downgraded after its purchase by the Fund, the Fund may continue to hold such security if Western Asset determines that it is in the best interests of the Fund and continues to be consistent with the Fund's investment objective. See Schedule IV of the Base Prospectus for more information on the ratings of the various NRSROs.

A maximum of 10% of the Fund's Net Asset Value may be invested in units or shares of other collective investment schemes within the meaning of Regulation 68(1)(e) of the UCITS Regulations.

The Fund may invest in securities denominated in any currency; however, the Fund will attempt to hedge all non-Pound Sterling positions to the Pound Sterling, so that the Fund is not exposed to any currencies other than the Pound Sterling. Due to changes in asset value and portfolio composition, the Fund may from time to time have exposure to currencies other than the Pound Sterling, but such exposure is not expected to exceed 5% of the Fund's Net Asset Value.

The Sub-Investment Managers may take full advantage of the entire range of maturities and durations when purchasing debt securities for the Fund, and may adjust the average duration of the Fund's portfolio investments from time to time, depending on their assessment of the relative yields of securities of different maturities and durations and their expectations of future changes in interest rates. Western Asset expects the average duration of the Fund's investment to range between 2 and 20 years, depending on Western Asset's forecast for interest rates and yields.

The Fund may invest in certain types of derivatives whether for investment purposes or the purposes of efficient portfolio management, as described in the "Investment Techniques and Instruments and Financial Derivative Instruments" section of the Base Prospectus, including options, futures and options on futures, swaps (including total return swaps) and forward currency exchange contracts. The Fund will not be leveraged in excess of 100% of its Net Asset Value. The Fund may take long positions (including derivatives) of up to 200% of its Net Asset Value, and the Fund may have short derivative positions of up to 100% of its Net Asset Value, as calculated using the commitment approach. Subject to these limits, the Fund is expected to be net long. The Fund may take long and short derivative positions on individual debt securities, indices (which meet the eligibility requirements of the Central Bank) comprised of the assets described in these policies, currencies and interest rates. However, the Fund will not take direct short positions on individual securities. To the extent that the Fund uses derivatives, and subject to the limit set out herein, it will do so to gain or hedge exposure to the investments, currencies and countries contemplated in these investment policies, or to adjust the average weighted duration of the Fund's portfolio.

The Fund's maximum exposure to total return swaps and SFTs, based on the notional value of such instruments, is 100% of its Net Asset Value. It is expected that the Fund will have exposure to these instruments in the range of 0% to 20% of its Net Asset Value.

Western Asset believes that inefficiencies exist in the debt market and create opportunities, which may include undervalued securities, out-of-favour securities and securities whose credit rating might be upgraded, that Western Asset seeks to exploit. In determining whether the Fund should invest in a particular debt security, Western Asset will consider factors such as: price, coupon and yield to maturity; Western Asset's assessment of the credit quality of the issuer; the issuer's available cash flow and the related coverage ratios; the property, if any, securing the debt obligation and the express terms of the obligation, including default and early redemption provisions.

Investors' attention is drawn to the section entitled "Further Information on the Securities in Which the Fund May Invest" in the Base Prospectus.

**BENCHMARK:** The Fund's benchmark index is the Bloomberg European Infrastructure Bond Index (Hedged) GBP (the "Benchmark"). The Fund is actively managed, and the Investment Manager is not constrained by the Benchmark. The Investment Manager has discretion in selecting investments within the Fund's objective and investment policies. The Benchmark is used for performance comparison purposes and by the Investment Manager in measuring and managing investment risk. The Fund's investments will include components of the Benchmark, although the weightings of the Fund's holdings may differ materially from those of the Benchmark and will normally include instruments not included in the Benchmark. The Investment Manager may overweight such investments in the Benchmark and include other non-Benchmark instruments which it considers to offer more attractive risk/reward characteristics and may underweight or not invest at all in other Benchmark investments which the Investment Manager considers less attractive.

**FUND CATEGORY:** Fixed Income Fund.

**PROFILE OF A TYPICAL INVESTOR:** The Fund could be a suitable investment for investors who are looking to invest in a fund that is seeking total return over the long term through income and capital appreciation and who are willing to accept fluctuations (sometimes significant) in the Net Asset Value per Share of the Fund during the short term.

### **PRIMARY RISKS:** The Fund's primary risks are:

- Risks of Debt Securities
  - Interest Rate Risk
  - o Liquidity Risk
  - o Credit Risk
  - Risk of Government Securities
  - o Risk of High Yield Securities
  - Risk of Rated and Unrated Securities
- Risks of Emerging Markets
- Custody and Settlement Risks
- Derivative Risks
- Risks of Mortgage-Backed Securities
- Risks of Asset-Backed Securities

For further explanation of the above primary risks and other risks associated with an investment in the Fund and in certain Share Classes, please refer to the "Risk Factors" section of the Base Prospectus.

**DERIVATIVE RISK MEASUREMENT METHODOLOGY:** Commitment approach.

**INVESTMENT MANAGER:** Western Asset Management Company Limited

**SUB-INVESTMENT MANAGERS:** Western Asset Management Company, LLC, Western Asset Management Company Distribuidora de Títulos e Varoles Mobiliarios Limitada, Western Asset Management Company Pte. Ltd and Western Asset Management Company Ltd.

BASE CURRENCY OF FUND: Pound Sterling.

### KEY INFORMATION FOR BUYING, SELLING AND EXCHANGING SHARES: 60

Dealing Deadline: 4.00 pm in New York (Eastern Time) in the United States on the relevant

Dealing Day.

Valuation Point: 4.00 pm in New York (Eastern Time) in the United States.

**Settlement:** Three Business Days after the relevant Dealing Day for Share subscriptions.

Three Business Days from receipt by the Administrator of correct redemption

documentation for Share redemptions.

Business Day: A day on which retail banks in London are open for normal business or any

such other day as the Directors may determine and notify in advance to

Shareholders.

**Share Class Types:** See Summary of Shares table on the following page.

**Fees & Expenses:** See Summary of Shares table on the following page.

<sup>&</sup>lt;sup>60</sup> See the Base Prospectus for more detailed information.

# **SUMMARY OF SHARES:**

|   | Class<br>A  | Class<br>B                                       | Class<br>C   | Class<br>E   | Class<br>F  | Class<br>R                                     | Class<br>T                                     | Class<br>X                                    | Premier<br>Class  | S<br>Class                                      | LM<br>Class                     |
|---|---|--|--|--|---|--|--|---|---|---|---------------------------------|
| Accumulating Share Classes                                | Yes   | Yes  | Yes  | Yes  | Yes   | Yes  | Yes  | Yes   | Yes   | Yes   | Yes                             |
| Distributing Share Classes (other than Plus (e) and Plus) | Yes   | Yes  | Yes  | Yes  | Yes   | Yes  | Yes  | Yes   | Yes   | Yes   | Yes                             |
| Frequency of Dividend Declarations                        | Daily, n  | nonthly, q                                       | uarterly, s  | semi-annı  | ually; ann  | ually.   |  |   |   |   |                                 |
| Distributing Plus (e) Share<br>Classes                    | Yes   | No   | No   | Yes  | Yes   | Yes  | Yes  | Yes   | Yes   | Yes   | Yes                             |
| Distributing Plus Share<br>Classes                        | Yes   | No   | No   | Yes  | Yes   | Yes  | Yes  | Yes   | Yes   | Yes   | Yes                             |
| Frequency of Dividend Declaration                         | Monthly   | , quarterl                                       | y, semi-a  | nnually a  | nd annua  | lly.   |  |   |   | 1   | •                               |
| FEES & EXPENSES   |   |  |  |  |   |  |  |   |   | 1   |                                 |
| Initial Sales Charge                                      | 5.00%   | None   | None   | 2.50%  | None  | None   | None   | None  | None  | None  | None                            |
| Contingent Deferred Sales<br>Charges                      | None  | 5.00%  | 1.00%  | None   | None  | None   | 3.00%  | None  | None  | None  | None                            |
| Annual Management Fee                                     | 1.00%   | 1.25%  | 1.50%  | 1.60%  | 0.55%   | 0.60%  | 1.00%  | 0.50%   | 0.30%   | 0.30%   | None                            |
| Annual Shareholder Services<br>Fee                        | 0.15%   | 0.15%  | 0.15%  | 0.15%  | None  | 0.15%  | 0.15%  | 0.15%   | None  | None  | None                            |
| Annual Supplemental<br>Distribution Fee                   | None  | None   | None   | None   | None  | None   | 1.00%  | None  | None  | None  | None                            |
| Annual Administration and Depositary Fee                  | 0.15%   | 0.15%  | 0.15%  | 0.15%  | 0.15%   | 0.15%  | 0.15%  | 0.15%   | 0.15%   | 0.15%   | 0.15%                           |
| OTHER INFORMATION   |   |  |  |  |   |  |  |   |   | <u></u>   | -                               |
| Currency Denomination                                     | Swiss F<br>Kong Do<br>(NZD); h<br>Share c<br>versions | rancs (Cl<br>ollars (HK<br>Korean W<br>lasses in | HF); Japa<br>D); Cana<br>on (KRW<br>the curre<br>hare clas | anese Ye<br>dian Dolla<br>); Polish 2<br>encies oth<br>s letter ty | n (JPY);<br>ars (CAD)<br>Zloty (PLN<br>ner than t | Norwegia<br>; offshore<br>N); Hunga<br>he Base | n Kroner<br>Chinese<br>Irian Forir<br>Currency | (NOK); s<br>renminbi<br>nt (HUF);<br>are avai | SD); Australi<br>Swedish Kro<br>i (CNH); Nev<br>Czech Korur<br>lable in unh<br>by variation - | onor (SEK<br>w Zealand<br>na (CZK).<br>edged or | (); Hong<br>d Dollars<br>hedged |
| Minimum Subscription<br>Amounts                           | Please r  | efer to So                                       | chedule IX   | K of the B   | ase Pros  | oectus.  |  |   |   |   |                                 |
| Share Class Eligibility & Restrictions                    | Please r  | efer to So                                       | chedule V  | of the Ba  | ase Prosp   | ectus.   |  |   |   |   |                                 |
| Initial Offer Period                                      | on 22 F   | ebruary 2  | 023 and  | shall end  | at 4.00 p   | om New \                                       | York (Eas                                      | tern Time                                     | I begin at 9.<br>e) on 21 Aug<br>ements of the  | just 2023                                       | or such                         |
| Initial Offer Price                                       | Please r<br>Subscrip                                  |  |  |  |   |  | itled "Adn                                     | ninistratio                                   | n of the Con  | npany – N                                       | /linimum                        |

# Fund Supplement for the FTGF Western Asset Multi-Asset Credit Fund

This Supplement is dated 21 February 2023.

This Supplement contains information specific to the FTGF Western Asset Multi-Asset Credit Fund (the "Fund"), a sub-fund of Franklin Templeton Global Funds plc. The Company is an umbrella fund with segregated liability between sub-funds. This Supplement forms part of and should be read in conjunction with the latest Base Prospectus.

INVESTMENT OBJECTIVE AND POLICIES: An investment in this Fund should not constitute a substantial proportion of an investment portfolio and may not be appropriate for all investors. The Fund's investment objective is to generate total return through income and capital appreciation.

The Fund seeks to achieve its investment objective by investing in a globally diverse portfolio of debt securities and derivatives that may provide exposure to debt securities, interest rates, currencies and indices. The Fund can allocate assets among all credit asset classes in the global market for fixed income securities, with no specified minimum or maximum investment in any one credit asset class. Credit asset classes refer to sub-sectors of the fixed income universe which have associated credit risk such as high yield securities, investment grade securities and non-agency mortgage backed securities. The Fund may invest in corporate debt securities such as freely transferable promissory notes, debentures, fixed and floating rate bonds, zero coupon bonds, non-convertible notes, contingent convertible bonds (a maximum of 10% of the Fund's Net Asset Value may be invested in contingent convertible bonds), credit-linked notes, commercial paper, certificates of deposit, and bankers' acceptances; Money Market Instruments; securitised participations in loans that are transferable securities; mortgage-backed and asset-backed securities that are structured as debt securities; and Reverse Repurchase Agreements with debt securities as the underlying instruments (for efficient portfolio management purposes only); debt securities issued or guaranteed by national governments and their agencies, instrumentalities and political sub-divisions; STRIPS and inflation index-linked securities; and debt securities of supranational organisations such as freely transferable promissory notes, bonds and debentures. Securitised participations in loans are listed securities and investment in such securities will be limited to 50% of the Fund's Net Asset Value.

In managing the Fund, the Investment Manager and Sub-Investment Managers (collectively, "Western Asset") employ a top-down and bottom-up investment strategy to select and allocate investments. The top-down component of the investment strategy consists of allocating investments based on the global investment outlook of senior investment professionals at Western Asset. The senior investment professionals consider economic fundamentals, corporate earnings, yield, valuations, volatility, correlation, investor sentiment, and flow of funds, among other factors when allocating investments in specific sectors and sub-sectors of the global economy. A sector may be high yield bonds, and a sub-sector may be high yield bonds in the "communications" industry, for example. The bottom-up component of the investment strategy consists of selecting investments using a collaborative approach by the investment professionals at Western Asset to identify issuers within specific economic sectors which offer the best investment opportunity based on Western Asset's view of relative value (i.e. which sectors offer the most attractive pricing) after considering issue, industry and portfolio risk.

Except to the extent permitted by the UCITS Regulations, the securities in which the sub-fund will invest will be listed or traded on a Regulated Market located anywhere in the world, including, without limit, in Emerging Market Countries, as set out in Schedule III of the Base Prospectus. The asset-backed securities, mortgage-backed securities, credit-linked notes and convertible securities in which the Fund may invest may contain embedded derivatives and/or leverage. The Fund may be leveraged as a result, subject to the overall leverage limits set forth below.

The Fund may invest in a combination of Investment Grade and below Investment Grade debt securities, although the Fund may invest without limits in debt securities rated below Investment Grade or if unrated deemed by Western Asset to be of comparable credit quality. Debt securities rated below Investment Grade are deemed by rating agencies to be predominantly speculative with respect to the issuer's capacity to pay interest and repay principal and may involve major risk of exposure to adverse

conditions. See Schedule IV of the Base Prospectus for more information on the ratings of the various NRSROs.

The Fund's investments may be denominated in any currency, and the Fund may or may not attempt to hedge exposure to any particular currency. Western Asset may retain exposure to particular currencies, through investments denominated in such currencies, to attempt to gain additional income in the event of favourable movements in the relevant currency exchange rate. Please see "Currency Transactions" section in the Base Prospectus for further information with respect to techniques and instruments which may be employed by the Fund.

Western Asset may take full advantage of the entire range of maturities and durations when purchasing debt securities for the Fund, and may adjust the average duration of the Fund's portfolio investments from time to time, depending on their assessment of the relative yields of securities of different maturities and durations and their expectations of future changes in interest rates. Western Asset expects the average duration of the Fund's investments to range between 0 and 10 years, depending on Western Asset's forecast for interest rates and yields.

The Fund may invest up to 10% of its Net Asset Value in convertible securities, equities and preferred shares. With the exception of preferred shares, the Fund will only hold equities directly pursuant to a conversion of a convertible bond or via a corporate action, although the Fund may purchase equity exchange-traded funds (subject to the 10% Net Asset Value limit on investment in other funds, as set out below).

The Fund may invest extensively in certain types of derivatives as described in the section of the Base Prospectus entitled "Investment Techniques and Instruments and Financial Derivative Instruments" for investment purposes and efficient portfolio management. Such instruments include options (including options on futures), forward currency exchange contracts, swaps (including total return swaps, interest rate swaps, index swaps, equity swaps, currency swaps, cross currency swaps, swaptions, credit default swaps and options on credit default swaps), warrants and futures. The Fund may hold long positions on individual debt securities, indices (including credit default swap and equity indices), currencies and/or interest rates. Short positions may be initiated on individual debt securities, indices (including credit default swap, volatility, and equity indices), interest rates and currencies. By their nature, all currency positions involve being long one currency and simultaneously short another currency. Short positions will be used primarily to hedge long positions held by the Fund, in order to try to provide some protection against downturns in the credit markets, but may also be used for investment purposes, where there is no corresponding long position held by the Fund. Whilst the Fund may hold net short derivative exposures to certain credit asset classes, the overall Fund will have a net long credit exposure. The Fund may take long positions in any of the asset types discussed in this paragraph and the foregoing paragraphs of these investment policies.

The Fund will not invest more than 10% of its Net Asset Value in derivatives (including long and short positions) on equities and equity indices. Equity indices are used in several ways. The Fund may take long exposure to equity indices to try to capture a diversified source of income, such as preferred shares, or as an efficient way to increase exposure to a credit market, particularly within a specific economic sector of the market. Furthermore, the Fund may take short exposure to equity indices to reduce exposure to a credit market to hedge a portion of the long credit exposure in the Fund. The equity indices that will be used to increase or decrease exposure to a credit market will be those demonstrating a high correlation to the relevant credit market.

The market risk of the Fund will be measured using the value-at-risk ("VaR") methodology. The absolute VaR of the Fund will not exceed 20% of the Fund's Net Asset Value. It is expected that under normal market conditions, the Fund's leverage, as calculated using the sum of the notionals of the derivatives held by the Fund (the "Notionals Approach"), will be less than 1000% of the Fund's Net Asset Value, with up to 300% of the Fund's Net Asset Value derived from short positions. Therefore, under normal market conditions, the Fund may hold long positions of up to 1100% of the Fund's Net Asset Value, and may hold short positions of up to 300% of the Fund's Net Asset Value. Under exceptional circumstances, it is expected that the Fund may be leveraged up to 2000% (using the Notionals Approach) of the Fund's Net Asset Value, with up to 600% of the Fund's Net Asset Value derived from short positions. Therefore, under exceptional circumstances, the Fund may hold long positions of up to

2100% of the Fund's Net Asset Value, and may hold short positions of up to 600% of the Fund's Net Asset Value.

Exceptional circumstances may include periods characterised by (i) lack of liquidity, particularly in securities listed, traded or dealt on a Regulated Market, causing Western Asset to seek exposure in derivatives markets; (ii) volatility where Western Asset seeks to hedge or be opportunistic while respecting the investment policies and restrictions applicable to the Fund; or (iii) imperfect correlations and unanticipated market conditions. If the Fund uses a high amount of leverage, especially the higher amount permitted in exceptional circumstances, it may have greater losses that would have occurred absent the high leverage. Investors should note that VaR is a risk measurement tool that makes certain assumptions, which could prove wrong, and has inherent limitations. Funds using VaR may still have substantial losses. The calculation of the absolute VaR is carried out daily. In applying the VaR method, the following quantitative standards are used: the "one-tailed" confidence level is 99%; the holding period is 20 days; and the historical observation period is longer than one year. For further information in relation to the VaR methodology and the associated parameters, please see the section entitled "Investment Techniques and Instruments and Financial Derivative Instruments" in the Base Prospectus.

If the Fund uses a high amount of leverage, it may have greater losses than would have occurred absent the high leverage. Derivatives, in general, involve special risks and costs and may result in losses to the Fund. For a fuller description of the risks involved, please see the section entitled "Risk Factors" in the Base Prospectus.

The Fund's maximum exposure to total return swaps and SFTs, based on the notional value of such instruments, is 100% of its Net Asset Value. It is expected that the Fund will have exposure to these instruments in the range of 0% to 20% of its Net Asset Value.

The Fund may invest up to 10% of its Net Asset Value in units or shares of other UCITS or other collective investment schemes within the meaning of Regulation 68(1)(e) of the UCITS Regulations, including open-ended exchange traded funds (including equity exchange traded funds). Any such investments in collective investment schemes will be made to gain exposure to the investments contemplated in these investment policies.

The Fund may purchase unsecuritised participations in or assignments of floating rate mortgages or other commercial loans that are liquid and will provide for interest rate adjustments at least every 397 days and which may be secured by real estate or other assets. These participations may be interests in, or assignments of, the loan and may be acquired from banks or brokers that have made the loan or members of the lending syndicate. Such participations, combined with any other investments that are subject to Clause 2.1 in Schedule II.A. of the Base Prospectus, will not exceed 10% of the Net Asset Value of the Fund in the aggregate.

The Fund may invest up to 10% of its Net Asset Value in securities issued by Russian issuers.

Due to the investment policies of the Fund, it may have particularly volatile performance.

Investors' attention is drawn to the section entitled "Further Information on the Securities in Which the Funds May Invest" in the Base Prospectus.

**BENCHMARK:** The Fund does not have a benchmark index. The Fund is actively managed. The Investment Manager has discretion in selecting investments within the Fund's objective and investment policies.

**FUND CATEGORY:** Fixed Income Fund.

**PROFILE OF A TYPICAL INVESTOR:** The Fund could be a suitable investment for investors who are looking to invest in a fund that is seeking total return through income and capital appreciation.

### **PRIMARY RISKS:** The Fund's primary risks are:

- Risks of Debt Securities
  - o Interest Rate Risk
  - o Liquidity Risk
  - o Credit Risk
  - o Risk of Government Securities
  - o Risk of High Yield Securities
  - Risk of Rated and Unrated Securities
- Risks of Mortgage-Backed Securities
- Risks of Asset-Backed Securities
- Risks of Non-Publicly Traded and Rule 144A Securities
- Risks of Emerging Markets
- Eurozone Risks
- · Custody and Settlement Risks
- Currency Risks
- Derivatives Risks
- Risks of Convertible Securities

### **DERIVATIVE RISK MEASUREMENT METHODOLOGY:** Value at risk.

**INVESTMENT MANAGER:** Western Asset Management Company Limited

**SUB-INVESTMENT MANAGERS:** Western Asset Management Company, LLC, Western Asset Management Company Distribuidora de Títulos e Varoles Mobiliarios Limitada, Western Asset Management Company Pte. Ltd and Western Asset Management Company Ltd.

**BASE CURRENCY OF FUND: US Dollar** 

### KEY INFORMATION FOR BUYING, SELLING AND EXCHANGING SHARES:61

Dealing Deadline: 4.00 pm in New York (Eastern Time) in the United States on the relevant

Dealing Day.

Valuation Point: 4.00 pm in New York (Eastern Time) in the United States.

**Settlement:** Three Business Days after the relevant Dealing Day for Share subscriptions.

Three Business Days from receipt by the Administrator of correct redemption

documentation for Share redemptions.

Business Day: A day on which the New York Stock Exchange is open for normal business or

any such other day as the Directors may determine and notify in advance to

Shareholders.

**Share Class Types:** See Summary of Shares table on the following page.

**Fees & Expenses:** See Summary of Shares table on the following page.

\_

<sup>&</sup>lt;sup>61</sup> See the Base Prospectus for more detailed information.

## **SUMMARY OF SHARES:**

| SHARE CLASSES AV   |   |  |   |   |   |   |  |   |  |                       |                                     |
|--|---|--|---|---|---|---|--|---|--|-----------------------|-------------------------------------|
|  | Class<br>A                                      | Class<br>B                                       | Class<br>C  | Class<br>E  | Class<br>F  | Class<br>R                                      | Class<br>T   | Class<br>X  | Premier<br>Class   | S<br>Class            | LM<br>Class                         |
| Accumulating Share Classes   | Yes   | Yes  | Yes   | Yes   | Yes   | Yes   | Yes  | Yes   | Yes  | Yes                   | Yes                                 |
| Distributing Share<br>Classes<br>(other than Plus (e)<br>and Plus) | Yes   | Yes  | Yes   | Yes   | Yes   | Yes   | Yes  | Yes   | Yes  | Yes                   | Yes                                 |
| Frequency of Dividend Declarations                                 | Daily, m  | onthly, qu                                       | uarterly, s   | emi-annua   | ally, annua   | ally.   |  |   |  |                       |                                     |
| Distributing Plus (e)<br>Share Classes                             | Yes   | No   | No  | Yes   | Yes   | Yes   | Yes  | Yes   | Yes  | Yes                   | Yes                                 |
| Distributing Plus<br>Share Classes                                 | Yes   | No   | No  | Yes   | Yes   | Yes   | Yes  | Yes   | Yes  | Yes                   | Yes                                 |
| Frequency of Dividend Declarations                                 | Monthly   | , quarterly                                      | /, semi-ar  | nually an   | d annually  | /.  |  |   |  |                       |                                     |
| FEES & EXPENSES  |   |  |   |   |   |   |  |   |  |                       |                                     |
| Initial Sales Charge   | 5.00%   | None   | None  | 2.50%   | None  | None  | None   | None  | None   | None                  | None                                |
| Contingent Deferred Sales Charges                                  | None  | 5.00%  | 1.00%   | None  | None  | None  | 3.00%  | None  | None   | None                  | None                                |
| Annual Management<br>Fee   | 1.25%   | 1.50%  | 1.75%   | 1.85%   | 0.80%   | 0.75%   | 1.25%  | 0.625%  | 0.60%  | 0.40%                 | None                                |
| Annual Shareholder<br>Services Fee                                 | 0.15%   | 0.15%  | 0.15%   | 0.15%   | None  | 0.15%   | 0.15%  | 0.15%   | None   | None                  | None                                |
| Annual Supplemental Distribution Fee                               | None  | None   | None  | None  | None  | None  | 1.00%  | None  | None   | None                  | None                                |
| Annual Administration and Depositary Fee                           | 0.15%   | 0.15%  | 0.15%   | 0.15%   | 0.15%   | 0.15%   | 0.15%  | 0.15%   | 0.15%  | 0.15%                 | 0.15%                               |
| OTHER INFORMATION  | ١   |  |   |   |   |   |  |   |  |                       |                                     |
| Currency<br>Denomination   | Francs<br>(HKD);<br>(KRW);<br>Share c<br>Some s | (CHF); Ja<br>Canadian<br>Polish Zlo<br>lasses in | panese Y<br>Dollars (O<br>oty (PLN);<br>the currer<br>s letter ty | 'en (JPY)<br>CAD); offs<br>Hungaria<br>ncies othe | ; Norwegi<br>hore Chin<br>n Forint (I<br>r than the | an Kroner<br>ese renmi<br>HUF); Cze<br>Base Cur | · (NOK); Sinbi (CNH);<br>ech Koruna<br>rency are a | wedish Kro<br>New Zeala<br>(CZK).<br>available in | Australian D<br>nor (SEK);<br>and Dollars (<br>unhedged (<br>- see Sched | Hong Kor<br>(NZD); Ko | ng Dollars<br>rean Won<br>versions. |
| Minimum Subscription<br>Amounts                                    | Please  | refer to So                                      | chedule IX  | of the Ba   | ase Prosp   | ectus.  |  |   |  |                       |                                     |
| Share Class Eligibility & Restrictions                             | Please  | refer to So                                      | chedule V   | of the Ba   | se Prospe   | ectus.  |  |   |  |                       |                                     |
| Initial Offer Period   | 22 Febr   | uary 2023  | 3 and shall   | ll end at 4                                       | .00 pm Ne   | ew York (E                                      | Eastern Tir  | ne) on 21 A                                       | egin at 9.00<br>august 2023<br>entral Bank                               | or such o             |                                     |
| Initial Offer Price  |   |  |   | n of the I  |   |   | ntitled "Ad  | ministration                                      | of the Co  | mpany –               | Minimum                             |

# Fund Supplement for the FTGF Western Asset Short-Dated High Yield Fund

This Supplement is dated 21 February 2023.

This Supplement contains information specific to the FTGF Western Asset Short-Dated High Yield Fund (the "Fund"), a sub-fund of Franklin Templeton Global Funds plc. The Company is an umbrella fund with segregated liability between sub-funds. This Supplement forms part of and should be read in conjunction with the latest Base Prospectus.

**INVESTMENT OBJECTIVE AND POLICIES**: Investors should note that an investment in the Fund should not constitute a substantial proportion of an investment portfolio and may not be appropriate for all investors.

The Fund's investment objective is to maximise total return consisting of income and capital appreciation.

The Fund invests at least 70% of its Net Asset Value in debt securities of US issuers that are (i) denominated in US Dollars, (ii) rated below Investment Grade at the time of purchase or if unrated deemed by a Sub-Investment Manager to be of comparable credit quality, and (iii) listed or traded on Regulated Markets listed in Schedule III of the Base Prospectus and located in the United States. Higher yields are generally available from securities rated below Investment Grade, and unrated securities of equivalent quality. Debt securities rated below Investment Grade are deemed by these agencies to be predominantly speculative with respect to the issuer's capacity to pay interest and repay principal and may involve major risk of exposure to adverse conditions. The Fund may invest in debt securities rated as low as C by S&P or the equivalent by another NRSRO, which ratings indicate that the obligations are highly speculative and may be in danger of default as to principal and interest. The Investment Manager and Sub-Investment Manager (collectively, "Western Asset") do not rely solely on the ratings of rated securities in making investment decisions but also evaluates other economic and business factors affecting the issuer, such as (a) the general economic outlook; (b) the outlook for the issuer's industry; (c) the predictability of the issuer's operating margin; and (d) the issuer's competition. The Fund may also invest in unrated securities.

The types of debt securities in which the Fund may invest include: debt securities issued or guaranteed by national governments, their agencies, instrumentalities and political sub-divisions; debt securities of supranational organisations such as freely transferable promissory notes, bonds and debentures; corporate debt securities, including freely transferable promissory notes, bonds, debentures, convertible and non-convertible notes, commercial paper, certificates of deposits and bankers acceptances issued by industrial, utility, finance, commercial banking or bank holding company organisations; securitised participations in loans that are freely transferable securities; Reverse Repurchase Agreements with debt securities as the underlying instruments (for efficient portfolio management purposes only and subject to the requirements of the Central Bank); Yankee dollar instruments (including senior and subordinated notes); and rule 144A securities. These debt securities may contain any type of interest rate payment or reset terms, including fixed rate, adjustable rate, zero coupon, contingent, deferred, payment-in-kind and those with auction rate features.

Subject to the above, the Fund may invest up to 30% of its Net Asset Value in debt securities of non-US Issuers located in Developed Countries and Emerging Market Countries.

A maximum of 10% of the Fund's Net Asset Value may be invested in convertible debt securities and/or debt securities with an option to acquire equity securities. Up to 10% of the Fund's Net Asset Value may be invested in preferred shares or other equity securities, including warrants. A maximum of 10% of the Fund's Net Asset Value may be invested in units or shares of other collective investment schemes within the meaning of Regulation 68(1)(e) of the UCITS Regulations. Up to 10% of the Fund's Net Asset Value may be invested in non-publicly traded debt securities, including Regulation S and Rule 144A securities.

The Fund will attempt to hedge all non-US Dollar positions to the US Dollar, so that the Fund is not exposed to any currencies other than the US Dollar. Due to changes in asset value and portfolio

composition, the Fund may from time to time have exposure to currencies other than the US Dollar, but such exposure is not expected to exceed 5% of the Fund's Net Asset Value.

The Fund may purchase unsecuritised participations in or assignments of floating rate mortgages or other commercial loans that are liquid and will provide for interest rate adjustments at least every 397 days and which may be secured by real estate or other assets. These participations may be interests in, or assignments of, the loan and may be acquired from banks or brokers that have made the loan or members of the lending syndicate. Such participations, combined with any other investments that are subject to Clause 2.1 in Schedule II.A. of the Base Prospectus, will not exceed 10% of the Net Asset Value of the Fund in the aggregate.

In purchasing securities for the Fund, Western Asset may, subject to the limitation set forth below, take full advantage of the entire range of maturities and durations, and may adjust the average maturity or duration of the investments held by the Fund from time to time, depending on their assessment of the relative yields of securities of different maturities and durations and their expectations of future changes in interest rates. The average weighted duration including derivative positions of the Fund's portfolio holdings is generally expected to range between 1 year and 3 years depending on Western Asset's forecast for interest rates and yields. It is also expected that, under normal market conditions, at least 80% of the Fund's Net Asset Value, measured at the time of purchase, will be invested in securities with a final maturity of seven years or less.

The Fund may invest (whether for investment purposes or the purposes of efficient portfolio management) in certain types of derivatives, as described in the "Investment Techniques and Instruments and Financial Derivative Instruments" section of the Base Prospectus, including options, futures and options on futures, swaps, including total return and credit default swaps, and forward currency exchange contracts. To the extent that the Fund uses financial derivative instruments, and subject to the limit set out herein, it will do so to gain or hedge exposure to the investments and countries contemplated in these investment policies, or to adjust the average weighted duration of the Fund's portfolio. The Fund will not be leveraged in excess of 100% of its Net Asset Value. The Fund may have long positions (including derivatives) of up to 200% of its Net Asset Value, and the Fund may have short derivative positions of up to 100% of its Net Asset Value, as calculated using the commitment approach. Subject to these limits, the Fund is expected to be net long. The Fund may take long and short derivative positions on individual debt securities, indices (which meet the eligibility requirements of the Central Bank) comprised of the assets described in these policies, currencies and interest rates. However, the Fund will not take direct short positions on individual securities.

The Fund's maximum exposure to total return swaps and SFTs, based on the notional value of such instruments, is 100% of its Net Asset Value. It is expected that the Fund will have exposure to these instruments in the range of 0% to 20% of its Net Asset Value.

Western Asset believes that inefficiencies exist in the debt market and create opportunities, which may include undervalued securities, out-of-favour securities and securities whose credit rating might be upgraded, that Western Asset seeks to exploit. In determining whether the Fund should invest in a particular debt security, Western Asset will consider factors such as: price, coupon and yield to maturity; Western Asset's assessment of the credit quality of the issuer; the issuer's available cash flow and the related coverage ratios; the property, if any, securing the debt obligation and the express terms of the obligation, including default and early redemption provisions.

Investors' attention is drawn to the section entitled "Further Information on the Securities in Which the Fund May Invest" in the Base Prospectus.

**BENCHMARK:** The Fund's benchmark index is the Bloomberg US High Yield 1-5 Years Cash Pay -2% Issuer Capped Index (the "Benchmark"). The Fund is actively managed, and the Investment Manager is not constrained by the Benchmark. The Investment Manager has discretion in selecting investments within the Fund's objective and investment policies. The Benchmark is used for performance comparison purposes and by the Investment Manager in measuring and managing investment risk. The Fund's investments will include components of the Benchmark, although the weightings of the Fund's holdings may differ materially from those of the Benchmark and will normally include instruments not included in the Benchmark. The Investment Manager may overweight such investments in the Benchmark and include other non-Benchmark instruments which it considers to offer

more attractive risk/reward characteristics and may underweight or not invest at all in other Benchmark investments which the Investment Manager considers less attractive.

FUND CATEGORY: Fixed Income Fund.

**PROFILE OF A TYPICAL INVESTOR:** The Fund could be a suitable investment for investors who are looking to invest in a fund that is seeking a high level of current income and who are willing to accept fluctuations (sometimes significant) in the Net Asset Value per Share of the Fund.

### PRIMARY RISKS: The Fund's primary risks are:

- Risks of Debt Securities
  - Interest Rate Risk
  - o Liquidity Risk
  - o Credit Risk
  - Risk of High Yield Securities
  - Risk of Rated and Unrated Securities
- Risks of Asset-Backed Securities
- Concentration Risk
- Currency Risks

**DERIVATIVE RISK MEASUREMENT METHODOLOGY:** Commitment approach.

**INVESTMENT MANAGER:** Western Asset Management Company Limited.

SUB-INVESTMENT MANAGER: Western Asset Management Company, LLC

BASE CURRENCY OF FUND: US Dollar.

KEY INFORMATION FOR BUYING, SELLING AND EXCHANGING SHARES:62

Dealing Deadline: 4.00 pm in New York (Eastern Time) in the United States on the relevant

Dealing Day.

**Valuation Point:** 4.00 pm in New York (Eastern Time) in the United States.

**Settlement:** Three Business Days after the relevant Dealing Day for Share subscriptions.

Three Business Days from receipt by the Administrator of correct redemption

documentation for Share redemptions.

Business Day: A day on which the New York Stock Exchange is open for normal business or

any such other day as the Directors may determine and notify in advance to

Shareholders.

**Share Class Types:** See Summary of Shares table on the following page.

**Fees & Expenses:** See Summary of Shares table on the following page.

\_

<sup>&</sup>lt;sup>62</sup> See the Base Prospectus for more detailed information.

# **SUMMARY OF SHARES:**

| SHARE CLASSES AVAIL  | ABLE  |  |  |  |   |   |   |   |   |                         |                                 |
|--|---|--|--|--|---|---|---|---|---|-------------------------|---------------------------------|
|  | Class<br>A  | Class<br>B                                       | Class<br>C   | Class<br>E   | Class<br>F  | Class<br>R                                      | Class T   | Class X   | Premier<br>Class  | S<br>Class              | LM<br>Class                     |
| Accumulating Share Classes   | Yes   | Yes  | Yes  | Yes  | Yes   | Yes   | Yes   | Yes   | Yes   | No                      | Yes                             |
| Distributing Share<br>Classes<br>(other than Plus (e) and<br>Plus) | Yes   | Yes  | Yes  | Yes  | Yes   | Yes   | Yes   | Yes   | Yes   | No                      | Yes                             |
| Frequency of Dividend Declarations                                 | Daily, n  | nonthly, q                                       | uarterly, s  | emi-annu   | ally, annua   | ally.   |   |   |   |                         |                                 |
| Distributing Plus (e)<br>Share Classes                             | Yes   | No   | No   | Yes  | Yes   | Yes   | Yes   | Yes   | Yes   | No                      | Yes                             |
| Distributing Plus Share<br>Classes                                 | Yes   | No   | No   | Yes  | Yes   | Yes   | Yes   | Yes   | Yes   | No                      | Yes                             |
| Frequency of Dividend Declarations                                 | Monthly   | , quarterly                                      | , semi-an  | nually and   | d annually  |   |   |   |   |                         |                                 |
| FEES & EXPENSES  |   |  |  |  |   |   |   |   |   |                         |                                 |
| Initial Sales Charge   | 5.00%   | None   | None   | 2.50%  | None  | None  | None  | None  | None  | N/A                     | None                            |
| Contingent Deferred Sales Charges                                  | None  | 5.00%  | 1.00%  | None   | None  | None  | 3.00%   | None  | None  | N/A                     | None                            |
| Annual Management Fee  | 1.15%   | 1.40%  | 1.65%  | 1.75%  | 0.70%   | 0.75%   | 1.15%   | 0.575%  | 0.45%   | N/A                     | None                            |
| Annual Shareholder<br>Services Fee                                 | 0.15%   | 0.15%  | 0.15%  | 0.15%  | None  | 0.15%   | 0.15%   | 0.15%   | None  | N/A                     | None                            |
| Annual Supplemental Distribution Fee                               | None  | None   | None   | None   | None  | None  | 1.00%   | None  | None  | N/A                     | None                            |
| Annual Administration and Depositary Fee                           | 0.15%   | 0.15%  | 0.15%  | 0.15%  | 0.15%   | 0.15%   | 0.15%   | 0.15%   | 0.15%   | N/A                     | 0.15%                           |
| OTHER INFORMATION  |   |  |  |  |   |   |   |   |   |                         |                                 |
| Currency Denomination  | Francs<br>(HKD); (<br>(KRW);<br>Share c<br>Some s | (CHF); Ja<br>Canadian<br>Polish Zlo<br>lasses in | panese Y<br>Dollars (Coty (PLN);<br>the currents letter ty | 'en (JPY)<br>CAD); offs<br>Hungarian<br>ncies othe | ; Norwegi<br>hore Chin<br>n Forint (F<br>r than the | an Kroner<br>ese renmi<br>IUF); Cze<br>Base Cur | r (NOK); Sw<br>inbi (CNH);<br>ch Koruna (<br>rrency are a | vedish Kron<br>New Zealar<br>CZK).<br>vailable in u | ustralian Do<br>or (SEK); H<br>ad Dollars (N<br>unhedged or<br>see Schedu | long Kong<br>IZD); Kore | Dollars<br>ean Won<br>versions. |
| Minimum Subscription<br>Amounts                                    | Please r  | efer to So                                       | chedule IX   | of the Ba  | se Prospe   | ectus.  |   |   |   |                         |                                 |
| Share Class Eligibility & Restrictions                             | Please r  | efer to So                                       | chedule V  | of the Bas   | se Prospe   | ctus.   |   |   |   |                         |                                 |
| Initial Offer Period   | 22 Febr   | uary 2023  | and shall  | end at 4.  | 00 pm Ne  | w York (Ea                                      | astern Time   |   | gin at 9.00<br>ust 2023 or<br>Bank.                                       |                         |                                 |
| Initial Offer Price  |   |  | he section<br>unts and l                                   |  |   | spectus e                                       | entitled "Adr   | ministration  | of the Con  | npany – N               | Minimum                         |

# Fund Supplement for the Legg Mason Western Asset Short Duration High Income Bond Fund

This Supplement is dated 21 February 2023.

This Supplement contains information specific to the Legg Mason Western Asset Short Duration High Income Bond Fund (the "Fund"), a sub-fund of Franklin Templeton Global Funds plc. The Company is an umbrella fund with segregated liability between sub-funds. This Supplement forms part of and should be read in conjunction with the latest Base Prospectus.

This Fund is closed to new subscriptions (including conversions into the Fund) and is in the process of being terminated.

**INVESTMENT OBJECTIVE AND POLICIES:** The Fund's investment objective is to provide a high level of current income.

The Fund invests at least 80% of its Net Asset Value in high-yielding debt securities and instruments (either directly or indirectly via investment in other collective investment schemes that primarily invest in such securities, subject to restrictions herein) that are (i) denominated in US Dollars and currencies of a variety of other Developed Countries and (ii) listed or traded on Regulated Markets as set out in Schedule III of the Base Prospectus. Such high-yielding debt securities and instruments include: (i) corporate debt securities, including (a) freely transferable promissory notes, (b) debentures, (c) bonds (including zero coupon bonds), (d) convertible and non-convertible notes, (e) contingent convertible bonds (a maximum of 10% of the Fund's Net Asset Value may be invested in contingent convertible bonds), (f) credit-linked notes, (g) commercial paper, (h) certificates of deposits, and (i) bankers acceptances issued by industrial, utility, finance, commercial banking or bank holding company organisations: (ii) structured notes that are transferable securities, whose underlying exposure may be to fixed income securities; (iii) mortgage-backed securities; (iv) asset-backed securities; and (v), subject to the restrictions set out below, unsecuritised participations in or assignments of floating rate mortgages or other commercial loans that are liquid and will provide for interest rate adjustments at least every 397 days and which may be secured by real estate or other assets, provided that the Fund invests at least two thirds of its Net Asset Value in non-convertible debt securities. The credit-linked notes in which the Fund invests may contain embedded derivatives and/or leverage, and the Fund may be leveraged as a result, subject to the overall leverage limits set forth below.

Higher yields are generally available from securities rated below Investment Grade, or unrated securities of equivalent quality. Debt securities rated below Investment Grade are deemed by NRSROs to be predominantly speculative with respect to the issuer's capacity to pay interest and repay principal and may involve major risk of exposure to adverse conditions. The Fund may invest in debt securities rated as low as D by S&P or the equivalent by another NRSRO, which ratings indicate that the obligations are highly speculative and may be in default or in danger of default as to principal and interest. The Investment Manager and Sub-Investment Manager (collectively, "Western Asset") do not rely solely on the ratings of rated securities in making investment decisions but also evaluate other economic and business factors affecting the issuer. Investors should note that an investment in the Fund should not constitute a substantial proportion of an investment portfolio and may not be appropriate for all investors.

The Fund's remaining assets may be invested in the following types of securities that are listed or traded on Regulated Markets: debt securities rated Investment Grade, or unrated securities deemed by Western Asset to be of equivalent quality; preferred shares and other open ended collective investment schemes within the meaning of Regulation 68(1)(e) of the UCITS Regulations, as well as cash and Money Market Instruments.

As restrictions to the foregoing, the Fund may not invest more than 10% of its Net Asset Value, respectively, in: (i) structured notes that are transferable securities; (ii) mortgage-backed securities; and (iii) asset-backed securities. Further, the Fund does not intend to invest more than 10% of its Net Asset

Value in debt securities issued by or guaranteed by any single sovereign issuer (including its government, public or local authority) which is rated below Investment Grade or unrated.

The Fund is a global fund and is not confined to investing in any specific country or region. While not a major strategy of the Fund, the Fund may, when opportunities arise that Western Asset determines will further the investment objective of the Fund, also invest up to 30% of its Net Asset Value in debt securities of issuers domiciled in Emerging Market Countries.

A maximum of 10% of the Fund's Net Asset Value may be invested in units or shares of open-ended collective investment schemes within the meaning of Regulation 68(1)(e) of the UCITS Regulations.

It is expected that the Fund will maintain an average portfolio duration of between zero and three years depending on Western Asset's forecast for interest rates and yields. However, the Fund may invest in individual securities of any duration.

The Fund may purchase unsecuritised participations in or assignments of floating rate mortgages or other commercial loans that are liquid and will provide for interest rate adjustments at least every 397 days and which may be secured by real estate or other assets. These participations may be interests in, or assignments of, the loan and may be acquired from banks or brokers that have made the loan or members of the lending syndicate. Such participations, combined with any other investments that are subject to Clause 2.1 in Schedule II.A. of the Base Prospectus, will not exceed 10% of the Net Asset Value of the Fund in the aggregate.

The Fund will not invest in equity securities, including warrants, except (1) for preferred shares, provided that not more than 10% of the Fund's Net Asset Value may be invested in preferred shares and (2) equity securities acquired via conversions of convertible debt securities or via corporate actions of issuers (such as issuing equities to replace previously issued debt securities).

The Fund may invest in certain types of derivatives, as described in the "Investment Techniques and Instruments and Financial Derivative Instruments" section of the Base Prospectus, including options, futures and options on futures, swaps (including total return swaps) and options on swaps, and forward currency exchange contracts. The Fund may be leveraged up to 100% of its Net Asset Value as a result of its use of derivatives. The Fund may have long positions (including derivatives) of up to 140% of its Net Asset Value, and the Fund may have short derivative positions of up to 40% of its Net Asset Value, as calculated using the commitment approach. Subject to these limits, the Fund is expected to be net long. The Fund may take long and short derivative positions on individual debt securities, indices (which meet the eligibility requirements of the Central Bank) comprised of the assets described in these policies, currencies and interest rates. However, the Fund will not take direct short positions on individual securities.

The Fund may have exposure to Reverse Repurchase Agreements for efficient portfolio management purposes and subject to the requirements of the Central Bank. The Fund's maximum exposure to total return swaps and SFTs, based on the notional value of such instruments, is 100% of its Net Asset Value. It is expected that the Fund will have exposure to these instruments in the range of 0% to 20% of its Net Asset Value.

The Fund typically will purchase a corporate debt security if the yield and, to a lesser extent, the potential for capital appreciation, of the debt security are sufficiently attractive in light of the risks of ownership of the debt security.

Western Asset believes that inefficiencies exist in the debt market and create opportunities, which may include undervalued securities, out-of-favour securities and securities whose credit rating might be upgraded, that Western Asset seeks to exploit. In determining whether the Fund should invest in a particular debt security, Western Asset will consider factors such as: price, coupon and yield to maturity; Western Asset's assessment of the credit quality of the issuer; the issuer's available cash flow and the related coverage ratios; the property, if any, securing the debt obligation and the express terms of the obligation, including default and early redemption provisions. Western Asset also will review the ratings, if any, assigned to the securities by Moody's, S&P or other NRSRO. Western Asset's judgment as to credit quality of a debt security may differ, however, from that suggested by the ratings published by various NRSROs.

Investors' attention is drawn to the section entitled "Further Information on the Securities in Which the Funds May Invest" in the Base Prospectus.

**BENCHMARK:** The Fund's benchmark index is the Bloomberg US High Yield 1-5 Years Cash Pay Index 2% constrained (the "Benchmark"). The Fund is actively managed, and the Investment Manager is not constrained by the Benchmark. The Investment Manager has discretion in selecting investments within the Fund's objective and investment policies. The Benchmark is used for performance comparison purposes and by the Investment Manager in measuring and managing investment risk. The Fund's investments will include components of the Benchmark, although the weightings of the Fund's holdings may differ materially from those of the Benchmark and will normally include instruments not included in the Benchmark. The Investment Manager may overweight such investments in the Benchmark and include other non-Benchmark instruments which it considers to offer more attractive risk/reward characteristics and may underweight or not invest at all in other Benchmark investments which the Investment Manager considers less attractive.

FUND CATEGORY: Fixed Income Fund.

**PROFILE OF A TYPICAL INVESTOR:** The Fund could be a suitable investment for investors who are looking to invest in a fund that is seeking a high level of current income and who are willing to accept fluctuations (sometimes significant) in the Net Asset Value per Share of the Fund.

### **PRIMARY RISKS:** The Fund's primary risks are:

- Risks of Debt Securities
  - o Interest Rate Risk
  - o Liquidity Risk
  - o Credit Risk
  - o Risk of High Yield Securities
  - Risk of Rated and Unrated Securities
- Risks of Asset-Backed Securities
- Currency Risks
- Risks of Convertible Securities

**DERIVATIVE RISK MEASUREMENT METHODOLOGY:** Commitment approach.

**INVESTMENT MANAGER:** Western Asset Management Company Limited.

SUB-INVESTMENT MANAGER: Western Asset Management Company, LLC

BASE CURRENCY OF FUND: US Dollar.

### KEY INFORMATION FOR BUYING. SELLING AND EXCHANGING SHARES: 63

Dealing Deadline: 4.00 pm in New York (Eastern Time) in the United States on the relevant

Dealing Day.

Valuation Point: 4.00 pm in New York (Eastern Time) in the United States.

**Settlement:** Three Business Days after the relevant Dealing Day for Share subscriptions.

Three Business Days from receipt by the Administrator of correct redemption

documentation for Share redemptions.

Business Day: A day on which the New York Stock Exchange is open for normal business or

any such other day as the Directors may determine and notify in advance to

Shareholders.

**Share Class Types:** See Summary of Shares table on the following page.

-

<sup>&</sup>lt;sup>63</sup> See the Base Prospectus for more detailed information.

Fees & Expenses: See Summary of Shares table on the following page.

# **SUMMARY OF SHARES:**

| SHARE CLASSES AVAILA   | ABLE                                    |  |             |            |            |            |             |  |            |             |
|--|---|--|-------------|------------|------------|------------|-------------|--|------------|-------------|
|  | Class<br>A                              | Class<br>B   | Class<br>C  | Class<br>E | Class<br>F | Class<br>R | Class<br>X  | Premier<br>Class                             | S<br>Class | LM<br>Class |
| Accumulating Share Classes   | Yes                                     | Yes  | Yes         | Yes        | Yes        | Yes        | Yes         | Yes  | Yes        | Yes         |
| Distributing Share<br>Classes<br>(other than Plus (e) and<br>Plus) | Yes                                     | Yes  | Yes         | Yes        | Yes        | Yes        | Yes         | Yes  | Yes        | Yes         |
| Frequency of Dividend Declarations                                 | Daily, n                                | nonthly, q   | uarterly, s | emi-annua  | ally and a | nnually.   |             |  |            |             |
| Distributing Plus (e)<br>Share Classes                             | Yes                                     | No   | No          | Yes        | Yes        | Yes        | Yes         | Yes  | Yes        | Yes         |
| Distributing Plus Share<br>Classes                                 | Yes                                     | No   | No          | Yes        | Yes        | Yes        | Yes         | Yes  | Yes        | Yes         |
| Frequency of Dividend Declarations                                 | Monthly                                 | , quarterly  | , semi-an   | nually and | d annually | •          |             |  |            |             |
| FEES & EXPENSES  | ·                                       | •  | •           | •          | •          | •          | •           |  | •          |             |
| Initial Sales Charge   | 5.00%                                   | None   | None        | 2.50%      | None       | None       | None        | None   | None       | None        |
| Contingent Deferred<br>Sales Charges                               | None                                    | 5.00%  | 1.00%       | None       | None       | None       | None        | None   | None       | None        |
| Annual Management Fee  | 0.95%                                   | 1.20%  | 1.45%       | 1.55%      | 0.70%      | 0.55%      | 0.45%       | 0.45%  | 0.30%      | None        |
| Annual Shareholder<br>Services Fee                                 | 0.15%                                   | 0.15%  | 0.15%       | 0.15%      | None       | 0.15%      | 0.15%       | None   | None       | None        |
| Annual Administration and Depositary Fee                           | 0.15%                                   | 0.15%  | 0.15%       | 0.15%      | 0.15%      | 0.15%      | 0.15%       | 0.15%  | 0.15%      | 0.15%       |
| OTHER INFORMATIONS   |   |  |             |            |            |            |             |  |            |             |
| Currency Denominations   | (AUD);<br>(SEK); I<br>New Ze<br>Czech k | US Dollars (US\$); Euro (€); Pound Sterling (GBP); Singapore Dollars (SGD); Australian Dollars (AUD); Swiss Francs (CHF); Japanese Yen (JPY); Norwegian Kroner (NOK); Swedish Kronor (SEK); Hong Kong Dollars (HKD); Canadian Dollars (CAD); offshore Chinese renminbi (CNH); New Zealand Dollars (NZD); Korean Won (KRW); Polish Zloty (PLN); Hungarian Forint (HUF); Czech Koruna (CZK).  Share classes in the currencies other than the Base Currency are available in unhedged or hedged versions. |             |            |            |            |             |  |            |             |
| Minimum Subscription<br>Amounts                                    | Please                                  | Please refer to Schedule IX of the Base Prospectus.  |             |            |            |            |             |  |            |             |
| Share Class Eligibility & Restrictions                             | Please i                                | refer to So  | chedule V   | of the Bas | se Prospe  | ctus.      |             |  |            |             |
| Initial Offer Period   | time) or                                | ı 2 Decem  | nber 2022   | and shall  | end at 4   | .00 pm (Ir | ish time) ( | ss shall begi<br>on 2 June 2<br>rements of t | 023 or su  | ch other    |

| GRANDFATHERED SHARE CLASSES  |  |             |             |  |  |  |  |  |  |
|--|--|-------------|-------------|--|--|--|--|--|--|
|  | Class A (G)  | Class B (G) | Class L (G) |  |  |  |  |  |  |
| Accumulating Share Classes   | Yes  | No          | Yes         |  |  |  |  |  |  |
| Distributing Share<br>Classes<br>(other than Plus (e) and<br>Plus) | Yes  | Yes         | Yes         |  |  |  |  |  |  |
| Frequency of Dividend Declarations                                 | Daily.   | Daily.      |             |  |  |  |  |  |  |
| Currency Denomination  | US\$   | US\$        | US\$        |  |  |  |  |  |  |
| FEES & EXPENSES  |  |             |             |  |  |  |  |  |  |
| Initial Sales Charge   | None   | None        | None        |  |  |  |  |  |  |
| Contingent Deferred<br>Sales Charges <sup>1</sup>                  | None   | 4.50%       | 1.00%       |  |  |  |  |  |  |
| Annual Management Fee  | 1.20%  | 1.70%       | 1.70%       |  |  |  |  |  |  |
| Annual Shareholder<br>Services Fee                                 | None   | None        | None        |  |  |  |  |  |  |
| Annual Administration and Depositary Fee                           | 0.15%  | 0.15%       | 0.15%       |  |  |  |  |  |  |
| OTHER INFORMATION  |  |             |             |  |  |  |  |  |  |
| Share Class Eligibility & Restrictions                             | Please refer to Schedule V of the Base Prospectus. |             |             |  |  |  |  |  |  |

# Fund Supplement for the FTGF Western Asset Structured Opportunities Fund

This Supplement is dated 21 February 2023.

This Supplement contains information specific to the FTGF Western Asset Structured Opportunities Fund (the "Fund"), a sub-fund of Franklin Templeton Global Funds plc. The Company is an umbrella fund with segregated liability between sub-funds. This Supplement forms part of and should be read in conjunction with the latest Base Prospectus.

### **INVESTMENT OBJECTIVE AND POLICIES:**

Investors should note that an investment in the Fund should not constitute a substantial proportion of an investment portfolio and may not be appropriate for all investors.

The Fund's investment objective is to maximise total return, consisting of income and capital appreciation.

The Fund will invest at least 65% of its Net Asset Value in mortgage-backed securities ("MBS") and asset-backed securities which are issued by non-governmental issuers and are not guaranteed by US government-sponsored entities such as FNMA or FHLMC and/or by agencies of the US government such as GNMA (collectively, "Agencies", each "an Agency"). Such securities will be listed or traded on Regulated Markets located anywhere in the world, including Emerging Market Countries.

In addition, the Fund may invest extensively in derivatives to gain or hedge exposure to the asset classes contemplated by the investment policies set out herein, as explained below.

The types of MBS in which the Fund may invest include interest-only, inverse-interest only, or principal only residential MBS, commercial MBS, collateralised mortgage obligations ("CMOs"), securities issued by Real Estate Mortgage Investment Conduits ("REMICs"), Re-securitised Real Estate Mortgage Investment Conduits ("Re-REMICs") (which comply with the requirements of the Securitisation Regulation, up to a maximum of 7.5% of the Fund's Net Asset Value), pass-through certificates, mortgage forwards or "to be announced" transactions, collateralised loan obligations backed by commercial loans, credit-linked notes and mortgage servicing rights securities. Pass-through certificates are fixed income securities whereby certificates are issued representing interests in a pool of mortgages or mortgage-backed securities.

Mortgage servicers are paid fees to perform such duties as accepting and recording mortgage payments and calculating variable interest rates on adjustable rate loans. Mortgage servicing rights securities entitle the holder to a portion of the fees earned over time by the mortgage servicers, subject to continued performance by the servicers in accordance for the relevant servicing contracts.

The Fund may invest in various tranches or classes of MBS and asset-backed securities ("ABS").

The ABS in which the Fund may invest may be backed by various types of loans, leases and receivables, such as home equity lines of credit, student loans, unsecured personal loans, auto loans, credit card loans, small business loans, small balance commercial loans, aircraft leases and other loans, leases or receivables relating to consumers and businesses.

The Fund may invest up to 35% of its Net Asset Value in aggregate in: mortgage-backed securities issued or guaranteed by an Agency; asset-backed securities which are guaranteed by an Agency; debt issued or guaranteed by corporations such as promissory notes, bonds (including zero coupon bonds), convertible and non-convertible notes and debentures, securitised participations in loans that are transferable securities, credit-linked notes and structured notes, preferred stocks, commercial paper, certificates of deposit, time deposits, Repurchase Agreements and Reverse Repurchase Agreements (that may be used for efficient portfolio management purposes), and dollar rolls; bankers acceptances, including debt securities of corporations that are owned, partially owned, or whose obligations are

guaranteed by a federal government, its agencies, or other federal government entities; debt securities issued or guaranteed by federal, state, local and city governments and their agencies, instrumentalities, municipalities, and sub-divisions; commercial paper; cash and Money Market Instruments. Such securities will be listed or traded on Regulated Markets located anywhere in the world, including Emerging Market Countries, except to the extent permitted by Clause 2.1 in Schedule II.A. of the Base Prospectus.

The mortgage-backed securities and other debt securities in which the Fund invests may include Rule 144A securities (including those that will not be registered under the US securities laws).

The mortgage-backed securities, asset-backed securities, credit-linked notes and structured notes in which the Fund may invest may contain embedded derivatives and/or leverage. The Fund may be leveraged as a result, subject to the overall leverage limits set forth below.

The Fund may extensively invest (whether for investment purposes or the purposes of efficient portfolio management) in certain types of derivatives including options (on securities, bonds, currencies, interest rates, indices or swaps), futures and options on futures, swaps (including interest rate, credit default, currency, inflation, cross currency, equity index and total return swaps), warrants and forward currency exchange contracts, as described in the section of the Base Prospectus entitled "Investment Techniques and Instruments and Financial Derivative Instruments", including derivatives to gain or hedge exposure to individual debt securities, currencies, interest rates, indices and other investments contemplated in these investment policies, or to adjust the average weighted duration of the Fund's portfolio. For investment purposes and hedging purposes, the Fund may hold long and synthetic short positions on currencies, interest rates and indices. The Fund may take long positions also in any of the asset types described in the previous paragraphs of these policies. The Fund will not invest more than 20% of its Net Asset Value in derivatives (including long and short positions) on equity indices. The Fund may take long or short exposure to equity indices to try to protect the Fund against exceptional circumstances, as described below. The Fund's maximum exposure to SFTs and total return swaps, based on the notional value of such instruments, is 100% of the Fund's Net Asset Value; it is expected that such exposure will range from 0-50% of the Fund's Net Asset Value.

The market risk of the Fund will be measured using the value-at-risk ("VaR") methodology. The absolute VaR of the Fund will not exceed 20% of the Fund's Net Asset Value. It is expected that under normal market conditions, the Fund's leverage, as calculated using the sum of the notionals of the derivatives held by the Fund (the "Notionals Approach"), will be less than 1000% of the Fund's Net Asset Value, with up to 300% of the Fund's Net Asset Value derived from short positions. Therefore, under normal market conditions, the Fund may hold long positions of up to 1100% of the Fund's Net Asset Value, and may hold short positions of up to 300% of the Fund's Net Asset Value. Under exceptional circumstances, it is expected that the Fund may be leveraged up to 2000% (using the Notionals Approach) of the Fund's Net Asset Value, with up to 600% of the Fund's Net Asset Value derived from short positions. Therefore, under exceptional circumstances, the Fund may hold long positions of up to 2100% of the Fund's Net Asset Value, and may hold short positions of up to 600% of the Fund's Net Asset Value.

Exceptional circumstances may include periods characterised by (i) lack of liquidity, particularly in securities listed, traded or dealt on a Regulated Market, causing the Investment Manager and Sub-Investment Manager (collectively, "Western Asset") to seek exposure in derivatives markets; (ii) volatility where Western Asset seeks to hedge or be opportunistic while respecting the investment policies and restrictions applicable to the Fund; or (iii) imperfect correlations and unanticipated market conditions. If the Fund uses a high amount of leverage, especially the higher amount permitted in exceptional circumstances, it may have greater losses that would have occurred absent the high leverage. Investors should note that VaR is a risk measurement tool that makes certain assumptions, which could prove wrong, and has inherent limitations. Funds using VaR may still have substantial losses. The calculation of the absolute VaR is carried out daily. In applying the VaR method, the following quantitative standards are used: the "one-tailed" confidence level is 99%; the holding period is 20 days; and the historical observation period is longer than one year. For further information in relation to the VaR methodology and the associated parameters, please see the section entitled "Investment Techniques and Instruments and Financial Derivative Instruments" in the Base Prospectus.

The Fund may invest up to 50% of its Net Asset in non-US dollar denominated securities. The Fund will attempt to hedge all non-US Dollar positions to the US Dollar, so that the Fund is not exposed to any currencies other than the US Dollar. Due to changes in asset value and portfolio composition, the Fund may from time to time have exposure to currencies other than the US Dollar, but such exposure is not expected to exceed 5% of the Fund's Net Asset Value.

The Fund may purchase unsecuritised participations in or assignments of floating rate mortgages or other commercial loans that are liquid and will provide for interest rate adjustments at least every 397 days and which may be secured by real estate or other assets. These participations may be interests in, or assignments of, the loan and may be acquired from banks or brokers that have made the loan or members of the lending syndicate. Such participations, combined with any other investments that are subject to Clause 2.1 in Schedule II.A. of the Base Prospectus, will not exceed 10% of the Net Asset Value of the Fund in the aggregate.

The Fund invests in debt securities that are rated Investment Grade, debt securities rated below Investment Grade, and unrated debt securities. The Fund is not required to hold any minimum percentage of its Net Asset Value in debt securities rated Investment Grade.

Western Asset seeks to achieve the Fund's investment objective by (i) identifying investable securities, using both conventional and proprietary sources of deal flow; (ii) thoroughly analysing prospective investments by using proprietary credit and prepayment models and/or other analytics; and (iii) continually monitoring such investments, seeking to optimise the Fund's exit points. Western Asset's investment philosophy is long-term fundamental value investing. Western Asset primarily uses a fundamental, bottom-up approach coupled with top-down macro analysis to construct the portfolio. Western Asset seeks to add incremental value through security analysis, sector and sub-sector relative value analysis (determining which sectors and sub-sectors offer the most attractive pricing) and active management of the Fund's portfolio.

The Fund is not a complete investment programme, and there can be no assurances it will achieve its investment objective.

The Fund may invest up to 10% of its Net Asset Value in units or shares of other UCITS or other collective investment schemes (including open-ended exchange-traded funds) within the meaning of Regulation 68(1)(e) of the UCITS Regulations. Any such investments in collective investment schemes will be made to gain exposure to the investments contemplated in these investment policies.

The Fund may invest up to 10% of its Net Asset Value in securities issued by Russian issuers.

Due to the investment policies of the Fund, it may have particularly volatile performance.

Investors' attention is drawn to the section entitled "Further Information on the Securities in Which the Funds May Invest" in the Base Prospectus.

**BENCHMARK:** The Fund does not have a benchmark index. The Fund is actively managed. The Investment Manager has discretion in selecting investments within the Fund's objective and investment policies.

FUND CATEGORY: Fixed Income Fund.

**PROFILE OF A TYPICAL INVESTOR:** The Fund could be a suitable investment for investors who are looking to invest in a fund that is seeking total return through income and capital appreciation.

### PRIMARY RISKS: The Fund's primary risks are:

- Risks of Debt Securities
  - Interest Rate Risk
  - Liquidity Risk
  - Credit Risk
  - Risk of Government Securities
  - Risk of High Yield Securities
  - Risk of Rated and Unrated Securities
- Risks of Mortgage-Backed Securities
- Risks of Asset-Backed Securities
- Risks of Non-Publicly Traded and Rule 144A Securities
- Eurozone Risks
- Derivatives Risks

### **DERIVATIVE RISK MEASUREMENT METHODOLOGY: Value at risk.**

**INVESTMENT MANAGER:** Western Asset Management Company Limited.

SUB-INVESTMENT MANAGER: Western Asset Management Company, LLC

BASE CURRENCY OF FUND: US Dollar

### KEY INFORMATION FOR BUYING, SELLING AND EXCHANGING SHARES:64

Dealing Day: Such Business Day or Business Days as the Directors may from time to time

determine, provided that unless otherwise determined and notified in advance to Shareholders, (1) every Wednesday that is a Business Day or, in event that a Wednesday is not a Business Day, the next following Business Day, will be a Dealing Day; and (2) the first Business Day after the close of the Initial Offer Period shall be a Dealing Day and provided further that there shall be at least

two (2) Dealing Days per month.

**Dealing Deadline:** 4.00 pm in New York (Eastern Time) in the United States on the Business Day

that is the fourth Business Day prior to the relevant Dealing Day.

**Valuation Point:** 4.00 pm in New York (Eastern Time) in the United States.

**Settlement:** Three Business Days after the relevant Dealing Day for Share subscriptions.

Three Business Days from receipt by the Administrator of correct redemption

documentation for Share redemptions.

Business Day: A day on which the New York Stock Exchange is open for normal business or

any such other day as the Directors may determine and notify in advance to

Shareholders.

**Share Class Types:** See Summary of Shares table on the following page.

**Fees & Expenses:** See Summary of Shares table on the following page.

<sup>&</sup>lt;sup>64</sup> See the Base Prospectus for more detailed information.

# **SUMMARY OF SHARES:**

|  | Class<br>A  | Class<br>B  | Class<br>C  | Class<br>D  | Class<br>E | Class<br>F | Class<br>M | Class<br>R | Class<br>X | Premier<br>Class | S<br>Class | LM<br>Class |
|--|---|---|---|-------------|------------|------------|------------|------------|------------|------------------|------------|-------------|
| Accumulating<br>Share Classes                                      | No  | No  | No  | Yes         | No         | Yes        | Yes        | No         | No         | Yes              | No         | Yes         |
| Distributing Share<br>Classes<br>(other than Plus<br>(e) and Plus) | No  | No  | No  | Yes         | No         | Yes        | Yes        | No         | No         | Yes              | No         | Yes         |
| Frequency of Dividend Declarations                                 | Daily, m  | onthly, qu  | arterly, sei  | mi-annual   | y and ann  | ually.     |            |            |            | 1                |            |             |
| Distributing Plus<br>(e) Share Classes                             | No  | No  | No  | Yes         | No         | Yes        | Yes        | No         | No         | Yes              | No         | Yes         |
| Distributing Plus<br>Share Classes                                 | No  | No  | No  | Yes         | No         | Yes        | Yes        | No         | No         | Yes              | No         | Yes         |
| Frequency of Dividend Declarations                                 | Monthly   | and quart   | erly, semi-   | -annually   | and annua  | lly.       |            |            |            |                  |            |             |
| FEES & EXPENSES  | 5   |   |   |             |            |            |            |            |            |                  |            |             |
| Initial Sales<br>Charge  | N/A   | N/A   | N/A   | 5.00%       | N/A        | None       | None       | N/A        | N/A        | None             | N/A        | None        |
| Contingent<br>Deferred Sales<br>Charges                            | N/A   | N/A   | N/A   | N/A         | N/A        | None       | None       | N/A        | N/A        | None             | N/A        | None        |
| Annual<br>Management Fee   | N/A   | N/A   | N/A   | 1.20%       | N/A        | 1.20%      | 0.60%      | N/A        | N/A        | 0.60%            | N/A        | None        |
| Annual<br>Shareholder<br>Services Fee                              | N/A   | N/A   | N/A   | 0.15%       | N/A        | None       | 0.15%      | N/A        | N/A        | None             | N/A        | None        |
| Annual<br>Administration and<br>Depositary Fee                     | N/A   | N/A   | N/A   | 0.15%       | N/A        | 0.15%      | 0.15%      | N/A        | N/A        | 0.15%            | N/A        | 0.15%       |
| OTHER INFORMAT   | ION   |   |   |             |            |            |            |            |            | L                |            |             |
| Currency<br>Denominations  | US Dollars (US\$); Euro (€); Pound Sterling (GBP); Singapore Dollars (SGD); Australian Dollars (AUD); Swiss Francs (CHF); Japanese Yen (JPY); Norwegian Kroner (NOK); Swedish Kroner (SEK); Hong Kong Dollars (HKD); Canadian Dollars (CAD); offshore Chinese renminbi (CNH); New Zealand Dollars (NZD); Korean Won (KRW); Polish Zloty (PLN) Hungarian Forint (HUF); Czech Koruna (CZK).  Class D is only available in US\$, €, GBP, AUD, CHF and SGD.  Share classes in the currencies other than the Base Currency are available in unhedged or hedged versions. |   |   |             |            |            |            |            | Canadiar   |                  |            |             |
| Minimum<br>Subscription<br>Amounts                                 | Please r  | Please refer to Schedule IX of the Base Prospectus. |   |             |            |            |            |            |            |                  |            |             |
| Share Class<br>Eligibility &<br>Restrictions                       | Please r  | efer to Scl   | hedule V d  | of the Base | e Prospec  | tus.       |            |            |            |                  |            |             |
| Initial Offer Period   |   | l end at 4.   | The initial offer period for each new and/or unlaunched Share Class shall begin at 9.00 am (Irish time) on 22 February 2023 and shall end at 4.00 pm New York (Eastern Time) on 21 August 2023 or such other date as the Directors may determine. |             |            |            |            |            |            |                  |            |             |

# Fund Supplement for the FTGF Western Asset UK Investment Grade Credit Fund

This Supplement is dated 28 April 2023.

This Supplement contains information specific to the FTGF Western Asset UK Investment Grade Credit Fund (the "Fund"), a sub-fund of Franklin Templeton Global Funds plc. The Company is an umbrella fund with segregated liability between sub-funds. This Supplement forms part of and should be read in conjunction with the latest Base Prospectus.

Prospective investors should refer to the annex to this Supplement regarding the Fund's environmental and / or social characteristics.

**INVESTMENT OBJECTIVE AND POLICIES:** The Fund's investment objective is to maximise total return through income and capital appreciation.

The Fund invests at least 70% of its Net Asset Value in corporate debt securities and debt securities issued by supranational organisations that are listed or traded on Regulated Markets in the United Kingdom and other Regulated Markets and are denominated in Pound Sterling.

The types of corporate debt securities in which the Fund may invest include freely transferable promissory notes, fixed and floating rate bonds, zero coupon bonds, debentures, non-convertible notes, contingent convertible bonds (a maximum of 10% of the Fund's Net Asset Value may be invested in contingent convertible bonds), commercial paper, certificates of deposit and bankers' acceptances issued by industrial, utility, finance, commercial banking or bank holding company organisations. In addition, the Fund may invest in securities issued or guaranteed by national governments and their agencies, instrumentalities and political sub-divisions; STRIPS and inflation index-linked securities; securities of supranational organisations such as freely transferable promissory notes, bonds and debentures, securitised participations in loans that are freely transferable securities; structured notes that are freely transferable securities whose underlying exposure may be to fixed income securities: mortgage-backed securities (including collateralised mortgage obligations) and asset-backed securities that are structured as debt securities. Subject to the above, the Fund may invest no more than 10% of its Net Asset Value in units or shares of other UCITS or other collective investment schemes within the meaning of Regulation 68(1)(e) of the UCITS Regulations. A maximum of 25% of the Fund's Net Asset Value may be invested in convertible debt securities and/or debt securities with an option to acquire equity securities. The convertible debt and structured notes in which the Fund may invest may contain embedded derivatives and/or leverage. Structured notes could embed options, forwards or swaps and the underlying exposure of such structured notes would typically be an interest rate or currency. The Fund may be leveraged as a result, subject to the overall leverage limits set forth below.

The Fund will not invest in equity securities, except (1) for preferred shares and warrants to a maximum of 10% of the Fund's Net Asset Value, and (2) equity securities acquired via conversions of convertible debt securities or via corporate actions of issuers (such as issuing equities to replace previously issued debt securities).

A maximum of 30% of the Fund's Net Asset Value may be invested in non-Pound Sterling debt securities. Long exposure to non-Pound Sterling currencies in aggregate will not exceed 10% of the Fund's Net Asset Value. Short exposure to non-Pound Sterling currencies in aggregate will not exceed 10% of the Fund's Net Asset Value.

The Fund's portfolio will maintain an average MSCI environmental, social and governance ("ESG") rating of BBB or better.

At the time of purchase, debt investments shall have a long-term debt rating of BBB- or higher by S&P or rated similarly by another NRSRO or, if unrated, deemed by the Investment Manager and Sub-Investment Managers (collectively, "Western Asset") to be of comparable quality. If a security is downgraded after its purchase by the Fund, the Fund may continue to hold such security if Western

Asset determines that it is in the best interests of the Fund and continues to be consistent with the Fund's investment objective. See Schedule IV of the Base Prospectus for more information on the ratings of the various NRSROs. Up to 20% of the Fund's Net Asset Value may be invested in Emerging Markets Debt Securities.

In purchasing securities for the Fund, Western Asset may take full advantage of the entire range of maturities and durations and may adjust the average maturity or duration of the investments held by the Fund from time to time, depending on their assessment of the relative yields of securities of different maturities and durations and their expectations of future changes in interest rates. The average weighted duration of the Fund's portfolio holdings is expected to range between 5 and 15 years depending on Western Asset's expectations for interest rates and yields.

The Fund may invest in certain types of derivatives whether for investment purposes or the purposes of efficient portfolio management, as described under the "Investment Techniques and Instruments and Financial Derivative Instruments" section of the Base Prospectus, including options, futures and options on futures, swaps (including total return swaps) and forward currency exchange contracts. The Fund may be leveraged up to 100% of its Net Asset Value as a result of its use of derivatives. The Fund may have long positions (including derivatives) of up to 200% of its Net Asset Value, and the Fund may have short derivative positions of up to 100% of its Net Asset Value, as calculated using the commitment approach. Subject to these limits, the Fund is expected to be net long. The Fund may take long and short derivative positions on individual debt securities, indices (which meet the eligibility requirements of the Central Bank) comprised of the assets described in these policies, currencies and interest rates. However, the Fund will not take direct short positions on individual securities.

The Fund may have exposure to Reverse Repurchase Agreements for efficient portfolio management purposes and subject to the requirements of the Central Bank. The Fund's maximum exposure to total return swaps and SFTs, based on the notional value of such instruments, is 100% of its Net Asset Value. It is expected that the Fund will have exposure to these instruments in the range of 0% to 20% of its Net Asset Value.

Due to the investment policies of the Fund, this Fund may have particularly volatile performance.

**ENVIRONMENTAL**, **SOCIAL AND GOVERNANCE FACTORS**: The securities comprising the investment universe of the Fund are evaluated using a proprietary system and MSCI's ESG framework in order to determine the ESG rating of the overall investment universe and individual issuer and its securities and thereafter the Investment Manager selects investments for the Fund having regard to the investment policy of the Fund and the ESG ratings of the issuers of the relevant securities.

While MSCI data is the primary source of ESG ratings, where MSCI ESG ratings data is unavailable, the portfolio manager may rely on a relevant Western Asset ESG rating for the issuer.

As part of the assessment, the Fund uses third party ESG data, from but not limited to, MSCI and the World Bank, to measure, amongst other elements, carbon intensity for corporate and for sovereign issuers, respectively. UNSDG alignment is measured using Western Asset's proprietary framework based on the data obtained from third party data providers.

The Fund seeks to invest in securities of issuers that, in the aggregate, achieve a weighted average portfolio carbon intensity<sup>65</sup> which is at least 20% lower than the ICE BofA Sterling Non-Gilts Index (the "Benchmark"). Weighted average carbon emissions intensity refers to the Greenhouse Gas ("GHG") Protocol Scope 1<sup>66</sup> and Scope 2<sup>67</sup> carbon emitted by an issuer. Furthermore, the Fund seeks to have an annual reduction in weighted average carbon intensity.

<sup>66</sup> Scope 1 emissions are direct GHG emissions that occur from sources that are controlled or owned by an organization (e.g., emissions associated with fuel combustion in boilers, furnaces, vehicles).

<sup>&</sup>lt;sup>65</sup> Weighted Average Carbon Intensity: a portfolio's exposure to carbon-intensive companies, calculated as metric tons CO2 /USD 1 million revenues for corporates and calculated as metric tons of CO2 / per PPP\$ million GDP for sovereigns.

<sup>&</sup>lt;sup>67</sup> Scope 2 emissions are indirect GHG emissions associated with the purchase of electricity, steam, heat, or cooling.

As set out in the investment policy, the Fund's portfolio will maintain an average MSCI ESG rating of BBB or better which, according to MSCI's methodology, is an average or better rating compared to industry peers, indicating a credible alignment to ESG characteristics.

Additionally, the Fund will seek to align, better than the Benchmark, with regards to investments in securities of issuers whose activities contribute to at least 1 of 8 selected United Nations Sustainable Development Goals ("UNSDGs") (collectively, "UNSDGs Issuers"). This implies that the Fund will have a higher allocation to UNSDG Issuers than the Benchmark. The basis for determining alignment with UNSDGs will be based on the definition as described in points 1-3 below. The Investment Manager defines alignment through three lenses:

- 1) Thematic (green, social, sustainability and sustainability-linked) bonds, where use of proceeds directly finance projects that advance the UNSDGs;
- Companies that contribute to a positive transformation in their industry through their best-inclass sustainable business practices. This typically includes, but is not limited to, companies that feature in the upper quartile vs their peer-group or other suitable best in class bucket, for their relevant sector or relevant sustainability theme. Various metrics may be used for the assessment. These metrics may include, but are not limited to, % energy reduction, % renewable energy use, % raw materials consumed, % recycled, waste management, water efficiency metrics, % women and minorities in board and management; and
- 3) Companies that operate in industries that provide products and services that advance the UNSDGs (i.e. companies which operate in industries which naturally align with the UNSDGs such as, but not limited to, biotech, pharmaceuticals, medical equipment and devices, renewable energy, carbon capture & emissions reduction, water purification and recycling, gender and income inequality) and that are not subject to the exclusions listed below.

The Fund will exclude investments in securities of the following issuers:

- Issuers that do not follow good governance practices, as determined by the Investment Manager having regard to the governance factors contained in the Prospectus section entitled "Sustainability Risk".
- Issuers deriving over 5% of revenue from tobacco production and/or distribution:
- Issuers deriving over 10% of revenue from:
  - civilian firearms (manufacturing/ supply)
  - any involvement in conventional weapons
  - thermal coal mining (production/distribution)
- Issuers deriving over 5% of revenue from the production of nuclear weapons.
- Issuers that manufacture controversial weapons <sup>68</sup> (i.e. anti-personnel landmines, biochemical weapons, blinding laser weapons, depleted uranium, incendiary weapons, and non-detectable fragments), own a controversial weapons company, or are owned by a controversial weapons company.
- Issuers assessed as "fail" under the UN Global Compact.

The Investment Manager will engage with issuers on environmental, social and governance practices through conversations with management. The Investment Manager's engagement process seeks to align with the United Nations Global Compact principles <sup>69</sup>, which are widely accepted corporate sustainability guidelines that meet fundamental responsibilities in the areas of anti-corruption, human rights, labour and the environment. The Ten Principles of the United Nations Global Compact are derived from the Universal Declaration of Human Rights, the International Labor Organization's Declaration on Fundamental Principles and Rights at Work, the Rio Declaration on Environment and Development, and the United Nations Convention Against Corruption.

<sup>&</sup>lt;sup>68</sup> (a) Weapons according to (i) The Convention of the Prohibition of the Use, Stockpiling, Production and Transfer of Anti-Personnel Mines and on their Destruction and (ii) The Convention on the Prohibition of Cluster Munitions and (b) weapons classed as either B- or C- weapons pursuant to the United Nations Biological Weapons Convention and the United Nations Chemical Weapons Convention respectively.

<sup>&</sup>lt;sup>69</sup> The UN Global Compact is a corporate sustainability initiative and requires participating companies to produce an annual Communication on Progress ("COP") that details their work to embed the Ten Principles into their strategies and operations, as well as efforts to support the societal priorities of labour, environment, human rights and anti-corruption. The COP is a visible expression of commitment to sustainability and stakeholders can view it on a company's profile page.

**TAXONOMY REGULATION:** The Fund promotes environmental characteristics and is classified as an Article 8 pursuant to the Sustainable Finance Disclosure Regulation ((EU) 2019/2088).

The investments underlying the Fund do not take into account the EU criteria for environmentally sustainable economic activities, including enabling or transitional activities, within the meaning of the Taxonomy Regulation at this time and, therefore, there may be zero investments whose economic activities qualify as environmentally sustainable economic activities under the Taxonomy Regulation. However, in line with its ESG methodology, the Fund may hold investments that seek to contribute to climate change mitigation and climate change adaptation.

Investors should note that the "do no significant harm" principle under Taxonomy Regulation applies only to those investments underlying the Fund that take into account the EU criteria for environmentally sustainable economic activities. The investments underlying the remaining portion of the Fund do not take into account the EU criteria for environmentally sustainable economic activities under the Taxonomy Regulation.

The Fund is not a complete investment programme and there can be no assurances it will achieve its objective. Investors should note that an investment in the Fund should not constitute a substantial proportion of an investment portfolio and may not be appropriate for all investors.

Investors' attention is drawn to the section entitled "Further Information on the Securities in Which the Funds May Invest" in the Base Prospectus.

BENCHMARK: The Fund's benchmark index is the ICE BofA Sterling Non-Gilts Index (the "Benchmark"). The Fund is actively managed, and the Investment Manager is not constrained by the Benchmark. The Investment Manager has discretion in selecting investments within the Fund's objective and investment policies. The Benchmark is used for performance comparison purposes and by the Investment Manager in measuring and managing investment risk. The Fund's investments will include components of the Benchmark, although the weightings of the Fund's holdings may differ materially from those of the Benchmark and will normally include instruments not included in the Benchmark. The Investment Manager may overweight such investments in the Benchmark and include other non-Benchmark instruments which it considers to offer more attractive risk/reward characteristics and may underweight or not invest at all in other Benchmark investments which the Investment Manager considers less attractive. The Fund's exposure to currencies will not differ more than 10% from the Benchmark's exposure to currencies. The Fund's exposure to such issuers.

The Benchmark is also used by the Investment Manager to compare the weighted average of carbon emissions intensity of securities held within the Fund's portfolio and to compare alignment with UNSDGs. Fund guidelines are coded in the Investment Manager's proprietary compliance system, which enables the Investment and Compliance Teams to monitor the Fund's alignment to UNSDGs and Weighted Average Carbon Intensity. The Investment Team is able to utilise a suite of reports, which assist in providing an overview of ESG data and Fund's position in relation to various ESG metrics, including weighted average of carbon emissions intensity and alignment with UNSDGs.

**FUND CATEGORY:** Fixed Income Fund.

**PROFILE OF A TYPICAL INVESTOR:** The Fund could be a suitable investment for investors who are looking to invest in a fund that is seeking total return over the long term through income and capital appreciation and who are willing to accept fluctuations (sometimes significant) in the Net Asset Value per Share of the Fund during the short term.

**PRIMARY RISKS:** The Fund's primary risks are:

- Risks of Debt Securities
  - o Interest Rate Risk
  - Liquidity Risk
  - Credit Risk
  - o Risk of Government Securities
  - Risk of Rated and Unrated Securities

- Risk of Unsecured European Bank Debt Instruments
- Concentration Risk
- Custody and Settlement Risks
- Derivative Risks
- Sustainability Risk
- Risks of Convertible Securities

**DERIVATIVE RISK MEASUREMENT METHODOLOGY:** Commitment approach.

**INVESTMENT MANAGER:** Western Asset Management Company Limited

**SUB-INVESTMENT MANAGERS:** Western Asset Management Company, LLC, and Western Asset Management Company Pte. Ltd.

BASE CURRENCY OF FUND: Pound Sterling.

KEY INFORMATION FOR BUYING, SELLING AND EXCHANGING SHARES:70

Dealing Deadline: 4.00 pm in New York (Eastern Time) in the United States on the relevant

Dealing Day.

**Valuation Point:** 4.00 pm in New York (Eastern Time) in the United States.

**Settlement:** Three Business Days after the relevant Dealing Day for Share subscriptions.

Three Business Days from receipt by the Administrator of correct redemption

documentation for Share redemptions.

Business Day: A day on which retail banks in London are open for normal business or any

such other day as the Directors may determine and notify in advance to

Shareholders.

**Share Class Types:** See Summary of Shares table on the following page.

**Fees & Expenses:** See Summary of Shares table on the following page.

<sup>&</sup>lt;sup>70</sup> See the Base Prospectus for more detailed information.

### **SUMMARY OF SHARES:**

| SHARE CLASSES AVA  | Г  | <u> </u>  |             |             |            | <u> </u>   |            | <u> </u>    |   |            |             |
|--|--|---|-------------|-------------|------------|------------|------------|-------------|---|------------|-------------|
|  | Class<br>A   | Class<br>B  | Class<br>C  | Class<br>E  | Class<br>F | Class<br>R | Class<br>T | Class<br>X  | Premier<br>Class                            | S<br>Class | LM<br>Class |
| Accumulating Share Classes   | Yes  | No  | No          | No          | No         | Yes        | Yes        | Yes         | Yes   | Yes        | Yes         |
| Distributing Share<br>Classes<br>(other than Plus (e)<br>and Plus) | Yes  | No  | No          | No          | No         | Yes        | Yes        | Yes         | Yes   | Yes        | Yes         |
| Frequency of Dividend Declarations                                 | Daily, m   | onthly, qu  | arterly, se | mi-annual   | ly, annual | ly.        |            |             |   |            |             |
| Distributing Plus (e)<br>Share Classes                             | Yes  | No  | No          | No          | No         | Yes        | Yes        | Yes         | Yes   | Yes        | Yes         |
| Distributing Plus Share<br>Classes                                 | Yes  | No  | No          | No          | No         | Yes        | Yes        | Yes         | Yes   | Yes        | Yes         |
| Frequency of Dividend Declarations                                 | Monthly  | , quarterly   | , semi-anı  | nually, anr | nually.    |            |            |             |   |            |             |
| FEES & EXPENSES  |  |   |             |             |            |            |            |             | Ī   | ı          |             |
| Initial Sales Charge   | 5.00%  | N/A   | N/A         | N/A         | N/A        | None       | None       | None        | None  | None       | None        |
| Contingent Deferred<br>Sales Charges                               | None   | N/A   | N/A         | N/A         | N/A        | None       | 3.00%      | None        | None  | None       | None        |
| Annual Management<br>Fee   | 0.80%  | N/A   | N/A         | N/A         | N/A        | 0.50%      | 0.80%      | 0.40%       | 0.30%                                       | 0.20%      | None        |
| Annual Shareholder<br>Services Fee                                 | 0.15%  | N/A   | N/A         | N/A         | N/A        | 0.15%      | 0.15%      | 0.15%       | None  | None       | None        |
| Annual Supplemental Distribution Fee                               | None   | N/A   | N/A         | N/A         | N/A        | None       | 1.00%      | None        | None  | None       | None        |
| Annual Administration and Depositary Fee                           | 0.15%  | N/A   | N/A         | N/A         | N/A        | 0.15%      | 0.15%      | 0.15%       | 0.15%                                       | 0.15%      | 0.15%       |
| OTHER INFORMATION  |  |   |             |             |            |            |            |             |   |            |             |
| Currency<br>Denomination   | Francs (<br>(HKD); (<br>Won (KF<br>Share cl<br>Some sl | US Dollars (US\$); Euro (€); Pound Sterling (GBP); Singapore Dollars (SGD); Australian Dollars (AUD); Swiss Francs (CHF); Japanese Yen (JPY); Norwegian Kroner (NOK); Swedish Kronor (SEK); Hong Kong Dollars (HKD); Canadian Dollars (CAD); offshore Chinese renminbi (CNH); New Zealand Dollars (NZD); Korear Won (KRW); Polish Zloty (PLN); Hungarian Forint (HUF); Czech Koruna (CZK).  Share classes in the currencies other than the Base Currency are available in unhedged or hedged versions Some share class letter types are not available in every currency variation – see Schedule IX of the Base Prospectus for details. |             |             |            |            |            |             |   |            |             |
| Minimum Subscription<br>Amounts                                    | Please r   | Please refer to Schedule IX of the Base Prospectus.   |             |             |            |            |            |             |   |            |             |
| Share Class Eligibility & Restrictions                             | Please r   | Please refer to Schedule V of the Base Prospectus.  |             |             |            |            |            |             |   |            |             |
| Initial Offer Period   | 22 Febru   | uary 2023   | and shall   | end at 4.0  | 00 pm Nev  | v York (Ea | stern Time | e) on 21 A  | egin at 9.00<br>lugust 2023<br>Central Bank | or such o  |             |
| Initial Offer Price  |  | refer to th   |             |             |            | ectus enti | itled "Adm | inistration | of the Cor                                  | mpany – I  | Minimur     |

Sustainable investment means an investment in an economic activity that contributes to an environmental or social objective, provided that the investment does not significantly harm any environmental or social objective and that the investee companies follow good governance practices.

The **EU Taxonomy** is a classification system laid down in Regulation (EU) 2020/852, establishing a list of environmentally sustainable economic activities. That Regulation does not lay down a list of socially sustainable economic activities. Sustainable investments with an environmental objective might be aligned with the Taxonomy or not.

Product name: FTGF Western Asset UK Investment Grade Credit Fund

Legal entity identifier: 549300XEBUFPR86JA985

# Environmental and/or social characteristics

| Does this financial product have a sustant relevant, the percentage figure represents the minima.  Yes   | ainable investment objective? [tick and fill in as um commitment to sustainable investments]  No  |
|--|---|
| It will make a minimum of sustainable investments with an environmental objective:%  in economic activities that qualify as environmentally sustainable under the EU Taxonomy  in economic activities that do not qualify as environmentally sustainable under the EU Taxonomy | It promotes Environmental/Social (E/S) characteristics and while it does not have as its objective a sustainable investment, it will have a minimum proportion of 1% of sustainable investments  with an environmental objective in economic activities that qualify as environmentally sustainable under the EU Taxonomy  with an environmental objective in economic activities that do not qualify as environmentally sustainable under the EU Taxonomy  with a social objective |
| It will make a minimum of sustainable investments with a social objective:%  | It promotes E/S characteristics, but will not make any sustainable investments  |



# What environmental and/or social characteristics are promoted by this financial product?

The Fund promotes the following environmental and/or social characteristics:

- alignment with one or more UN Sustainable Development Goals ("SDGs") compared to the Fund's benchmark through investment in green, social, sustainable and sustainability-linked bonds and through best-in-class investment;
- alignment with the following PAI indicators:
  - GHG Intensity (PAI #3 and PAI #15);
  - Social and Employee Matters (PAI #10); and
  - Controversial Weapons (PAI #14).

No reference benchmark has been designated for the purpose of attaining the environmental or social characteristics promoted by the Fund.

What sustainability indicators are used to measure the attainment of each of the environmental or social characteristics promoted by this financial product? Sustainability indicators measure how the environmental or social characteristics promoted by the financial product are attained.

Principal adverse impacts are the most significant negative impacts of investment decisions on sustainability factors relating to environmental, social and employee matters, respect for human rights, anticorruption and antibribery matters.

The sustainability indicators used to measure the attainment of each of the environmental or social characteristics promoted by the Fund are:

- the following PAI indicators:
  - PAI #3 and PAI #15, as applicable, to measure the GHG intensity of corporate and sovereign issuers against the Fund's benchmark;
  - PAI #10 to measure alignment of issuers with UN Global Compact ("UNGC") principles and OECD Guidelines for Multinational Enterprises; and
  - PAI #14 to assess exposure to issuers involved in the manufacture or sale of controversial weapons.
- the allocation to green, social, sustainable and sustainability-linked bonds.

# What are the objectives of the sustainable investments that the financial product partially intends to make and how does the sustainable investment contribute to such objectives?

The Fund's sustainable investments are in green, social, sustainable and sustainability-linked bonds which are achieved through a minimum allocation to issuers aligned with the SDGs compared to the Fund's benchmark and issuers that meet best-in-class thresholds. The proceeds of such bonds shall be used for projects, or have sustainability-linked KPIs, including, but not limited to:

- Green Projects: renewable energy, energy efficiency, pollution prevention and control, environmentally sustainable management of living natural resources and land use, biodiversity, clean transportation, sustainable water and wastewater management, climate change adaptation, circular economy and green buildings; and
- Social Projects: affordable housing, affordable infrastructure (clean drinking water, sanitation), employment programmes and socio-economic advancement such as, but not restricted to, education, diversity, equality and inclusion to name a few.

# How do the sustainable investments that the financial product partially intends to make, not cause significant harm to any environmental or social sustainable investment objective?

The Investment Manager uses proprietary research and PAIs to ensure that sustainable investment do not cause significant harm to any environmental or social sustainable investment objective.

The Investment Manager's PAI tool uses data from multiple sources (external 3rd party vendors such as, but not limited to, MSCI ESG, ISS, World Bank, BloombergNEF, S&P Trucost, Transition Pathway Initiative, NGOs, and academic institutions) which, together with its proprietary research, helps to identify issuers that demonstrate weak sustainability attributes / adverse impacts as measured by the reference to PAI indicators. This enables the Investment Manager to invest in issuers which align with the PAI indicators while avoiding issuers which do not align. As part of the Fund's investment in green, social, sustainable and sustainability-linked bonds, the Investment Manager applies this approach to determine whether a bond meets sustainability criteria.

Additionally, sovereign issuers are subjected to tests based on their political liberties and/or corruption.

When deploying funds to sustainable investments, especially the minimum 1% of portfolio of the Fund committed towards environmental objectives, the Investment Manager applies additional qualitative assessment (based on internal research or on external third-party opinion) of the issuers and of the projects "do no significant harm" eligibility.

Further, a number of exclusions are applied to the Fund to preclude issuers that cause significant harm, as detailed further in this annex.

— How have the indicators for adverse impacts on sustainability factors been taken into account?

The Investment Manager has developed a proprietary PAI tool which can take into account all mandatory PAIs and which helps measure the Fund's portfolio alignment with respect to PAI

indicators that are deemed to be material to the Fund. The PAI tool identifies issuers that lag their peers with respect to their PAIs and allows the Investment Manager to assess the Fund's exposure to PAIs compared to its benchmark.

PAIs serve as a useful barometer to gauge which issuers to seek to invest in: PAI #3 for corporate GHG intensity and PAI #15 for sovereign GHG intensity, respectively; exclusions based on PAI #10 on issuers that fail as per UNGC and OECD Principles; and PAI #14 on issuers that fail on controversial weapons across the whole Fund compared to those in the investable universe; and investee countries that are deemed inappropriate based on our the Investment Manager's own assessment and third party data. Therefore, the PAI tool is a useful input to evaluate appropriate portfolio actions, such as but not limited to, engagement, divestment, inclusions, and exclusions.

While the Fund has not committed to having a PAI average better than its benchmark, the difference between these two metrics helps to inform how successful the Fund is in managing adverse impacts.

How are the sustainable investments aligned with the OECD Guidelines for Multinational Enterprises and the UN Guiding Principles on Business and Human Rights? Details:

The Fund adheres to explicit guidelines on issuers that fail as per UNGC Principles and OECD Guidelines by excluding issuers that fail these guidelines. Fails are based on internal research which identifies gaps. In addition, the Investment Manager's engagement is built on the principles of UNGC and OECD Guidelines. Issuers that are deemed to fail as per UNGC are added to an ESG Red List which is then used to exclude issuers from investment by the Fund. The Investment Manager seeks to engage with issuers where it has concerns, which may or may not yet have explicitly failed as per the underlying guidelines. These issuers may be put onto an ESG Red list or ESG Watch List which is evaluated regularly to assess progress made by issuers in meeting criteria that helps move them away from failing as per UNGC principles.

Issuers that are in the ESG Red List or ESG Watch List are considered internally by the Investment Manager's ESG Cross Mandate Task Force in order to determine progress made by the issuer to mitigate the risk and to ensure that issuer inclusion / exclusion is based not on backward looking data alone, but rather that trends and progress (or lack thereof) is identified as soon as possible.

The EU Taxonomy sets out a "do not significant harm" principle by which Taxonomy-aligned investments should not significantly harm EU Taxonomy objectives and is accompanied by specific EU criteria.

The "do no significant harm" principle applies only to those investments underlying the financial product that take into account the EU criteria for environmentally sustainable economic activities. The investments underlying the remaining portion of this financial product do not take into account the EU criteria for environmentally sustainable economic activities.

Any other sustainable investments must also not significantly harm any environmental or social objectives.



# Does this financial product consider principal adverse impacts on sustainability factors?

Yes, the manner in which PAIs are considered and taken into account is set out in further detail above.



### What investment strategy does this financial product follow?

The broad investment philosophy of the Investment Manager is long-term fundamental value investing with diversified strategies to manage overall portfolio risk, employing multiple independent strategies so that no single allocation or strategy dominates risk or returns. Investment Manager's investment decision-making

The investment strategy guides investment decisions based on factors such as investment objectives and risk tolerance. process and organisation are specifically designed to align with and to support this philosophy. Sector and security selection opportunities are informed by disciplined bottom-up credit analysis and research from regional and sector teams around the world. The focus is to build transparent and liquid portfolios, which invest primarily in larger, well traded, transferable fixed-income securities, with derivatives used where appropriate for hedging and efficient portfolio management purposes.

#### ESG Research

ESG considerations are fully integrated into the Investment Manager's research, investment process and risk management. The Investment Manager's research analysts are responsible for providing fundamental analysis at the industry and issuer levels and opining on industry and issuer risk/reward characteristics. The Investment Manager's research analysts have designed proprietary frameworks that identify material E, S and G risks across sovereigns, various credit sectors and securitised fixed-income asset classes. The Investment Manager's proprietary research on issuers' ESG risks is used in the context of ensuring that, in addition to overall issuer assessment, securities held in the Fund that are classified as "sustainable investments" according to SFDR regulations do no significant harm to any other environmental or social sustainable objectives. In addition, the Investment Manager utilises ESG data and issuer industry-exposure screens as part of its proprietary research to identify issuers that fail certain industry guidelines. These include the OECD Guidelines for Multinational Enterprises and the UN Guiding Principles on Business and Human Rights, which are described in further detail in this annex. Furthermore, the assessment of ESG risks as part of the Investment Manager's fundamental research enables the Investment Manager to assess the key issues likely to affect the creditworthiness of issuers and to engage with issuers on ESG risks, as further described below.

The Investment Manager's research analysts document the E, S and G factors deemed relevant and financially material for each issuer. Analysts opine on the ESG factors' potential impact on the sustainability of the issuer's business model and on the risk premium associated with the issuer's securities that is appropriate for its ESG profile. The Investment Manager seeks to identify issuers with improving ESG profiles and avoid issuers with deteriorating ESG profiles and to assess the extent to which these profiles are appropriately reflected in security valuations. The Investment Manager believes that its research analysts are best equipped to analyse ESG factors in conjunction with traditional credit metrics given their deep expertise of the sectors and industries they cover.

### **Portfolio Construction**

The primary responsibility of Investment Manager's portfolio managers is to synthesise the fundamental and relative value opinions of the research analysts with the input of the traders on liquidity and market technicals in order to construct a portfolio that reflects the Investment Manager's investment views within the context of each portfolio's guidelines and risk tolerance. Building on the rigorous ESG research conducted by the research analysts as outlined above, the Investment Manager constructs investment portfolios to capitalise on investment opportunities identified by the research analysts while adhering to investors' risk tolerance including the mitigation of ESG risks. The portfolio undergoes rigorous top-down analysis that draws on various metrics, including ESG considerations such that ESG factors are evaluated when setting the Invesment Manager's sector and issuer positioning across the portfolio. The Invesment Manager considers that issuers with superior ESG practices have a lower cost of debt, favourable future bond spreads and tend to experience lower drawdowns during periods of market stress, while the converse is considered true for issuers deemed to be lower in ESG quality. Further, the Investment Manager considers that poor quality ESG issuers are more likely to be adversely affected by developments such as legal sanctions, the introduction of new regulations, or shifts in consumer sentiment.

The Invesment Manager has developed a proprietary SDG framework that seeks to identify issuers that contribute to the advancement of the SDGs either through their issuance of bonds with sustainability-aligned use of proceeds or through their best-in-class sustainability practices. The Investment Manager uses various metrics to identify issuers that align with SDGs. Some of these metrics include, but are not limited to, the percentage of renewable energy production, water efficiency and recycling targets, the percentage of women on the board and the percentage of minorities in management roles. These metrics are compared with peers to understand if the issuer aligns with the relevant SDG. SDG themes covered include: Renewable Energy (SDG 7), Water Management (SDG 6), Resource Conservation (SDG 12, 13), Diversity and Inclusion (SDG 5, 8, 10) and Health and Well Being (SDG 3). When identifying "best in class" issuers, the Investment Manager seeks to exclude issuers that suffer from very severe controversies so that issuers that qualify as "best in class" as per one metric but fail on another are not inadvertently selected.

#### Risk Manaaement

The Investment Manager incorporates an assessment of material ESG risks such as climate change – physical risks and transition risks from a move to a low carbon economy; human rights and supply chain management, product safety and security, diversity and development of talent, transparency, board structure and governance, to better assess the risks that are likely to affect creditworthiness and valuation. Therefore, every proprietary framework used for valuation identifies and assesses material E, S and G risks.

Post-investment, the research analysts monitor, evaluate and engage with companies relating to material ESG issues. Additionally, Invesment Manager has developed a proprietary methodology to conduct stress tests on the impact of climate change on investment portfolios to further support the investment process.

#### **Engagement**

Engagement with issuers' management allows the research analysts to obtain additional perspectives on ESG concerns that are inadequately addressed by existing policies and disclosures. The information gleaned through engagement provides important inputs into the Investment Manager's research. Although bondholders possess very different legal rights than shareholders, the Invesment Manager believes it can impact ESG practices given its role in determining issuers' cost of debt capital. As long-term, value-oriented investors, issuers that lag their peers in ESG practicies, in particular due to historical ESG deficiencies, may still be held in portfolios as long as the Investment Manager believes that the issuers' ESG profiles will improve. However, the Invesment Manager may avoid or hold less exposure to such issuers or require their securities to offer more compensation in the form of higher yields or wider yield spreads to government bonds. By reinforcing the linkage between ESG practices and the cost of capital in its meetings with issuer management, the Invesment Manager pushes issuers to improve their behaviour around material issues. The Invesment Manager's engagement process is aligned with the principles of the United Nations Global Compact. The Investment Manager principally seeks to engage with issuers on themes including:

- Climate Risk and Environmental Management
- Diversity and Development of Talent
- Human Rights and Supply Chain Management
- Transparency in Reporting
- Governance and Corporate Management
  - What are the binding elements of the investment strategy used to select the investments to attain each of the environmental or social characteristics promoted by this financial product?

The binding elements of the investment strategy are:

- 1. the Fund will have a minimum portfolio ESG rating of BBB as rated by MSCI;
- 2. the Fund's portfolio will have a weighted average carbon intensity 20% lower than that of the benchmark (using Scope 1 and Scope 2 emissions), aligning with PAI indicators #3 and #15;
- the Fund's aggregate exposure to issuers aligned with one or more SDGs will exceed that of the benchmark;
- the Fund will not invest in:
  - a. issuers that do not follow good governance practices, as determined by the Investment Manager having regard to the governance factors contained in the Prospectus section entitled "Sustainability Risk";
  - b. issuers deriving over 5% of revenue from tobacco production and/or distribution and the production of nuclear weapons;
  - c. issuers deriving over 10% of revenue from civilian firearms (manufacture or supply), conventional weapons or thermal coal mining (production or distribution);
  - d. issuers that manufacture controversial weapons (anti-personnel landmines, biochemical weapons, blinding laser weapons, depleted uranium, incendiary weapons, and non-

detectable fragments), own a controversial weapons company, or are owned by a controversial weapons company, aligning with PAI indicator #14; and

- **e.** issuers that 'Fail' UNGC and OECD principles based on internal research which seeks to identify gaps in issuers meeting their goals, aligning with PAI indicator #10.
- What is the committed minimum rate to reduce the scope of the investments considered prior to the application of that investment strategy?

There is no committed minimum rate to reduce the scope of the investments considered prior to the application of the investment strategy.

What is the policy to assess good governance practices of the investee companies? The Investment Manager's research analysts assess board and senior management's experience, qualification, and diversity to determine leadership quality. Analysts evaluate board independence to gauge the effectiveness of board oversight, issuer ownership structure, capital management, and bond covenants to protect against potentially conflicting interests of shareholders and deal sponsors to form a holistic assessment on the effectiveness of board oversight.

In addition, the Investment Manager's PAI tool helps to demonstrate strong sustainability attributes as measured by PAIs which has been detailed previously. Issuers that are deemed to have failed PAI indicator #10 and PAI indicator #14, as described above, will not be included in the portfolio.



Asset allocation describes the share of investments in specific assets.

**Good governance** 

practices include sound management

employee relations, remuneration of

structures,

staff and tax

compliance.

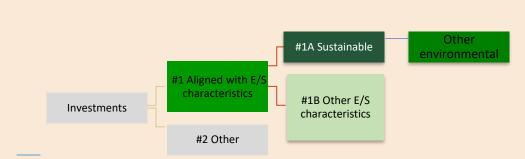
Taxonomy-aligned activities are expressed as a share

- turnover
   reflecting the
   share of revenue
   from green
   activities of
   investee
   companies
- expenditure
  (CapEx) showing
  the green
  investments made
  by investee
  companies, e.g. for
  a transition to a
  green economy.
- operational expenditure (OpEx) reflecting green operational activities of investee companies.

### What is the asset allocation planned for this financial product?

The Investment Manager employs a binding proprietary ESG methodology which is applied to at least 80% of the Fund's portfolio. The remaining portion (<20%) of the portfolio is not aligned with the promoted characteristics and consists of liquid assets (ancillary liquid assets, bank deposits, money market instruments and money market funds).

Out of the Fund's portfolio segment which is aligned with the promoted environmental and/or social characteristics, the Fund undertakes a further commitment to invest a minimum of 1% of its portfolio to sustainable investments, with the portion of investments aligned with environmental and/or social characteristics



**#1** Aligned with E/S characteristics includes the investments of the financial product used to attain the environmental or social characteristics promoted by the financial product.

**#20ther** includes the remaining investments of the financial product which are neither aligned with the environmental or social characteristics, nor are qualified as sustainable investments.

The category **#1 Aligned with E/S characteristics** covers:

- The sub-category **#1A Sustainable** covers sustainable investments with environmental or social objectives.
- The sub-category **#1B Other E/S characteristics** covers investments aligned with the environmental or social characteristics that do not qualify as sustainable investments.
  - How does the use of derivatives attain the environmental or social characteristics promoted by the financial product?

The Fund may invest in certain types of derivatives for investment purposes or efficient portfolio management purposes, but these do not attain the environmental or social characteristics of the Fund.



To what minimum extent are sustainable investments with an environmental objective aligned with the EU Taxonomy?

0%

Does the financial product invest in fossil gas and/or nuclear energy related activities that comply with the EU Taxonomy<sup>71</sup>?

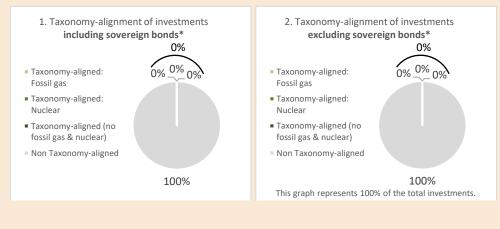
Yes:

In nuclear energy

X No

In fossil gas

The two graphs below show in green the minimum percentage of investments that are aligned with the EU Taxonomy. As there is no appropriate methodology to determine the Taxonomy-alignment of sovereign bonds\*, the first graph shows the Taxonomy alignment in relation to all the investments of the financial product including sovereign bonds, while the second graph shows the Taxonomy alignment only in relation to the investments of the financial product other than sovereign bonds.



\* For the purpose of these graphs, 'sovereign bonds' consist of all sovereign exposures

What is the minimum share of investments in transitional and enabling activities? 0%



What is the minimum share of sustainable investments with an environmental objective that are not aligned with the EU Taxonomy?

1%



What is the minimum share of socially sustainable investments?

To comply with the EU Taxonomy, the criteria for fossil gas include limitations on emissions and switching to renewable power or low-carbon fuels by the end of 2035. For nuclear energy, the criteria include comprehensive safety and waste management rules. **Enabling activities** 

directly enable other activities to make a substantial contribution to an environmental objective.

Transitional

activities are
activities for which
low-carbon
alternatives are not
yet available and
among others have
greenhouse gas
emission levels
corresponding to
the best
performance.

are
sustainable
investments with an
environmental
objective that do
not take into
account the criteria
for environmentally
sustainable
economic activities
under the EU
Taxonomy.

<sup>&</sup>lt;sup>71</sup> Fossil gas and/or nuclear related activities will only comply with the EU Taxonomy where they contribute to limiting climate change ("climate change mitigation") and do not significantly harm any EU Taxonomy objective - see explanatory note in the left hand margin. The full criteria for fossil gas and nuclear energy economic activities that comply with the EU Taxonomy are laid down in Commission Delegated Regulation (EU) 2022/1214.



What investments are included under "#2 Other", what is their purpose and are there any minimum environmental or social safeguards?

'#2 Other' includes cash and derivatives for which there are no minimum environmental or social safeguards.



Is a specific index designated as a reference benchmark to determine whether this financial product is aligned with the environmental and/or social characteristics that it promotes?

No

Reference benchmarks are indexes to measure whether the financial product attains the environmental or social characteristics that they promote.

How is the reference benchmark continuously aligned with each of the environmental or social characteristics promoted by the financial product?

N/A

How is the alignment of the investment strategy with the methodology of the index ensured on a continuous basis?

N/A

How does the designated index differ from a relevant broad market index?

N/A

Where can the methodology used for the calculation of the designated index be found?

N/A



Where can I find more product specific information online?

More product-specific information can be found on the website:

http://www.franklintempleton.ie/91540

# Fund Supplement for the Legg Mason Western Asset US Adjustable Rate Fund

This Supplement is dated 21 February 2023.

This Supplement contains information specific to the Legg Mason Western Asset US Adjustable Rate Fund (the "Fund"), a sub-fund of Franklin Templeton Global Funds plc. The Company is an umbrella fund with segregated liability between sub-funds. This Supplement forms part of and should be read in conjunction with the latest Base Prospectus.

This Fund is closed to new subscriptions (including conversions into the Fund) and is in the process of being terminated.

**INVESTMENT OBJECTIVE AND POLICIES:** The Fund's investment objective is to provide high current income and to limit the degree of fluctuation of its Total Asset Value resulting from movements in interest rates.

The Fund seeks to achieve its investment objective by investing at least 80% of its Net Asset Value in various types of adjustable rate debt securities issued by US Issuers (including variable rate securities, floating rate securities and adjustable rate mortgage-backed and asset-backed securities that are structured as debt securities) and listed or traded on Regulated Markets listed in Schedule III of the Base Prospectus. The Fund may also invest in aggregate up to 20% of its Net Asset Value in fixed rate debt securities and Money Market Instruments. The debt securities in which the Fund may invest include: debt securities issued or guaranteed by the US government, its agencies, instrumentalities and political sub-divisions; debt securities issued by other national governments, their agencies, instrumentalities and political sub-divisions; debt securities of supranational organisations such as freely transferable promissory notes, bonds and debentures; corporate debt securities, including freely transferable promissory notes, debentures, bonds; convertible and non-convertible notes; commercial paper, certificates of deposits, and bankers acceptances issued by industrial, utility, finance, commercial banking or bank holding company organisations; and mortgage-backed and asset-backed securities structured as debt securities. A maximum of 10% of the Fund's Net Asset Value may be invested in units or shares of other collective investment schemes within the meaning of Regulation 68(1)(e) of the UCITS Regulations. A maximum of 5% of the Fund's Net Asset Value may be invested in warrants. The Fund may invest in certain types of derivatives, as described in the "Investment Techniques and Instruments and Financial Derivative Instruments" section of the Base Prospectus, including options, futures and options on futures, swaps (including total return swaps) and forward currency exchange contracts. The Fund may be leveraged to up to 100% of its Net Asset Value (as calculated using the commitment approach) as a result of its use of derivative instruments. The Fund may have long positions (including derivatives) of up to 200% of its Net Asset Value, and the Fund may have short derivative positions of up to 100% of its Net Asset Value, as calculated using the commitment approach. Subject to these limits, the Fund is expected to be net long. The Fund may take long and short derivative positions on individual debt securities, indices (which meet the eligibility requirements of the Central Bank) comprised of the assets described in these policies, currencies and interest rates. However, the Fund will not take direct short positions on individual securities.

The Fund may have exposure to Reverse Repurchase Agreements for efficient portfolio management purposes and subject to the requirements of the Central Bank. The Fund's maximum exposure to total return swaps and SFTs, based on the notional value of such instruments, is 100% of its Net Asset Value. It is expected that the Fund will have exposure to these instruments in the range of 0% to 20% of its Net Asset Value.

Unlike fixed rate debt securities, the interest rates of the Fund's adjustable rate mortgage-backed and asset-backed securities are periodically readjusted to reflect current changes in interest rates. Readjustments typically occur between one and 36 months. Therefore, the Fund's Net Asset Value generally will not rise or fall inversely to changes in market interest rates as sharply as it would if the Fund invested primarily in fixed rate debt securities.

The Fund invests in US government securities and securities rated at the time of purchase in the two highest long-term rating categories by a NRSRO. The Fund may invest up to 20% of its Net Asset Value in debt securities that are unrated but determined to be of a quality equivalent to such two highest categories by the Sub-Investment Manager. Any security which is subsequently downgraded to below Investment Grade, or if unrated, which the Sub-Investment Manager subsequently determine to be of a quality equivalent to below Investment Grade, will be disposed of in a prudent fashion in the best interests of the Fund. See Schedule IV of the Base Prospectus for more information on the ratings of the various NRSROs.

It is expected that the Fund will maintain average portfolio duration of between zero and one year. However, the Fund may invest in individual securities of any duration. The Investment Manager and Sub-Investment Manager (collectively, "Western Asset") seek to achieve low volatility of Net Asset Value by diversifying the Fund's assets among investments that Western Asset believes will, in the aggregate, be resistant to significant fluctuations in market value. There is no assurance, however, that volatility can be stabilised in this way. Western Asset evaluates the attractiveness of different sectors of the bond market and values individual securities within those sectors relative to other available securities

Investors should note that an investment in the Fund should not constitute a substantial proportion of an investment portfolio and may not be appropriate for all investors.

Investors' attention is drawn to the section entitled "Further Information on the Securities in Which the Funds May Invest" in the Base Prospectus.

**FUND CATEGORY:** Fixed Income Fund.

**PROFILE OF A TYPICAL INVESTOR:** The Fund could be a suitable investment for investors interested in a fund that is seeking a high level of current income with an anticipation of a limited degree of fluctuation in the Fund's Net Asset Value per Share resulting from movements in interest rates. The typical investor in this Fund will have a one- to three-year investment horizon.

**PRIMARY RISKS:** The Fund's primary risks are:

- Risks of Debt Securities
  - Interest Rate Risk
  - Liquidity Risk
  - o Credit Risk
  - Risk of Government Securities
  - Risk of Rated and Unrated Securities
  - Derivatives Risks
- Risks of Mortgage-Backed Securities
- Risks of Asset-Backed Securities
- Concentration Risk

**DERIVATIVE RISK MEASUREMENT METHODOLOGY:** Commitment approach.

**INVESTMENT MANAGER:** Western Asset Management Company Limited.

SUB-INVESTMENT MANAGER: Western Asset Management Company, LLC

BASE CURRENCY OF FUND: US Dollar.

### KEY INFORMATION FOR BUYING, SELLING AND EXCHANGING SHARES:72

Dealing Deadline: 4.00 pm in New York (Eastern Time) in the United States on the relevant

Dealing Day.

Valuation Point: 4.00 pm in New York (Eastern Time) in the United States.

**Settlement:** Three Business Days after the relevant Dealing Day for Share subscriptions.

Three Business Days from receipt by the Administrator of correct redemption

documentation for Share redemptions.

Business Day: A day on which the New York Stock Exchange is open for normal business or

any such other day as the Directors may determine and notify in advance to

Shareholders.

**Share Class Types:** See Summary of Shares table below.

Fees & Expenses: See Summary of Shares table below.

<sup>72</sup> See the Base Prospectus for more detailed information.

### **SUMMARY OF SHARES:**

| SHARE CLASSES AV   | AILABLE                                      |  |              |             |            |            |            |                  |            |             |
|--|--|--|--------------|-------------|------------|------------|------------|------------------|------------|-------------|
|  | Class<br>A                                   | Class<br>B   | Class<br>C   | Class<br>E  | Class<br>F | Class<br>R | Class<br>X | Premier<br>Class | S<br>Class | LM<br>Class |
| Accumulating Share Classes                                     | Yes  | Yes  | Yes          | Yes         | Yes        | Yes        | Yes        | Yes              | Yes        | Yes         |
| Distributing Share<br>Classes(other than<br>Plus (e) and Plus) | Yes  | Yes  | Yes          | Yes         | Yes        | Yes        | Yes        | Yes              | Yes        | Yes         |
| Frequency of<br>Dividend<br>Declarations                       | Daily, m                                     | onthly, qua  | arterly, ser | ni-annually | , annually | ·.         |            |                  |            |             |
| Distributing Plus (e)<br>Share Classes                         | Yes  | No   | No           | Yes         | Yes        | Yes        | Yes        | Yes              | Yes        | Yes         |
| Distributing Plus<br>Share Classes                             | Yes  | No   | No           | Yes         | Yes        | Yes        | Yes        | Yes              | Yes        | Yes         |
| Frequency of<br>Dividend<br>Declarations                       | Monthly.                                     | Monthly.   |              |             |            |            |            |                  |            |             |
| FEES & EXPENSES  | •  |  |              |             |            |            |            |                  |            |             |
| Initial Sales Charge   | 5.00%  | None   | None         | 2.50%       | None       | None       | None       | None             | None       | None        |
| Contingent Deferred<br>Sales Charges                           | None   | 5.00%  | 1.00%        | None        | None       | None       | None       | None             | None       | None        |
| Annual Management<br>Fee                                       | 1.10%  | 1.35%  | 1.60%        | 1.70%       | 0.85%      | 0.70%      | 0.60%      | 0.60%            | 0.50%      | None        |
| Annual Shareholder<br>Services Fee                             | 0.15%  | 0.15%  | 0.15%        | 0.15%       | None       | 0.15%      | 0.15%      | None             | None       | None        |
| Annual<br>Administration and<br>Depositary Fee                 | 0.15%  | 0.15%  | 0.15%        | 0.15%       | 0.15%      | 0.15%      | 0.15%      | 0.15%            | 0.15%      | 0.15%       |
| OTHER INFORMATIO   | N  |  |              |             |            |            |            |                  |            |             |
| Currency<br>Denomination                                       | (AUD); S<br>Hong Ko<br>Dollars (<br>Share cl | US Dollars (US\$); Euro (€); Pound Sterling (GBP); Singapore Dollars (SGD); Australian Dollars (AUD); Swiss Francs (CHF); Japanese Yen (JPY); Norwegian Kroner (NOK); Swedish Kronor (SEK); Hong Kong Dollars (HKD); Canadian Dollars (CAD); offshore Chinese renminbi (CNH); New Zealand Dollars (NZD); Korean Won (KRW); Polish Zloty (PLN).  Share classes in the currencies other than the Base Currency are available in unhedged or hedged versions. |              |             |            |            |            |                  |            |             |
| Minimum<br>Subscription<br>Amounts                             | Please r                                     | efer to Sch  | nedule IX o  | of the Base | e Prospec  | tus.       |            |                  |            |             |
| Share Class<br>Eligibility &<br>Restrictions                   | Please r                                     | efer to Sch  | nedule V o   | f the Base  | Prospect   | us.        |            |                  |            |             |

| GRANDFATHERED SHARE CLASSES  |             |             |  |  |  |  |  |  |  |
|--|-------------|-------------|--|--|--|--|--|--|--|
|  | Class A (G) | Class L (G) |  |  |  |  |  |  |  |
| Accumulating Share Classes   | Yes         | Yes         |  |  |  |  |  |  |  |
| Distributing Share Classes (other than Plus (e) and Plus)                    | Yes         | Yes         |  |  |  |  |  |  |  |
| Frequency of Dividend Declarations   | Daily.      |             |  |  |  |  |  |  |  |
| Currency Denomination  | US\$        | US\$        |  |  |  |  |  |  |  |
| FEES & EXPENSES  |             |             |  |  |  |  |  |  |  |
| Initial Sales Charge   | None        | None        |  |  |  |  |  |  |  |
| Contingent Deferred Sales<br>Charges1  | None        | 1.00%       |  |  |  |  |  |  |  |
| Annual Management Fee  | 1.10%       | 1.60%       |  |  |  |  |  |  |  |
| Annual Shareholder Services<br>Fee   | None        | None        |  |  |  |  |  |  |  |
| Annual Administration and Depositary Fee                                     | 0.15%       | 0.15%       |  |  |  |  |  |  |  |
| OTHER INFORMATION  |             |             |  |  |  |  |  |  |  |
| Share Class Eligibility & Please refer to Schedule V of the Base Prospectus. |             |             |  |  |  |  |  |  |  |

# Fund Supplement for the FTGF Western Asset US Core Bond Fund

This Supplement is dated 26 January 2024.

This Supplement contains information specific to the FTGF Western Asset US Core Bond Fund (the "Fund"), a sub-fund of Franklin Templeton Global Funds plc. The Company is an umbrella fund with segregated liability between sub-funds. This Supplement forms part of and should be read in conjunction with the latest Base Prospectus.

Prospective investors should refer to the annex to this Supplement regarding the Fund's environmental and / or social characteristics.

**INVESTMENT OBJECTIVE AND POLICIES:** The Fund's investment objective is to maximise total return through income and capital appreciation.

The Fund invests at least 75% of its Net Asset Value in debt securities that are (i) listed or traded on Regulated Markets located in Developed Countries and Emerging Market Countries; (ii) denominated in US Dollars and (iii) rated at the time of purchase at least BBB by S&P or the equivalent by another NRSRO or, if not rated, deemed by the Investment Manager and Sub-Investment Manager to be of comparable quality. See Schedule IV of the Base Prospectus for more information on the ratings of the various NRSROs. The Fund may invest in the following types of securities that are listed or traded on Regulated Markets: debt securities issued or guaranteed by the US government, its agencies or instrumentalities and political sub-divisions (including inflation-protected securities), corporate debt securities such as freely transferable promissory notes debentures, bonds (including zero coupon bonds), convertible and non-convertible notes, contingent convertible bonds (a maximum of 10% of the Fund's Net Asset Value may be invested in contingent convertible bonds), credit-linked notes, commercial paper, certificates of deposits, and bankers acceptances issued by industrial, utility, finance, commercial banking or bank holding company organisations; mortgage-backed and assetbacked securities; preferred shares and other open ended collective investment schemes within the meaning of Regulation 68(1)(e) of the UCITS Regulations. A maximum of 10% of the Fund's Net Asset Value may be invested in units or shares of other collective investment schemes within the meaning of Regulation 68(1)(e) of the UCITS Regulations.

The Fund may have exposure of up to 75% of its Net Asset Value to mortgage-backed and asset-backed securities. The mortgage-backed, asset-backed securities and credit-linked notes in which the Fund invests may contain embedded derivatives and/or leverage, and the Fund may be leveraged as a result, subject to the overall leverage limits set forth below.

The Fund's portfolio will maintain an average MSCI environmental, social and governance ("**ESG**") rating of BBB or better.

At least two-thirds of the Fund's Net Asset Value will be invested in investments of issuers or companies that have their registered office in the United States or that conduct a significant portion of their business activities in the United States. Up to 20% of the Fund's Net Asset Value may be invested in freely transferable debt securities issued by non-US corporations rated at the time of purchase at least BBB by S&P or the equivalent by another NRSRO, provided that (i) such debt securities are denominated in US Dollars; (ii) such debt securities are listed or traded on a Regulated Market as defined under Schedule III of the Base Prospectus. A maximum of 25% of the Fund's Net Asset Value may be invested in convertible notes. The Fund will not invest in equity securities, including warrants, except for preferred shares, provided that not more than 10% of the Fund's Net Asset Value may be invested in preferred shares.

The Fund may invest in certain types of derivatives, as described under the "Investment Techniques and Instruments and Financial Derivative Instruments" section of the Base Prospectus, including options, futures and options on futures, swaps (including total return swaps) and options on swaps, and forward currency exchange contracts. The Fund may be leveraged to up to 100% of its Net Asset Value (as calculated using the commitment approach) as a result of its use of derivative instruments. The

Fund may have long positions (including derivatives) of up to 200% of its Net Asset Value, and the Fund may have short derivative positions of up to 100% of its Net Asset Value, as calculated using the commitment approach. Subject to these limits, the Fund is expected to be net long. The Fund may take long and short derivative positions on individual debt securities, indices (which meet the eligibility requirements of the Central Bank) comprised of the assets described in these policies, currencies and interest rates. However, the Fund will not take direct short positions on individual securities.

The Fund may have exposure to Reverse Repurchase Agreements for efficient portfolio management purposes and subject to the requirements of the Central Bank. The Fund's maximum exposure to total return swaps and SFTs, based on the notional value of such instruments, is 100% of its Net Asset Value. It is expected that the Fund will have exposure to these instruments in the range of 0% to 20% of its Net Asset Value.

**ENVIRONMENTAL**, **SOCIAL AND GOVERNANCE FACTORS**: The securities comprising the investment universe of the Fund are evaluated using a proprietary system and MSCI's ESG framework in order to determine the ESG rating of the overall investment universe and individual issuer and its securities and thereafter the Investment Manager selects investments for the Fund having regard to the investment policy of the Fund and the ESG ratings of the issuers of the relevant securities.

While MSCI data is the primary source of ESG ratings, where MSCI ESG ratings data is unavailable, the portfolio manager may rely on a relevant Western Asset ESG rating for the issuer.

As part of the assessment, the Fund uses third party ESG data, from but not limited to, MSCI and the World Bank, to measure, amongst other elements, carbon intensity for corporate and for sovereign issuers, respectively. UNSDG alignment is measured using Western Asset's proprietary framework based on the data obtained from third party data providers.

The Fund seeks to invest in securities of issuers that, in the aggregate, achieve a weighted average portfolio carbon intensity<sup>73</sup> which is at least 20% lower than the Bloomberg US Aggregate Index] (the "Benchmark"). Weighted average carbon emissions intensity refers to the Greenhouse Gas ("GHG") Protocol Scope 1<sup>74</sup> and Scope 2<sup>75</sup> carbon emitted by an issuer.

As set out in the investment policy, the Fund's portfolio will maintain an average MSCI ESG rating of BBB or better which, according to MSCI's methodology, is an average or better rating compared to industry peers, indicating a credible alignment to ESG characteristics.

Additionally, the Fund will seek to align, better than the Benchmark, with regards to investments in securities of issuers whose activities contribute to at least 1 of 8 selected United Nations Sustainable Development Goals ("UNSDGs") (collectively, "UNSDGs Issuers"). This implies that the Fund will have a higher allocation to UNSDG Issuers than the Benchmark. The basis for determining alignment with UNSDGs will be based on the definition as described in points 1-3 below. The Investment Manager defines alignment through three lenses:

- 1) Thematic (green, social, sustainability and sustainability-linked) bonds, where use of proceeds directly finance projects that advance the UNSDGs;
- 2) Companies that contribute to a positive transformation in their industry through their best-inclass sustainable business practices. This typically includes, but is not limited to, companies that feature in the upper quartile vs their peer-group or other suitable best in class bucket, for their relevant sector or relevant sustainability theme. Various metrics may be used for the assessment. These metrics may include, but are not limited to, % energy reduction, % renewable energy use, % raw materials consumed, % recycled, waste management, water efficiency metrics, % women and minorities in board and management; and

<sup>74</sup> Scope 1 emissions are direct GHG emissions that occur from sources that are controlled or owned by an organization (e.g., emissions associated with fuel combustion in boilers, furnaces, vehicles).

<sup>75</sup> Scope 2 emissions are indirect GHG emissions associated with the purchase of electricity, steam, heat, or cooling.

<sup>&</sup>lt;sup>73</sup> Weighted Average Carbon Intensity: a portfolio's exposure to carbon-intensive companies, calculated as metric tons CO2 /USD 1 million revenues for corporates and calculated as metric tons of CO2 / per PPP\$ million GDP for sovereigns.

3) Companies that operate in industries that provide products and services that advance the UNSDGs (i.e. companies which operate in industries which naturally align with the UNSDGs such as, but not limited to, biotech, pharmaceuticals, medical equipment and devices, renewable energy, carbon capture & emissions reduction, water purification and recycling, gender and income inequality) and that are not subject to the exclusions listed below.

The Fund will exclude investments in securities of the following issuers:

- Issuers that do not follow good governance practices, as determined by the Investment Manager having regard to the governance factors contained in the Prospectus section entitled "Sustainability Risk".
- Issuers deriving over 5% of revenue from tobacco production and/or distribution:
- Issuers deriving over 10% of revenue from:
  - civilian firearms (manufacturing/ supply)
  - · any involvement in conventional weapons
  - thermal coal mining (production/distribution)
- Issuers deriving over 5% of revenue from the production of nuclear weapons.
- Issuers that manufacture controversial weapons <sup>76</sup> (i.e. anti-personnel landmines, biochemical weapons, blinding laser weapons, depleted uranium, incendiary weapons, and non-detectable fragments), own a controversial weapons company, or are owned by a controversial weapons company.
- Issuers assessed as "fail" under the UN Global Compact.

The Investment Manager will engage with issuers on environmental, social and governance practices through conversations with management. The Investment Manager's engagement process seeks to align with the United Nations Global Compact principles 77, which are widely accepted corporate sustainability guidelines that meet fundamental responsibilities in the areas of anti-corruption, human rights, labour and the environment. The Ten Principles of the United Nations Global Compact are derived from the Universal Declaration of Human Rights, the International Labor Organization's Declaration on Fundamental Principles and Rights at Work, the Rio Declaration on Environment and Development, and the United Nations Convention Against Corruption.

**TAXONOMY REGULATION:** The Fund promotes environmental characteristics and is classified as an Article 8 pursuant to the Sustainable Finance Disclosure Regulation ((EU) 2019/2088).

The investments underlying the Fund do not take into account the EU criteria for environmentally sustainable economic activities, including enabling or transitional activities, within the meaning of the Taxonomy Regulation at this time and, therefore, there may be zero investments whose economic activities qualify as environmentally sustainable economic activities under the Taxonomy Regulation. However, in line with its ESG methodology, the Fund may hold investments that seek to contribute to climate change mitigation and climate change adaptation.

Investors should note that the "do no significant harm" principle under Taxonomy Regulation applies only to those investments underlying the Fund that take into account the EU criteria for environmentally sustainable economic activities. The investments underlying the remaining portion of the Fund do not take into account the EU criteria for environmentally sustainable economic activities under the Taxonomy Regulation.

Investors' attention is drawn to the section entitled "Further Information on the Securities in Which the Funds May Invest" in the Base Prospectus.

<sup>&</sup>lt;sup>76</sup> (a) Weapons according to (i) The Convention of the Prohibition of the Use, Stockpiling, Production and Transfer of Anti-Personnel Mines and on their Destruction and (ii) The Convention on the Prohibition of Cluster Munitions and (b) weapons classed as either B- or C- weapons pursuant to the United Nations Biological Weapons Convention and the United Nations Chemical Weapons Convention respectively.

<sup>&</sup>lt;sup>77</sup> The UN Global Compact is a corporate sustainability initiative and requires participating companies to produce an annual Communication on Progress ("COP") that details their work to embed the Ten Principles into their strategies and operations, as well as efforts to support the societal priorities of labour, environment, human rights and anti-corruption. The COP is a visible expression of commitment to sustainability and stakeholders can view it on a company's profile page.

**BENCHMARK:** The Fund's benchmark index is the Bloomberg US Aggregate Index (the "Benchmark"). The Fund is actively managed, and the Investment Manager is not constrained by the Benchmark. The Investment Manager has discretion in selecting investments within the Fund's objective and investment policies. The Benchmark is used for performance comparison purposes and by the Investment Manager in measuring and managing investment risk. The Fund's investments will include components of the Benchmark, although the weightings of the Fund's holdings may differ materially from those of the Benchmark and will normally include instruments not included in the Benchmark. The Investment Manager may overweight such investments in the Benchmark and include other non-Benchmark instruments which it considers to offer more attractive risk/reward characteristics and may underweight or not invest at all in other Benchmark investments which the Investment Manager considers less attractive.

The Benchmark is also used by the Investment Manager to compare the weighted average of carbon emissions intensity of securities held within the Fund's portfolio and to compare alignment with UNSDGs. Fund guidelines are coded in the Investment Manager's proprietary compliance system, which enables the Investment and Compliance Teams to monitor the Fund's alignment to UNSDGs and Weighted Average Carbon Intensity. The Investment Team is able to utilise a suite of reports, which assist in providing an overview of ESG data and Fund's position in relation to various ESG metrics, including weighted average of carbon emissions intensity and alignment with UNSDGs.

**FUND CATEGORY:** Fixed Income Fund.

**PROFILE OF A TYPICAL INVESTOR:** The Fund could be a suitable investment for investors who are looking to invest in a fund that is seeking total return over the long term through income and capital appreciation and who are willing to accept fluctuations (sometimes significant) in the Net Asset Value per Share of the Fund during the short term.

### **PRIMARY RISKS:** The Fund's primary risks are:

- · Risks of Debt Securities
  - Interest Rate Risk
  - o Liquidity Risk
  - Credit Risk
  - Risk of Government Securities
  - Risk of Rated and Unrated Securities
- Custody and Settlement Risks
- Derivatives Risks
- Risks of Mortgage-Backed Securities
- Risks of Asset-Backed Securities
- Concentration Risk
- Risks of Inflation-Protected Securities
- Sustainability Risk
- Risks of Convertible Securities

**DERIVATIVE RISK MEASUREMENT METHODOLOGY:** Commitment approach.

**INVESTMENT MANAGER:** Western Asset Management Company Limited.

SUB-INVESTMENT MANAGER: Western Asset Management Company, LLC

BASE CURRENCY OF FUND: US Dollar.

# KEY INFORMATION FOR BUYING, SELLING AND EXCHANGING SHARES:78

Dealing Deadline: 4.00 pm in New York (Eastern Time) in the United States on the relevant

Dealing Day.

**Valuation Point:** 4.00 pm in New York (Eastern Time) in the United States.

**Settlement:** Three Business Days after the relevant Dealing Day for Share subscriptions.

Three Business Days from receipt by the Administrator of correct redemption

documentation for Share redemptions.

Business Day: A day on which the New York Stock Exchange is open for normal business or

any such other day as the Directors may determine and notify in advance to

Shareholders.

**Share Class Types:** See Summary of Shares table on the following page.

**Fees & Expenses:** See Summary of Shares table on the following page.

<sup>&</sup>lt;sup>78</sup> See the Base Prospectus for more detailed information.

# **SUMMARY OF SHARES:**

|  | Class                              | Class   | Class       | Class       | Class               | Class       | Class      | Class       | Premier     | S     | LM    |
|--|------------------------------------|---|-------------|-------------|---------------------|-------------|------------|-------------|-------------|-------|-------|
| A 1 1 01   | Α                                  | В   | С           | E           | F                   | R           | Т          | Х           | Class       | Class | Class |
| Accumulating Share Classes   | Yes                                | Yes   | Yes         | Yes         | Yes                 | Yes         | Yes        | Yes         | Yes         | Yes   | Yes   |
| Distributing Share<br>Classes<br>(other than Plus (e)<br>and Plus) | Yes                                | Yes   | Yes         | Yes         | Yes                 | Yes         | Yes        | Yes         | Yes         | Yes   | Yes   |
| Frequency of Dividend Declarations                                 |                                    | Dail  | y, monthly  | , quarterly | , semi-annu         | ally, annua | ally.      |             |             |       |       |
| Distributing Plus (e)<br>Share Classes                             | Yes                                | No  | No          | Yes         | Yes                 | Yes         | Yes        | Yes         | Yes         | Yes   | Yes   |
| Distributing Plus Share Classes                                    | Yes                                | No  | No          | Yes         | Yes                 | Yes         | Yes        | Yes         | Yes         | Yes   | Yes   |
| Frequency of Dividend Declarations                                 |                                    | Mon   | thly, quar  | terly, semi | -annually, a        | nually      |            |             |             |       |       |
| FEES & EXPENSES  |                                    | •   |             |             |                     |             |            |             |             |       |       |
| Initial Sales Charge   | 5.00%                              | None  | None        | 2.50%       | None                | None        | None       | None        | None        | None  | None  |
| Contingent Deferred Sales Charges                                  | None                               | 5.00%   | 1.00%       | None        | None                | None        | 3.00%      | None        | None        | None  | None  |
| Annual Management<br>Fee   | 0.80%                              | 1.05%   | 1.30%       | 1.40%       | 0.55% <sup>79</sup> | 0.55%       | 0.80%      | 0.30%       | 0.30%       | 0.20% | None  |
| Annual Shareholder<br>Services Fee                                 | 0.15%                              | 0.15%   | 0.15%       | 0.15%       | None                | 0.15%       | 0.15%      | 0.15%       | None        | None  | None  |
| Annual Supplemental Distribution Fee                               | None                               | None  | None        | None        | None                | None        | 1.00%      | None        | None        | None  | None  |
| Annual Administration and Depositary Fee                           | 0.15%                              | 0.15%   | 0.15%       | 0.15%       | 0.15%               | 0.15%       | 0.15%      | 0.15%       | 0.15%       | 0.15% | 0.15% |
| OTHER INFORMATION  |                                    |   |             |             |                     |             |            |             |             |       |       |
| Currency Denomination  | Francs (HKD); (KRW); Share classes | US Dollars (US\$); Euro (€); Pound Sterling (GBP); Singapore Dollars (SGD); Australian Dollars (AUD); Swiss Francs (CHF); Japanese Yen (JPY); Norwegian Kroner (NOK); Swedish Kronor (SEK); Hong Kong Dollars (HKD); Canadian Dollars (CAD); offshore Chinese renminbi (CNH); New Zealand Dollars (NZD); Korean Wor (KRW); Polish Zloty (PLN); Hungarian Forint (HUF); Czech Koruna (CZK).  Share classes in the currencies other than the Base Currency are available in unhedged or hedged versions Some share class letter types are not available in every currency variation – see Schedule IX of the Base Prospectus for details. |             |             |                     |             |            |             |             |       |       |
| Minimum Subscription<br>Amounts                                    | Please r                           | Please refer to Schedule IX of the Base Prospectus.   |             |             |                     |             |            |             |             |       |       |
| Share Class Eligibility & Restrictions                             | Please r                           | efer to Sc  | hedule V d  | of the Base | e Prospectus        | S.          |            |             |             |       |       |
| Initial Offer Period   | 29 Janu                            | ary 2024 a  | and shall e | end at 4.00 |                     | ork (Easte  | rn Time) o | n 26 July 2 | 2024 or suc | ,     |       |
|  | l                                  | 29 January 2024 and shall end at 4.00 pm New York (Eastern Time) on 26 July 2024 or such other date as the Directors may determine, in accordance with the requirements of the Central Bank.  Please refer to the section of the Base Prospectus entitled "Administration of the Company – Minimum  |             |             |                     |             |            |             |             |       |       |

<sup>79</sup> Annual Management Fee for Class F Daily Distributing: 0.40%

| GRANDFATHERED SHARE CLASSES                               |   |          |  |  |  |  |  |  |
|---|---|----------|--|--|--|--|--|--|
|   | Class GA  | Class GE |  |  |  |  |  |  |
| Accumulating Share Classes                                | Yes   | Yes      |  |  |  |  |  |  |
| Distributing Share Classes (other than Plus (e) and Plus) | No  | No       |  |  |  |  |  |  |
| Currency Denomination                                     | US\$  | US\$     |  |  |  |  |  |  |
| FEES & EXPENSES   |   |          |  |  |  |  |  |  |
| Initial Sales Charge                                      | None  | None     |  |  |  |  |  |  |
| Contingent Deferred Sales<br>Charges <sup>1</sup>         | None  | None     |  |  |  |  |  |  |
| Annual Management Fee                                     | 0.82%   | 1.42%    |  |  |  |  |  |  |
| Annual Shareholder Services<br>Fee                        | None  | None     |  |  |  |  |  |  |
| Annual Administration and Depositary Fee                  | 0.15%   | 0.15%    |  |  |  |  |  |  |
| OTHER INFORMATION   |   |          |  |  |  |  |  |  |
| Share Class Eligibility & Restrictions                    | The Grandfathered Share Classes may be made available for subsequent subscriptions by existing Shareholders in the Share Class in the sole discretion of the Directors. |          |  |  |  |  |  |  |

Sustainable investment means an investment in an economic activity that contributes to an environmental or social objective, provided that the investment does not significantly harm any environmental or social objective and that the investee companies follow good governance practices.

The **EU Taxonomy** is a classification system laid down in Regulation (EU) 2020/852, establishing a list of environmentally sustainable economic activities. That Regulation does not lay down a list of socially sustainable economic activities. Sustainable investments with an environmental objective might be aligned with the

Taxonomy or not.

Product name: FTGF Western Asset US Core Bond Fund Legal entity identifier: 472PNIHDHJOEBNUD0P21

## Environmental and/or social characteristics

| Does this financial product have a sustainable investment objective? [tick and fill in as relevant, the percentage figure represents the minimum commitment to sustainable investments]  Yes  No |   |  |  |  |  |
|--|---|--|--|--|--|
| in economic activities that qualify as environmentally sustainable under the EU Taxonomy  in economic activities that do not qualify as environmentally sustainable under the EU Taxonomy        | It promotes Environmental/Social (E/S) characteristics and while it does not have as its objective a sustainable investment, it will have a minimum proportion of 1% of sustainable investments  with an environmental objective in economic activities that qualify as environmentally sustainable under the EU Taxonomy  with an environmental objective in economic activities that do not qualify as environmentally sustainable under the EU Taxonomy  with a social objective |  |  |  |  |
| It will make a minimum of sustainable investments with a social objective:%  | It promotes E/S characteristics, but will not make any sustainable investments  |  |  |  |  |



## What environmental and/or social characteristics are promoted by this financial product?

The Fund promotes the following environmental and/or social characteristics:

- alignment with one or more UN Sustainable Development Goals ("SDGs") compared to the Fund's benchmark through investment in green, social, sustainable and sustainability-linked bonds and through best-in-class investment;
- alignment with the following PAI indicators:
  - GHG Intensity (PAI #3 and PAI #15);
  - Social and Employee Matters (PAI #10); and
  - o Controversial Weapons (PAI #14).

No reference benchmark has been designated for the purpose of attaining the environmental or social characteristics promoted by the Fund.

What sustainability indicators are used to measure the attainment of each of the environmental or social characteristics promoted by this financial product?

The sustainability indicators used to measure the attainment of each of the environmental or social characteristics promoted by the Fund are:

Sustainability indicators measure how the environmental or social characteristics promoted by the financial product are attained.

- the following PAI indicators:
  - PAI #3 and PAI #15, as applicable, to measure the GHG intensity of corporate and sovereign issuers against the Fund's benchmark;
  - PAI #10 to measure alignment of issuers with UN Global Compact ("UNGC") principles and OECD Guidelines for Multinational Enterprises;
  - PAI #14 to assess exposure to issuers involved in the manufacture or sale of controversial weapons; and
- the allocation to green, social, sustainable and sustainability-linked bonds.

## What are the objectives of the sustainable investments that the financial product partially intends to make and how does the sustainable investment contribute to such objectives?

The Fund's sustainable investments are in green, social, sustainable and sustainability-linked bonds which are achieved through a minimum allocation to issuers aligned with the SDGs compared to the Fund's benchmark and issuers that meet best-in-class thresholds. The proceeds of such bonds shall be used for projects, or have sustainability-linked KPIs, including, but not limited to:

- Green Projects: renewable energy, energy efficiency, pollution prevention and control, environmentally sustainable management of living natural resources and land use, biodiversity, clean transportation, sustainable water and wastewater management, climate change adaptation, circular economy and green buildings; and
- Social Projects: affordable housing, affordable infrastructure (clean drinking water, sanitation), employment programmes and socio-economic advancement such as, but not restricted to, education, diversity, equality and inclusion to name a few.

# How do the sustainable investments that the financial product partially intends to make, not cause significant harm to any environmental or social sustainable investment objective?

The Investment Manager uses proprietary research and PAIs to ensure that sustainable investment do not cause significant harm to any environmental or social sustainable investment objective.

The Investment Manager's PAI tool uses data from multiple sources (external 3rd party vendors such as, but not limited to, MSCI ESG, ISS, World Bank, BloombergNEF, S&P Trucost, Transition Pathway Initiative, NGOs, and academic institutions) which, together with its proprietary research, helps to identify issuers that demonstrate weak sustainability attributes / adverse impacts as measured by the reference to PAI indicators. This enables the Investment Manager to invest in issuers which align with the PAI indicators while avoiding issuers which do not align. As part of the Fund's investment in green, social, sustainable and sustainability-linked bonds, the Investment Manager applies this approach to determine whether a bond meets sustainability criteria.

Additionally, sovereign issuers are subjected to tests based on their political liberties and/or corruption.

When deploying funds to sustainable investments, especially the minimum 1% of portfolio of the Fund committed towards environmental objectives, the Investment Manager applies additional qualitative assessment (based on internal research or on external third-party opinion) of the issuers and of the projects "do no significant harm" eligibility.

Further, a number of exclusions are applied to the Fund to preclude issuers that cause significant harm, as detailed further in this annex.

— How have the indicators for adverse impacts on sustainability factors been taken into account?

The Investment Manager has developed a proprietary PAI tool which can take into account all mandatory PAIs and which helps measure the Fund's portfolio alignment with respect to PAI indicators that are deemed to be material to the Fund. The PAI tool identifies issuers that lag their peers with respect to their PAIs and allows the Investment Manager to assess the Fund's exposure to PAIs compared to its benchmark.

Principal adverse impacts are the most significant negative impacts of investment decisions on sustainability factors relating to environmental, social and employee matters, respect for human rights, anticorruption and antibribery matters.

PAIs serve as a useful barometer to gauge which issuers to seek to invest in: PAI #3 for corporate GHG intensity and PAI #15 for sovereign GHG intensity, respectively; exclusions based on PAI #10 on issuers that fail as per UNGC and OECD Principles and PAI #14 on issuers that fail on controversial weapons across the whole Fund compared to those in the investable universe; and investee countries that are deemed inappropriate based on the Investment Manager's own assessment and third party data. Therefore, the PAI tool is a useful input to evaluate appropriate portfolio actions, such as but not limited to, engagement, divestment, inclusions, and exclusions.

While the Fund has not committed to having a PAI average better than its benchmark, the difference between those two metrics helps to inform how successful the Fund is in managing adverse impacts

— How are the sustainable investments aligned with the OECD Guidelines for Multinational Enterprises and the UN Guiding Principles on Business and Human Rights? Details:

The Fund adheres to explicit guidelines on issuers that fail as per UNGC Principles and OECD Guidelines by excluding issuers that fail these guidelines. Fails are based on internal research which identifies gaps. In addition, the Investment Manager's engagement is built on the principles of UNGC and OECD Guidelines. Issuers that are deemed to fail as per UNGC are added to an ESG Red List which is then used to exclude issuers from investment by the Fund. The Investment Manager seeks to engage with issuers where it has concerns, which may or may not yet have explicitly failed as per the underlying guidelines. These issuers may be put onto an ESG Red List or ESG Watch List which is evaluated regularly to assess progress made by issuers in meeting criteria that helps move them away from failing as per UNGC principles.

Issuers that are in the ESG Red List or ESG Watch List are considered internally by the Investment Manager's ESG Cross Mandate Task Force in order to determine progress made by the issuer to mitigate the risk and to ensure that issuer inclusion / exclusion is based not on backward looking data alone, but rather that trends and progress (or lack thereof) is identified as soon as possible.

The EU Taxonomy sets out a "do not significant harm" principle by which Taxonomy-aligned investments should not significantly harm EU Taxonomy objectives and is accompanied by specific EU criteria.

The "do no significant harm" principle applies only to those investments underlying the financial product that take into account the EU criteria for environmentally sustainable economic activities. The investments underlying the remaining portion of this financial product do not take into account the EU criteria for environmentally sustainable economic activities.

Any other sustainable investments must also not significantly harm any environmental or social objectives.



## Does this financial product consider principal adverse impacts on sustainability factors?

Yes, the manner in which PAIs are considered and taken into account is set out in further detail above.



### What investment strategy does this financial product follow?

The broad investment philosophy of the Investment Manager is long-term fundamental value investing with diversified strategies to manage overall portfolio risk, employing multiple independent strategies so that no single allocation or strategy dominates risk or returns. Investment Manager's investment decision-making process and organisation are specifically designed to align with and to support this philosophy. Sector and security selection opportunities are informed by disciplined bottom-up credit analysis and research from regional and sector teams around the world. The focus is to build transparent and liquid portfolios, which

The investment strategy guides investment decisions based on factors such as investment objectives and risk tolerance. invest primarily in larger, well traded, transferable fixed-income securities, with derivatives used where appropriate for hedging and efficient portfolio management purposes.

#### ESG Research

ESG considerations are fully integrated into the Investment Manager's research, investment process and risk management. The Investment Manager's research analysts are responsible for providing fundamental analysis at the industry and issuer levels and opining on industry and issuer risk/reward characteristics. The Investment Manager's research analysts have designed proprietary frameworks that identify material E, S and G risks across sovereigns, various credit sectors and securitised fixed-income asset classes. The Investment Manager's proprietary research on issuers' ESG risks is used in the context of ensuring that, in addition to overall issuer assessment, securities held in the Fund that are classified as "sustainable investments" according to SFDR regulations do no significant harm to any other environmental or social sustainable objectives. In addition, the Investment Manager utilises ESG data and issuer industry-exposure screens as part of its proprietary research to identify issuers that fail certain industry guidelines. These include the OECD Guidelines for Multinational Enterprises and the UN Guiding Principles on Business and Human Rights, which are described in further detail in this annex. Furthermore, the assessment of ESG risks as part of the Investment Manager's fundamental research enables the Investment Manager to assess the key issues likely to affect the creditworthiness of issuers and to engage with issuers on ESG risks, as further described below.

The Investment Manager's research analysts document the E, S and G factors deemed relevant and financially material for each issuer. Analysts opine on the ESG factors' potential impact on the sustainability of the issuer's business model and on the risk premium associated with the issuer's securities that is appropriate for its ESG profile. The Investment Manager seeks to identify issuers with improving ESG profiles and avoid issuers with deteriorating ESG profiles and to assess the extent to which these profiles are appropriately reflected in security valuations. The Investment Manager believes that its research analysts are best equipped to analyse ESG factors in conjunction with traditional credit metrics given their deep expertise of the sectors and industries they cover.

#### **Portfolio Construction**

The primary responsibility of Investment Manager's portfolio managers is to synthesise the fundamental and relative value opinions of the research analysts with the input of the traders on liquidity and market technicals in order to construct a portfolio that reflects the Investment Manager's investment views within the context of each portfolio's guidelines and risk tolerance. Building on the rigorous ESG research conducted by the research analysts as outlined above, the Investment Manager constructs investment portfolios to capitalise on investment opportunities identified by the research analysts while adhering to investors' risk tolerance including the mitigation of ESG risks. The portfolio undergoes rigorous top-down analysis that draws on various metrics, including ESG considerations such that ESG factors are evaluated when setting the Invesment Manager's sector and issuer positioning across the portfolio. The Invesment Manager considers that issuers with superior ESG practices have a lower cost of debt, favourable future bond spreads and tend to experience lower drawdowns during periods of market stress, while the converse is considered true for issuers deemed to be lower in ESG quality. Further, the Investment Manager considers that poor quality ESG issuers are more likely to be adversely affected by developments such as legal sanctions, the introduction of new regulations, or shifts in consumer sentiment.

The Invesment Manager has developed a proprietary SDG framework that seeks to identify issuers that contribute to the advancement of the SDGs either through their issuance of bonds with sustainability-aligned use of proceeds or through their best-in-class sustainability practices. The Investment Manager uses various metrics to identify issuers that align with SDGs. Some of these metrics include, but are not limited to, the percentage of renewable energy production, water efficiency and recycling targets, the percentage of women on the board and the percentage of minorities in management roles. These metrics are compared with peers to understand if the issuer aligns with the relevant SDG. SDG themes covered include: Renewable Energy (SDG 7), Water Management (SDG 6), Resource Conservation (SDG 12, 13), Diversity and Inclusion (SDG 5, 8, 10) and Health and Well Being (SDG 3). When identifying "best in class" issuers, the Investment Manager seeks to exclude issuers that suffer from very severe controversies so that issuers that qualify as "best in class" as per one metric but fail on another are not inadvertently selected.

#### **Risk Management**

The Investment Manager incorporates an assessment of material ESG risks such as climate change – physical risks and transition risks from a move to a low carbon economy; human rights and supply chain management, product safety and security, diversity and development of talent, transparency, board structure and

governance, to better assess the risks that are likely to affect creditworthiness and valuation. Therefore, every proprietary framework used for valuation identifies and assesses material E, S and G risks.

Post-investment, the research analysts monitor, evaluate and engage with companies relating to material ESG issues. Additionally, Invesment Manager has developed a proprietary methodology to conduct stress tests on the impact of climate change on investment portfolios to further support the investment process.

#### **Engagement**

Engagement with issuers' management allows the research analysts to obtain additional perspectives on ESG concerns that are inadequately addressed by existing policies and disclosures. The information gleaned through engagement provides important inputs into the Investment Manager's research. Although bondholders possess very different legal rights than shareholders, the Invesment Manager believes it can impact ESG practices given its role in determining issuers' cost of debt capital. As long-term, value-oriented investors, issuers that lag their peers in ESG practicies, in particular due to historical ESG deficiencies, may still be held in portfolios as long as the Investment Manager believes that the issuers' ESG profiles will improve. However, the Invesment Manager may avoid or hold less exposure to such issuers or require their securities to offer more compensation in the form of higher yields or wider yield spreads to government bonds. By reinforcing the linkage between ESG practices and the cost of capital in its meetings with issuer management, the Invesment Manager pushes issuers to improve their behaviour around material issues. The Invesment Manager's engagement process is aligned with the principles of the United Nations Global Compact. The Investment Manager principally seeks to engage with issuers on themes including:

- Climate Risk and Environmental Management
- Diversity and Development of Talent
- Human Rights and Supply Chain Management
- Transparency in Reporting
- Governance and Corporate Management
  - What are the binding elements of the investment strategy used to select the investments to attain each of the environmental or social characteristics promoted by this financial product?

The binding elements of the investment strategy are:

- 1. the Fund's portfolio will have a minimum ESG rating of BBB as rated by MSCI;
- 2. the Fund's portfolio will have a weighted average carbon intensity 20% lower than that of the "Benchmark" (using Scope 1 and Scope 2 emissions), aligning with PAI indicators #3 and #15;
- the Fund's aggregate exposure to issuers aligned with one or more SDGs will exceed that of the benchmark;
- 4. the Fund will not invest in:
  - a. issuers that do not follow good governance practices, as determined by the Investment Manager having regard to the governance factors contained in the Prospectus section entitled "Sustainability Risk";
  - issuers deriving over 5% of revenue from tobacco production and/or distribution and the production of nuclear weapons;
  - issuers deriving over 10% of revenue from civilian firearms (manufacture or supply), conventional weapons or thermal coal mining (production or distribution);
  - d. issuers that manufacture controversial weapons (anti-personnel landmines, biochemical weapons, blinding laser weapons, depleted uranium, incendiary weapons, and non-detectable fragments), own a controversial weapons company, or are owned by a controversial weapons company, aligning with PAI indicator #14; and
  - e. issuers that 'Fail' UNGC and OECD principles based on internal research which seeks to identify gaps in issuers meeting their goals, aligning with PAI indicator #10.

Good governance practices include sound management structures, employee relations, remuneration of staff and tax compliance.



Asset allocation describes the share of investments in specific assets.

Taxonomy-aligned activities are expressed as a share of:

- turnover reflecting the share of revenue from green activities of investee companies
- expenditure
  (CapEx) showing
  the green
  investments made
  by investee
  companies, e.g. for
  a transition to a
  green economy.
- operational expenditure (OpEx) reflecting green operational activities of investee companies.

What is the committed minimum rate to reduce the scope of the investments considered prior to the application of that investment strategy?

There is no committed minimum rate to reduce the scope of the investments considered prior to the application of the investment strategy.

What is the policy to assess good governance practices of the investee companies?

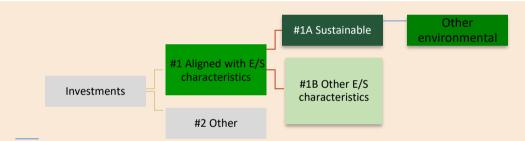
The Investment Manager's research analysts assess board and senior management's experience, qualification, and diversity to determine leadership quality. Analysts evaluate board independence to gauge the effectiveness of board oversight, issuer ownership structure, capital management, and bond covenants to protect against potentially conflicting interests of shareholders and deal sponsors to form a holistic assessment on the effectiveness of board oversight.

In addition, the Investment Manager's PAI tool helps to demonstrate strong sustainability attributes as measured by PAIs which has been detailed previously. Issuers that are deemed to have failed PAI indicator #10 and PAI indicator #14, as described above, will not be included in the portfolio.

### What is the asset allocation planned for this financial product?

The Investment Manager employs a binding proprietary ESG methodology which is applied to at least 80% of the Fund's portfolio. The remaining portion (<20%) of the portfolio is not aligned with the promoted characteristics and consists of liquid assets (ancillary liquid assets, bank deposits, money market instruments and money market funds).

Out of the Fund's portfolio segment which is aligned with the promoted environmental and/or social characteristics, the Fund undertakes a further commitment to invest a minimum of 1% of its portfolio to sustainable investments, with the portion of investments aligned with environmental and/or social characteristics.



**#1** Aligned with E/S characteristics includes the investments of the financial product used to attain the environmental or social characteristics promoted by the financial product.

**#20ther** includes the remaining investments of the financial product which are neither aligned with the environmental or social characteristics, nor are qualified as sustainable investments.

The category #1 Aligned with E/S characteristics covers:

- The sub-category **#1A Sustainable** covers sustainable investments with environmental or social objectives.
- The sub-category **#1B Other E/S characteristics** covers investments aligned with the environmental or social characteristics that do not qualify as sustainable investments.
- How does the use of derivatives attain the environmental or social characteristics promoted by the financial product?

The Fund may invest in certain types of derivatives for investment purposes or efficient portfolio management purposes, but these do not attain the environmental or social characteristics of the Fund.

To comply with the EU Taxonomy, the criteria for fossil gas include limitations on emissions and switching to renewable power or low-carbon fuels by the end of 2035. For nuclear energy, the criteria include comprehensive safety and waste management rules.

Enabling activities
directly enable
other activities to
make a substantial
contribution to an
environmental
objective.
Transitional
activities are
activities for which
low-carbon
alternatives are not

yet available and

greenhouse gas emission levels corresponding to

the best performance.

among others have

are sustainable investments with an environmental objective that do not take into account the criteria for environmentally sustainable economic activities under the EU Taxonomy.



To what minimum extent are sustainable investments with an environmental objective aligned with the EU Taxonomy?

0%

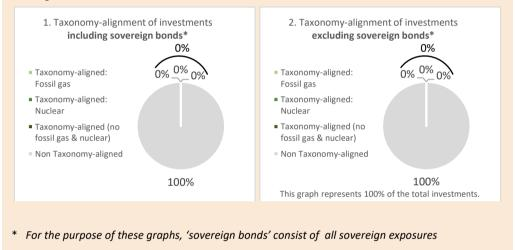
Does the financial product invest in fossil gas and/or nuclear energy related activities that comply with the EU Taxonomy<sup>80</sup>?

Yes:

In fossil gas
In nuclear energy

X
No

The two graphs below show in green the minimum percentage of investments that are aligned with the EU Taxonomy. As there is no appropriate methodology to determine the Taxonomy-alignment of sovereign bonds\*, the first graph shows the Taxonomy alignment in relation to all the investments of the financial product including sovereign bonds, while the second graph shows the Taxonomy alignment only in relation to the investments of the financial product other than sovereign bonds.



What is the minimum share of investments in transitional and enabling activities?



What is the minimum share of sustainable investments with an environmental objective that are not aligned with the EU Taxonomy?

1%



What is the minimum share of socially sustainable investments?



What investments are included under "#2 Other", what is their purpose and are there any minimum environmental or social safeguards?

<sup>&</sup>lt;sup>80</sup> Fossil gas and/or nuclear related activities will only comply with the EU Taxonomy where they contribute to limiting climate change ("climate change mitigation") and do not significantly harm any EU Taxonomy objective - see explanatory note in the left hand margin. The full criteria for fossil gas and nuclear energy economic activities that comply with the EU Taxonomy are laid down in Commission Delegated Regulation (EU) 2022/1214.

'#2 Other' includes cash and derivatives for which there are no minimum environmental or social safeguards.



Reference benchmarks are

indexes to measure whether

the financial

social

product attains the environmental or

characteristics that

they promote.

Is a specific index designated as a reference benchmark to determine whether this financial product is aligned with the environmental and/or social characteristics that it promotes?

No

How is the reference benchmark continuously aligned with each of the environmental or social characteristics promoted by the financial product?

N/A

How is the alignment of the investment strategy with the methodology of the index ensured on a continuous basis?

N/A

How does the designated index differ from a relevant broad market index?

N/A

Where can the methodology used for the calculation of the designated index be found?

N/A



Where can I find more product specific information online?

More product-specific information can be found on the website:

http://www.franklintempleton.ie/90549

## Fund Supplement for the FTGF Western Asset US Core Plus Bond Fund

This Supplement is dated 18 September 2023.

This Supplement contains information specific to the FTGF Western Asset US Core Plus Bond Fund (the "Fund"), a sub-fund of Franklin Templeton Global Funds plc. The Company is an umbrella fund with segregated liability between sub-funds. This Supplement forms part of and should be read in conjunction with the latest Base Prospectus.

Prospective investors should refer to the annex to this Supplement regarding the Fund's environmental and / or social characteristics.

**INVESTMENT OBJECTIVE AND POLICIES:** The Fund's investment objective is to maximise total return, consisting of capital appreciation and income.

The Fund invests at least 70% of its Net Asset Value in debt securities listed or traded on Regulated Markets in the United States listed in Schedule III of the Base Prospectus that are rated Investment Grade or if unrated deemed by the Investment Manager and Sub-Investment Managers (collectively, "Western Asset") to be of comparable credit quality, and which are issued by US Issuers. The types of debt securities in which the Fund may invest include: debt securities issued or guaranteed by the US government, its agencies, instrumentalities and political sub-divisions; debt securities issued by other national governments, their agencies, instrumentalities and political sub-divisions; debt securities of supranational organisations such as freely transferable promissory notes, bonds and debentures; corporate debt securities, including freely transferable promissory notes, debentures, bonds; non-convertible notes; contingent convertible bonds (a maximum of 10% of the Fund's Net Asset Value may be invested in contingent convertible bonds); credit-linked notes, commercial paper, certificates of deposits, and bankers acceptances issued by industrial, utility, finance, commercial banking or bank holding company organisations; and mortgage-backed and asset-backed securities structured as debt securities.

The Fund may have exposure of up to 75% of its Net Asset Value to mortgage-backed and asset-backed securities. The mortgage-backed and asset-backed securities and credit-linked notes in which the Fund invests may contain embedded derivatives and/or leverage, and the Fund may be leveraged as a result, subject to the overall leverage limits set forth below.

A maximum of 25% of the Fund's Net Asset Value may be invested in convertible debt securities. Up to 10% of the Fund's Net Asset Value may be invested in preferred shares or other equity securities, including warrants (a maximum of 5% of the Fund's Net Asset Value may be invested in warrants). A maximum of 10% of the Fund's Net Asset Value may be invested in units or shares of other collective investment schemes within the meaning of Regulation 68(1)(e) of the UCITS Regulations. Subject to the above limitations, the Fund may also invest in aggregate no more than 30% of its Net Asset Value in non-publicly traded securities, Rule 144A securities, zero coupon securities (excluding securities issued by the US government and its agencies), Money Market Instruments and debt securities of non-US Issuers.

The Fund may invest in certain types of derivatives, as described under the "Investment Techniques and Instruments and Financial Derivative Instruments" section of the Base Prospectus, including options, futures and options on futures, swaps (including total return swaps) and options on swaps, and forward currency exchange contracts. The Fund may be leveraged up to 100% of its Net Asset Value (as calculated using the commitment approach) as a result of its use of derivatives. The Fund may have long positions (including derivatives) up to 200% of its Net Asset Value, and the Fund may have short derivative positions of up to 100% of its Net Asset Value, as calculated using the commitment approach. Subject to these limits, the Fund is expected to be net long. The Fund may take long and short derivative positions on individual debt securities, indices (which meet the eligibility requirements of the Central Bank) comprised of the assets described in these policies, currencies and interest rates. However, the Fund will not take direct short positions on individual securities.

The Fund's portfolio will maintain an average MSCI environmental, social and governance ("**ESG**") rating of BBB or better.

The Fund may have exposure to Reverse Repurchase Agreements for efficient portfolio management purposes and subject to the requirements of the Central Bank. The Fund's maximum exposure to total return swaps and SFTs, based on the notional value of such instruments, is 100% of its Net Asset Value. It is expected that the Fund will have exposure to these instruments in the range of 0% to 20% of its Net Asset Value.

The allocation and reallocation of the Fund's assets will be undertaken by Western Asset on the basis of its analysis of economics and market conditions and the relative risks and opportunities of particular types of fixed income securities. The average portfolio duration will vary based on the Sub-Investment Manager's forecast for interest rates. Subject to the above limitations, at any given time, the Fund may be entirely or partially invested in a particular type of fixed income security.

The "total return" sought by the Fund will consist of interest and dividends from underlying securities, capital appreciation reflected in unrealised increases in the value of portfolio securities (realised by its Shareholders only upon selling Shares) or realised from the purchase and sale of securities. The change in market value of fixed income securities (and therefore their capital appreciation) is largely a function of changes in the current level of interest rates. The Fund's ability to achieve maximum total return is limited in certain markets because the Fund invests primarily in fixed income securities.

The Fund may purchase unsecuritised participations in or assignments of floating rate mortgages or other commercial loans that are liquid and will provide for interest rate adjustments at least every 397 days and which may be secured by real estate or other assets. These participations may be interests in, or assignments of, the loan and may be acquired from banks or brokers that have made the loan or members of the lending syndicate. Such participations, combined with any other investments that are subject to Clause 2.1 in Schedule II.A of the Base Prospectus, will not exceed 10% of the Net Asset Value of the Fund in the aggregate.

**ENVIRONMENTAL**, **SOCIAL AND GOVERNANCE FACTORS**: The securities comprising the investment universe of the Fund are evaluated using a proprietary system and MSCI's ESG framework in order to determine the ESG rating of the overall investment universe and individual issuer and its securities and thereafter the Investment Manager selects investments for the Fund having regard to the investment policy of the Fund and the ESG ratings of the issuers of the relevant securities.

While MSCI data is the primary source of ESG ratings, where MSCI ESG ratings data is unavailable, the portfolio manager may rely on a relevant Western Asset ESG rating for the issuer.

As part of the assessment, the Fund uses third party ESG data, from but not limited to, MSCI and the World Bank, to measure, amongst other elements, carbon intensity for corporate and for sovereign issuers, respectively. UNSDG alignment is measured using Western Asset's proprietary framework based on the data obtained from third party data providers.

The Fund seeks to invest in securities of issuers that, in the aggregate, achieve a weighted average portfolio carbon intensity<sup>81</sup> which is at least 20% lower than the Bloomberg US Aggregate Index] (the "Benchmark"). Weighted average carbon emissions intensity refers to the Greenhouse Gas ("GHG") Protocol Scope 182 and Scope 283 carbon emitted by an issuer.

As set out in the investment policy, the Fund's portfolio will maintain an average MSCI ESG rating of BBB or better which, according to MSCI's methodology, is an average or better rating compared to industry peers, indicating a credible alignment to ESG characteristics.

<sup>82</sup> Scope 1 emissions are direct GHG emissions that occur from sources that are controlled or owned by an organization (e.g., emissions associated with fuel combustion in boilers, furnaces, vehicles).

<sup>&</sup>lt;sup>81</sup> Weighted Average Carbon Intensity: a portfolio's exposure to carbon-intensive companies, calculated as metric tons CO2 /USD 1 million revenues for corporates and calculated as metric tons of CO2 / per PPP\$ million GDP for sovereigns.

<sup>&</sup>lt;sup>83</sup> Scope 2 emissions are indirect GHG emissions associated with the purchase of electricity, steam, heat, or cooling.

Additionally, the Fund will seek to align, better than the Benchmark, with regards to investments in securities of issuers whose activities contribute to at least 1 of 8 selected United Nations Sustainable Development Goals ("UNSDGs") (collectively, "UNSDGs Issuers"). This implies that the Fund will have a higher allocation to UNSDG Issuers than the Benchmark. The basis for determining alignment with UNSDGs will be based on the definition as described in points 1-3 below. The Investment Manager defines alignment through three lenses:

- 1) Thematic (green, social, sustainability and sustainability-linked) bonds, where use of proceeds directly finance projects that advance the UNSDGs;
- 2) Companies that contribute to a positive transformation in their industry through their best-inclass sustainable business practices. This typically includes, but is not limited to, companies that feature in the upper quartile vs their peer-group or other suitable best in class bucket, for their relevant sector or relevant sustainability theme. Various metrics may be used for the assessment. These metrics may include, but are not limited to, % energy reduction, % renewable energy use, % raw materials consumed, % recycled, waste management, water efficiency metrics, % women and minorities in board and management; and
- 3) Companies that operate in industries that provide products and services that advance the UNSDGs (i.e. companies which operate in industries which naturally align with the UNSDGs such as, but not limited to, biotech, pharmaceuticals, medical equipment and devices, renewable energy, carbon capture & emissions reduction, water purification and recycling, gender and income inequality) and that are not subject to the exclusions listed below.

The Fund will exclude investments in securities of the following issuers:

- Issuers that do not follow good governance practices, as determined by the Investment Manager having regard to the governance factors contained in the Prospectus section entitled "Sustainability Risk".
- Issuers deriving over 5% of revenue from tobacco production and/or distribution:
- Issuers deriving over 10% of revenue from:
  - civilian firearms (manufacturing/ supply)
  - any involvement in conventional weapons
  - thermal coal mining (production/distribution)
- Issuers deriving over 5% of revenue from the production of nuclear weapons.
- Issuers that manufacture controversial weapons <sup>84</sup> (i.e. anti-personnel landmines, biochemical weapons, blinding laser weapons, depleted uranium, incendiary weapons, and non-detectable fragments), own a controversial weapons company, or are owned by a controversial weapons company.
- Issuers assessed as "fail" under the UN Global Compact.

The Investment Manager will engage with issuers on environmental, social and governance practices through conversations with management. The Investment Manager's engagement process seeks to align with the United Nations Global Compact principles<sup>85</sup>, widely accepted corporate sustainability guidelines that meet fundamental responsibilities in the areas of anti-corruption, human rights, labour and the environment. The Ten Principles of the United Nations Global Compact are derived from the Universal Declaration of Human Rights, the International Labor Organization's Declaration on Fundamental Principles and Rights at Work, the Rio Declaration on Environment and Development, and the United Nations Convention Against Corruption.

**TAXONOMY REGULATION:** The Fund promotes environmental characteristics and is classified as an Article 8 pursuant to the Sustainable Finance Disclosure Regulation ((EU) 2019/2088).

<sup>&</sup>lt;sup>84</sup> (a) Weapons according to (i) The Convention of the Prohibition of the Use, Stockpiling, Production and Transfer of Anti-Personnel Mines and on their Destruction and (ii) The Convention on the Prohibition of Cluster Munitions and (b) weapons classed as either B- or C- weapons pursuant to the United Nations Biological Weapons Convention and the United Nations Chemical Weapons Convention respectively.

<sup>&</sup>lt;sup>85</sup> The UN Global Compact is a corporate sustainability initiative and requires participating companies to produce an annual Communication on Progress ("COP") that details their work to embed the Ten Principles into their strategies and operations, as well as efforts to support the societal priorities of labour, environment, human rights and anti-corruption. The COP is a visible expression of commitment to sustainability and stakeholders can view it on a company's profile page.

The investments underlying the Fund do not take into account the EU criteria for environmentally sustainable economic activities, including enabling or transitional activities, within the meaning of the Taxonomy Regulation at this time and, therefore, there may be zero investments whose economic activities qualify as environmentally sustainable economic activities under the Taxonomy Regulation. However, in line with its ESG methodology, the Fund may hold investments that seek to contribute to climate change mitigation and climate change adaptation.

Investors should note that the "do no significant harm" principle under Taxonomy Regulation applies only to those investments underlying the Fund that take into account the EU criteria for environmentally sustainable economic activities. The investments underlying the remaining portion of the Fund do not take into account the EU criteria for environmentally sustainable economic activities under the Taxonomy Regulation.

Investors' attention is drawn to the section entitled "Further Information on the Securities in Which the Funds May Invest" In the Base Prospectus.

**BENCHMARK:** The Fund's benchmark index is the Bloomberg US Aggregate Index (the "Benchmark"). The Fund is actively managed, and the Investment Manager is not constrained by the Benchmark. The Investment Manager has discretion in selecting investments within the Fund's objective and investment policies. The Benchmark is used for performance comparison purposes and by the Investment Manager in measuring and managing investment risk. The Fund's investments will include components of the Benchmark, although the weightings of the Fund's holdings may differ materially from those of the Benchmark and will normally include instruments not included in the Benchmark. The Investment Manager may overweight such investments in the Benchmark and include other non-Benchmark instruments which it considers to offer more attractive risk/reward characteristics and may underweight or not invest at all in other Benchmark investments which the Investment Manager considers less attractive.

The Benchmark is also used by the Investment Manager to compare the weighted average of carbon emissions intensity of securities held within the Fund's portfolio and to compare alignment with UNSDGs. Fund guidelines are coded in the Investment Manager's proprietary compliance system, which enables the Investment and Compliance Teams to monitor the Fund's alignment to UNSDGs and Weighted Average Carbon Intensity. The Investment Team is able to utilise a suite of reports, which assist in providing an overview of ESG data and Fund's position in relation to various ESG metrics, including weighted average of carbon emissions intensity and alignment with UNSDGs.

FUND CATEGORY: Fixed Income Fund.

**PROFILE OF A TYPICAL INVESTOR:** The Fund could be a suitable investment for investors who are looking to invest in a fund that is seeking total return over the long term through income and capital appreciation and who are willing to accept fluctuations (sometimes significant) in the Net Asset Value per Share of the Fund during the short term.

### PRIMARY RISKS: The Fund's primary risks are:

- Risks of Debt Securities
  - o Interest Rate Risk
  - Liquidity Risk
  - Credit Risk
  - Risk of Government Securities
  - o Risk of Rated and Unrated Securities
- Custody and Settlement Risks
- Derivatives Risks
- Risks of Mortgage-Backed Securities
- Risks of Asset-Backed Securities
- Concentration Risk
- Risks of Inflation-Protected Securities
- Sustainability Risk
- Risks of Convertible Securities

**DERIVATIVE RISK MEASUREMENT METHODOLOGY:** Commitment approach.

**INVESTMENT MANAGER:** Western Asset Management Company Limited.

SUB-INVESTMENT MANAGERS: Western Asset Management Company, LLC and Western Asset

Management Company Ltd

BASE CURRENCY OF FUND: US Dollar.

KEY INFORMATION FOR BUYING, SELLING AND EXCHANGING SHARES:86

Dealing Deadline: 4.00 pm in New York (Eastern Time) in the United States on the relevant

Dealing Day.

**Valuation Point:** 4.00 pm in New York (Eastern Time) in the United States.

**Settlement:** Three Business Days after the relevant Dealing Day for Share subscriptions.

Three Business Days from receipt by the Administrator of correct redemption

documentation for Share redemptions.

Business Day: A day on which the New York Stock Exchange is open for normal business or

any such other day as the Directors may determine and notify in advance to

Shareholders.

**Share Class Types:** See Summary of Shares table on the following page.

**Fees & Expenses:** See Summary of Shares table on the following page.

<sup>&</sup>lt;sup>86</sup> See the Base Prospectus for more detailed information.

## SHARE CLASS TYPES AND FEES & EXPENSES:

| SHARE CLASS   | ARE CLASSES AVAILABLE   |  |             |                        |            |            |            |             |              |                  |            |             |
|---|---|--|-------------|------------------------|------------|------------|------------|-------------|--------------|------------------|------------|-------------|
| •   | Class<br>A  | Class<br>B   | Class<br>C  | Class<br>E             | Class<br>F | Class<br>R | Class<br>T | Class<br>U  | Class X      | Premier<br>Class | S<br>Class | LM<br>Class |
| Accumulating Share Classes                                      | Yes   | Yes  | Yes         | Yes                    | Yes        | Yes        | Yes        | Yes         | Yes          | Yes              | No         | Yes         |
| Distributing Share<br>Classes (other than Plus<br>(e) and Plus) | Yes   | Yes  | Yes         | Yes                    | Yes        | Yes        | Yes        | Yes         | Yes          | Yes              | No         | Yes         |
| Frequency of Dividend Declarations                              |   | Daily, monthly, quarterly, semi-annually, annually.  |             |                        |            |            |            |             |              |                  |            |             |
| Distributing Plus (e)<br>Share Classes                          | Yes   | No   | No          | Yes                    | Yes        | Yes        | Yes        | Yes         | Yes          | Yes              | No         | Yes         |
| Distributing Plus Share<br>Classes                              | Yes   | No   | No          | Yes                    | Yes        | Yes        | Yes        | Yes         | Yes          | Yes              | No         | Yes         |
| Frequency of Dividend Declarations                              |   | Monthly  | , quarterly | /, semi-an             | nually, an | nually.    | •          |             | •            | 1                | •          | 1           |
| FEES & EXPEN  | SES   |  |             |                        |            |            |            |             |              |                  |            |             |
| Initial Sales Charge  | 5.00%   | None   | None        | 2.50%                  | None       | None       | None       | None        | None         | None             | N/A        | None        |
| Contingent Deferred Sales Charges                               | None  | 5.00%  | 1.00%       | None                   | None       | None       | 3.00%      | None        | None         | None             | N/A        | None        |
| Annual Management<br>Fee  | 1.00%   | 1.25%  | 1.50%       | 1.60%                  | 0.55%      | 0.60%      | 1.00%      | 0.27%       | 0.30%        | 0.30%            | N/A        | None        |
| Annual Shareholder<br>Services Fee                              | 0.15%   | 0.15%  | 0.15%       | 0.15%                  | None       | 0.15%      | 0.15%      | None        | 0.15%        | None             | N/A        | None        |
| Annual Supplemental Distribution Fee                            | None  | None   | None        | None                   | None       | None       | 1.00%      | None        | None         | None             | N/A        | None        |
| Annual Administration and Depositary Fee                        | 0.15%   | 0.15%  | 0.15%       | 0.15%                  | 0.15%      | 0.15%      | 0.15%      | 0.15%       | 0.15%        | 0.15%            | N/A        | 0.15%       |
| OTHER INFORM  | MATION  |  |             |                        |            |            |            |             |              |                  |            |             |
| Currency Denomination   | US Dollars (US\$); Euro (€); Pound Sterling (GBP); Singapore Dollars (SGD); Australian Dollars (AUD); Swiss Francs (CHF); Japanese Yen (JPY); Norwegian Kroner (NOK); Swedish Kronor (SEK); Hong Kong Dollars (HKD); Canadian Dollars (CAD); offshore Chinese renminbi (CNH); New Zealand Dollars (NZD); Korean Won (KRW); Polish Zloty (PLN); South African Rand (ZAR); Hungarian Forint (HUF); Czech Koruna (CZK). Share classes in the currencies other than the Base Currency are available in unhedged or hedged versions. Some share class letter types are not available in every currency variation − see Schedule IX of the Base Prospectus for details. |  |             |                        |            |            |            |             |              |                  |            |             |
| Minimum Subscription<br>Amounts                                 |   | Please refer to Schedule IX of the Base Prospectus.  |             |                        |            |            |            |             |              |                  |            |             |
| Share Class Eligibility & Restrictions                          |   | Please refer to Schedule V of the Base Prospectus.   |             |                        |            |            |            |             |              |                  |            |             |
| Initial Offer Period  |   | The initial offer period for each new and/or unlaunched Share Class shall begin at 9.00 am (Irish time) on 19 September 2023 and shall end at 4.00 pm New York (Eastern Time) on 18 March 2024 or such other date as the Directors may determine, in accordance with the requirements of the Central Bank. |             |                        |            |            |            |             |              |                  |            |             |
| Initial Offer Price   |   |  |             | he sectio<br>ounts and |            |            | spectus e  | entitled "A | dministratio | n of the Co      | mpany –    | Minimum     |

| GRANDFATHERED SHARE CLASSES                               |  |             |             |  |  |  |
|---|--|-------------|-------------|--|--|--|
|   | Class A (G)  | Class B (G) | Class L (G) |  |  |  |
| Accumulating Share Classes                                | Yes  | No          | Yes         |  |  |  |
| Distributing Share Classes (other than Plus (e) and Plus) | Yes  | Yes         | Yes         |  |  |  |
| Frequency of Dividend Declarations                        | Daily.   |             |             |  |  |  |
| Currency Denomination                                     | US\$   | US\$        | US\$        |  |  |  |
| FEES & EXPENSES   |  |             |             |  |  |  |
| Initial Sales Charge                                      | None   | None        | None        |  |  |  |
| Contingent Deferred Sales<br>Charges <sup>1</sup>         | None   | 4.50%       | 1.00%       |  |  |  |
| Annual Management Fee                                     | 1.15%  | 1.65%       | 1.65%       |  |  |  |
| Annual Shareholder Services<br>Fee                        | None   | None        | None        |  |  |  |
| Annual Administration and Depositary Fee                  | 0.15%  | 0.15%       | 0.15%       |  |  |  |
| OTHER INFORMATION   |  |             |             |  |  |  |
| Share Class Eligibility & Restrictions                    | Please refer to Schedule V of the Base Prospectus. |             |             |  |  |  |

Sustainable investment means an investment in an economic activity that contributes to an environmental or social objective, provided that the investment does not significantly harm any environmental or social objective and that the investee companies follow good governance practices.

a classification system laid down in Regulation (EU) 2020/852, establishing a list of environmentally sustainable economic activities. That Regulation does not lay down a list of socially sustainable economic activities. Sustainable investments with an environmental objective might be aligned with the

Taxonomy or not.

The **EU Taxonomy** is

Product name: FTGF Western Asset US Core Plus Bond Fund Legal entity identifier: 472PNIHDHJOEBNUD0P21

## Environmental and/or social characteristics

| relevant, the percentage figure represents the minimum.  Yes   | inable investment objective? [tick and fill in as um commitment to sustainable investments]  No   |
|--|---|
| It will make a minimum of sustainable investments with an environmental objective:%  in economic activities that qualify as environmentally sustainable under the EU Taxonomy  in economic activities that do not qualify as environmentally sustainable under the EU Taxonomy | It promotes Environmental/Social (E/S) characteristics and while it does not have as its objective a sustainable investment, it will have a minimum proportion of 1% of sustainable investments  with an environmental objective in economic activities that qualify as environmentally sustainable under the EU Taxonomy  with an environmental objective in economic activities that do not qualify as environmentally sustainable under the EU Taxonomy  with a social objective |
| It will make a minimum of sustainable investments with a social objective:%  | It promotes E/S characteristics, but will not make any sustainable investments  |



## What environmental and/or social characteristics are promoted by this financial product?

The Fund promotes the following environmental and/or social characteristics:

- alignment with one or more UN Sustainable Development Goals ("SDGs") compared to the Fund's benchmark through investment in green, social, sustainable and sustainability-linked bonds and through best-in-class investment;
- alignment with the following PAI indicators:
  - o GHG Intensity (PAI #3 and PAI #15);
  - Social and Employee Matters (PAI #10); and
  - Controversial Weapons (PAI #14).

No reference benchmark has been designated for the purpose of attaining the environmental or social characteristics promoted by the Fund.

What sustainability indicators are used to measure the attainment of each of the environmental or social characteristics promoted by this financial product? Sustainability indicators measure how the environmental or social characteristics promoted by the financial product are attained.

Principal adverse impacts are the most significant negative impacts of investment decisions on sustainability factors relating to environmental, social and employee matters, respect for human rights, anticorruption and antibribery matters.

The sustainability indicators used to measure the attainment of each of the environmental or social characteristics promoted by the Fund are:

- the following PAI indicators:
  - PAI #3 and PAI #15, as applicable, to measure the GHG intensity of corporate and sovereign issuers against the Fund's benchmark;
  - #10 to measure alignment of issuers with UN Global Compact ("UNGC") principles and OECD Guidelines for Multinational Enterprises;
  - #14 to assess exposure to issuers involved in the manufacture or sale of controversial weapons;
- the allocation to green, social, sustainable and sustainability-linked bonds.

### What are the objectives of the sustainable investments that the financial product partially intends to make and how does the sustainable investment contribute to such objectives?

The Fund's sustainable investments are in green, social, sustainable and sustainability-linked bonds which are achieved through a minimum allocation to issuers aligned with the SDGs compared to the Fund's benchmark and issuers that meet best-in-class thresholds. The proceeds of such bonds shall be used for projects, or have sustainability-linked KPIs, including, but not limited to:

- Green Projects: renewable energy, energy efficiency, pollution prevention and control, environmentally sustainable management of living natural resources and land use, biodiversity, clean transportation, sustainable water and wastewater management, climate change adaptation, circular economy and green buildings; and
- Social Projects: affordable housing, affordable infrastructure (clean drinking water, sanitation), employment programmes and socio-economic advancement such as, but not restricted to, education, diversity, equality and inclusion

## How do the sustainable investments that the financial product partially intends to make, not cause significant harm to any environmental or social sustainable investment objective?

The Investment Manager uses proprietary research and PAIs to ensure that sustainable investments do not cause significant harm to any environmental or social sustainable investment objective.

The Investment Manager's PAI tool uses data from multiple sources (external 3rd party vendors such as, but not limited to, MSCI ESG, ISS, World Bank, BloombergNEF, S&P Trucost, Transition Pathway Initiative, NGOs, and academic institutions) which, together with its proprietary research, helps to identify issuers that demonstrate weak sustainability attributes / adverse impacts as measured by the reference to PAI indicators. This enables the Investment Manager to invest in issuers which align with the PAI indicators while avoiding issuers which do not align. As part of the Fund's investment in green, social, sustainable and sustainability-linked bonds, the Investment Manager applies this approach to determine whether a bond meets sustainability criteria.

Additionally, sovereign issuers are subjected to tests based on their political liberties and/or corruption.

When deploying funds to sustainable investments, especially the minimum 1% of portfolio of the Fund committed towards environmental objectives, the Investment Manager applies additional qualitative assessment (based on internal research or on external third-party opinion) of the issuer's and of the projects' DNSH eligibility.

Further, a number of exclusions are applied to the Fund to preclude issuers that cause significant harm, as detailed further in this annex.

How have the indicators for adverse impacts on sustainability factors been taken into account?

The Investment Manager has developed a proprietary PAI tool which can take into account all mandatory PAIs and which helps measure the Fund's portfolio alignment with respect to PAI indicators that are deemed to be material to the Fund. The PAI tool identifies issuers that lag

their peers with respect to their PAIs and allows the Investment Manager to assess the Fund's exposure to PAIs compared to its benchmark.

PAIs serve as a useful barometer to gauge which issuers to seek to invest in: PAI #3 for corporate GHG intensity and PAI #15 for sovereign GHG intensity, respectively; exclusions based on PAI #10 on issuers that fail as per UNGC and OECD Principles and PAI #14 on issuers that fail on controversial weapons across the whole Fund compared to those in the investable universe; and investee countries that are deemed inappropriate based on the Investment Manager's own assessment and third party data. Therefore, the PAI tool is a useful input to evaluate appropriate portfolio actions, such as but not limited to, engagement, divestment, inclusions, and exclusions.

While the Fund has not committed to having a PAI average better than its benchmark, the difference between those two metrics helps to inform how successful the Fund is in managing adverse impacts.

How are the sustainable investments aligned with the OECD Guidelines for Multinational Enterprises and the UN Guiding Principles on Business and Human Rights? Details:

The Fund adheres to explicit guidelines on issuers that fail as per UNGC Principles and OECD Guidelines by excluding issuers that fail these guidelines. Fails are based on internal research which identifies gaps. In addition, the Investment Manager's engagement is built on the principles of UNGC and OECD Guidelines. Issuers that are deemed to fail as per UNGC are added to an ESG Red List which is then used to exclude issuers from investment by the Fund. The Investment Manager seeks to engage with issuers where it has concerns, which may or may not yet have explicitly failed as per the underlying guidelines. These issuers may be put onto an ESG Red List or ESG Watch List which is evaluated regularly to assess progress made by issuers in meeting criteria that helps move them away from failing as per UNGC principles.

Issuers that are in the ESG Red List or ESG Watch List are considered internally by the Investment Manager's ESG Cross Mandate Task Force in order to determine progress made by the issuer to mitigate the risk and to ensure that issuer inclusion / exclusion is based not on backward looking data alone, but rather that trends and progress (or lack thereof) is identified as soon as possible.

The EU Taxonomy sets out a "do not significant harm" principle by which Taxonomy-aligned investments should not significantly harm EU Taxonomy objectives and is accompanied by specific EU criteria.

The "do no significant harm" principle applies only to those investments underlying the financial product that take into account the EU criteria for environmentally sustainable economic activities. The investments underlying the remaining portion of this financial product do not take into account the EU criteria for environmentally sustainable economic activities.

Any other sustainable investments must also not significantly harm any environmental or social objectives.



## Does this financial product consider principal adverse impacts on sustainability factors?

Yes, the manner in which PAIs are considered and taken into account is set out in further detail above.



## What investment strategy does this financial product follow?

The broad investment philosophy of the Investment Manager is long-term fundamental value investing with diversified strategies to manage overall portfolio risk, employing multiple independent strategies so that no single allocation or strategy dominates risk or returns. Investment Manager's investment decision-making process and organisation are specifically designed to align with and to support this philosophy. Sector and security selection opportunities are informed by disciplined bottom-up credit analysis and research from regional and sector teams around the world. The focus is to build transparent and liquid portfolios, which

The investment strategy guides investment decisions based on factors such as investment objectives and risk tolerance. invest primarily in larger, well traded, transferable fixed-income securities, with derivatives used where appropriate for hedging and efficient portfolio management purposes.

#### ESG Research

ESG considerations are fully integrated into the Investment Manager's research, investment process and risk management. The Investment Manager's research analysts are responsible for providing fundamental analysis at the industry and issuer levels and opining on industry and issuer risk/reward characteristics. The Investment Manager's research analysts have designed proprietary frameworks that identify material E, S and G risks across sovereigns, various credit sectors and securitised fixed-income asset classes. The Investment Manager's proprietary research on issuers' ESG risks is used in the context of ensuring that, in addition to overall issuer assessment, securities held in the Fund that are classified as "sustainable investments" according to SFDR regulations do no significant harm to any other environmental or social sustainable objectives. In addition, the Investment Manager utilises ESG data and issuer industry-exposure screens as part of its proprietary research to identify issuers that fail certain industry guidelines. These include the OECD Guidelines for Multinational Enterprises and the UN Guiding Principles on Business and Human Rights, which are described in further detail in this annex. Furthermore, the assessment of ESG risks as part of the Investment Manager's fundamental research enables the Investment Manager to assess the key issues likely to affect the creditworthiness of issuers and to engage with issuers on ESG risks, as further described below.

The Investment Manager's research analysts document the E, S and G factors deemed relevant and financially material for each issuer. Analysts opine on the ESG factors' potential impact on the sustainability of the issuer's business model and on the risk premium associated with the issuer's securities that is appropriate for its ESG profile. The Investment Manager seeks to identify issuers with improving ESG profiles and avoid issuers with deteriorating ESG profiles and to assess the extent to which these profiles are appropriately reflected in security valuations. The Investment Manager believes that its research analysts are best equipped to analyse ESG factors in conjunction with traditional credit metrics given their deep expertise of the sectors and industries they cover.

#### **Portfolio Construction**

The primary responsibility of Investment Manager's portfolio managers is to synthesise the fundamental and relative value opinions of the research analysts with the input of the traders on liquidity and market technicals in order to construct a portfolio that reflects the Investment Manager's investment views within the context of each portfolio's guidelines and risk tolerance. Building on the rigorous ESG research conducted by the research analysts as outlined above, the Investment Manager constructs investment portfolios to capitalise on investment opportunities identified by the research analysts while adhering to investors' risk tolerance including the mitigation of ESG risks. The portfolio undergoes rigorous top-down analysis that draws on various metrics, including ESG considerations such that ESG factors are evaluated when setting the Invesment Manager's sector and issuer positioning across the portfolio. The Invesment Manager considers that issuers with superior ESG practices have a lower cost of debt, favourable future bond spreads and tend to experience lower drawdowns during periods of market stress, while the converse is considered true for issuers deemed to be lower in ESG quality. Further, the Investment Manager considers that poor quality ESG issuers are more likely to be adversely affected by developments such as legal sanctions, the introduction of new regulations, or shifts in consumer sentiment.

The Invesment Manager has developed a proprietary SDG framework that seeks to identify issuers that contribute to the advancement of the SDGs either through their issuance of bonds with sustainability-aligned use of proceeds or through their best-in-class sustainability practices. The Investment Manager uses various metrics to identify issuers that align with SDGs. Some of these metrics include, but are not limited to, the percentage of renewable energy production, water efficiency and recycling targets, the percentage of women on the board and the percentage of minorities in management roles. These metrics are compared with peers to understand if the issuer aligns with the relevant SDG. SDG themes covered include: Renewable Energy (SDG 7), Water Management (SDG 6), Resource Conservation (SDG 12, 13), Diversity and Inclusion (SDG 5, 8, 10) and Health and Well Being (SDG 3). When identifying "best in class" issuers, the Investment Manager seeks to exclude issuers that suffer from very severe controversies so that issuers that qualify as "best in class" as per one metric but fail on another are not inadvertently selected.

#### **Risk Management**

The Investment Manager incorporates an assessment of material ESG risks such as climate change – physical risks and transition risks from a move to a low carbon economy; human rights and supply chain management, product safety and security, diversity and development of talent, transparency, board structure and

governance, to better assess the risks that are likely to affect creditworthiness and valuation. Therefore, every proprietary framework used for valuation identifies and assesses material E, S and G risks.

Post-investment, the research analysts monitor, evaluate and engage with companies relating to material ESG issues. Additionally, Invesment Manager has developed a proprietary methodology to conduct stress tests on the impact of climate change on investment portfolios to further support the investment process.

#### **Engagement**

Engagement with issuers' management allows the research analysts to obtain additional perspectives on ESG concerns that are inadequately addressed by existing policies and disclosures. The information gleaned through engagement provides important inputs into the Investment Manager's research. Although bondholders possess very different legal rights than shareholders, the Invesment Manager believes it can impact ESG practices given its role in determining issuers' cost of debt capital. As long-term, value-oriented investors, issuers that lag their peers in ESG practicies, in particular due to historical ESG deficiencies, may still be held in portfolios as long as the Investment Manager believes that the issuers' ESG profiles will improve. However, the Invesment Manager may avoid or hold less exposure to such issuers or require their securities to offer more compensation in the form of higher yields or wider yield spreads to government bonds. By reinforcing the linkage between ESG practices and the cost of capital in its meetings with issuer management, the Invesment Manager pushes issuers to improve their behaviour around material issues. The Invesment Manager's engagement process is aligned with the principles of the United Nations Global Compact. The Investment Manager principally seeks to engage with issuers on themes including:

- Climate Risk and Environmental Management
- Diversity and Development of Talent
- Human Rights and Supply Chain Management
- Transparency in Reporting
- Governance and Corporate Management
  - What are the binding elements of the investment strategy used to select the investments to attain each of the environmental or social characteristics promoted by this financial product?

The binding elements of the investment strategy are:

- 1. the Fund's portfolio will have a minimum ESG rating of BBB as rated by MSCl;
- 2. the Fund's portfolio will have a weighted average carbon intensity 20% lower than that of the benchmark (using Scope 1 and Scope 2 emissions), aligning with PAI indicators #3 and #15;
- the Fund's aggregate exposure to issuers aligned with one or more SDGs will exceed that of the benchmark;
- 4. the Fund will not invest in:
  - a. issuers that do not follow good governance practices, as determined by the Investment Manager having regard to the governance factors contained in the Prospectus section entitled "Sustainability Risk";
  - b. issuers deriving over 5% of revenue from tobacco production and/or distribution and the production of nuclear weapons;
  - c. issuers deriving over 10% of revenue from civilian firearms (manufacture or supply), conventional weapons or thermal coal mining (production or distribution);
  - d. issuers that manufacture controversial weapons (anti-personnel landmines, biochemical weapons, blinding laser weapons, depleted uranium, incendiary weapons, and non-detectable fragments), own a controversial weapons company, or are owned by a controversial weapons company, aligning with PAI indicator #14; and
  - e. issuers that 'Fail' UNGC and OECD principles based on internal research which seeks to identify gaps in issuers meeting their goals, aligning with PAI indicator #10.

Good governance practices include sound management structures, employee relations, remuneration of staff and tax compliance.



Asset allocation describes the share of investments in specific assets.

Taxonomy-aligned activities are expressed as a share of:

- turnover reflecting the share of revenue from green activities of investee companies
- capital
  expenditure
  (CapEx) showing
  the green
  investments made
  by investee
  companies, e.g. for
  a transition to a
  green economy.
- operational expenditure (OpEx) reflecting green operational activities of investee companies.

What is the committed minimum rate to reduce the scope of the investments considered prior to the application of that investment strategy?

There is no committed minimum rate to reduce the scope of the investments considered prior to the application of the investment strategy.

What is the policy to assess good governance practices of the investee companies?

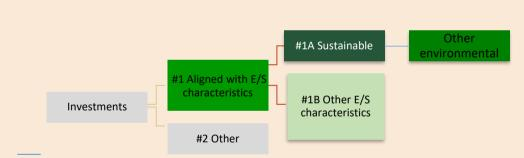
The Investment Manager's research analysts assess board and senior management's experience, qualification, and diversity to determine leadership quality. Analysts evaluate board independence to gauge the effectiveness of board oversight, issuer ownership structure, capital management, and bond covenants to protect against potentially conflicting interests of shareholders and deal sponsors to form a holistic assessment on the effectiveness of board oversight.

In addition, the Investment Manager's PAI tool helps to demonstrate strong sustainability attributes as measured by PAIs which has been detailed previously. Issuers that are deemed to have failed PAI indicator #10 and PAI indicator #14, as described above, will not be included in the portfolio.

### What is the asset allocation planned for this financial product?

The Investment Manager employs a binding proprietary ESG methodology which is applied to at least 80% of the Fund's portfolio. The remaining portion (<20%) of the portfolio is not aligned with the promoted characteristics and consists of liquid assets (ancillary liquid assets, bank deposits, money market instruments and money market funds).

Out of the Fund's portfolio segment which is aligned with the promoted environmental and/or social characteristics, the Fund undertakes a further commitment to invest a minimum of 1% of its portfolio to sustainable investments, with the portion of investments aligned with environmental and/or social characteristics.



**#1** Aligned with E/S characteristics includes the investments of the financial product used to attain the environmental or social characteristics promoted by the financial product.

**#20ther** includes the remaining investments of the financial product which are neither aligned with the environmental or social characteristics, nor are qualified as sustainable investments.

The category **#1 Aligned with E/S characteristics** covers:

- The sub-category **#1A Sustainable** covers sustainable investments with environmental or social objectives.
- The sub-category **#1B Other E/S characteristics** covers investments aligned with the environmental or social characteristics that do not qualify as sustainable investments.
- How does the use of derivatives attain the environmental or social characteristics promoted by the financial product?

The Fund may invest in certain types of derivatives for investment purposes or efficient portfolio management purposes, but these do not attain the environmental or social characteristics of the Fund.

To comply with the EU Taxonomy, the criteria for fossil gas include limitations on emissions and switching to renewable power or low-carbon fuels by the end of 2035. For nuclear energy, the criteria include comprehensive safety and waste management rules. **Enabling activities** 

directly enable other activities to make a substantial contribution to an environmental objective.

Transitional activities are

activities for which low-carbon alternatives are not yet available and among others have greenhouse gas emission levels corresponding to the best performance.

are sustainable investments with an environmental objective that do not take into account the criteria for environmentally sustainable economic activities under the EU Taxonomy.




To what minimum extent are sustainable investments with an environmental objective aligned with the EU Taxonomy?

0%

Does the financial product invest in fossil gas and/or nuclear energy related activities that comply with the EU Taxonomy<sup>87</sup>?



The two graphs below show in green the minimum percentage of investments that are aligned with the EU Taxonomy. As there is no appropriate methodology to determine the Taxonomy-alignment of sovereign bonds\*, the first graph shows the Taxonomy alignment in relation to all the investments of the financial product including sovereign bonds, while the second graph shows the Taxonomy alignment only in relation to the investments of the financial product other than sovereign bonds.



What is the minimum share of investments in transitional and enabling activities?



What is the minimum share of sustainable investments with an environmental objective that are not aligned with the EU Taxonomy?

1%



What is the minimum share of socially sustainable investments?

<sup>&</sup>lt;sup>87</sup> Fossil gas and/or nuclear related activities will only comply with the EU Taxonomy where they contribute to limiting climate change ("climate change mitigation") and do not significantly harm any EU Taxonomy objective - see explanatory note in the left hand margin. The full criteria for fossil gas and nuclear energy economic activities that comply with the EU Taxonomy are laid down in Commission Delegated Regulation (EU) 2022/1214.



What investments are included under "#2 Other", what is their purpose and are there any minimum environmental or social safeguards?

'#2 Other' includes cash and derivatives for which there are no minimum environmental or social safeguards.



Is a specific index designated as a reference benchmark to determine whether this financial product is aligned with the environmental and/or social characteristics that it promotes?

No

Reference benchmarks are indexes to measure whether the financial product attains the environmental or social characteristics that they promote.

How is the reference benchmark continuously aligned with each of the environmental or social characteristics promoted by the financial product?

N/A

How is the alignment of the investment strategy with the methodology of the index ensured on a continuous basis?

N/A

How does the designated index differ from a relevant broad market index?

N/A

Where can the methodology used for the calculation of the designated index be found?

N/A



Where can I find more product specific information online?

More product-specific information can be found on the website:

http://www.franklintempleton.ie/90257

## Fund Supplement for the FTGF Western Asset US Corporate Bond Fund

This Supplement is dated 28 April 2023.

This Supplement contains information specific to the FTGF Western Asset US Corporate Bond Fund (the "Fund"), a sub-fund of Franklin Templeton Global Funds plc. The Company is an umbrella fund with segregated liability between sub-funds. This Supplement forms part of and should be read in conjunction with the latest Base Prospectus.

Prospective investors should refer to the annex to this Supplement regarding the Fund's environmental and / or social characteristics.

**INVESTMENT OBJECTIVE AND POLICIES:** The Fund's investment objective is to maximise total return through income and capital appreciation.

The Fund invests at all times at least two-thirds of its Net Asset Value in corporate debt securities that are (i) denominated in US Dollars, and (ii) listed or traded on Regulated Markets set out in Schedule III of the Base Prospectus. The types of corporate debt securities in which the Fund may invest include freely transferable promissory notes, fixed and floating rate bonds, zero coupon bonds, debentures, non-convertible notes, contingent convertible bonds (a maximum of 10% of the Fund's Net Asset Value may be invested in contingent convertible bonds), commercial paper, certificates of deposit and bankers' acceptances issued by industrial, utility, finance, commercial banking or bank holding company organisations. In addition, the Fund may invest in securities issued or guaranteed by national governments (including STRIPS and inflation index-linked securities), their agencies, instrumentalities and political sub-divisions, securities of supranational organisations such as freely transferable promissory notes, bonds and debentures; securitised participations in loans that are freely transferable securities; structured notes that are freely transferable securities; mortgage-backed securities (including collateralised mortgage obligations); asset-backed securities structured as debt instruments; Reverse Repurchase Agreements with debt securities as the underlying instruments (for efficient portfolio management purposes only and subject to the requirements of the Central Bank); and other openended collective investment schemes within the meaning of Regulation 68(1)(e) of the UCITS Regulations, and such investments will be for the purposes of gaining exposure to the types of instruments described herein or otherwise to pursue the investment objective and policies of the Fund. The securitised participations in loans, structured notes, credit-linked notes, mortgage-backed securities and assetbacked securities in which the Fund may invest may contain embedded derivatives and/or leverage. The Fund may be leveraged as a result, subject to the overall leverage limits set forth below.

Subject to the above restriction, a maximum of 25% of the Fund's Net Asset Value may be invested in convertible debt securities and/or debt securities with an option to acquire equity securities. The Fund will not purchase equity securities or beneficial interests in equity securities except for preferred shares or warrants, provided that no more than 10% of the Fund's Net Asset Value may be invested in preferred shares and/or warrants (a maximum of 10%. of the Fund's Net Asset Value may be invested in warrants). No more than 5% of the Fund's Net Asset Value may be exposed to currencies other than the US Dollar.

The Fund may purchase debt securities that at the time of purchase are rated below Investment Grade or if unrated, deemed by the Investment Manager and Sub-Investment Manager (collectively, "Western Asset") to be of comparable quality, so long as such purchase would not cause more than 15% of the Fund's Net Asset Value to be comprised of investments that are rated below Investment Grade or if unrated deemed by Western Asset to be of comparable credit quality.

If more than one NRSRO rates a security and the ratings are not equivalent, the second highest rating will be considered the security's rating. See Schedule IV of the Base Prospectus for more information on the ratings of the various NRSROs.

Although the Fund may purchase debt securities rated below Investment Grade (subject to the 15% restriction above), the Fund will only purchase debt securities rated at least B- by S&P or its equivalent by another NRSRO or, if unrated, deemed to be of comparable quality by Western Asset.

Debt securities that qualify as asset-backed securities, credit-linked notes and similar assets (i.e., investments whose yield or repayment is linked to credit risks or that are used to transfer the credit risk of a third party) may only be purchased by the Fund if rated Investment Grade or if unrated deemed by Western Asset to be of comparable quality.

If a security is downgraded after its purchase by the Fund, the Fund may continue to hold such security if Western Asset determines that it is in the best interests of the Fund and continues to be consistent with the Fund's investment objective. If a security is downgraded after its purchase by the Fund to below the minimum required rating (at least B- by S&P or its equivalent by another NRSRO), subject to the current BaFin VAG requirements, if less than 3% of the fund's Net Asset Value is invested in assets lower than B- / B3, the downgraded assets can be held if the Investment Manager determines that the interests of the Fund are not adversely affected.

Subject to the above restrictions, the Fund may invest no more than 10% of its Net Asset Value in units or shares of other UCITS or other collective investment schemes within the meaning of Regulation 68(1)(e) of the UCITS Regulations, provided such collective investment schemes comply in making their investments with the minimum rating requirements applicable to debt securities and to asset-backed and similar securities, as set out above.

Western Asset may take full advantage of the entire range of maturities and durations when purchasing debt securities for the Fund, and may adjust the average duration of the Fund's portfolio investments from time to time, depending on their assessment of the relative yields of securities of different maturities and durations and their expectations of future changes in interest rates. Western Asset expects the average duration of the Fund's investment to range between 3 and 10 years depending on Western Asset's forecast for interest rates and yields.

The Fund may invest in certain types of derivatives whether for investment purposes or the purposes of efficient portfolio management, as described in the "Investment Techniques and Instruments and Financial Derivative Instruments" section of the Base Prospectus, including options, futures and options on futures, swaps (including total return swaps) and forward currency exchange contracts. To the extent that the Fund uses financial derivative instruments, and subject to the limit set out herein, it will do so to gain or hedge exposure to the investments contemplated in these investment policies, or to adjust the average weighted duration of the Fund's portfolio. The Fund may be leveraged to up to 100% of its Net Asset Value as a result of its use of derivative instruments. The Fund may have long positions (including derivatives) of up to 200% of its Net Asset Value, and the Fund may have short derivative positions of up to 100% of its Net Asset Value, as calculated using the commitment approach. Subject to these limits, the Fund is expected to be net long. The Fund may take long and short derivative positions on individual debt securities, indices (which meet the eligibility requirements of the Central Bank) comprised of the assets described in these policies, currencies and interest rates. However, the Fund will not take direct short positions on individual securities.

The Fund's maximum exposure to total return swaps and SFTs, based on the notional value of such instruments, is 100% of its Net Asset Value. It is expected that the Fund will have exposure to these instruments in the range of 0% to 20% of its Net Asset Value.

The Fund's portfolio will maintain an average MSCI environmental, social and governance ("ESG") rating of BBB or better.

Western Asset seeks to construct and maintain a diversified portfolio of predominantly Investment Grade corporate bonds. Western Asset seeks to identify which securities and sectors in the corporate bond market offer more value and greater potential for appreciation (or conversely, offer less value and greater potential for depreciation) relative to other securities and sectors, and to direct the Fund's exposures towards securities and sectors in the corporate bond market that Western Asset believes represent strong value opportunities.

**ENVIRONMENTAL, SOCIAL AND GOVERNANCE FACTORS:** The securities comprising the investment universe of the Fund are evaluated using a proprietary system and MSCI's ESG framework in order to determine the ESG rating of the overall investment universe and individual issuer and its securities and thereafter the Investment Manager selects investments for the Fund having regard to the investment policy of the Fund and the ESG ratings of the issuers of the relevant securities.

While MSCI data is the primary source of ESG ratings, where MSCI ESG ratings data is unavailable, the portfolio manager may rely on a relevant Western Asset ESG rating for the issuer.

As part of the assessment, the Fund uses third party ESG data, from but not limited to, MSCI and the World Bank, to measure, amongst other elements, carbon intensity for corporate and for sovereign issuers, respectively. UNSDG alignment is measured using Western Asset's proprietary framework based on the data obtained from third party data providers.

The Fund seeks to invest in securities of issuers that, in the aggregate, achieve a weighted average portfolio carbon intensity<sup>88</sup> which is at least 20% lower than the Bloomberg US Credit Index (the "Benchmark"). Weighted average carbon emissions intensity refers to the Greenhouse Gas ("GHG") Protocol Scope 1<sup>89</sup> and Scope 2<sup>90</sup> carbon emitted by an issuer. Furthermore, the Fund seeks to have an annual reduction in weighted average carbon intensity.

As set out in the investment policy, the Fund's portfolio will maintain an average MSCI ESG rating of BBB or better which, according to MSCI's methodology, is an average or better rating compared to industry peers, indicating a credible alignment to ESG characteristics.

Additionally, the Fund will seek to align, better than the Benchmark, with regards to investments in securities of issuers whose activities contribute to at least 1 of 8 selected United Nations Sustainable Development Goals ("UNSDGs") (collectively, "UNSDGs Issuers"). This implies that the Fund will have a higher allocation to UNSDG Issuers than the Benchmark. The basis for determining alignment with UNSDGs will be based on the definition as described in points 1-3 below. The Investment Manager defines alignment through three lenses:

- 1) Thematic (green, social, sustainability and sustainability-linked) bonds, where use of proceeds directly finance projects that advance the UNSDGs;
- 2) Companies that contribute to a positive transformation in their industry through their best-inclass sustainable business practices. This typically includes, but is not limited to, companies that feature in the upper quartile vs their peer-group or other suitable best in class bucket, for their relevant sector or relevant sustainability theme. Various metrics may be used for the assessment. These metrics may include, but are not limited to, % energy reduction, % renewable energy use, % raw materials consumed, % recycled, waste management, water efficiency metrics, % women and minorities in board and management; and
- Companies that operate in industries that provide products and services that advance the UNSDGs (i.e. companies which operate in industries which naturally align with the UNSDGs such as, but not limited to, biotech, pharmaceuticals, medical equipment and devices, renewable energy, carbon capture & emissions reduction, water purification and recycling, gender and income inequality) and that are not subject to the exclusions listed below.

The Fund will exclude investments in securities of the following issuers:

- Issuers that do not follow good governance practices, as determined by the Investment Manager having regard to the governance factors contained in the Prospectus section entitled "Sustainability Risk".
- Issuers deriving over 5% of revenue from tobacco production and/or distribution:
- Issuers deriving over 10% of revenue from:
  - civilian firearms (manufacturing/ supply)
  - · any involvement in conventional weapons
  - thermal coal mining (production/distribution)
- Issuers deriving over 5% of revenue from the production of nuclear weapons.

<sup>&</sup>lt;sup>88</sup> Weighted Average Carbon Intensity: a portfolio's exposure to carbon-intensive companies, calculated as metric tons CO2 /USD 1 million revenues for corporates and calculated as metric tons of CO2 / per PPP\$ million GDP for sovereigns.

<sup>&</sup>lt;sup>89</sup> Scope 1 emissions are direct GHG emissions that occur from sources that are controlled or owned by an organization (e.g., emissions associated with fuel combustion in boilers, furnaces, vehicles).

<sup>&</sup>lt;sup>90</sup> Scope 2 emissions are indirect GHG emissions associated with the purchase of electricity, steam, heat, or cooling.

- Issuers that manufacture controversial weapons <sup>91</sup> (i.e. anti-personnel landmines, biochemical weapons, blinding laser weapons, depleted uranium, incendiary weapons, and non-detectable fragments), own a controversial weapons company, or are owned by a controversial weapons company.
- Issuers assessed as "fail" under the UN Global Compact.
- State and/or sovereign issuers that score inadequately according to the Freedom House Index

The Investment Manager will engage with issuers on environmental, social and governance practices through conversations with management. The Investment Manager's engagement process seeks to align with the United Nations Global Compact principles <sup>92</sup>, which are widely accepted corporate sustainability guidelines that meet fundamental responsibilities in the areas of anti-corruption, human rights, labour and the environment. The Ten Principles of the United Nations Global Compact are derived from the Universal Declaration of Human Rights, the International Labor Organization's Declaration on Fundamental Principles and Rights at Work, the Rio Declaration on Environment and Development, and the United Nations Convention Against Corruption.

**TAXONOMY REGULATION:** The Fund promotes environmental characteristics and is classified as an Article 8 pursuant to the Sustainable Finance Disclosure Regulation ((EU) 2019/2088).

The investments underlying the Fund do not take into account the EU criteria for environmentally sustainable economic activities, including enabling or transitional activities, within the meaning of the Taxonomy Regulation at this time and, therefore, there may be zero investments whose economic activities qualify as environmentally sustainable economic activities under the Taxonomy Regulation. However, in line with its ESG methodology, the Fund may hold investments that seek to contribute to climate change mitigation and climate change adaptation.

Investors should note that the "do no significant harm" principle under Taxonomy Regulation applies only to those investments underlying the Fund that take into account the EU criteria for environmentally sustainable economic activities. The investments underlying the remaining portion of the Fund do not take into account the EU criteria for environmentally sustainable economic activities under the Taxonomy Regulation.

The Fund is not a complete investment programme, and there can be no assurances it will achieve its objective.

Investors' attention is drawn to the section entitled "Further Information on the Securities in Which the Funds May Invest" in the Base Prospectus.

**BENCHMARK:** The Fund's benchmark index is the Bloomberg US Credit Index (the "Benchmark"). The Fund is actively managed, and the Investment Manager is not constrained by the Benchmark. The Investment Manager has discretion in selecting investments within the Fund's objective and investment policies. The Benchmark is used for performance comparison purposes and by the Investment Manager in measuring and managing investment risk. The Fund's investments will include components of the Benchmark, although the weightings of the Fund's holdings may differ materially from those of the Benchmark and will normally include instruments not included in the Benchmark. The Investment Manager may overweight such investments in the Benchmark and include other non-Benchmark instruments which it considers to offer more attractive risk/reward characteristics and may underweight or not invest at all in other Benchmark investments which the Investment Manager considers less attractive.

9

<sup>&</sup>lt;sup>91</sup> (a) Weapons according to (i) The Convention of the Prohibition of the Use, Stockpiling, Production and Transfer of Anti-Personnel Mines and on their Destruction and (ii) The Convention on the Prohibition of Cluster Munitions and (b) weapons classed as either B- or C- weapons pursuant to the United Nations Biological Weapons Convention and the United Nations Chemical Weapons Convention respectively.

<sup>&</sup>lt;sup>92</sup> The UN Global Compact is a corporate sustainability initiative and requires participating companies to produce an annual Communication on Progress ("COP") that details their work to embed the Ten Principles into their strategies and operations, as well as efforts to support the societal priorities of labour, environment, human rights and anti-corruption. The COP is a visible expression of commitment to sustainability and stakeholders can view it on a company's profile page.

The Benchmark is also used by the Investment Manager to compare the weighted average of carbon emissions intensity of securities held within the Fund's portfolio and to compare alignment with UNSGDs. Fund guidelines are coded in the Investment Manager's proprietary compliance system, which enables the Investment and Compliance Teams to monitor the Fund's alignment to UNSDGs and Weighted Average Carbon Intensity. The Investment Team is able to utilise a suite of reports, which assist in providing an overview of ESG data and Fund's position in relation to various ESG metrics, including weighted average of carbon emissions intensity and alignment with UNSDGs.

FUND CATEGORY: Fixed Income Fund.

**PROFILE OF A TYPICAL INVESTOR:** The Fund could be a suitable investment for investors who are looking to invest in a fund that is seeking total return over the long term through income and capital appreciation and who are willing to accept fluctuations (sometimes significant) in the Net Asset Value per Share of the Fund during the short term.

#### **PRIMARY RISKS:** The Fund's primary risks are:

- · Risks of Debt Securities
  - Interest Rate Risk
  - o Liquidity Risk
  - o Credit Risk
  - Risk of Government Securities
  - o Risk of Rated and Unrated Securities
- Derivatives Risks
- Concentration Risk
- Sustainability Risk
- Risk of Convertible Securities

### **DERIVATIVE RISK MEASUREMENT METHODOLOGY:** Commitment approach.

**INVESTMENT MANAGER:** Western Asset Management Company Limited.

SUB-INVESTMENT MANAGER: Western Asset Management Company, LLC

BASE CURRENCY OF FUND: US Dollar.

#### KEY INFORMATION FOR BUYING, SELLING AND EXCHANGING SHARES:93

Dealing Deadline: 4.00 pm in New York (Eastern Time) in the United States on the relevant

Dealing Day.

**Valuation Point:** 4.00 pm in New York (Eastern Time) in the United States.

Settlement: Three Business Days after the relevant Dealing Day for Share subscriptions.

Three Business Days from receipt by the Administrator of correct redemption

documentation for Share redemptions.

Business Day: A day on which the New York Stock Exchange is open for normal business or

any such other day as the Directors may determine and notify in advance to

Shareholders.

**Share Class Types:** See Summary of Shares table on the following page.

**Fees & Expenses:** See Summary of Shares table on the following page.

<sup>93</sup> See the Base Prospectus for more detailed information.

## **SUMMARY OF SHARES:**

| SHARE CLASSES AVAILABLE  |  |   |            |            |                          |            |             |             |                  |            |             |
|--|--|---|------------|------------|--------------------------|------------|-------------|-------------|------------------|------------|-------------|
|  | Class<br>A   | Class<br>B  | Class<br>C | Class<br>E | Class<br>F               | Class<br>R | Class<br>T  | Class<br>X  | Premier<br>Class | S<br>Class | LM<br>Class |
| Accumulating Share Classes   | Yes  | No  | No         | No         | Yes                      | Yes        | Yes         | Yes         | Yes              | Yes        | Yes         |
| Distributing Share<br>Classes<br>(other than Plus (e)<br>and Plus) | Yes  | No  | No         | No         | Yes                      | Yes        | Yes         | Yes         | Yes              | Yes        | Yes         |
| Frequency of<br>Dividend<br>Declarations                           | Daily, m   | Daily, monthly, quarterly, semi-annually, annually. |            |            |                          |            |             |             |                  |            |             |
| Distributing Plus (e)<br>Share Classes                             | Yes  | No  | No         | No         | No                       | Yes        | Yes         | Yes         | Yes              | Yes        | Yes         |
| Distributing Plus<br>Share Classes                                 | Yes  | No  | No         | No         | No                       | Yes        | Yes         | Yes         | Yes              | Yes        | Yes         |
| Frequency of Dividend Declarations                                 | Monthly  | Monthly, quarterly, semi-annually, annually.        |            |            |                          |            |             |             |                  |            |             |
| FEES & EXPENSES  |  |   |            |            |                          |            |             |             |                  |            |             |
| Initial Sales Charge   | 5.00%  | N/A   | N/A        | N/A        | N/A                      | None       | None        | None        | None             | None       | None        |
| Contingent Deferred Sales Charges                                  | None   | N/A   | N/A        | N/A        | N/A                      | None       | 3.00%       | None        | None             | None       | None        |
| Annual Management<br>Fee   | 0.80%  | N/A   | N/A        | N/A        | 0.55%                    | 0.50%      | 0.80%       | 0.30%       | 0.30%            | 0.20%      | None        |
| Annual Shareholder<br>Services Fee                                 | 0.15%  | N/A   | N/A        | N/A        | N/A                      | 0.15%      | 0.15%       | 0.15%       | None             | None       | None        |
| Annual<br>Supplemental<br>Distribution Fee                         | None   | N/A   | N/A        | N/A        | N/A                      | N/A        | 1.00%       | None        | None             | None       | None        |
| Annual<br>Administration and<br>Depositary Fee                     | 0.15%  | N/A   | N/A        | N/A        | N/A                      | 0.15%      | 0.15%       | 0.15%       | 0.15%            | 0.15%      | 0.15%       |
| OTHER INFORMATIO   | N  |   |            |            |                          |            |             |             |                  |            |             |
| Currency<br>Denomination   | US Dollars (US\$); Euro (€); Pound Sterling (GBP); Singapore Dollars (SGD); Australian Dollars (AUD); Swiss Francs (CHF); Japanese Yen (JPY); Norwegian Kroner (NOK); Swedish Kronor (SEK); Hong Kong Dollars (HKD); Canadian Dollars (CAD); offshore Chinese renminbi (CNH); New Zealand Dollars (NZD); Korean Won (KRW); Polish Zloty (PLN); Hungarian Forint (HUF); Czech Koruna (CZK).  Share classes in the currencies other than the Base Currency are available in unhedged or hedged versions. Some share class letter types are not available in every currency variation – see Schedule IX of the Base Prospectus for details. |   |            |            |                          |            |             |             |                  |            |             |
| Minimum<br>Subscription<br>Amounts                                 | Please refer to Schedule IX of the Base Prospectus.  |   |            |            |                          |            |             |             |                  |            |             |
| Share Class<br>Eligibility &<br>Restrictions                       | Please   | Please refer to Schedule V of the Base Prospectus.  |            |            |                          |            |             |             |                  |            |             |
| Initial Offer Period   | The initial offer period for each new and/or unlaunched Share Class shall begin at 9.00 am (Irish time) on 22 February 2023 and shall end at 4.00 pm New York (Eastern Time) on 21 August 2023 or such other date as the Directors may determine, in accordance with the requirements of the Central Bank.   |   |            |            |                          |            |             |             |                  |            |             |
| Initial Offer Price  |  |   |            |            | ase Prosp<br>er Prices." | ectus en   | titled "Adr | ministratio | n of the Co      | mpany – I  | Minimum     |

Sustainable investment mearns an investment in an economic activity that contributes to an environmental or social objective, provided that the investment does not significantly harm any environmental or social objective and that the investee companies follow good governance practices.

The **EU Taxonomy** is a classification system laid rdown in Regulation (EU) 2020/852, establishing a list of environmentally sustainable economic activities. That Regulation does not lay down a list of socially sustainable economic activities. Sustainable investments with an environmental objective might be aligned with the Taxonomy or not.

Product name: FTGF Western Asset US Corporate Bond Fund

Legal entity identifier: 54930043RW07LP60LD92

## Environmental and/or social characteristics

| Does this financial product have a sustainable investment objective? [tick and fill in as relevant, the percentage figure represents the minimum commitment to sustainable investments]  |  |  |  |  |  |
|--|--|--|--|--|--|
| Yes  | No No  |  |  |  |  |
| It will make a minimum of sustainable investments with an environmental objective:%  in economic activities that qualify as environmentally sustainable under the EU Taxonomy  in economic activities that do not qualify as environmentally sustainable under the EU Taxonomy | It promotes Environmental/Social (E/S) characteristics and while it does not have as its objective a sustainable investment, it wil have a minimum proportion of 1% of sustainable investments  with an environmental objective in economic activities that qualify as environmentally sustainable under the EU Taxonomy  with an environmental objective in economic activities that do not qualify as environmentally sustainable under the EU Taxonomy  with a social objective |  |  |  |  |
| It will make a minimum of sustainable investments with a social objective:%  | It promotes E/S characteristics, but will not make any sustainable investments   |  |  |  |  |



## What environmental and/or social characteristics are promoted by this financial product?

The Fund promotes the following environmental and/or social characteristics:

- alignment with one or more UN Sustainable Development Goals ("SDGs") compared to the Fund's benchmark through investment in green, social, sustainable and sustainability-linked bonds and through best-in-class investment;
- alignment with the following PAI indicators:
  - o GHG Intensity (PAI #3 and PAI #15);
  - Social and Employee Matters (PAI #10);
  - o Controversial Weapons (PAI #14); and
  - o Investee Countries subject to Social Violations (PAI #16).

No reference benchmark has been designated for the purpose of attaining the environmental or social characteristics promoted by the Fund.

What sustainability indicators are used to measure the attainment of each of the environmental or social characteristics promoted by this financial product? Sustainability indicators measure how the environmental or social characteristics promoted by the financial product are attained.

Principal adverse impacts are the most significant negative impacts of investment decisions on sustainability factors relating to environmental, social and employee matters, respect for human rights, anticorruption and antibribery matters.

The sustainability indicators used to measure the attainment of each of the environmental or social characteristics promoted by the Fund are:

- the following PAI indicators:
  - #3 and #15 to measure the GHG intensity of corporate and sovereign issuers against the Fund's benchmark;
  - #10 to measure alignment of issuers with UN Global Compact ("UNGC") principles and OECD Guidelines for Multinational Enterprises;
  - #14 to assess exposure to issuers involved in the manufacture or sale of controversial weapons;
  - o #16 to exclude investee countries subject to social violations; and
- the allocation to green, social, sustainable and sustainability-linked bonds.

### What are the objectives of the sustainable investments that the financial product partially intends to make and how does the sustainable investment contribute to such objectives?

The Fund's sustainable investments are in green, social, sustainable and sustainability-linked bonds which are achieved through a minimum allocation to issuers aligned with the SDGs compared to the Fund's benchmark and issuers that meet best-in-class thresholds. The proceeds of such bonds shall be used for projects, or have sustainability-linked KPIs, including, but not limited to:

- Green Projects: renewable energy, energy efficiency, pollution prevention and control, environmentally sustainable management of living natural resources and land use, biodiversity, clean transportation, sustainable water and wastewater management, climate change adaptation, circular economy and green buildings; and
- Social Projects: affordable housing, affordable infrastructure (clean drinking water, sanitation), employment programmes and socio-economic advancement such as, but not restricted to, education, diversity, equality and inclusion to name a few.

## How do the sustainable investments that the financial product partially intends to make, not cause significant harm to any environmental or social sustainable investment objective?

The Investment Manager uses proprietary research and PAIs to ensure that sustainable investment do not cause significant harm to any environmental or social sustainable investment objective.

The Investment Manager's PAI tool uses data from multiple sources (external 3rd party vendors such as, but not limited to, MSCI ESG, ISS, World Bank, BloombergNEF, S&P Trucost, Transition Pathway Initiative, NGOs, and academic institutions) which, together with its proprietary research, helps to identify issuers that demonstrate weak sustainability attributes / adverse impacts as measured by the reference to PAI indicators. This enables the Investment Manager to invest in issuers which align with the PAI indicators while avoiding issuers which do not align. As part of the Fund's investment in green, social, sustainable and sustainability-linked bonds, the Investment Manager applies this approach to determine whether a bond meets sustainability criteria.

Additionally, sovereign issuers are subjected to tests based on their political liberties and/or corruption.

When deploying funds to sustainable investments, especially the minimum 1% of portfolio of the Fund committed towards environmental objectives, the Investment Manager applies additional qualitative assessment (based on internal research or on external third-party opinion) of the issuers and of the projects "do not significant harm" eligibility.

Further, a number of exclusions are applied to the Fund to preclude issuers that cause significant harm, as detailed further in this annex.

How have the indicators for adverse impacts on sustainability factors been taken into account?

The Investment Manager has developed a proprietary PAI tool which can take into account all mandatory PAIs and which helps measure the Fund's portfolio alignment with respect to PAI indicators that are deemed to be material to the Fund. The PAI tool identifies issuers that lag their peers with respect to their PAIs and allows the Investment Manager to assess the Fund's exposure to PAIs compared to its benchmark.

PAIs serve as a useful barometer to gauge which issuers to seek to invest in: PAI #3 for corporates and PAI #15 for sovereign GHG intensity, respectively; exclusions based on PAI #10 on issuers that fail as per UNGC and OECD Principles; PAI #14 on issuers that fail on controversial weapons across the whole Fund compared to those in the investable universe; and PAI #16 on investee countries that fail at being designated as free by the Freedom House. Therefore, the PAI tool is a useful input to evaluate appropriate portfolio actions, such as but not limited to, engagement, divestment, inclusions, and exclusions.

While the Fund has not committed to having a PAI average better than its benchmark, the difference between those two metrics helps to inform how successful the Fund is in managing adverse impacts.

How are the sustainable investments aligned with the OECD Guidelines for Multinational Enterprises and the UN Guiding Principles on Business and Human Rights? Details:

The Fund adheres to explicit guidelines on issuers that fail as per UNGC Principles and OECD Guidelines by excluding issuers that fail these guidelines. Fails are based on internal research which identifies gaps. In addition, the Investment Manager's engagement is built on the principles of UNGC and OECD Guidelines. Issuers that are deemed to fail as per UNGC are added to an ESG Red List which is then used to exclude issuers from investment by the Fund. The Investment Manager seeks to engage with issuers where it has concerns, which may or may not yet have explicitly failed as per the underlying guidelines. These issuers may be put onto an ESG Watch List which is evaluated regularly to assess progress made by issuers in meeting criteria that helps move them away from failing as per UNGC principles.

Issuers that are in the ESG Red List or ESG Watch List are considered internally by the Investment Manager's ESG Cross Mandate Task Force in order to determine progress made by the issuer to mitigate the risk and to ensure that issuer inclusion / exclusion is based not on backward looking data alone, but rather that trends and progress (or lack thereof) is identified as soon as possible.

The EU Taxonomy sets out a "do not significant harm" principle by which Taxonomy-aligned investments should not significantly harm EU Taxonomy objectives and is accompanied by specific EU criteria.

The "do no significant harm" principle applies only to those investments underlying the financial product that take into account the EU criteria for environmentally sustainable economic activities. The investments underlying the remaining portion of this financial product do not take into account the EU criteria for environmentally sustainable economic activities.

Any other sustainable investments must also not significantly harm any environmental or social objectives.



## Does this financial product consider principal adverse impacts on sustainability factors?

Yes, the manner in which PAIs are considered and taken into account is set out in further detail above.



#### What investment strategy does this financial product follow?

The broad investment philosophy of the Investment Manager is long-term fundamental value investing with diversified strategies to manage overall portfolio risk, employing multiple independent strategies so that no single allocation or strategy dominates risk or returns. Investment Manager's investment decision-making process and organisation are specifically designed to align with and to support this philosophy. Sector and security selection opportunities are informed by disciplined bottom-up credit analysis and research from regional and sector teams around the world. The focus is to build transparent and liquid portfolios, which invest primarily in larger, well traded, transferable fixed-income securities, with derivatives used where appropriate for hedging and efficient portfolio management purposes.

The investment strategy guides investment decisions based on factors such as investment objectives and risk tolerance.

#### ESG Research

ESG considerations are fully integrated into the Investment Manager's research, investment process and risk management. The Investment Manager's research analysts are responsible for providing fundamental analysis at the industry and issuer levels and opining on industry and issuer risk/reward characteristics. The Investment Manager's research analysts have designed proprietary frameworks that identify material E, S and G risks across sovereigns, various credit sectors and securitised fixed-income asset classes. The Investment Manager's proprietary research on issuers' ESG risks is used in the context of ensuring that, in addition to overall issuer assessment, securities held in the Fund that are classified as "sustainable investments" according to SFDR regulations do no significant harm to any other environmental or social sustainable objectives. In addition, the Investment Manager utilises ESG data and issuer industry-exposure screens as part of its proprietary research to identify issuers that fail certain industry guidelines. These include the OECD Guidelines for Multinational Enterprises and the UN Guiding Principles on Business and Human Rights, which are described in further detail in this annex. Furthermore, the assessment of ESG risks as part of the Investment Manager's fundamental research enables the Investment Manager to assess the key issues likely to affect the creditworthiness of issuers and to engage with issuers on ESG risks, as further described below.

The Investment Manager's research analysts document the E, S and G factors deemed relevant and financially material for each issuer. Analysts opine on the ESG factors' potential impact on the sustainability of the issuer's business model and on the risk premium associated with the issuer's securities that is appropriate for its ESG profile. The Investment Manager seeks to identify issuers with improving ESG profiles and avoid issuers with deteriorating ESG profiles and to assess the extent to which these profiles are appropriately reflected in security valuations. The Investment Manager believes that its research analysts are best equipped to analyse ESG factors in conjunction with traditional credit metrics given their deep expertise of the sectors and industries they cover.

#### **Portfolio Construction**

The primary responsibility of Investment Manager's portfolio managers is to synthesise the fundamental and relative value opinions of the research analysts with the input of the traders on liquidity and market technicals in order to construct a portfolio that reflects the Investment Manager's investment views within the context of each portfolio's guidelines and risk tolerance. Building on the rigorous ESG research conducted by the research analysts as outlined above, the Investment Manager constructs investment portfolios to capitalise on investment opportunities identified by the research analysts while adhering to investors' risk tolerance including the mitigation of ESG risks. The portfolio undergoes rigorous top-down analysis that draws on various metrics, including ESG considerations such that ESG factors are evaluated when setting the Invesment Manager's sector and issuer positioning across the portfolio. The Invesment Manager considers that issuers with superior ESG practices have a lower cost of debt, favourable future bond spreads and tend to experience lower drawdowns during periods of market stress, while the converse is considered true for issuers deemed to be lower in ESG quality. Further, the Investment Manager considers that poor quality ESG issuers are more likely to be adversely affected by developments such as legal sanctions, the introduction of new regulations, or shifts in consumer sentiment.

The Invesment Manager has developed a proprietary SDG framework that seeks to identify issuers that contribute to the advancement of the SDGs either through their issuance of bonds with sustainability-aligned use of proceeds or through their best-in-class sustainability practices. The Investment Manager uses various metrics to identify issuers that align with SDGs. Some of these metrics include, but are not limited to, the percentage of renewable energy production, water efficiency and recycling targets, the percentage of women on the board and the percentage of minorities in management roles. These metrics are compared with peers to understand if the issuer aligns with the relevant SDG. SDG themes covered include: Renewable Energy (SDG 7), Water Management (SDG 6), Resource Conservation (SDG 12, 13), Diversity and Inclusion (SDG 5, 8, 10) and Health and Well Being (SDG 3). When identifying "best in class" issuers, the Investment Manager seeks to exclude issuers that suffer from very severe controversies so that issuers that qualify as "best in class" as per one metric but fail on another are not inadvertently selected.

#### Risk Management

The Investment Manager incorporates an assessment of material ESG risks such as climate change – physical risks and transition risks from a move to a low carbon economy; human rights and supply chain management, product safety and security, diversity and development of talent, transparency, board structure and governance, to better assess the risks that are likely to affect creditworthiness and valuation. Therefore, every proprietary framework used for valuation identifies and assesses material E, S and G risks.

Post-investment, the research analysts monitor, evaluate and engage with companies relating to material ESG issues. Additionally, Invesment Manager has developed a proprietary methodology to conduct stress tests on the impact of climate change on investment portfolios to further support the investment process.

#### Engagement

Engagement with issuers' management allows the research analysts to obtain additional perspectives on ESG concerns that are inadequately addressed by existing policies and disclosures. The information gleaned through engagement provides important inputs into the Investment Manager's research. Although bondholders possess very different legal rights than shareholders, the Invesment Manager believes it can impact ESG practices given its role in determining issuers' cost of debt capital. As long-term, value-oriented investors, issuers that lag their peers in ESG practicies, in particular due to historical ESG deficiencies, may still be held in portfolios as long as the Investment Manager believes that the issuers' ESG profiles will improve. However, the Invesment Manager may avoid or hold less exposure to such issuers or require their securities to offer more compensation in the form of higher yields or wider yield spreads to government bonds. By reinforcing the linkage between ESG practices and the cost of capital in its meetings with issuer management, the Invesment Manager pushes issuers to improve their behaviour around material issues. The Invesment Manager's engagement process is aligned with the principles of the United Nations Global Compact. The Investment Manager principally seeks to engage with issuers on themes including:

- Climate Risk and Environmental Management
- Diversity and Development of Talent
- Human Rights and Supply Chain Management
- Transparency in Reporting
- Governance and Corporate Management
  - What are the binding elements of the investment strategy used to select the investments to attain each of the environmental or social characteristics promoted by this financial product?

The binding elements of the investment strategy are:

- 1. the Fund's portfolio will have a minimum ESG rating of BBB as rated by MSCI;
- 2. the Fund's portfolio will have a weighted average carbon intensity 20% lower than that of the benchmark (using Scope 1 and Scope 2 emissions), aligning with PAI indicators #3 and #15;
- 3. the Fund will seek an annual reduction in weighted average carbon intensity;
- the Fund's aggregate exposure to issuers aligned with one or more SDGs will exceed that of the benchmark;
- 5. the Fund will not invest in:
  - a. issuers that do not follow good governance practices, as determined by the Investment Manager having regard to the governance factors contained in the Prospectus section entitled "Sustainability Risk";
  - issuers deriving over 5% of revenue from tobacco production and/or distribution and the production of nuclear weapons;
  - issuers deriving over 10% of revenue from civilian firearms (manufacture or supply), conventional weapons or thermal coal mining (production or distribution);
  - d. issuers that manufacture controversial weapons (anti-personnel landmines, biochemical weapons, blinding laser weapons, depleted uranium, incendiary weapons, and non-detectable fragments), own a controversial weapons company, or are owned by a controversial weapons company, aligning with PAI indicator #14;
  - e. issuers that 'Fail' UNGC and OECD principles based on internal research which seeks to identify gaps in issuers meeting their goals, aligning with PAI indicator #10; and

- f. state and/or sovereign issuers that fail to be designated as "free" by the Freedom House Index, aligning with PAI indicator #16.
- What is the committed minimum rate to reduce the scope of the investments considered prior to the application of that investment strategy?

There is no committed minimum rate to reduce the scope of the investments considered prior to the application of the investment strategy.

What is the policy to assess good governance practices of the investee companies?

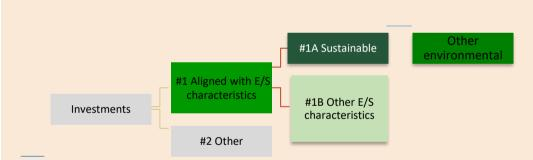
The Investment Manager's research analysts assess board and senior management's experience, qualification, and diversity to determine leadership quality. Analysts evaluate board independence to gauge the effectiveness of board oversight, issuer ownership structure, capital management, and bond covenants to protect against potentially conflicting interests of shareholders and deal sponsors to form a holistic assessment on the effectiveness of board oversight.

In addition, the Investment Manager's PAI tool helps to demonstrate strong sustainability attributes as measured by PAIs which has been detailed previously. Issuers that are deemed to have failed PAI indicator #10 and PAI indicator #14, as described above, will not be included in the portfolio.

### What is the asset allocation planned for this financial product?

The Investment Manager employs a binding proprietary ESG methodology which is applied to at least 80% of the Fund's portfolio. The remaining portion (<20%) of the portfolio is not aligned with the promoted characteristics and consists of liquid assets (ancillary liquid assets, bank deposits, money market instruments and money market funds).

Out of the Fund's portfolio segment which is aligned with the promoted environmental and/or social characteristics, the Fund undertakes a further commitment to invest a minimum of 1% of its portfolio to sustainable investments, with the portion of investments aligned with environmental and/or social characteristics



**#1** Aligned with E/S characteristics includes the investments of the financial product used to attain the environmental or social characteristics promoted by the financial product.

**#20ther** includes the remaining investments of the financial product which are neither aligned with the environmental or social characteristics, nor are qualified as sustainable investments.

The category #1 Aligned with E/S characteristics covers:

- The sub-category **#1A Sustainable** covers sustainable investments with environmental or social objectives.
- The sub-category **#1B Other E/S characteristics** covers investments aligned with the environmental or social characteristics that do not qualify as sustainable investments.

## How does the use of derivatives attain the environmental or social characteristics promoted by the financial product?

The Fund may invest in certain types of derivatives for investment purposes or efficient portfolio management purposes, but these do not attain the environmental or social characteristics of the Fund.

Good governance practices include sound management structures, employee relations, remuneration of staff and tax compliance.



Asset allocation describes the share of investments in specific assets.

Taxonomy-aligned activities are expressed as a share of:

- turnover reflecting the share of revenue from green activities of investee companies
- capital
  expenditure
  (CapEx) showing
  the green
  investments made
  by investee
  companies, e.g. for
  a transition to a
  green economy.
- operational expenditure (OpEx) reflecting green operational activities of investee companies.

To comply with the EU Taxonomy, the criteria for fossil gas include limitations on emissions and switching to renewable power or low-carbon fuels by the end of 2035. For nuclear energy, the criteria include comprehensive safety and waste management rules. **Enabling activities** directly enable other activities to make a substantial contribution to an environmental objective. **Transitional** activities are activities for which low-carbon alternatives are not yet available and among others have greenhouse gas emission levels corresponding to the best

are sustainable investments with an environmental objective that do not take into account the criteria for environmentally sustainable economic activities under the EU Taxonomy.

performance.



To what minimum extent are sustainable investments with an environmental objective aligned with the EU Taxonomy?

0%

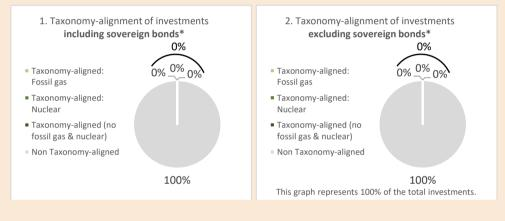
Does the financial product invest in fossil gas and/or nuclear energy related activities that comply with the EU Taxonomy<sup>94</sup>?

Yes:

In fossil gas
In nuclear energy

X
No

The two graphs below show in green the minimum percentage of investments that are aligned with the EU Taxonomy. As there is no appropriate methodology to determine the Taxonomy-alignment of sovereign bonds\*, the first graph shows the Taxonomy alignment in relation to all the investments of the financial product including sovereign bonds, while the second graph shows the Taxonomy alignment only in relation to the investments of the financial product other than sovereign bonds.



What is the minimum share of investments in transitional and enabling activities?

\* For the purpose of these graphs, 'sovereign bonds' consist of all sovereign exposures



What is the minimum share of sustainable investments with an environmental objective that are not aligned with the EU Taxonomy?

1%



What is the minimum share of socially sustainable investments?



What investments are included under "#2 Other", what is their purpose and are there any minimum environmental or social safeguards?

<sup>&</sup>lt;sup>94</sup> Fossil gas and/or nuclear related activities will only comply with the EU Taxonomy where they contribute to limiting climate change ("climate change mitigation") and do not significantly harm any EU Taxonomy objective - see explanatory note in the left hand margin. The full criteria for fossil gas and nuclear energy economic activities that comply with the EU Taxonomy are laid down in Commission Delegated Regulation (EU) 2022/1214.

'#2 Other' includes cash and derivatives for which there are no minimum environmental or social safeguards.



Is a specific index designated as a reference benchmark to determine whether this financial product is aligned with the environmental and/or social characteristics that it promotes?

No

benchmarks are indexes to measure whether the financial product attains the environmental or social

characteristics that

they promote.

Reference

How is the reference benchmark continuously aligned with each of the environmental or social characteristics promoted by the financial product?

N/A

How is the alignment of the investment strategy with the methodology of the index ensured on a continuous basis?

N/A

How does the designated index differ from a relevant broad market index?

N/A

Where can the methodology used for the calculation of the designated index be found?

N/A



Where can I find more product specific information online?

More product-specific information can be found on the website:

http://www.franklintempleton.ie/91539

# Fund Supplement for the FTGF Western Asset US High Yield Fund

This Supplement is dated 28 April 2023.

This Supplement contains information specific to the FTGF Western Asset US High Yield Fund (the "Fund"), a sub-fund of Franklin Templeton Global Funds plc. The Company is an umbrella fund with segregated liability between sub-funds. This Supplement forms part of and should be read in conjunction with the latest Base Prospectus.

Prospective investors should refer to the annex to this Supplement regarding the Fund's environmental and / or social characteristics.

**INVESTMENT OBJECTIVE AND POLICIES:** The Fund's investment objective is to provide a high level of current income.

The Fund will seek to achieve its investment objective by investing at least 70% of its Net Asset Value in the following types of high-yielding debt securities and instruments of US Issuers (either directly or indirectly via investment in other collective investment schemes that primarily invest in such securities, subject to restrictions herein) that are denominated in US Dollars that are listed or traded on Regulated Markets listed in Schedule III of the Base Prospectus: (i) corporate debt securities and instruments, including (a) freely transferable promissory notes, (b) debentures, (c) bonds (including zero coupon bonds), (d) non-convertible notes, (e) contingent convertible bonds (a maximum of 10% of the Fund's Net Asset Value may be invested in contingent convertible bonds). (f) commercial paper, (g) certificates of deposits, (h) bankers' acceptances issued by industrial, utility, finance, commercial banking or bank holding company organisations and (i) commercial loans (subject to the restrictions set out in the third paragraph below); (ii) structured notes that are transferable securities whose underlying exposure may be to fixed income securities; and (iii) mortgage-backed and asset-backed securities that are structured as debt securities; provided that at least two-thirds of the Fund's Net Asset Value is invested in nonconvertible debt securities. Higher yields are generally available from securities rated below Investment Grade, or unrated securities of equivalent quality. Debt securities rated below Investment Grade are deemed by rating agencies to be predominantly speculative with respect to the issuer's capacity to pay interest and repay principal and may involve major risk of exposure to adverse conditions. The Fund may invest in debt securities rated as low as D by S&P or the equivalent by another NRSRO, which ratings indicate that the obligations are highly speculative and may be in default or in danger of default as to principal and interest. See Schedule IV of the Base Prospectus for more information on the ratings of the various NRSROs. The Investment Manager and Sub-Investment Manager (collectively, "Western Asset") do not rely solely on the ratings of rated securities in making investment decisions but also evaluate other economic and business factors affecting the issuer. Investors should note that an investment in the Fund should not constitute a substantial proportion of an investment portfolio and may not be appropriate for all investors.

The Fund's remaining assets may be held in debt securities listed or traded on Regulated Markets that are rated above BB+ by S&P or the equivalent by another NRSRO, or unrated securities deemed by Western Asset to be of equivalent quality; preferred shares and other equity securities that are listed or traded on Regulated Markets when such investments are consistent with the Fund's investment objective of high current income; as well as cash or short term Money Market Instruments with remaining maturities of 13 months or less. Not more than 10% of the Fund's Net Asset Value will be held in equity securities (including warrants and preferred shares). Money Market Instruments include instruments normally dealt in on the money market which are liquid (i.e., capable of being converted to cash within 7 business days at a price closely approximating its current valuation).

The Fund may purchase unsecuritised participations in or assignments of floating rate mortgages or other commercial loans that are liquid and will provide for interest rate adjustments at least every 397 days and which may be secured by real estate or other assets. These participations may be interests in, or assignments of, the loan and may be acquired from banks or brokers that have made the loan or members of the lending syndicate. Such participations, combined with any other investments that are

subject to Clause 2.1 in Schedule II.A. of the Base Prospectus, will not exceed 10% of the Net Asset Value of the Fund in the aggregate.

In addition, the Fund may invest up to 20% of its Net Asset Value in high-yielding corporate debt securities of non-US Issuers located in Developed Countries and Emerging Market Countries, provided that such debt securities are denominated in US Dollars and such issuers are domiciled in or have their principal activities located in OECD member countries. A maximum of 25% of the Fund's Net Asset Value may be invested in convertible debt securities. A maximum of 10% of the Fund's Net Asset Value may be invested in units or shares of other collective investment schemes within the meaning of Regulation 68(1)(e) of the UCITS Regulations. At least 95% of the Fund's Net Asset Value will be US\$-denominated.

The Fund may invest in certain types of derivatives, as described in the "Investment Techniques and Instruments and Financial Derivative Instruments" section of the Base Prospectus, including options, futures and options on futures, swaps (including total return swaps) and options on swaps, and forward currency exchange contracts. The Fund may be leveraged up to 100% of its Net Asset Value as a result of its use of derivatives. The Fund may have long positions (including derivatives) of up to 140% of its Net Asset Value, and the Fund may have short derivative positions of up to 40% of its Net Asset Value, as calculated using the commitment approach. Subject to these limits, the Fund is expected to be net long. The Fund may take long and short derivative positions on individual debt securities, indices (which meet the eligibility requirements of the Central Bank) comprised of the assets described in these policies, currencies and interest rates. However, the Fund will not take direct short positions on individual securities.

The Fund may have exposure to Reverse Repurchase Agreements for efficient portfolio management purposes and subject to the requirements of the Central Bank. The Fund's maximum exposure to total return swaps and SFTs, based on the notional value of such instruments, is 100% of its Net Asset Value. It is expected that the Fund will have exposure to these instruments in the range of 0% to 20% of its Net Asset Value.

**ENVIRONMENTAL**, **SOCIAL AND GOVERNANCE FACTORS**: The securities comprising the investment universe of the Fund are evaluated using a proprietary system and MSCI's ESG framework in order to determine the ESG rating of the overall investment universe and individual issuer and its securities and thereafter the Investment Manager selects investments for the Fund having regard to the investment policy of the Fund and the ESG ratings of the issuers of relevant securities.

While MSCI data is the primary source of ESG ratings, where MSCI ESG ratings data is unavailable, the portfolio manager may rely on a relevant Western Asset ESG rating for the issuer.

As part of the assessment, the Fund uses third party ESG data, from but not limited to, MSCI and the World Bank, to measure, amongst other elements, carbon intensity for corporate and for sovereign issuers, respectively. UNSDG alignment is measured using Western Asset's proprietary framework based on the data obtained from third party data providers.

The Fund seeks to invest in securities of issuers that, in the aggregate, achieve a weighted average portfolio carbon intensity<sup>95</sup> which is at least 20% lower than the Bloomberg US Corporate High Yield, 2% Issuer Cap Index (the "Benchmark"). Weighted average carbon emissions intensity refers to the Greenhouse Gas ("GHG") Protocol Scope 1<sup>96</sup> and Scope 2<sup>97</sup> carbon emitted by an issuer. Furthermore, the Fund seeks to have an absolute annual carbon intensity reduction.

Additionally, the Fund will seek to align, better than the Benchmark, with regards to investments in securities of issuers whose activities contribute to at least 1 of 8 selected United Nations Sustainable Development Goals ("UNSDGs") (collectively, "UNSDGs Issuers"). This implies that the Fund will have

<sup>&</sup>lt;sup>95</sup> Weighted Average Carbon Intensity: a portfolio's exposure to carbon-intensive companies, calculated as metric tons CO2 /USD 1 million revenues for corporates and calculated as metric tons of CO2 / per PPP\$ million GDP for sovereigns.

<sup>&</sup>lt;sup>96</sup> Scope 1 emissions are direct GHG emissions that occur from sources that are controlled or owned by an organization (e.g., emissions associated with fuel combustion in boilers, furnaces, vehicles).

<sup>&</sup>lt;sup>97</sup> Scope 2 emissions are indirect GHG emissions associated with the purchase of electricity, steam, heat, or cooling.

a higher allocation to UNSDG Issuers than the Benchmark. The basis for determining alignment with UNSDGs will be based on the definition as described in points 1-3 below. The Investment Manager defines alignment through three lenses:

- 1) Thematic (green, social, sustainability and sustainability-linked) bonds, where use of proceeds directly finance projects that advance the UNSDGs;
- 2) Companies that contribute to a positive transformation in their industry through their best-inclass sustainable business practices. This typically includes, but is not limited to, companies that feature in the upper quartile vs their peer-group or other suitable best in class bucket, for their relevant sector or relevant sustainability theme. Various metrics may be used for the assessment. These metrics may include, but are not limited to, % energy reduction, % renewable energy use, % raw materials consumed, % recycled, waste management, water efficiency metrics, % women and minorities in board and management; and
- 3) Companies that operate in industries that provide products and services that advance the UNSDGs (i.e. companies which operate in industries which naturally align with the UNSDGs such as, but not limited to, biotech, pharmaceuticals, medical equipment and devices, renewable energy, carbon capture & emissions reduction, water purification and recycling, gender and income inequality) and that are not subject to the exclusions listed below.

The Fund will exclude investments in securities of the following issuers:

- Issuers that do not follow good governance practices, as determined by the Investment Manager having regard to the governance factors contained in the Prospectus section entitled "Sustainability Risk".
- Issuers deriving over 5% of revenue from tobacco production and/or distribution:
- Issuers deriving over 10% of revenue from:
  - civilian firearms (manufacturing/ supply)
  - any involvement in conventional weapons
  - thermal coal mining (production/distribution)
- Issuers deriving over 5% of revenue from the production of nuclear weapons.
- Issuers that manufacture controversial weapons <sup>98</sup> (i.e. anti-personnel landmines, biochemical weapons, blinding laser weapons, depleted uranium, incendiary weapons, and non-detectable fragments), own a controversial weapons company, or are owned by a controversial weapons company.
- Issuers assessed as "fail" under the UN Global Compact.
- State and/or sovereign issuers that score inadequately according to the Freedom House Index

The Investment Manager will engage with issuers on environmental, social and governance practices through conversations with management. The Investment Manager's engagement process seeks to align with the United Nations Global Compact principles <sup>99</sup>, which are widely accepted corporate sustainability guidelines that meet fundamental responsibilities in the areas of anti-corruption, human rights, labour and the environment. The Ten Principles of the United Nations Global Compact are derived from the Universal Declaration of Human Rights, the International Labor Organization's Declaration on Fundamental Principles and Rights at Work, the Rio Declaration on Environment and Development, and the United Nations Convention Against Corruption.

**TAXONOMY REGULATION:** The Fund promotes environmental characteristics and is classified as an Article 8 pursuant to the Sustainable Finance Disclosure Regulation ((EU) 2019/2088).

<sup>&</sup>lt;sup>98</sup> (a) Weapons according to (i) The Convention of the Prohibition of the Use, Stockpiling, Production and Transfer of Anti-Personnel Mines and on their Destruction and (ii) The Convention on the Prohibition of Cluster Munitions and (b) weapons classed as either B- or C- weapons pursuant to the United Nations Biological Weapons Convention and the United Nations Chemical Weapons Convention respectively.

<sup>&</sup>lt;sup>99</sup> The UN Global Compact is a corporate sustainability initiative and requires participating companies to produce an annual Communication on Progress ("COP") that details their work to embed the Ten Principles into their strategies and operations, as well as efforts to support the societal priorities of labour, environment, human rights and anti-corruption. The COP is a visible expression of commitment to sustainability and stakeholders can view it on a company's profile page.

The investments underlying the Fund do not take into account the EU criteria for environmentally sustainable economic activities, including enabling or transitional activities, within the meaning of the Taxonomy Regulation at this time and, therefore, there may be zero investments whose economic activities qualify as environmentally sustainable economic activities under the Taxonomy Regulation. However, in line with its ESG methodology, the Fund may hold investments that seek to contribute to climate change mitigation and climate change adaptation.

Investors should note that the "do no significant harm" principle under Taxonomy Regulation applies only to those investments underlying the Fund that take into account the EU criteria for environmentally sustainable economic activities. The investments underlying the remaining portion of the Fund do not take into account the EU criteria for environmentally sustainable economic activities under the Taxonomy Regulation.

Investors' attention is drawn to the section entitled "Further Information on the Securities in Which the Funds May Invest" in the Base Prospectus.

BENCHMARK: The Fund's benchmark index is the Bloomberg US Corporate High Yield, 2% Issuer Cap Index (the "Benchmark"). The Fund is actively managed, and the Investment Manager is not constrained by the Benchmark. The Investment Manager has discretion in selecting investments within the Fund's objective and investment policies. The Benchmark is used for performance comparison purposes and by the Investment Manager in measuring and managing investment risk. The Fund's investments will include components of the Benchmark, although the weightings of the Fund's holdings may differ materially from those of the Benchmark and will normally include instruments not included in the Benchmark. The Investment Manager may overweight such investments in the Benchmark and include other non-Benchmark instruments which it considers to offer more attractive risk/reward characteristics and may underweight or not invest at all in other Benchmark investments which the Investment Manager considers less attractive.

The Benchmark is also used by the Investment Manager to compare the weighted average of carbon emissions intensity of securities held within the Fund's portfolio and to compare alignment with UNSDGs. Fund guidelines are coded in the Investment Manager's proprietary compliance system, which enables the Investment and Compliance Teams to monitor the Fund's alignment to UNSDGs and Weighted Average Carbon Intensity. The Investment Team is able to utilise a suite of reports, which assist in providing an overview of ESG data and Fund's position in relation to various ESG metrics, including weighted average of carbon emissions intensity and alignment with UNSDGs.

FUND CATEGORY: Fixed Income Fund.

**PROFILE OF A TYPICAL INVESTOR:** The Fund could be a suitable investment for investors who are looking to invest in a fund that is seeking a high level of current income and who are willing to accept fluctuations (sometimes significant) in the Net Asset Value per Share of the Fund. The Fund is suitable for medium to long-term investors.

## PRIMARY RISKS: The Fund's primary risks are:

- Risks of Debt Securities
  - o Interest Rate Risk
  - Liquidity Risk
  - Credit Risk
  - Risk of Government Securities
  - Risk of Rated and Unrated Securities
- Concentration Risk
- Sustainability Risk
- Risks of Convertible Securities

**DERIVATIVE RISK MEASUREMENT METHODOLOGY:** Commitment approach.

**INVESTMENT MANAGER:** Western Asset Management Company Limited.

**SUB-INVESTMENT MANAGER:** Western Asset Management Company, LLC.

BASE CURRENCY OF FUND: US Dollar.

KEY INFORMATION FOR BUYING, SELLING AND EXCHANGING SHARES: 100

Dealing Deadline: 4.00 pm in New York (Eastern Time) in the United States on the relevant

Dealing Day.

Valuation Point: 4.00 pm in New York (Eastern Time) in the United States.

**Settlement:** Three Business Days after the relevant Dealing Day for Share subscriptions.

Three Business Days from receipt by the Administrator of correct redemption

documentation for Share redemptions.

Business Day: A day on which the New York Stock Exchange is open for normal business or

any such other day as the Directors may determine and notify in advance to

Shareholders.

**Share Class Types:** See Summary of Shares table below.

Fees & Expenses: See Summary of Shares table below.

<sup>&</sup>lt;sup>100</sup> See the Base Prospectus for more detailed information.

# **SUMMARY OF SHARES:**

|  | Class  | Class  | Class Class Class Class Class Class Premier S LI |             |             |            |             |             |  |         |         |  |
|--|--|--|--|-------------|-------------|------------|-------------|-------------|--|---------|---------|--|
|  | A  | B  | Class  | E           | F           | R          | T           | X           | Class                                    | Class   | Class   |  |
| Accumulating Share Classes   | Yes  | Yes  | Yes  | Yes         | Yes         | Yes        | Yes         | Yes         | Yes                                      | Yes     | Yes     |  |
| Distributing Share<br>Classes<br>(other than Plus (e)<br>and Plus) | Yes  | Yes  | Yes  | Yes         | Yes         | Yes        | Yes         | Yes         | Yes                                      | Yes     | Yes     |  |
| Frequency of Dividend Declarations                                 | Daily, m   | onthly, qu   | arterly, se                                      | mi-annual   | ly, annuall | y.         |             |             |  |         |         |  |
| Distributing Plus (e)<br>Share Classes                             | Yes  | No   | No   | Yes         | Yes         | Yes        | Yes         | Yes         | Yes                                      | Yes     | Yes     |  |
| Distributing Plus Share Classes                                    | Yes  | No   | No   | Yes         | Yes         | Yes        | Yes         | Yes         | Yes                                      | Yes     | Yes     |  |
| Frequency of Dividend Declarations                                 | Monthly  | quarterly  | , semi-anr                                       | nually, ann | ually.      |            |             |             |  |         |         |  |
| FEES & EXPENSES  |  |  |  |             |             |            |             |             |  |         |         |  |
| Initial Sales Charge   | 5.00%  | None   | None   | 2.50%       | None        | None       | None        | None        | None                                     | None    | None    |  |
| Contingent Deferred Sales Charges                                  | None   | 5.00%  | 1.00%  | None        | None        | None       | 3.00%       | None        | None                                     | None    | None    |  |
| Annual Management<br>Fee   | 0.95%  | 1.20%  | 1.45%  | 1.55%       | 0.70%       | 0.55%      | 0.95%       | 0.45%       | 0.45%                                    | 0.30%   | None    |  |
| Annual Shareholder<br>Services Fee                                 | 0.15%  | 0.15%  | 0.15%  | 0.15%       | None        | 0.15%      | 0.15%       | 0.15%       | None                                     | None    | None    |  |
| Annual Supplemental Distribution Fee                               | None   | None   | None   | None        | None        | None       | 1.00%       | None        | None                                     | None    | None    |  |
| Annual Administration and Depositary Fee                           | 0.15%  | 0.15%  | 0.15%  | 0.15%       | 0.15%       | 0.15%      | 0.15%       | 0.15%       | 0.15%                                    | 0.15%   | 0.15%   |  |
| OTHER INFORMATION  |  |  |  |             |             |            |             |             |  |         |         |  |
| Currency<br>Denomination   | Francs (<br>Canadia<br>Polish Z<br>Share consumers | US Dollars (US\$); Euro (€); Pound Sterling (GBP); Singapore Dollars (SGD); Australian Dollars (AUD); Swiss Francs (CHF); Japanese Yen (JPY); Norwegian Kroner (NOK); Swedish Kronor (SEK); Hong Kong Dollars (HKD); Canadian Dollars (CAD); offshore Chinese renminbi (CNH); New Zealand Dollars (NZD); Korean Won (KRW); Polish Zloty (PLN); South African Rand (ZAR); Hungarian Forint (HUF); Czech Koruna (CZK).  Share classes in the currencies other than the Base Currency are available in unhedged or hedged versions. Some share class letter types are not available in every currency variation – see Schedule IX of the Base Prospectus for details. |  |             |             |            |             |             |  |         |         |  |
| Minimum Subscription<br>Amounts                                    | Please r   | Please refer to Schedule IX of the Base Prospectus.  |  |             |             |            |             |             |  |         |         |  |
| Share Class Eligibility & Restrictions                             | Please r   | efer to Sc   | hedule V   | of the Bas  | e Prospec   | tus.       |             |             |  |         |         |  |
| Initial Offer Period   | 22 Febru   | uary 2023  | and shall  | end at 4.0  | 00 pm Nev   | v York (Ea | stern Time  |             | egin at 9.00<br>Igust 2023 o<br>al Bank. |         |         |  |
| Initial Offer Price  |  | refer to to  |  |             |             | spectus e  | ntitled "Ad | ministratio | n of the Co                              | mpany – | Minimum |  |

| GRANDFATHERED SHARE CLASSES   |             |             |          |  |  |  |  |  |  |
|---|-------------|-------------|----------|--|--|--|--|--|--|
|   | Class A (G) | Class L (G) | Class GF |  |  |  |  |  |  |
| Accumulating Share Classes  | Yes         | Yes         | Yes      |  |  |  |  |  |  |
| Distributing Share Classes (other than Plus (e) and Plus)                 | Yes         | Yes         | No       |  |  |  |  |  |  |
| Frequency of Dividend Declarations  | Daily.      |             |          |  |  |  |  |  |  |
| Currency Denomination   | US\$        | US\$        | US\$     |  |  |  |  |  |  |
| FEES & EXPENSES   |             |             |          |  |  |  |  |  |  |
| Initial Sales Charge  | None        | None        | None     |  |  |  |  |  |  |
| Contingent Deferred Sales<br>Charges <sup>1</sup>                         | None        | 1.00%       | None     |  |  |  |  |  |  |
| Annual Management Fee   | 1.15%       | 1.65%       | 0.95%    |  |  |  |  |  |  |
| Annual Shareholder Services<br>Fee  | None        | None        | None     |  |  |  |  |  |  |
| Annual Administration and Depositary Fee                                  | 0.15%       | 0.15%       | 0.15%    |  |  |  |  |  |  |
| OTHER INFORMATION   |             |             |          |  |  |  |  |  |  |
| Share Class Eligibility & Please refer to Schedule V of the Base Prospect |             |             |          |  |  |  |  |  |  |

Sustainable investment means an investment in an economic activity that contributes to an environmental or social objective, provided that the investment does not significantly harm any environmental or social objective and that the investee companies follow good governance practices.

a classification system laid down in Regulation (EU) 2020/852, establishing a list of environmentally sustainable economic activities. That Regulation does not lay down a list of

The **EU Taxonomy** is

nat Regulation does not lay down a list of socially sustainable economic activities. Sustainable investments with an environmental objective might be aligned with the Taxonomy or not. **Product name:** FTGF Western Asset US High Yield Bond Fund

Legal entity identifier: 5493005YY2WWVLYH2080

# Environmental and/or social characteristics

| relevant, the percentage figure represents the minimum.  Yes   | amable investment objective? [tick and fill in as um commitment to sustainable investments]  No   |
|--|---|
| It will make a minimum of sustainable investments with an environmental objective:%  in economic activities that qualify as environmentally sustainable under the EU Taxonomy  in economic activities that do not qualify as environmentally sustainable under the EU Taxonomy | It promotes Environmental/Social (E/S) characteristics and while it does not have as its objective a sustainable investment, it will have a minimum proportion of 1% of sustainable investments  with an environmental objective in economic activities that qualify as environmentally sustainable under the EU Taxonomy  with an environmental objective in economic activities that do not qualify as environmentally sustainable under the EU Taxonomy  with a social objective |
| It will make a minimum of sustainable investments with a social objective:%  | It promotes E/S characteristics, but will not make any sustainable investments  |



# What environmental and/or social characteristics are promoted by this financial product?

The Fund promotes the following environmental and/or social characteristics:

- alignment with one or more UN Sustainable Development Goals ("SDGs") compared to the Fund's benchmark through investment in green, social, sustainable and sustainability-linked bonds and through best-in-class investment;
- alignment with the following PAI indicators:
  - GHG Intensity (PAI #3 and PAI #15);
  - Social and Employee Matters (PAI #10);
  - Controversial Weapons (PAI #14); and
  - o Investee Countries subject to Social Violations (PAI #16).

No reference benchmark has been designated for the purpose of attaining the environmental or social characteristics promoted by the Fund.

What sustainability indicators are used to measure the attainment of each of the environmental or social characteristics promoted by this financial product?

Sustainability indicators measure how the environmental or social characteristics promoted by the financial product are attained.

Principal adverse impacts are the most significant negative impacts of investment decisions on sustainability factors relating to environmental, social and employee matters, respect for human rights, anticorruption and antibribery matters.

The sustainability indicators used to measure the attainment of each of the environmental or social characteristics promoted by the Fund are:

- the following PAI indicators:
  - PAI #3 and PAI #15, as applicable, to measure the GHG intensity of corporate and sovereign issuers against the Fund's benchmark;
  - PAI #10 to measure alignment of issuers with UN Global Compact ("UNGC") principles and OECD Guidelines for Multinational Enterprises;
  - PAI #14 to assess exposure to issuers involved in the manufacture or sale of controversial weapons;
  - o PAI #16 to exclude investee countries subject to social violations; and
- the allocation to green, social, sustainable and sustainability-linked bonds.

# What are the objectives of the sustainable investments that the financial product partially intends to make and how does the sustainable investment contribute to such objectives?

The Fund's sustainable investments are in green, social, sustainable and sustainability-linked bonds which are achieved through a minimum allocation to issuers aligned with the SDGs compared to the Fund's benchmark and issuers that meet best-in-class thresholds. The proceeds of such bonds shall be used for projects, or have sustainability-linked KPIs, including, but not limited to:

- Green Projects: renewable energy, energy efficiency, pollution prevention and control, environmentally sustainable management of living natural resources and land use, biodiversity, clean transportation, sustainable water and wastewater management, climate change adaptation, circular economy and green buildings; and
- Social Projects: affordable housing, affordable infrastructure (clean drinking water, sanitation), employment programmes and socio-economic advancement such as, but not restricted to, education, diversity, equality and inclusion to name a few.

# How do the sustainable investments that the financial product partially intends to make, not cause significant harm to any environmental or social sustainable investment objective?

The Investment Manager uses proprietary research and PAIs to ensure that sustainable investment do not cause significant harm to any environmental or social sustainable investment objective.

The Investment Manager's PAI tool uses data from multiple sources (external 3rd party vendors such as, but not limited to, MSCI ESG, ISS, World Bank, BloombergNEF, S&P Trucost, Transition Pathway Initiative, NGOs, and academic institutions) which, together with its proprietary research, helps to identify issuers that demonstrate weak sustainability attributes / adverse impacts as measured by the reference to PAI indicators. This enables the Investment Manager to invest in issuers which align with the PAI indicators while avoiding issuers which do not align. As part of the Fund's investment in green, social, sustainable and sustainability-linked bonds, the Investment Manager applies this approach to determine whether a bond meets sustainability criteria.

Additionally, sovereign issuers are subjected to tests based on their political liberties and/or corruption.

When deploying funds to sustainable investments, especially the minimum 1% of portfolio of the Fund committed towards environmental objectives, the Investment Manager applies additional qualitative assessment (based on internal research or on external third-party opinion) of the issuers and of the projects "do no significant harm" eligibility.

Further, a number of exclusions are applied to the Fund to preclude issuers that cause significant harm, as detailed further in this annex.

How have the indicators for adverse impacts on sustainability factors been taken into account?

The Investment Manager has developed a proprietary PAI tool which can take into account all mandatory PAIs and which helps measure the Fund's portfolio alignment with respect to PAI

indicators that are deemed to be material to the Fund. The PAI tool identifies issuers that lag their peers with respect to their PAIs and allows the Investment Manager to assess the Fund's exposure to PAIs compared to its benchmark.

PAIs serve as a useful barometer to gauge which issuers to seek to invest in: PAI #3 for corporates and PAI #15 for sovereign GHG intensity, respectively; exclusions based on PAI #10 on issuers that fail as per UNGC and OECD Principles; PAI #14 on issuers that fail on controversial weapons across the whole Fund compared to those in the investable universe; and PAI #16 on investee countries that fail at being designated as free. Therefore, the PAI tool is a useful input to evaluate appropriate portfolio actions, such as but not limited to, engagement, divestment, inclusions, and exclusions.

While the Fund has not committed to having a PAI average better than its benchmark, the difference between those two metrics helps to inform how successful the Fund is in managing adverse impacts.

How are the sustainable investments aligned with the OECD Guidelines for Multinational Enterprises and the UN Guiding Principles on Business and Human Rights? Details:

The Fund adheres to explicit guidelines on issuers that fail as per UNGC Principles and OECD Guidelines by excluding issuers that fail these guidelines. Fails are based on internal research which identifies gaps. In addition, the Investment Manager's engagement is built on the principles of UNGC and OECD Guidelines. Issuers that are deemed to fail as per UNGC are added to an ESG Red List which is then used to exclude issuers from investment by the Fund. The Investment Manager seeks to engage with issuers where it has concerns, which may or may not yet have explicitly failed as per the underlying guidelines. These issuers may be put onto an ESG Red List or ESG Watch List which is evaluated regularly to assess progress made by issuers in meeting criteria that helps move them away from failing as per UNGC principles.

Issuers that are in the ESG Red List or ESG Watch List are considered internally by the Investment Manager's ESG Cross Mandate Task Force in order to determine progress made by the issuer to mitigate the risk and to ensure that issuer inclusion / exclusion is based not on backward looking data alone, but rather that trends and progress (or lack thereof) is identified as soon as possible.

The EU Taxonomy sets out a "do not significant harm" principle by which Taxonomy-aligned investments should not significantly harm EU Taxonomy objectives and is accompanied by specific EU criteria.

The "do no significant harm" principle applies only to those investments underlying the financial product that take into account the EU criteria for environmentally sustainable economic activities. The investments underlying the remaining portion of this financial product do not take into account the EU criteria for environmentally sustainable economic activities.

Any other sustainable investments must also not significantly harm any environmental or social objectives.



# Does this financial product consider principal adverse impacts on sustainability factors?

Yes, the manner in which PAIs are considered and taken into account is set out in further detail above.

## What investment strategy does this financial product follow?

The broad investment philosophy of the Investment Manager is long-term fundamental value investing with diversified strategies to manage overall portfolio risk, employing multiple independent strategies so that no single allocation or strategy dominates risk or returns. Investment Manager's investment decision-making process and organisation are specifically designed to align with and to support this philosophy. Sector and security selection opportunities are informed by disciplined bottom-up credit analysis and research from regional and sector teams around the world. The focus is to build transparent and liquid portfolios, which



tolerance.

invest primarily in larger, well traded, transferable fixed-income securities, with derivatives used where appropriate for hedging and efficient portfolio management purposes.

#### ESG Research

ESG considerations are fully integrated into the Investment Manager's research, investment process and risk management. The Investment Manager's research analysts are responsible for providing fundamental analysis at the industry and issuer levels and opining on industry and issuer risk/reward characteristics. The Investment Manager's research analysts have designed proprietary frameworks that identify material E, S and G risks across sovereigns, various credit sectors and securitised fixed-income asset classes. The Investment Manager's proprietary research on issuers' ESG risks is used in the context of ensuring that, in addition to overall issuer assessment, securities held in the Fund that are classified as "sustainable investments" according to SFDR regulations do no significant harm to any other environmental or social sustainable objectives. In addition, the Investment Manager utilises ESG data and issuer industry-exposure screens as part of its proprietary research to identify issuers that fail certain industry guidelines. These include the OECD Guidelines for Multinational Enterprises and the UN Guiding Principles on Business and Human Rights, which are described in further detail in this annex. Furthermore, the assessment of ESG risks as part of the Investment Manager's fundamental research enables the Investment Manager to assess the key issues likely to affect the creditworthiness of issuers and to engage with issuers on ESG risks, as further described below.

The Investment Manager's research analysts document the E, S and G factors deemed relevant and financially material for each issuer. Analysts opine on the ESG factors' potential impact on the sustainability of the issuer's business model and on the risk premium associated with the issuer's securities that is appropriate for its ESG profile. The Investment Manager seeks to identify issuers with improving ESG profiles and avoid issuers with deteriorating ESG profiles and to assess the extent to which these profiles are appropriately reflected in security valuations. The Investment Manager believes that its research analysts are best equipped to analyse ESG factors in conjunction with traditional credit metrics given their deep expertise of the sectors and industries they cover.

#### **Portfolio Construction**

The primary responsibility of Investment Manager's portfolio managers is to synthesise the fundamental and relative value opinions of the research analysts with the input of the traders on liquidity and market technicals in order to construct a portfolio that reflects the Investment Manager's investment views within the context of each portfolio's guidelines and risk tolerance. Building on the rigorous ESG research conducted by the research analysts as outlined above, the Investment Manager constructs investment portfolios to capitalise on investment opportunities identified by the research analysts while adhering to investors' risk tolerance including the mitigation of ESG risks. The portfolio undergoes rigorous top-down analysis that draws on various metrics, including ESG considerations such that ESG factors are evaluated when setting the Invesment Manager's sector and issuer positioning across the portfolio. The Invesment Manager considers that issuers with superior ESG practices have a lower cost of debt, favourable future bond spreads and tend to experience lower drawdowns during periods of market stress, while the converse is considered true for issuers deemed to be lower in ESG quality. Further, the Investment Manager considers that poor quality ESG issuers are more likely to be adversely affected by developments such as legal sanctions, the introduction of new regulations, or shifts in consumer sentiment.

The Invesment Manager has developed a proprietary SDG framework that seeks to identify issuers that contribute to the advancement of the SDGs either through their issuance of bonds with sustainability-aligned use of proceeds or through their best-in-class sustainability practices. The Investment Manager uses various metrics to identify issuers that align with SDGs. Some of these metrics include, but are not limited to, the percentage of renewable energy production, water efficiency and recycling targets, the percentage of women on the board and the percentage of minorities in management roles. These metrics are compared with peers to understand if the issuer aligns with the relevant SDG. SDG themes covered include: Renewable Energy (SDG 7), Water Management (SDG 6), Resource Conservation (SDG 12, 13), Diversity and Inclusion (SDG 5, 8, 10) and Health and Well Being (SDG 3). When identifying "best in class" issuers, the Investment Manager seeks to exclude issuers that suffer from very severe controversies so that issuers that qualify as "best in class" as per one metric but fail on another are not inadvertently selected.

#### Risk Management

The Investment Manager incorporates an assessment of material ESG risks such as climate change – physical risks and transition risks from a move to a low carbon economy; human rights and supply chain management, product safety and security, diversity and development of talent, transparency, board structure and

governance, to better assess the risks that are likely to affect creditworthiness and valuation. Therefore, every proprietary framework used for valuation identifies and assesses material E, S and G risks.

Post-investment, the research analysts monitor, evaluate and engage with companies relating to material ESG issues. Additionally, Invesment Manager has developed a proprietary methodology to conduct stress tests on the impact of climate change on investment portfolios to further support the investment process.

#### **Engagement**

Engagement with issuers' management allows the research analysts to obtain additional perspectives on ESG concerns that are inadequately addressed by existing policies and disclosures. The information gleaned through engagement provides important inputs into the Investment Manager's research. Although bondholders possess very different legal rights than shareholders, the Invesment Manager believes it can impact ESG practices given its role in determining issuers' cost of debt capital. As long-term, value-oriented investors, issuers that lag their peers in ESG practicies, in particular due to historical ESG deficiencies, may still be held in portfolios as long as the Investment Manager believes that the issuers' ESG profiles will improve. However, the Invesment Manager may avoid or hold less exposure to such issuers or require their securities to offer more compensation in the form of higher yields or wider yield spreads to government bonds. By reinforcing the linkage between ESG practices and the cost of capital in its meetings with issuer management, the Invesment Manager pushes issuers to improve their behaviour around material issues. The Invesment Manager's engagement process is aligned with the principles of the United Nations Global Compact. The Investment Manager principally seeks to engage with issuers on themes including:

- Climate Risk and Environmental Management
- Diversity and Development of Talent
- Human Rights and Supply Chain Management
- Transparency in Reporting
- Governance and Corporate Management
  - What are the binding elements of the investment strategy used to select the investments to attain each of the environmental or social characteristics promoted by this financial product?

The binding elements of the investment strategy are:

- 1. the Fund's portfolio will have a weighted average carbon intensity 20% lower than that of the benchmark (using Scope 1 and Scope 2 emissions), aligning with PAI indicators #3 and #15;
- 2. the Fund will seek an annual reduction in weighted average carbon intensity;
- the Fund's aggregate exposure to issuers aligned with one or more SDGs will exceed that of the benchmark;
- 4. the Fund will not invest in:
  - a. issuers that do not follow good governance practices, as determined by the Investment Manager having regard to the governance factors contained in the Prospectus section entitled "Sustainability Risk";
  - b. issuers deriving over 5% of revenue from tobacco production and/or distribution and the production of nuclear weapons;
  - c. issuers deriving over 10% of revenue from civilian firearms (manufacture or supply), conventional weapons or thermal coal mining (production or distribution);
  - d. issuers that manufacture controversial weapons (anti-personnel landmines, biochemical weapons, blinding laser weapons, depleted uranium, incendiary weapons, and non-detectable fragments), own a controversial weapons company, or are owned by a controversial weapons company, aligning with PAI indicator #14;
  - e. issuers that 'Fail' UNGC and OECD principles based on internal research which seeks to identify gaps in issuers meeting their goals, aligning with PAI indicator #10; and

- f. state and/or sovereign issuers that fail to be designated as "free" by the Freedom House Index, aligning with PAI indicator #16.
- What is the committed minimum rate to reduce the scope of the investments considered prior to the application of that investment strategy?

There is no committed minimum rate to reduce the scope of the investments considered prior to the application of the investment strategy.

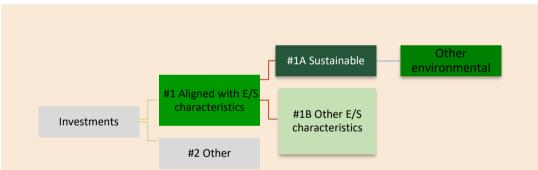
What is the policy to assess good governance practices of the investee companies? The Investment Manager's research analysts assess board and senior management's experience, qualification, and diversity to determine leadership quality. Analysts evaluate board independence to gauge the effectiveness of board oversight, issuer ownership structure, capital management, and bond covenants to protect against potentially conflicting interests of shareholders and deal sponsors to form a holistic assessment on the effectiveness of board oversight.

In addition, the Investment Manager's PAI tool helps to demonstrate strong sustainability attributes as measured by PAIs which has been detailed previously. Issuers that are deemed to have failed PAI indicator #10 and PAI indicator #14, as described above, will not be included in the portfolio.

# What is the asset allocation planned for this financial product?

The Investment Manager employs a binding proprietary ESG methodology which is applied to at least 80% of the Fund's portfolio. The remaining portion (<20%) of the portfolio is not aligned with the promoted characteristics and consists of liquid assets (ancillary liquid assets, bank deposits, money market instruments and money market funds).

Out of the Fund's portfolio segment which is aligned with the promoted environmental and/or social characteristics, the Fund undertakes a further commitment to invest a minimum of 1% of its portfolio to sustainable investments, with the portion of investments aligned with environmental and/or social characteristics



**#1** Aligned with E/S characteristics includes the investments of the financial product used to attain the environmental or social characteristics promoted by the financial product.

**#20ther** includes the remaining investments of the financial product which are neither aligned with the environmental or social characteristics, nor are qualified as sustainable investments.

The category **#1 Aligned with E/S characteristics** covers:

- The sub-category **#1A Sustainable** covers sustainable investments with environmental or social objectives.
- The sub-category **#1B Other E/S characteristics** covers investments aligned with the environmental or social characteristics that do not qualify as sustainable investments.

# How does the use of derivatives attain the environmental or social characteristics promoted by the financial product?

The Fund may invest in certain types of derivatives for investment purposes or efficient portfolio management purposes, but these do not attain the environmental or social characteristics of the Fund.

Good governance practices include sound management structures, employee relations, remuneration of staff and tax compliance.



Asset allocation describes the share of investments in specific assets.

Taxonomy-aligned activities are expressed as a share of:

- turnover
   reflecting the
   share of revenue
   from green
   activities of
   investee
   companies
- expenditure
  (CapEx) showing
  the green
  investments made
  by investee
  companies, e.g. for
  a transition to a
  green economy.
- operational expenditure (OpEx) reflecting green operational activities of investee companies.



To what minimum extent are sustainable investments with an environmental objective aligned with the EU Taxonomy?

0%

Does the financial product invest in fossil gas and/or nuclear energy related activities that comply with the EU Taxonomy<sup>101</sup>?

Yes:

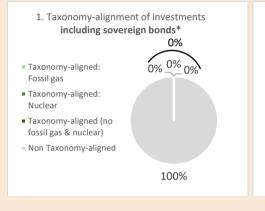
In fossil gas

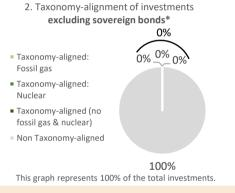
In nuclear energy

X

No

The two graphs below show in green the minimum percentage of investments that are aligned with the EU Taxonomy. As there is no appropriate methodology to determine the Taxonomy-alignment of sovereign bonds\*, the first graph shows the Taxonomy alignment in relation to all the investments of the financial product including sovereign bonds, while the second graph shows the Taxonomy alignment only in relation to the investments of the financial product other than sovereign bonds.





\* For the purpose of these graphs, 'sovereign bonds' consist of all sovereign exposures

What is the minimum share of investments in transitional and enabling activities?



What is the minimum share of sustainable investments with an environmental objective that are not aligned with the EU Taxonomy?



What is the minimum share of socially sustainable investments?



What investments are included under "#2 Other", what is their purpose and are there any minimum environmental or social safeguards?

To comply with the EU Taxonomy, the criteria for fossil gas include limitations on emissions and switching to renewable power or low-carbon fuels by the end of 2035. For nuclear energy, the criteria include comprehensive safety and waste management rules. **Enabling activities** directly enable other activities to make a substantial

other activities to make a substantial contribution to an environmental objective.

Transitional

activities are
activities for which
low-carbon
alternatives are not
yet available and
among others have
greenhouse gas
emission levels
corresponding to
the best
performance.

are
sustainable
investments with an
environmental
objective that do not
take into account
the criteria for
environmentally
sustainable
economic activities
under the EU
Taxonomy.

<sup>&</sup>lt;sup>101</sup> Fossil gas and/or nuclear related activities will only comply with the EU Taxonomy where they contribute to limiting climate change ("climate change mitigation") and do not significantly harm any EU Taxonomy objective - see explanatory note in the left hand margin. The full criteria for fossil gas and nuclear energy economic activities that comply with the EU Taxonomy are laid down in Commission Delegated Regulation (EU) 2022/1214.

'#2 Other' includes cash and derivatives for which there are no minimum environmental or social safeguards.



Reference benchmarks are

indexes to measure whether

the financial

social

product attains the environmental or

characteristics that they promote.

Is a specific index designated as a reference benchmark to determine whether this financial product is aligned with the environmental and/or social characteristics that it promotes?

No

How is the reference benchmark continuously aligned with each of the environmental or social characteristics promoted by the financial product?

N/A

How is the alignment of the investment strategy with the methodology of the index ensured on a continuous basis?

N/A

How does the designated index differ from a relevant broad market index?

N/A

Where can the methodology used for the calculation of the designated index be found?

N/A



Where can I find more product specific information online?

More product-specific information can be found on the website:

http://www.franklintempleton.ie/90329

# Fund Supplement for the FTGF Western Asset US Mortgage-Backed Securities Fund

This Supplement is dated 21 February 2023.

This Supplement contains information specific to the FTGF Western Asset US Mortgage-Backed Securities Fund (the "Fund"), a sub-fund of Franklin Templeton Global Funds plc. The Company is an umbrella fund with segregated liability between sub-funds. This Supplement forms part of and should be read in conjunction with the latest Base Prospectus.

**INVESTMENT OBJECTIVE AND POLICIES**: Investors should note that an investment in the Fund should not constitute a substantial proportion of an investment portfolio and may not be appropriate for all investors.

The Fund's investment objective is to maximise total return, consisting of income and capital appreciation.

The Fund invests at least 80% of its Net Asset Value in mortgage-backed securities (including collateralised mortgage obligations) that are (i) denominated in US Dollars, (ii) issued or guaranteed by the US government, its agencies, instrumentalities and political sub-divisions, and by US-government sponsored entities, and (iii) listed or traded on Regulated Markets located in the United States and set out in Schedule II of the Base Prospectus. The mortgage-backed securities in which the Fund invests may contain embedded derivatives, which will result in additional leverage for the Fund, subject to the overall leverage limits set out below. The underlying assets of the mortgage-backed securities in which the Fund invests will be eligible.

The Fund may invest or hold up to 20% of its Net Asset Value in obligations of the US Treasury, obligations issued or guaranteed by US government agencies, and US Dollar denominated cash equivalents, including money market funds and Reverse Repurchase Agreements (for efficient portfolio management purposes only).

The Fund will only purchase debt securities rated at least B- by S&P or its equivalent by another NRSRO or, if unrated, deemed to be of comparable quality by the Investment Manager and Sub-Investment Manager (collectively, "Western Asset"). Debt securities that qualify as asset-backed securities, credit-linked notes and similar assets (i.e., investments whose yield or repayment is linked to credit risks or that are used to transfer the credit risk of a third party) may only be purchased by the Fund if rated Investment Grade or if unrated deemed by Western Asset to be of comparable quality. The asset-backed securities and credit-linked notes in which the Fund may invest may contain embedded derivatives and/or leverage. The Fund may be leveraged as a result, subject to the overall leverage limits set forth below.

If more than one NRSRO rates a security and the ratings are not equivalent, the second highest rating will be considered the security's rating. If a security is downgraded after its purchase by the Fund to below the minimum required rating, subject to the current BaFin VAG requirements, if less than 3% of the fund's Net Asset Value is invested in assets lower than B- / B3, the downgraded assets can be held if the Investment Manager determines that the interests of the Fund are not adversely affected. See Schedule III for more information on the ratings of the various NRSROs.

A maximum of 10% of the Fund's Net Asset Value may be invested in units or shares of other collective investment schemes within the meaning of Regulation 68(1)(e) of the UCITS Regulations, and such investments will be for the purposes of gaining exposure to the types of instruments described herein or otherwise to pursue the investment objective and policies of the Fund.

The Fund may invest (whether for investment purposes or the purposes of efficient portfolio management) in certain types of derivatives, including forward currency exchange contracts; bond and interest rate futures and interest rate options; options on bonds and options on interest rate and bond futures; swaps (including interest rate, credit default, inflation, currency and total return swaps); and options on credit default swaps, inflation swaps and forwards, as described in the "Investment

Techniques and Instruments and Financial Derivative Instruments" section in the Base Prospectus. To the extent that the Fund uses derivatives, and subject to the limit set out herein, it will do so to gain or hedge exposure to the investments contemplated in these investment policies, or to adjust the average weighted duration of the Fund's portfolio.

The Fund will not be leveraged in excess of 100% of its Net Asset Value. The Fund may have long positions (including derivatives) of up to 200% of its Net Asset Value, and the Fund may have short derivative positions of up to 100% of its Net Asset Value, as calculated using the commitment approach. Subject to these limits, the Fund is expected to be net long. The Fund may take long and short derivative positions on individual debt securities, indices (which meet the eligibility requirements of the Central Bank) comprised of the assets described in these policies, currencies and interest rates. However, the Fund will not take direct short positions on individual securities. The Fund's maximum exposure to SFTs and total return swaps, based on the notional value of such instruments, is 100% of the Fund's Net Asset Value; it is expected that such exposure will range from 0-50% of the Fund's Net Asset Value.

Western Asset may take full advantage of the entire range of maturities and durations when purchasing debt securities for the Fund, and may adjust the average duration of the Fund's portfolio investments from time to time, depending on Western Asset's assessment of the relative yields of securities of different maturities and durations and their expectations of future changes in interest rates. Western Asset expects the average duration of the Fund's investment to range between 0 and 10 years, depending on Western Asset's forecast for interest rates and yields.

Western Asset believes that inefficiencies exist in the mortgage-backed security market and create opportunities, which may include undervalued securities, out-of-favour securities and securities whose convexity may be mispriced, that Western Asset seeks to exploit. Convexity is a measure of the sensitivity of the duration of a security to changes in interest rates. In determining whether the Fund should invest in a particular mortgage-backed security, Western Asset will consider factors such as: price, coupon and yield to maturity; Western Asset's assessment of the characteristics of the borrower, the characteristics of the property securing the loans backing the security, the structure of the security and the policies and methodologies of the issuer.

Investors' attention is drawn to the section entitled "Further Information on the Securities in Which the Funds May Invest".

**BENCHMARK:** The Fund's benchmark index is the Bloomberg US Mortgage-backed Securities Index (the "Benchmark"). The Fund is actively managed, and the Investment Manager is not constrained by the Benchmark. The Investment Manager has discretion in selecting investments within the Fund's objective and investment policies. The Benchmark is used for performance comparison purposes and by the Investment Manager in measuring and managing investment risk. The Fund's investments will include components of the Benchmark, although the weightings of the Fund's holdings may differ materially from those of the Benchmark and will normally include instruments not included in the Benchmark. The Investment Manager may overweight such investments in the Benchmark and include other non-Benchmark instruments which it considers to offer more attractive risk/reward characteristics and may underweight or not invest at all in other Benchmark investments which the Investment Manager considers less attractive.

**FUND CATEGORY:** Fixed Income Fund.

**PROFILE OF A TYPICAL INVESTOR:** The Fund could be a suitable investment for investors who are looking to invest in a fund that is seeking total return over the long term through income and capital appreciation and who are willing to accept fluctuations (sometimes significant) in the Net Asset Value per Share of the Fund during the short term.

## **PRIMARY RISKS:** The Fund's primary risks are:

- Risks of Debt Securities
  - o Interest Rate Risk
  - o Liquidity Risk
  - Credit Risk
  - Risk of Government Securities
- Custody and Settlement Risks
- Derivatives Risks
- Risks of Mortgage-Backed Securities
- Risks of Asset-Backed Securities
- Concentration Risk

**DERIVATIVE RISK MEASUREMENT METHODOLOGY:** Commitment approach.

**INVESTMENT MANAGER:** Western Asset Management Company Limited.

**SUB-INVESTMENT MANAGER:** Western Asset Management Company, LLC.

BASE CURRENCY OF FUND: US Dollar.

KEY INFORMATION FOR BUYING, SELLING AND EXCHANGING SHARES: 102

Dealing Deadline: 4.00 pm in New York (Eastern Time) in the United States on the relevant

Dealing Day.

Valuation Point: 4.00 pm in New York (Eastern Time) in the United States.

**Settlement:** Three Business Days after the relevant Dealing Day for Share subscriptions.

Three Business Days from receipt by the Administrator of correct redemption

documentation for Share redemptions.

Business Day: A day on which the New York Stock Exchange is open for normal business or

any such other day as the Directors may determine and notify in advance to

Shareholders.

**Share Class Types:** See Summary of Shares table on the following page.

**Fees & Expenses:** See Summary of Shares table on the following page.

 $<sup>^{\</sup>rm 102}$  See the Base Prospectus for more detailed information.

# **SUMMARY OF SHARES:**

|  | Class<br>A                                       | Class<br>B   | Class<br>C    | Class<br>E                  | Class<br>F | Class<br>R   | Class<br>X | Premier<br>Class | LM<br>Class |
|--|--|--|---------------|-----------------------------|------------|--------------|------------|------------------|-------------|
| Accumulating Share Classes   | Yes  | Yes  | Yes           | Yes                         | Yes        | Yes          | Yes        | Yes              | Yes         |
| Distributing Share<br>Classes<br>(other than Plus (e) and<br>Plus) | Yes  | Yes  | Yes           | Yes                         | Yes        | Yes          | Yes        | Yes              | Yes         |
| Frequency of Dividend Declarations                                 |  |  |               | annually, a<br>nd annually. |            | cept for Cla | ss B and ( | Distributing     | Shares      |
| Distributing Plus (e)<br>Share Classes                             | Yes  | No   | No            | Yes                         | Yes        | Yes          | Yes        | Yes              | Yes         |
| Distributing Plus Share<br>Classes                                 | Yes  | No   | No            | Yes                         | Yes        | Yes          | Yes        | Yes              | Yes         |
| Frequency of Dividend Declarations                                 | Monthly,   | quarterly, s   | emi-annual    | ly and annu                 | ally.      | •            |            |                  |             |
| FEES & EXPENSES  |  |  |               |                             |            |              |            |                  |             |
| Initial Sales Charge   | 5.00%  | None   | None          | 2.50%                       | None       | None         | None       | None             | None        |
| Contingent Deferred Sales Charges                                  | None   | 5.00%  | 1.00%         | None                        | None       | None         | None       | None             | None        |
| Annual Management Fee  | 1.00%  | 1.25%  | 1.50%         | 1.60%                       | 0.55%      | 0.60%        | 0.50%      | 0.30%            | None        |
| Annual Shareholder<br>Services Fee                                 | 0.15%  | 0.15%  | 0.15%         | 0.15%                       | None       | 0.15%        | 0.15%      | None             | None        |
| Annual Administration and Depositary Fee                           | 0.15%  | 0.15%  | 0.15%         | 0.15%                       | 0.15%      | 0.15%        | 0.15%      | 0.15%            | 0.15%       |
| OTHER INFORMATION  |  |  |               |                             |            |              |            |                  |             |
| Currency Denominations   | (AUD); Sv<br>Hong Kon<br>Dollars (N<br>(HUF); Cz | US Dollars (US\$); Euro (€); Pound Sterling (GBP); Singapore Dollars (SGD); Australian Dollars (AUD); Swiss Francs (CHF); Japanese Yen (JPY); Norwegian Kroner (NOK); Swedish Kronor (SEK); Hong Kong Dollars (HKD); Canadian Dollars (CAD); offshore Chinese renminbi (CNH); New Zealand Dollars (NZD); Korean Won (KRW); Polish Zloty (PLN); South African Rand (ZAR); Hungarian Forint (HUF); Czech Koruna (CZK).  Share classes in the currencies other than the Base Currency are available in unhedged or hedged versions. |               |                             |            |              |            |                  |             |
| Minimum Subscription<br>Amounts                                    | Please re  | Please refer to Schedule IX of the Base Prospectus.  |               |                             |            |              |            |                  |             |
| Share Class Eligibility & Restrictions                             | Please re  | fer to Sche  | dule V of the | e Base Pros                 | spectus.   |              |            |                  |             |
| Initial Offer Period   | on 22 Feb  | The initial offer period for each new and/or unlaunched Share Class shall begin at 9.00 am (Irish time in 22 February 2023 and shall end at 4.00 pm New York (Eastern Time) on 21 August 2023 or such ther date as the Directors may determine, in accordance with the requirements of the Central Bank  |               |                             |            |              |            |                  |             |

# Fund Supplement for the Legg Mason Western Asset US Short-Term Government Fund

This Supplement is dated 21 February 2023.

This Supplement contains information specific to the Legg Mason Western Asset US Short-Term Government Fund (the "Fund"), a sub-fund of Franklin Templeton Global Funds plc. The Company is an umbrella fund with segregated liability between sub-funds. This Supplement forms part of and should be read in conjunction with the latest Base Prospectus.

This Fund is closed to new subscriptions (including conversions into the Fund) and is in the process of being terminated.

**INVESTMENT OBJECTIVE AND POLICIES:** The Fund's investment objective is to generate current income while preserving the value of Shareholders' investment.

The Fund will invest at least 70% of its Net Asset Value in debt securities issued or guaranteed by the US government, its agencies, instrumentalities or political sub-divisions that are listed or traded on Regulated Markets in the United States listed in Schedule III of the Base Prospectus. For the purposes of calculating its holding in US government securities, the Fund will combine its holding in US government securities received by the Fund as collateral for Reverse Repurchase Agreements with its direct investments in US government securities. In the event that the securities, which are the subject of a Reverse Repurchase Agreement, are also US government securities, the Fund will only count those securities towards the 70% minimum and will not count any US government securities received as collateral in respect of that Reverse Repurchase Agreement towards the 70% minimum.

The US government securities in which the Fund invests may comprise both direct obligations of the US Treasury and obligations issued or guaranteed by US government agencies, including mortgage-backed or asset-backed securities, that are backed by the full faith and credit of the US government as to the timely payment of principal and interest. Up to 80% of the Fund's Net Asset Value may be invested in direct pass-through certificates guaranteed by GNMA, FNMA or FHLMC. Up to 10% of the Fund's Net Asset Value may be invested in collateralised mortgage obligations. The Fund may also invest in aggregate up to 30% of its Net Asset Value in Money Market Instruments and up to 25% of its Net Asset Value in convertible securities. A maximum of 15% of the Fund's Net Asset Value may be invested in asset-backed securities that are not, or do not represent, US government securities. A maximum of 5% of the Fund's Net Asset Value may be invested in warrants. A maximum of 10% of the Fund's Net Asset Value may be invested in units or shares of other collective investment schemes within the meaning of Regulation 68(1)(e) of the UCITS Regulations.

The Fund may invest in certain types of derivatives, as described in the "Investment Techniques and Instruments and Financial Derivative Instruments" section in the Base Prospectus, including options, futures and options on futures, swaps (including total return swaps) and forward currency exchange contracts. The Fund may be leveraged to up to 100% of its Net Asset Value (as calculated using the commitment approach) as a result of its use of derivative instruments. The Fund may have long positions (including derivatives) of up to 200% of its Net Asset Value, and the Fund may have short derivative positions of up to 100% of its Net Asset Value, as calculated using the commitment approach. Subject to these limits, the Fund is expected to be net long. The Fund may take long and short derivative positions on individual debt securities, indices (which meet the eligibility requirements of the Central Bank) comprised of the assets described in these policies, currencies and interest rates. However, the Fund will not take direct short positions on individual securities.

The Fund's maximum exposure to total return swaps and SFTs, based on the notional value of such instruments, is 100% of its Net Asset Value. It is expected that the Fund will have exposure to these instruments in the range of 0% to 20% of its Net Asset Value.

The Fund is designed with a view to providing a higher level of current income than is generally available from money market funds. The Fund invests in securities with prices that tend to vary more than the prices of money market securities but less than the prices of intermediate and long-term bonds. It is expected that the Fund will maintain an average portfolio duration of between six months and three years. The Fund may invest in individual securities of any duration.

Investors' attention is drawn to the section entitled "Further Information on the Securities in Which the Funds May Invest" in the Base Prospectus.

FUND CATEGORY: Fixed Income Fund.

**PROFILE OF A TYPICAL INVESTOR:** The Fund could be a suitable investment for investors who are looking to invest in a fund that is seeking current income consistent with preserving their capital investment in the Fund. A typical investor in the Fund has a one- to three-year investment horizon.

## PRIMARY RISKS: The Fund's primary risks are:

- Risks of Debt Securities
  - o Interest Rate Risk
  - o Liquidity Risk
  - Credit Risk
  - Risk of Government Securities
- Derivatives Risks
- Concentration Risk
- Risks of Inflation-Protected Securities

**DERIVATIVE RISK MEASUREMENT METHODOLOGY:** Commitment approach.

**INVESTMENT MANAGER:** Western Asset Management Company Limited.

SUB-INVESTMENT MANAGER: Western Asset Management Company, LLC

BASE CURRENCY OF FUND: US Dollar.

#### **KEY INFORMATION FOR BUYING, SELLING AND EXCHANGING SHARES: 103**

Dealing Deadline: 4.00 pm in New York (Eastern Time) in the United States on the relevant

Dealing Day.

**Valuation Point:** 4.00 pm in New York (Eastern Time) in the United States.

**Settlement:** Three Business Days after the relevant Dealing Day for Share subscriptions.

Three Business Days from receipt by the Administrator of correct redemption

documentation for Share redemptions.

Business Day: A day on which the New York Stock Exchange is open for normal business or

any such other day as the Directors may determine and notify in advance to

Shareholders.

**Share Class Types:** See Summary of Shares table on the following page.

**Fees & Expenses:** See Summary of Shares table on the following page.

 $<sup>^{\</sup>rm 103}$  See the Base Prospectus for more detailed information.

# **SUMMARY OF SHARES:**

| SHARE CLASSES A  | VAILABLE                                     | Ē  |            |            |            |            |            |                  |            |             |  |
|--|--|--|------------|------------|------------|------------|------------|------------------|------------|-------------|--|
|  | Class<br>A                                   | Class<br>B   | Class<br>C | Class<br>E | Class<br>F | Class<br>R | Class<br>X | Premier<br>Class | S<br>Class | LM<br>Class |  |
| Accumulating<br>Share Classes                                      | Yes  | Yes  | Yes        | Yes        | Yes        | Yes        | Yes        | Yes              | Yes        | Yes         |  |
| Distributing Share<br>Classes<br>(other than Plus (e)<br>and Plus) | Yes  | Yes  | Yes        | Yes        | Yes        | Yes        | Yes        | Yes              | Yes        | Yes         |  |
| Frequency of<br>Dividend<br>Declarations                           | Daily, mo                                    | Daily, monthly, quarterly, semi-annually, annually.  |            |            |            |            |            |                  |            |             |  |
| Distributing Plus (e)<br>Share Classes                             | Yes  | No   | No         | Yes        | Yes        | Yes        | Yes        | Yes              | Yes        | Yes         |  |
| Distributing Plus<br>Share Classes                                 | Yes  | No   | No         | Yes        | Yes        | Yes        | Yes        | Yes              | Yes        | Yes         |  |
| Frequency of Dividend Declarations                                 | Monthly.                                     |  |            |            |            |            |            | I                |            |             |  |
| FEES & EXPENSES  |  |  |            |            |            |            |            |                  |            |             |  |
| Initial Sales Charge   | 5.00%  | None   | None       | 2.50%      | None       | None       | None       | None             | None       | None        |  |
| Contingent Deferred<br>Sales Charges                               | None   | 5.00%  | 1.00%      | None       | None       | None       | None       | None             | None       | None        |  |
| Annual<br>Management Fee   | 1.05%  | 1.30%  | 1.55%      | 1.65%      | 0.80%      | 0.65%      | 0.55%      | 0.55%            | 0.45%      | None        |  |
| Annual Shareholder<br>Services Fee                                 | 0.15%  | 0.15%  | 0.15%      | 0.15%      | None       | 0.15%      | 0.15%      | None             | None       | None        |  |
| Annual<br>Administration and<br>Depositary Fee                     | 0.15%  | 0.15%  | 0.15%      | 0.15%      | 0.15%      | 0.15%      | 0.15%      | 0.15%            | 0.15%      | 0.15%       |  |
| OTHER INFORMATION  | NC   | •  |            |            |            |            |            |                  |            |             |  |
| Currency<br>Denomination   | (AUD); S<br>Hong Ko<br>Dollars (<br>Share cl | US Dollars (US\$); Euro (€); Pound Sterling (GBP); Singapore Dollars (SGD); Australian Dollars (AUD); Swiss Francs (CHF); Japanese Yen (JPY); Norwegian Kroner (NOK); Swedish Kronor (SEK); Hong Kong Dollars (HKD); Canadian Dollars (CAD); offshore Chinese renminbi (CNH); New Zealand Dollars (NZD); Korean Won (KRW); Polish Zloty (PLN).  Share classes in the currencies other than the Base Currency are available in unhedged or hedged versions. |            |            |            |            |            |                  |            |             |  |
| Minimum<br>Subscription<br>Amounts                                 | Please r                                     | Please refer to Schedule IX of the Base Prospectus.  |            |            |            |            |            |                  |            |             |  |
| Share Class Eligibility & Restrictions                             | Please r                                     | efer to Sch  | nedule V o | f the Base | Prospectu  | JS.        |            |                  |            |             |  |

| GRANDFATHERED SHARE CLASSES                               |   |             |             |  |  |  |  |  |
|---|---|-------------|-------------|--|--|--|--|--|
|   | Class A (G)                                       | Class B (G) | Class L (G) |  |  |  |  |  |
| Accumulating Share Classes                                | Yes   | No          | Yes         |  |  |  |  |  |
| Distributing Share Classes (other than Plus (e) and Plus) | Yes   | Yes         | Yes         |  |  |  |  |  |
| Frequency of Dividend Declarations                        | Daily.  | Daily.      |             |  |  |  |  |  |
| Currency Denomination                                     | US\$  | US\$        | US\$        |  |  |  |  |  |
| FEES & EXPENSES   |   |             |             |  |  |  |  |  |
| Initial Sales Charge                                      | None  | None        | None        |  |  |  |  |  |
| Contingent Deferred Sales<br>Charges <sup>1</sup>         | None  | 4.50%       | 1.00%       |  |  |  |  |  |
| Annual Management Fee                                     | 1.05%   | 1.55%       | 1.55%       |  |  |  |  |  |
| Annual Shareholder Services<br>Fee                        | None  | None        | None        |  |  |  |  |  |
| Annual Administration and Depositary Fee                  | 0.15%   | 0.15%       | 0.15%       |  |  |  |  |  |
| OTHER INFORMATION   |   |             |             |  |  |  |  |  |
| Share Class Eligibility & Restrictions                    | Please refer to Schedule V of the Base Prospectus |             |             |  |  |  |  |  |

# Fund Supplement for the FTGF Western Asset China Bond Fund

This Supplement is dated 21 February 2023.

This Supplement contains information specific to the FTGF Western Asset China Bond Fund (the "Fund"), a sub-fund of Franklin Templeton Global Funds plc. The Company is an umbrella fund with segregated liability between sub-funds. This Supplement forms part of and should be read in conjunction with the latest Base Prospectus.

**INVESTMENT OBJECTIVE AND POLICIES:** The Fund's investment objective is to achieve long-term capital appreciation.

The Fund will invest at least 70% of its Net Asset Value in debt securities or Money Market Instruments listed or traded on any one of the Shanghai Stock Exchange, the Shenzhen Stock Exchange (together, the "Stock Exchanges"), the China Interbank Bond Market (the "CIBM") or other Regulated Markets in China as set out in the Base Prospectus which are either: (i) issued by local, city, state and national governments in China or their agencies (collectively, "PRC sovereign debt securities"); (ii) issued or guaranteed by corporations domiciled in China; (iii) issued or guaranteed by corporations which conduct the majority of their business in China or the majority of whose value is linked to their Chinese business; or (iv) denominated in CNY. It is not proposed to concentrate investments in any one industry or sector. For the avoidance of doubt, investment in "PRC sovereign debt securities" includes investments in securities issued by China's policy banks, which include the Export-Import Bank of China, the China Development Bank Corp. and the Agriculture Development Bank of China in accordance with the applicable requirements of the UCITS Regulations as set out in Section A.2.3 of Schedule II of the Base Prospectus.

In purchasing debt securities for the Fund, the Investment Manager and Sub-Investment Managers (collectively, "Western Asset") may take full advantage of the entire range of maturities, and may adjust the average maturity or duration of the investments held by the Fund from time to time\_depending on their assessment of the relative yields of securities of different maturities and durations and their expectations of future changes in interest rates.

For the purposes of the above, 'debt securities' include, without limitation, bonds, securities issued or guaranteed by any government, state, local authority or other political sub-division of government (including agency or instrumentality thereof), securities issued by supranational bodies, securities issued by corporate or other types of entities, promissory notes, fixed rate bonds and notes, convertible and non-convertible notes and debentures, preferred stocks, commercial paper, zero coupon and discount bonds, debentures, certificates of deposit, time deposits, bankers' acceptances, repurchase agreements, reverse repurchase agreements, dollar rolls, warrants, bank loans. For the purpose of the above, 'Money Market Instruments' means any money market instruments that fall within one of the categories listed in Section A.1. of Schedule II of the Base Prospectus and includes commercial paper, bankers acceptances and certificates of deposit.

Any of the foregoing investments may be denominated in CNY, CNH, USD or other currencies; however under normal market conditions, no more than 20% of the total market value of the Fund, measured at the time of purchase, may be exposed to securities or deposits denominated in currencies other than CNY and/ or CNH. Additionally, no more than 20% of the total market value of the Fund, measured at the time of purchase, may be invested in securities other than PRC sovereign debt securities.

The Fund may invest in Investment Grade debt securities (e.g., securities with a minimum rating of BBB- (or equivalent rating) from at least one of: S&P, Moodys or Fitch. Moreover, for unrated securities, Western Asset internal rating will be used to determine the credit quality of the security. In the event that a security is downgraded, Western Asset may continue to hold such security on behalf of the Fund if Western Asset determines that it is in the best interests of the Fund and continues to be consistent with the Fund's investment objective. Under normal market conditions, the Fund will limit its net exposure to non-Investment Grade debt securities to 20% of the Fund's Net Asset Value.

The Fund may not invest more than 10% of its Net Asset Value in units or shares of other collective investment schemes within the meaning of Regulation 68(1)(e) of the UCITS Regulations, and such investments will be for the purposes of gaining exposure to the types of instruments described herein or otherwise to pursue the investment objective and policy of the Fund. The Fund may also invest in collective investment schemes and other investment companies (which may be regulated or unregulated and may include funds advised by Western Asset or one or more of their respective affiliates).

Having regard to the foregoing, the strategy invests primarily in PRC sovereign debt securities and Western Asset, in selecting these investments for the Fund, will incorporate fundamental "bottom-up" research, with the aim of identifying potentially mispriced or undervalued securities, where Western Asset focuses on credit quality assessment of individual issuers instead of the sector or industry in which the issuer operates, as well as "top-down" analysis, where Western Asset focuses on a sector or industry as a whole instead of the individual issuers within the relevant sector or industry, and assessment of major global macroeconomic themes and market drivers to analyze and evaluate opportunities. As part of the "bottom-up" process, research analysts provide an ongoing assessment of changing sovereign and credit characteristics and of securities with characteristics such as floating interest rates, perceived value in underlying assets or credit backing and securities issued in mergers. Where investing in non-PRC sovereign debt securities, Western Asset, in selecting these investments of the Fund, will take a 'top-down' approach, subjecting industries and individual companies to an analysis to evaluate opportunities in terms of business risk. Western Asset will then evaluate any securities in order to determine their financial risk, including an analysis of a securities ability to generate cash and, in the case of financial issuers, capital ratios.

The Fund may utilise borrowing as deemed appropriate by Western Asset and in accordance with Schedule II of the Base Prospectus.

The Base Currency of the Fund is the U.S. Dollar. Assets of the Fund will be invested in investments denominated in currencies other than the Base Currency. Therefore, the Fund may be exposed to currency risk due to fluctuations in the exchange rate between such other currencies and the Base Currency. Western Asset may use financial derivative instruments to hedge against or mitigate this foreign currency risk.

The Fund may invest (whether for investment purposes or the purposes of efficient portfolio management) in certain types of derivatives, as described in the "Investment Techniques and Instruments and Financial Derivative Instruments" section of the Base Prospectus, including options, futures and options on futures, forwards, swaps (including total return swaps), options on swaps, and forward contracts. To the extent that the Fund uses financial derivative instruments, and subject to the limit set out herein, it will do so to gain or hedge exposure to the investments, and countries contemplated in these investment policies. The Fund will not be leveraged in excess of 100% of its Net Asset Value. The Fund may have long positions (including derivatives) of up to 120% of its Net Asset Value, and the Fund may have short derivative positions of up to 20% of its Net Asset Value, as calculated using the commitment approach. Western Asset may employ an active currency strategy. Please refer to the section of the Base Prospectus entitled "Currency Transactions".

Subject to these limits, the Fund is expected to be net long. The Fund may take long and short derivative positions on individual debt securities, indices (which meet the eligibility requirements of the Central Bank) comprised of the assets described in these policies, currencies and interest rates. However, the Fund will not take direct short positions on individual securities. Financial derivative instruments, in general, involve special risks and costs and may result in losses to the Fund. For a fuller description of the risks involved, please see the section entitled "Risk Factors" in the Base Prospectus.

The Fund may have exposure to Repurchase Agreements/ Reverse Repurchase Agreements/total return swaps for efficient portfolio management purposes and subject to the requirements of the Central Bank. The Fund's maximum exposure to total return swaps and SFTs, based on the notional value of such instruments, is 100% of its Net Asset Value. It is expected that the Fund will have exposure to these instruments in the range of 0% to 20% of its Net Asset Value.

Investors' attention is drawn to the section entitled "Further Information on the Securities in Which the Funds May Invest" in the Base Prospectus.

The Fund is not a complete investment programme, and there can be no assurances either that it will achieve its investment objective.

The Fund is not classified as an Article 8 or Article 9 fund pursuant to SFDR, however, disclosure in accordance with the requirements of Article 6 of SFDR in relation to the integration of sustainability risks is set out in the Base Prospectus.

Investors should note that an investment in the Fund should not constitute a substantial proportion of an investment portfolio and may not be appropriate for all investors.

**BENCHMARK:** The Fund's benchmark index is the FTSE Chinese Government Bond Index (the "Benchmark"). The Fund is actively managed, and Western Asset is not constrained by the Benchmark. Western Asset has discretion in selecting investments within the Fund's objective and investment policies. The Benchmark is used for performance comparison purposes and by Western Asset in measuring and managing investment risk. The Fund's investments will include components of the Benchmark, although the weightings of the Fund's holdings may differ materially from those of the Benchmark and will normally include instruments not included in the Benchmark. Western Asset may overweight such investments in the Benchmark and include other non-Benchmark instruments which it considers to offer more attractive risk/reward characteristics and may underweight or not invest at all in other Benchmark investments which the Investment Manager considers less attractive.

FUND CATEGORY: Fixed Income Fund.

**PROFILE OF A TYPICAL INVESTOR:** The Fund could be a suitable investment for investors who are looking to invest in a fund that is seeking long-term capital appreciation and who are willing to accept fluctuations (sometimes significant) in the Net Asset Value per Share of the Fund during the short term. The Fund is suitable for medium to long-term investors.

## **PRIMARY RISKS:** The Fund's primary risks are:

- Risks of Debt Securities
  - Interest Rate Risk
  - o Liquidity Risk
  - Risk of Government Securities
- Risks relating to PRC Debt Securities
- Risks of Emerging Markets
- · Custody and Settlement Risks
- Currency Risks
- Market Risk
- China Market Risks
- Inflation/Deflation Risk
- Cyber Security Risk
- PRC Legal and Regulatory System
- Legal and Regulatory Risks Relating to Investment Strategy

## **DERIVATIVE RISK MEASUREMENT METHODOLOGY:** Commitment approach.

**INVESTMENT MANAGER:** Western Asset Management Company Limited

**SUB-INVESTMENT MANAGERS**: Western Asset Management Company, LLC and Western Asset Management Company Pte. Ltd

BASE CURRENCY OF FUND: US Dollar.

## KEY INFORMATION FOR BUYING, SELLING AND EXCHANGING SHARES: 104

Dealing Deadline: 4.00 pm in New York (Eastern Time) in the United States on the relevant

Dealing Day.

**Valuation Point:** 4.00 pm in New York (Eastern Time) in the United States.

**Settlement:** Three Business Days after the relevant Dealing Day for Share subscriptions.

Six Business Days from receipt by the Administrator of correct redemption

documentation for Share redemptions.

Business Day: A day on which both the stock exchanges and the retail banks in China, Hong

Kong, Singapore, and U.S. are open for normal business or any such other day as the Directors may determine and notify in advance to Shareholders.

**Share Class Types:** See Summary of Shares table on the following page.

**Fees & Expenses:** See Summary of Shares table on the following page.

\_

 $<sup>^{\</sup>rm 104}$  See the Base Prospectus for more detailed information.

# **SUMMARY OF SHARES:**

|  | Class<br>A                         | Class<br>B   | Class<br>C  | Class<br>E | Class<br>F  | Class<br>R | Class T                                    | Class<br>X   | Premier<br>Class | S<br>Class | LM<br>Class |  |  |  |  |  |  |
|--|------------------------------------|--|-------------|------------|-------------|------------|--|--|------------------|------------|-------------|--|--|--|--|--|--|
| Accumulating Share Classes   | Yes                                | Yes  | Yes         | Yes        | Yes         | Yes        | Yes  | Yes  | Yes              | Yes        | Yes         |  |  |  |  |  |  |
| Distributing Share<br>Classes<br>(other than Plus (e) and<br>Plus) | Yes                                | Yes  | Yes         | Yes        | Yes         | Yes        | Yes  | Yes  | Yes              | Yes        | Yes         |  |  |  |  |  |  |
| Frequency of Dividend Declarations                                 | Daily, m                           | onthly, qu   | arterly, se | emi-annua  | illy and an | nually.    |  |  |                  |            |             |  |  |  |  |  |  |
| Distributing Plus (e)<br>Share Classes                             | Yes                                | No   | No          | Yes        | Yes         | Yes        | Yes  | Yes  | Yes              | Yes        | Yes         |  |  |  |  |  |  |
| Distributing Plus Share<br>Classes                                 | Yes                                | No   | No          | Yes        | Yes         | Yes        | Yes  | Yes  | Yes              | Yes        | Yes         |  |  |  |  |  |  |
| Frequency of Dividend Declarations                                 | Monthly                            | , quarterly  | , semi-an   | nually and | d annually  |            |  |  |                  |            | •           |  |  |  |  |  |  |
| FEES & EXPENSES  |                                    |  |             |            |             |            |  |  |                  |            |             |  |  |  |  |  |  |
| Initial Sales Charge   | 5.00%                              | None   | None        | 2.50%      | None        | None       | None                                       | None   | None             | None       | None        |  |  |  |  |  |  |
| Contingent Deferred Sales Charges                                  | None                               | 5.00%  | 1.00%       | None       | None        | None       | 3.00%                                      | None   | None             | None       | None        |  |  |  |  |  |  |
| Annual Management Fee  | 0.75%                              | 1.00%  | 1.25%       | 1.35%      | 0.50%       | 0.55%      | 0.75%                                      | 0.25%  | 0.25%            | 0.225%     | None        |  |  |  |  |  |  |
| Annual Shareholder<br>Services Fee                                 | 0.15%                              | 0.15%  | 0.15%       | 0.15%      | None        | 0.15%      | 0.15%                                      | 0.15%  | None             | None       | None        |  |  |  |  |  |  |
| Annual Supplemental Distribution Fee                               | None                               | None   | None        | None       | None        | None       | 1.00%                                      | None   | None             | None       | None        |  |  |  |  |  |  |
| Annual Administration and Depositary Fee                           | 0.15%                              | 0.15%  | 0.15%       | 0.15%      | 0.15%       | 0.15%      | 0.15%                                      | 0.15%  | 0.15%            | 0.15%      | 0.15%       |  |  |  |  |  |  |
| OTHER INFORMATION  |                                    |  |             |            |             |            |  |  |                  |            |             |  |  |  |  |  |  |
| Currency Denominations   | Francs (HKD); (KRW); Share classes | US Dollars (US\$); Euro (€); Pound Sterling (GBP); Singapore Dollars (SGD); Australian Dollars (AUD); Swiss Francs (CHF); Japanese Yen (JPY); Norwegian Kroner (NOK); Swedish Kronor (SEK); Hong Kong Dollars (HKD); Canadian Dollars (CAD); offshore Chinese renminbi (CNH); New Zealand Dollars (NZD); Korean Won (KRW); Polish Zloty (PLN); Hungarian Forint (HUF); Czech Koruna (CZK).  Share classes in the currencies other than the Base Currency are available in unhedged or hedged versions. Some share class letter types are not available in every currency variation – see Schedule IX of the Base Prospectus for details. |             |            |             |            |  |  |                  |            |             |  |  |  |  |  |  |
| Minimum Subscription<br>Amounts                                    | Please r                           | efer to So   | hedule IX   | of the Ba  | se Prospe   | ectus.     |  |  |                  |            |             |  |  |  |  |  |  |
| Share Class Eligibility & Restrictions                             | Please r                           | efer to So   | hedule V    | of the Bas | se Prospe   | ctus.      |  |  |                  |            |             |  |  |  |  |  |  |
| Initial Offer Period   | 22 Febru                           | uary 2023  | and shall   | end at 4.  | 00 pm Ne    | w York (Ea | Share Class<br>astern Time<br>uirements of | ) on 21 Au   | gust 2023 o      |            |             |  |  |  |  |  |  |
| Initial Offer Price  |                                    |  |             |            |             | spectus e  | ntitled "Adn                               | le Directors may determine, in accordance with the requirements of the Central Bank.  lease refer to the section of the Base Prospectus entitled "Administration of the Company – Minimum ubscription Amounts and Initial Offer Prices". |                  |            |             |  |  |  |  |  |  |

# Fund Supplement for the FTGF Western Asset Sustainable Global Corporate Bond Fund

This Supplement is dated 28 April 2023.

This Supplement contains information specific to the FTGF Western Asset Sustainable Global Corporate Bond Fund (the "Fund"), a sub-fund of Franklin Templeton Global Funds plc. The Company is an umbrella fund with segregated liability between sub-funds. This Supplement forms part of and should be read in conjunction with the latest Base Prospectus.

Prospective investors should refer to the annex to this Supplement regarding the Fund's environmental and / or social characteristics.

**INVESTMENT OBJECTIVE AND POLICIES:** The Fund's investment objective is to maximise total return through income and capital appreciation.

The Fund invests at least 70% of its Net Asset Value in corporate debt securities and debt securities issued by supranational organisations that are (i) denominated in US Dollars, Japanese Yen, Euro, Pound Sterling and a variety of other currencies, and (ii) listed or traded on Regulated Markets set out in Schedule III of the Base Prospectus. The types of corporate debt securities in which the Fund may invest include fixed and floating rate bonds, zero coupon bonds, debentures, commercial paper, certificates of deposit, bankers' acceptances issued by industrial, utility, finance, commercial banking or bank holding company organisations and contingent convertible bonds (a maximum of 10% of the Fund's Net Asset Value may be invested in contingent convertible bonds). In addition, the Fund may invest in securities issued or guaranteed by national governments (including STRIPS and inflation index-linked securities), their agencies, instrumentalities and political sub-divisions, securities of supranational organisations such as freely transferable bonds and debentures; Reverse Repurchase Agreements with debt securities as the underlying instruments (for efficient portfolio management purposes only and subject to the requirements of the Central Bank); and other open-ended collective investment schemes within the meaning of Regulation 68(1)(e) of the UCITS Regulations.

Subject to the above restriction, a maximum of 10% of the Fund's Net Asset Value may be invested in convertible debt securities and/or debt securities with an option to acquire equity securities. The Fund will not purchase equity securities or beneficial interests in equity securities except for (1) preferred shares, provided that no more than 10% of the Fund's Net Asset Value may be invested in preferred shares; and (2) equity securities acquired via conversions of convertible debt securities or via corporate actions of issuers (such as issuing equities to replace previously issued debt securities). No more than 5% of the Fund's Net Asset Value may be exposed to currencies other than the US Dollar. Subject to the above restrictions, the Fund may invest no more than 10% of its Net Asset Value in units or shares of other UCITS or other collective investment schemes within the meaning of Regulation 68(1)(e) of the UCITS Regulations.

Having regard to the foregoing, the Investment Manager, in selecting the investments of the Fund, will take a 'top-down' approach, subjecting industries and then individual companies to an analysis to evaluate opportunities in terms of business risk. Following this, the Investment Manager will evaluate companies/issuers of eligible instruments within industries and industry sub-sectors in order to determine their financial risk, including an analysis of a company's ability to generate cash, using a variety of metrics, including a company's relative debt and interest levels and a company's operating and net income margins, and, in the case of financial issuers, capital ratios.

As set out in the investment policy, the Fund's portfolio will maintain an average MSCI environmental, social and governance ("**ESG**") rating of BBB or better. The Fund may invest no more than 10% of its Net Asset Value in securities of issuers with MSCI ESG ratings of BB or below at the time of purchase.

The Fund may purchase securities that at the time of purchase are rated below Investment Grade or, if unrated, deemed by the Investment Manager and Sub-Investment Managers (collectively, "Western Asset") to be of comparable quality, so long as such purchase would not cause more than 10% of the

Fund's Net Asset Value to be comprised of investments that are rated below Investment Grade or if unrated deemed by Western Asset to be of comparable quality. If a security is downgraded after its purchase by the Fund, the Fund may continue to hold such security if Western Asset determine that it is in the best interests of the Fund and continues to be consistent with the Fund's investment objective. See Schedule IV of the Base Prospectus for more information on the ratings of the various NRSROs.

Western Asset may take full advantage of the entire range of maturities and durations when purchasing debt securities for the Fund, and may adjust the average duration of the Fund's portfolio investments from time to time, depending on their assessment of the relative yields of securities of different maturities and durations and their expectations of future changes in interest rates. Western Asset expects the average duration of the Fund's investment to be within 2 years of the Bloomberg Global Aggregate Corporate Index (Hedged) USD.

**ENVIRONMENTAL, SOCIAL AND GOVERNANCE FACTORS:** The securities comprising the investment universe of the Fund are evaluated using both a proprietary system and MSCI's ESG framework in order to determine the ESG rating of the overall investment universe and individual issuer and its securities and thereafter the Investment Manager selects investments for the Fund having regard to the investment policy of the Fund and the ESG ratings of the issuers of the relevant securities.

While MSCI data is the primary source of ESG ratings, where MSCI ESG ratings data is unavailable, the portfolio manager may rely on a relevant Western Asset ESG rating for the issuer.

As part of the assessment, the Fund uses third party ESG data, from but not limited to, MSCI and the World Bank, to measure, amongst other elements, carbon intensity for corporate and for sovereign issuers, respectively. UNSDG alignment is measured using Western Asset's proprietary framework based on the data obtained from third party data providers.

The Fund seeks to invest in securities of issuers that target an annualised absolute decline in weighted average portfolio carbon intensity year on year and, in the aggregate, achieve a weighted average portfolio carbon intensity 105 which is at least 20% lower than the Bloomberg Global Aggregate Corporate Index (Hedged) USD (the "Benchmark"). Weighted average carbon emissions intensity refers to the Greenhouse Gas ("GHG") Protocol Scope 1106 and Scope 2107 carbon emitted by an issuer. Furthermore, the Fund seeks to have an annual reduction in weighted average carbon intensity.

As set out in the investment policy, the Fund's portfolio will maintain an average MSCI ESG rating of BBB or better which, according to MSCI's methodology, is an average or better rating compared to industry peers, indicating a credible alignment to ESG characteristics.

The Fund may invest no more than 10% of its Net Asset Value in securities of issuers with MSCI ESG ratings of BB or below at the time of purchase. The Investment Manager employs a binding proprietary ESG methodology which is applied to at least 80% of the Fund except for high yield bonds and emerging market debt instruments where the ESG ratings will apply to at least 75% of those particular investments. The Fund will maintain a portfolio ESG rating higher than that of the Fund's investment universe.

Additionally, the Fund will seek to align, better than the Benchmark, with regards to investments in securities of issuers whose activities contribute to at least 1 of 8 selected United Nations Sustainable Development Goals ("UNSDGs") (collectively, "UNSDGs Issuers"). This implies that the Fund will have a higher allocation to UNSDG Issuers than the Benchmark. The basis for determining alignment with UNSDGs will be based on the definition as described in points 1-3 below. The Investment Manager defines alignment through three lenses:

<sup>106</sup> Scope 1 emissions are direct GHG emissions that occur from sources that are controlled or owned by an organization (e.g., emissions associated with fuel combustion in boilers, furnaces, vehicles).

<sup>105</sup> Weighted Average Carbon Intensity: a portfolio's exposure to carbon-intensive companies, calculated as metric tons CO2 /USD 1 million revenues for corporates and calculated as metric tons of CO2 / per PPP\$ million GDP for sovereigns

<sup>&</sup>lt;sup>107</sup> Scope 2 emissions are indirect GHG emissions associated with the purchase of electricity, steam, heat, or cooling.

- 1) Thematic (green, social, sustainability and sustainability-linked) bonds, where use of proceeds directly finance projects that advance the UNSDGs;
- Companies that contribute to a positive transformation in their industry through their best-inclass sustainable business practices. This typically includes, but is not limited to, companies that feature in the upper quartile vs their peer-group or other suitable best in class bucket, for their relevant sector or relevant sustainability theme. Various metrics may be used for the assessment. These metrics may include, but are not limited to, % energy reduction, % renewable energy use, % raw materials consumed, % recycled, waste management, water efficiency metrics, % women and minorities in board and management; and
- 3) Companies that operate in industries that provide products and services that advance the UNSDGs (i.e. companies which operate in industries which naturally align with the UNSDGs such as, but not limited to, biotech, pharmaceuticals, medical equipment and devices, renewable energy, carbon capture & emissions reduction, water purification and recycling, gender and income inequality) and that are not subject to the exclusions listed below.

The Fund will exclude investments in securities of the following issuers:

- Issuers that do not follow good governance practices, as determined by the Investment Manager having regard to the governance factors contained in the Prospectus section entitled "Sustainability Risk".
- Issuers deriving over 5% of revenue from tobacco production and/or distribution
- Issuers deriving over 10% of revenue from:
  - civilian firearms (manufacturing/ supply)
  - any involvement in conventional weapons
  - thermal coal mining (production/distribution)
- Issuers deriving over 5% of revenue from the production of nuclear weapons.
- Issuers that manufacture controversial weapons 108 (anti-personnel landmines, biochemical weapons, blinding laser weapons, depleted uranium, incendiary weapons, and non-detectable fragments), own a controversial weapons company, or are owned by a controversial weapons company.
- Issuers assessed as "fail" under the UN Global Compact.
- State and/or sovereign issuers that score inadequately according to the Freedom House Index.

The Investment Manager will engage with issuers on environmental, social and governance practices through conversations with management. The Investment Manager's engagement process seeks to align with the United Nations Global Compact principles<sup>109</sup>, widely accepted corporate sustainability guidelines that meet fundamental responsibilities in the areas of anti-corruption, human rights, labour and the environment. The Ten Principles of the United Nations Global Compact are derived from the Universal Declaration of Human Rights, the International Labor Organization's Declaration on Fundamental Principles and Rights at Work, the Rio Declaration on Environment and Development, and the United Nations Convention Against Corruption.

**TAXONOMY REGULATION:** The Fund promotes environmental characteristics and is classified as an Article 8 pursuant to the Sustainable Finance Disclosure Regulation ((EU) 2019/2088).

The investments underlying the Fund do not take into account the EU criteria for environmentally sustainable economic activities, including enabling or transitional activities, within the meaning of the Taxonomy Regulation at this time and, therefore, there may be zero investments whose economic activities qualify as environmentally sustainable economic activities under the Taxonomy Regulation.

<sup>&</sup>lt;sup>108</sup> (a) Weapons according to (i) The Convention of the Prohibition of the Use, Stockpiling, Production and Transfer of Anti-Personnel Mines and on their Destruction and (ii) The Convention on the Prohibition of Cluster Munitions and (b) weapons classed as either B- or C- weapons pursuant to the United Nations Biological Weapons Convention and the United Nations Chemical Weapons Convention respectively.

<sup>&</sup>lt;sup>109</sup> The UN Global Compact is a corporate sustainability initiative and requires participating companies to produce an annual Communication on Progress ("COP") that details their work to embed the Ten Principles into their strategies and operations, as well as efforts to support the societal priorities of labour, environment, human rights and anti-corruption. The COP is a visible expression of commitment to sustainability and stakeholders can view it on a company's profile page.

However, in line with its ESG methodology, the Fund may hold investments that seek to contribute to climate change mitigation and climate change adaptation.

Investors should note that the "do no significant harm" principle under Taxonomy Regulation applies only to those investments underlying the Fund that take into account the EU criteria for environmentally sustainable economic activities. The investments underlying the remaining portion of the Fund do not take into account the EU criteria for environmentally sustainable economic activities under the Taxonomy Regulation.

The Fund may invest in certain types of derivatives whether for investment purposes or the purposes of efficient portfolio management, as described in the "Investment Techniques and Instruments and Financial Derivative Instruments" section of the Base Prospectus, including options, futures and options on futures, swaps (including total return swaps) and options on swaps, and forward currency exchange contracts. The Fund may be leveraged to up to 100% of its Net Asset Value (as calculated using the commitment approach) as a result of its use of derivative instruments. The Fund may have long positions (including derivatives) up to 200% of its Net Asset Value, and the Fund may have short derivative positions of up to 100% of its Net Asset Value, as calculated using the commitment approach. Subject to these limits, the Fund is expected to be net long. The Fund may take long and short derivative positions on individual debt securities, indices (which meet the eligibility requirements of the Central Bank) comprised of the assets described in these policies, currencies and interest rates. However, the Fund will not take direct short positions on individual securities.

The Fund's maximum exposure to total return swaps and SFTs, based on the notional value of such instruments, is 100% of its Net Asset Value. It is expected that the Fund will have exposure to these instruments in the range of 0% to 20% of its Net Asset Value.

The Fund is not a complete investment programme, and there can be no assurances it will achieve its objective. Investors should note that an investment in the Fund should not constitute a substantial proportion of an investment portfolio and may not be appropriate for all investors.

Investors' attention is drawn to the section entitled "Further Information on the Securities in Which the Funds May Invest" in the Base Prospectus.

**BENCHMARK:** The Benchmark is Bloomberg Global Aggregate Corporate Index (Hedged) USD. The Fund is actively managed, and the Investment Manager is not constrained by the Benchmark. The Investment Manager has discretion in selecting investments within the Fund's investment objective and policies. The Benchmark is used for performance comparison purposes and by the Investment Manager in measuring and managing investment risk. The Fund's investments will include components of the Benchmark, although the weightings of the Fund's holdings may differ materially from those of the Benchmark and will normally include instruments not included in the Benchmark. The Investment Manager may overweight such investments in the Benchmark and include other non-Benchmark instruments which it considers to offer more attractive risk/reward characteristics and may underweight or not invest at all in other Benchmark investments which the Investment Manager considers less attractive.

The Benchmark is also used by the Investment Manager to compare the weighted average of carbon emissions intensity of securities held within the Fund's portfolio and to compare alignment with UNSDGs. Fund guidelines are coded in the Investment Manager's proprietary compliance system, which enables the Investment and Compliance Teams to monitor the Fund's alignment to UNSDGs and Weighted Average Carbon Intensity. The Investment Team is able to utilise a suite of reports, which assist in providing an overview of ESG data and Fund's position in relation to various ESG metrics, including weighted average of carbon emissions intensity and alignment with UNSDGs.

**FUND CATEGORY:** Fixed Income Fund.

**PROFILE OF A TYPICAL INVESTOR:** The Fund could be a suitable investment for investors who are looking to invest in a fund that is seeking total return over the long term through income and capital appreciation and who are willing to accept fluctuations (sometimes significant) in the Net Asset Value per Share of the Fund during the short term.

## **PRIMARY RISKS:** The Fund's primary risks are:

- Risks of Debt Securities
  - Interest Rate Risk
  - Liquidity Risk
  - o Credit Risk
  - Risk of Government Securities
  - Risk of Rated and Unrated Securities
  - Risk of Unsecured European Bank Debt Instruments
- Risks of Emerging Markets
- · Custody and Settlement Risks
- Derivative Risks
- Sustainability Risk
- Risks of Convertible Securities

## **DERIVATIVE RISK MEASUREMENT METHODOLOGY:** Commitment approach.

**INVESTMENT MANAGER:** Western Asset Management Company Limited

**SUB-INVESTMENT MANAGERS:** Western Asset Management Company, LLC, Western Asset Management Company Pte. Ltd. and Western Asset Management Company Pty Limited

BASE CURRENCY OF FUND: US Dollar.

## KEY INFORMATION FOR BUYING, SELLING AND EXCHANGING SHARES: 110

Dealing Deadline: 4.00 pm in New York (Eastern Time) in the United States on the relevant

Dealing Day.

**Valuation Point:** 4.00 pm in New York (Eastern Time) in the United States.

**Settlement:** Three Business Days after the relevant Dealing Day for Share subscriptions.

Three Business Days from receipt by the Administrator of correct redemption

documentation for Share redemptions.

**Business Day:** A day on which the New York Stock Exchange is open for normal business or

any such other day as the Directors may determine and notify in advance to

Shareholders.

**Share Class Types:** See Summary of Shares table on the following page.

**Fees & Expenses:** See Summary of Shares table on the following page.

\_

<sup>&</sup>lt;sup>110</sup> See the Base Prospectus for more detailed information.

# **SUMMARY OF SHARES**

|   | Class<br>A                                       | Class<br>B  | Class<br>C   | Class<br>E  | Class<br>F   | Class<br>R | Class<br>T | Class<br>X | Premier<br>Class            | S<br>Class | LM<br>Class |
|---|--|---|--------------|-------------|--------------|------------|------------|------------|-----------------------------|------------|-------------|
| Accumulating Share Classes                                      | Yes  | Yes   | Yes          | Yes         | Yes          | Yes        | Yes        | Yes        | Yes                         | Yes        | Yes         |
| Distributing Share<br>Classes (other than Plus<br>(e) and Plus) | Yes  | Yes   | Yes          | Yes         | Yes          | Yes        | Yes        | Yes        | Yes                         | Yes        | Yes         |
| Frequency of<br>Dividend Declarations                           | Daily, mo  | nthly, quar   | terly, semi  | -annually a | and annua    | lly.       |            |            |                             |            |             |
| Distributing Plus (e)<br>Share Classes                          | Yes  | No  | No           | Yes         | Yes          | Yes        | Yes        | Yes        | Yes                         | Yes        | Yes         |
| Distributing Plus Share<br>Classes                              | Yes  | No  | No           | Yes         | Yes          | Yes        | Yes        | Yes        | Yes                         | Yes        | Yes         |
| Frequency of Dividend Declarations                              | Monthly,   | quarterly, s  | semi-annua   | ally and an | nually.      |            | 1          | 1          | 1                           |            | •           |
| FEES & EXPENSES   |  |   |              |             |              |            |            |            |                             |            |             |
| Initial Sales Charge  | 5.00%  | None  | None         | 2.50%       | None         | None       | None       | None       | None                        | None       | None        |
| Contingent Deferred<br>Sales Charges                            | None   | 5.00%   | 1.00%        | None        | None         | None       | 3.00%      | None       | None                        | None       | None        |
| Annual Management<br>Fee  | 0.85%  | 1.10%   | 1.35%        | 1.45%       | 0.60%        | 0.65%      | 0.85%      | 0.35%      | 0.35%                       | 0.25%      | None        |
| Annual Shareholder<br>Services Fee                              | 0.15%  | 0.15%   | 0.15%        | 0.15%       | None         | 0.15%      | 0.15%      | 0.15%      | None                        | None       | None        |
| Annual Supplemental Distribution Fee                            | None   | None  | None         | None        | None         | None       | 1.00%      | None       | None                        | None       | None        |
| Annual Administration and Depositary Fee                        | 0.15%  | 0.15%   | 0.15%        | 0.15%       | 0.15%        | 0.15%      | 0.15%      | 0.15%      | 0.15%                       | 0.15%      | 0.15%       |
| OTHER INFORMATION   |  |   |              |             | <u>'</u>     |            |            |            |                             |            |             |
| Currency<br>Denominations                                       | Francs (C<br>Canadian<br>Polish Zlo<br>Share cla | JS Dollars (US\$); Euro (€); Pound Sterling (GBP); Singapore Dollars (SGD); Australian Dollars (AUD); Swiss Francs (CHF); Japanese Yen (JPY); Norwegian Kroner (NOK); Swedish Kronor (SEK); Hong Kong Dollars (HKD); Canadian Dollars (CAD); offshore Chinese renminbi (CNH); New Zealand Dollars (NZD); Korean Won (KRW); Polish Zloty (PLN); South African Rand (ZAR); Hungarian Forint (HUF) Czech Koruna (CZK).  Share classes in the currencies other than the Base Currency are available in unhedged or hedged versions. Some share class letter types are not available in every currency variation – see Schedule IX of the Base Prospectus for details. |              |             |              |            |            |            |                             |            |             |
| Minimum Subscription<br>Amounts                                 | Please re  | Please refer to Schedule IX of the Base Prospectus.   |              |             |              |            |            |            |                             |            |             |
| Share Class Eligibility & Restrictions                          | Please re  | fer to Sche   | edule V of t | the Base P  | rospectus    |            |            |            |                             |            |             |
| Initial Offer Period  | 22 Februa  | ary 2023 ai   | nd shall en  | d at 4.00 p | m (Irish tir | ne) on 21  | August 202 |            | gin at 9.00<br>other date a |            |             |
| Initial Offer Price   |  | letermine, in accordance with the requirements of the Central Bank.  Please refer to the section of the Base Prospectus entitled "Administration of the Company – Minimum Subscription amounts and Initial Offer Prices."   |              |             |              |            |            |            |                             |            |             |

Sustainable investment means an investment in an economic activity that contributes to an environmental or social objective, provided that the investment does not significantly harm any environmental or social objective and that the investee companies follow good governance practices.

The **EU Taxonomy** is a classification system laid down in Regulation (EU) 2020/852, establishing a list of environmentally sustainable economic activities. That Regulation does not lay down a list of socially sustainable economic activities. Sustainable investments with an environmental objective might be aligned with the Taxonomy or not.

Product name: FTGF Western Asset Sustainable Global Corporate Bond Fund

Legal entity identifier: 254900H2PG4695EB6Y14

# Environmental and/or social characteristics

| Does this financial product have a sust relevant, the percentage figure represents the minin   | cainable investment objective? [tick and fill in as num commitment to sustainable investments]  |
|--|---|
| Yes  | • No  |
| It will make a minimum of sustainable investments with an environmental objective:%  in economic activities that qualify as environmentally sustainable under the EU Taxonomy  in economic activities that do not qualify as environmentally sustainable under the EU Taxonomy | It promotes Environmental/Social (E/S) characteristics and while it does not have as its objective a sustainable investment, it will have a minimum proportion of 1% of sustainable investments  with an environmental objective in economic activities that qualify as environmentally sustainable under the EU Taxonomy  with an environmental objective in economic activities that do not qualify as environmentally sustainable under the EU Taxonomy  with a social objective |
| It will make a minimum of sustainable investments with a social objective:%  | It promotes E/S characteristics, but will not make any sustainable investments  |



# What environmental and/or social characteristics are promoted by this financial product?

The Fund promotes the following environmental and/or social characteristics:

- alignment with one or more UN Sustainable Development Goals ("SDGs") compared to the Fund's benchmark through investment in green, social, sustainable and sustainability-linked bonds and through best-in-class investment;
- alignment with the following PAI indicators:
  - GHG Intensity (PAI #3 and PAI #15);
  - Social and Employee Matters (PAI #10);
  - o Controversial Weapons (PAI #14); and
  - o Investee Countries subject to Social Violations (PAI #16).

No reference benchmark has been designated for the purpose of attaining the environmental or social characteristics promoted by the Fund.

What sustainability indicators are used to measure the attainment of each of the environmental or social characteristics promoted by this financial product? Sustainability indicators measure how the environmental or social characteristics promoted by the financial product are attained.

impacts are the most significant negative impacts of investment decisions on sustainability factors relating to environmental, social and employee matters, respect for human rights, anticorruption and antibribery matters.

Principal adverse

The sustainability indicators used to measure the attainment of each of the environmental or social characteristics promoted by the Fund are:

- the following PAI indicators:
  - PAI #3 and PAI #15 to measure the GHG intensity of corporate and sovereign issuers against the Fund's benchmark:
  - PAI #10 to measure alignment of issuers with UN Global Compact ("UNGC") principles and OECD Guidelines for Multinational Enterprises;
  - PAI #14 to assess exposure to issuers involved in the manufacture or sale of controversial weapons:
  - o PAI #16 to exclude investee countries subject to social violations; and
- the allocation to green, social, sustainable and sustainability-linked bonds.

#### What are the objectives of the sustainable investments that the financial product partially intends to make and how does the sustainable investment contribute to such objectives?

The Fund's sustainable investments are in green, social, sustainable and sustainability-linked bonds which are achieved through a minimum allocation to issuers aligned with the SDGs compared to the Fund's benchmark and issuers that meet best-in-class thresholds. The proceeds of such bonds shall be used for projects, or have sustainability-linked KPIs, including, but not limited to:

- Green Projects: renewable energy, energy efficiency, pollution prevention and control, environmentally sustainable management of living natural resources and land use, biodiversity, clean transportation, sustainable water and wastewater management, climate change adaptation, circular economy and green buildings; and
- Social Projects: affordable housing, affordable infrastructure (clean drinking water, sanitation), employment programmes and socio-economic advancement such as, but not restricted to, education, diversity, equality and inclusion to name a few.

# How do the sustainable investments that the financial product partially intends to make, not cause significant harm to any environmental or social sustainable investment objective?

The Investment Manager uses proprietary research and PAIs to ensure that sustainable investment do not cause significant harm to any environmental or social sustainable investment objective.

The Investment Manager's PAI tool uses data from multiple sources (external 3rd party vendors such as, but not limited to, MSCI ESG, ISS, World Bank, BloombergNEF, S&P Trucost, Transition Pathway Initiative, NGOs, and academic institutions) which, together with its proprietary research, helps to identify issuers that demonstrate weak sustainability attributes / adverse impacts as measured by the reference to PAI indicators. This enables the Investment Manager to invest in issuers which align with the PAI indicators while avoiding issuers which do not align. As part of the Fund's investment in green, social, sustainable and sustainability-linked bonds, the Investment Manager applies this approach to determine whether a bond meets sustainability criteria.

Additionally, sovereign issuers are subjected to tests based on their political liberties and/or corruption.

When deploying funds to sustainable investments, especially the minimum 1% of portfolio of the Fund committed towards environmental objectives, the Investment Manager applies additional qualitative assessment (based on internal research or on external third-party opinion) of the issuers and of the projects "do significant harm" eligibility.

Further, a number of exclusions are applied to the Fund to preclude issuers that cause significant harm, as detailed further in this annex.

How have the indicators for adverse impacts on sustainability factors been taken into account?

The Investment Manager has developed a proprietary PAI tool which can take into account all mandatory PAIs and which helps measure the Fund's portfolio alignment with respect to PAI

indicators that are deemed to be material to the Fund. The PAI tool identifies issuers that lag their peers with respect to their PAIs and allows the Investment Manager to assess the Fund's exposure to PAIs compared to its benchmark.

PAIs serve as a useful barometer to gauge which issuers to seek to invest in: PAI #3 for corporates and PAI #15 for sovereign GHG intensity, respectively; exclusions based on PAI #10 on issuers that fail as per UNGC and OECD Principles; PAI #14 on issuers that fail on controversial weapons across the whole Fund compared to those in the investable universe; and PAI #16 on investee countries that fail at being designated as free by the Freedom House. Therefore, the PAI tool is a useful input to evaluate appropriate portfolio actions, such as but not limited to, engagement, divestment, inclusions, and exclusions.

While the Fund has not committed to having a PAI average better than its benchmark, the difference between those two metrics helps to inform how successful the Fund is in managing adverse impacts.

How are the sustainable investments aligned with the OECD Guidelines for Multinational Enterprises and the UN Guiding Principles on Business and Human Rights? Details:

The Fund adheres to explicit guidelines on issuers that fail as per UNGC Principles and OECD Guidelines by excluding issuers that fail these guidelines. Fails are based on internal research which identifies gaps. In addition, the Investment Manager's engagement is built on the principles of UNGC and OECD Guidelines. Issuers that are deemed to fail as per UNGC are added to an ESG Red List which is then used to exclude issuers from investment by the Fund. The Investment Manager seeks to engage with issuers where it has concerns, which may or may not yet have explicitly failed as per the underlying guidelines. These issuers may be put onto an ESG Red List or ESG Watch List which is evaluated regularly to assess progress made by issuers in meeting criteria that helps move them away from failing as per UNGC principles.

Issuers that are in the ESG Red List or ESG Watch List are considered internally by the Investment Manager's ESG Cross Mandate Task Force in order to determine progress made by the issuer to mitigate the risk and to ensure that issuer inclusion / exclusion is based not on backward looking data alone, but rather that trends and progress (or lack thereof) is identified as soon as possible.

The EU Taxonomy sets out a "do not significant harm" principle by which Taxonomy-aligned investments should not significantly harm EU Taxonomy objectives and is accompanied by specific EU criteria.

The "do no significant harm" principle applies only to those investments underlying the financial product that take into account the EU criteria for environmentally sustainable economic activities. The investments underlying the remaining portion of this financial product do not take into account the EU criteria for environmentally sustainable economic activities.

Any other sustainable investments must also not significantly harm any environmental or social objectives.



## Does this financial product consider principal adverse impacts on sustainability factors?

Yes, the manner in which PAIs are considered and taken into account is set out in further detail above.



#### What investment strategy does this financial product follow?

The broad investment philosophy of the Investment Manager is long-term fundamental value investing with diversified strategies to manage overall portfolio risk, employing multiple independent strategies so that no single allocation or strategy dominates risk or returns. Investment Manager's investment decision-making process and organisation are specifically designed to align with and to support this philosophy. Sector and

The investment strategy guides investment decisions based on factors such as investment objectives and risk tolerance. security selection opportunities are informed by disciplined bottom-up credit analysis and research from regional and sector teams around the world. The focus is to build transparent and liquid portfolios, which invest primarily in larger, well traded, transferable fixed-income securities, with derivatives used where appropriate for hedging and efficient portfolio management purposes.

#### ESG Research

ESG considerations are fully integrated into the Investment Manager's research, investment process and risk management. The Investment Manager's research analysts are responsible for providing fundamental analysis at the industry and issuer levels and opining on industry and issuer risk/reward characteristics. The Investment Manager's research analysts have designed proprietary frameworks that identify material E, S and G risks across sovereigns, various credit sectors and securitised fixed-income asset classes. The Investment Manager's proprietary research on issuers' ESG risks is used in the context of ensuring that, in addition to overall issuer assessment, securities held in the Fund that are classified as "sustainable investments" according to SFDR regulations do no significant harm to any other environmental or social sustainable objectives. In addition, the Investment Manager utilises ESG data and issuer industry-exposure screens as part of its proprietary research to identify issuers that fail certain industry guidelines. These include the OECD Guidelines for Multinational Enterprises and the UN Guiding Principles on Business and Human Rights, which are described in further detail in this annex. Furthermore, the assessment of ESG risks as part of the Investment Manager's fundamental research enables the Investment Manager to assess the key issues likely to affect the creditworthiness of issuers and to engage with issuers on ESG risks, as further described below.

The Investment Manager's research analysts document the E, S and G factors deemed relevant and financially material for each issuer. Analysts opine on the ESG factors' potential impact on the sustainability of the issuer's business model and on the risk premium associated with the issuer's securities that is appropriate for its ESG profile. The Investment Manager seeks to identify issuers with improving ESG profiles and avoid issuers with deteriorating ESG profiles and to assess the extent to which these profiles are appropriately reflected in security valuations. The Investment Manager believes that its research analysts are best equipped to analyse ESG factors in conjunction with traditional credit metrics given their deep expertise of the sectors and industries they cover.

#### **Portfolio Construction**

The primary responsibility of Investment Manager's portfolio managers is to synthesise the fundamental and relative value opinions of the research analysts with the input of the traders on liquidity and market technicals in order to construct a portfolio that reflects the Investment Manager's investment views within the context of each portfolio's guidelines and risk tolerance. Building on the rigorous ESG research conducted by the research analysts as outlined above, the Investment Manager constructs investment portfolios to capitalise on investment opportunities identified by the research analysts while adhering to investors' risk tolerance including the mitigation of ESG risks. The portfolio undergoes rigorous top-down analysis that draws on various metrics, including ESG considerations such that ESG factors are evaluated when setting the Invesment Manager's sector and issuer positioning across the portfolio. The Invesment Manager considers that issuers with superior ESG practices have a lower cost of debt, favourable future bond spreads and tend to experience lower drawdowns during periods of market stress, while the converse is considered true for issuers deemed to be lower in ESG quality. Further, the Investment Manager considers that poor quality ESG issuers are more likely to be adversely affected by developments such as legal sanctions, the introduction of new regulations, or shifts in consumer sentiment.

The Invesment Manager has developed a proprietary SDG framework that seeks to identify issuers that contribute to the advancement of the SDGs either through their issuance of bonds with sustainability-aligned use of proceeds or through their best-in-class sustainability practices. The Investment Manager uses various metrics to identify issuers that align with SDGs. Some of these metrics include, but are not limited to, the percentage of renewable energy production, water efficiency and recycling targets, the percentage of women on the board and the percentage of minorities in management roles. These metrics are compared with peers to understand if the issuer aligns with the relevant SDG. SDG themes covered include: Renewable Energy (SDG 7), Water Management (SDG 6), Resource Conservation (SDG 12, 13), Diversity and Inclusion (SDG 5, 8, 10) and Health and Well Being (SDG 3). When identifying "best in class" issuers, the Investment Manager seeks to exclude issuers that suffer from very severe controversies so that issuers that qualify as "best in class" as per one metric but fail on another are not inadvertently selected.

#### Risk Management

The Investment Manager incorporates an assessment of material ESG risks such as climate change – physical risks and transition risks from a move to a low carbon economy; human rights and supply chain management, product safety and security, diversity and development of talent, transparency, board structure and governance, to better assess the risks that are likely to affect creditworthiness and valuation. Therefore, every proprietary framework used for valuation identifies and assesses material E, S and G risks.

Post-investment, the research analysts monitor, evaluate and engage with companies relating to material ESG issues. Additionally, Invesment Manager has developed a proprietary methodology to conduct stress tests on the impact of climate change on investment portfolios to further support the investment process.

#### **Engagement**

Engagement with issuers' management allows the research analysts to obtain additional perspectives on ESG concerns that are inadequately addressed by existing policies and disclosures. The information gleaned through engagement provides important inputs into the Investment Manager's research. Although bondholders possess very different legal rights than shareholders, the Invesment Manager believes it can impact ESG practices given its role in determining issuers' cost of debt capital. As long-term, value-oriented investors, issuers that lag their peers in ESG practicies, in particular due to historical ESG deficiencies, may still be held in portfolios as long as the Investment Manager believes that the issuers' ESG profiles will improve. However, the Invesment Manager may avoid or hold less exposure to such issuers or require their securities to offer more compensation in the form of higher yields or wider yield spreads to government bonds. By reinforcing the linkage between ESG practices and the cost of capital in its meetings with issuer management, the Invesment Manager pushes issuers to improve their behaviour around material issues. The Invesment Manager's engagement process is aligned with the principles of the United Nations Global Compact. The Investment Manager principally seeks to engage with issuers on themes including:

- Climate Risk and Environmental Management
- Diversity and Development of Talent
- Human Rights and Supply Chain Management
- Transparency in Reporting
- Governance and Corporate Management
  - What are the binding elements of the investment strategy used to select the investments to attain each of the environmental or social characteristics promoted by this financial product?

The binding elements of the investment strategy are:

- 1. the Fund's portfolio will have a minimum ESG rating of BBB as rated by MSCI;
- 2. the Fund will maintain a portfolio ESG rating higher than that of the investment universe;
- 3. the Fund's portfolio will have a weighted average carbon intensity 20% lower than that of the benchmark (using Scope 1 and Scope 2 emissions), aligning with PAI indicators #3 and #15;
- 4. the Fund will seek an annual reduction in weighted average carbon intensity;
- the Fund's aggregate exposure to issuers aligned with one or more SDGs will exceed that of the benchmark;
- 6. the Fund will not invest in:
  - a. issuers that do not follow good governance practices, as determined by the Investment Manager having regard to the governance factors contained in the Prospectus section entitled "Sustainability Risk";
  - b. issuers deriving over 5% of revenue from tobacco production and/or distribution and the production of nuclear weapons;

- c. issuers deriving over 10% of revenue from civilian firearms (manufacture or supply), conventional weapons or thermal coal mining (production or distribution);
- d. issuers that manufacture controversial weapons (anti-personnel landmines, biochemical weapons, blinding laser weapons, depleted uranium, incendiary weapons, and non-detectable fragments), own a controversial weapons company, or are owned by a controversial weapons company, aligning with PAI indicator #14;
- e. issuers that 'Fail' UNGC and OECD principles based on internal research which seeks to identify gaps in issuers meeting their goals, aligning with PAI indicator #10; and
- f. state and/or sovereign issuers that fail to be designated as "free" by the Freedom House Index, aligning with PAI indicator #16;
- 7. the Fund will invest no more than 10% of its net assets in securities with MSCI ESG ratings of BB or below at the time of purchase;
- 8. the Investment Manager will apply ESG methodology to at least 80% of the securities in which the Fund invests
- 9. the Fund will maintain an ESG rating higher than that of its benchmark.
- What is the committed minimum rate to reduce the scope of the investments considered prior to the application of that investment strategy?

There is no committed minimum rate to reduce the scope of the investments considered prior to the application of the investment strategy.

What is the policy to assess good governance practices of the investee companies?

The Investment Manager's research analysts assess board and senior management's experience, qualification, and diversity to determine leadership quality. Analysts evaluate board independence to gauge the effectiveness of board oversight, issuer ownership structure, capital management, and bond covenants to protect against potentially conflicting interests of shareholders and deal sponsors to form a holistic assessment on the effectiveness of board oversight.

In addition, the Investment Manager's PAI tool helps to demonstrate strong sustainability attributes as measured by PAIs which has been detailed previously. Issuers that are deemed to have failed PAI indicator #10 and PAI indicator #14, as described above, will not be included in the portfolio.



What is the asset allocation planned for this financial product?

The Investment Manager employs a binding proprietary ESG methodology which is applied to at least 80% of the Fund's portfolio. The remaining portion (<20%) of the portfolio is not aligned with the promoted characteristics and consists of liquid assets (ancillary liquid assets, bank deposits, money market instruments and money market funds).

# Asset allocation describes the share of investments in specific assets.

Good governance practices include

sound management

employee relations,

remuneration of

staff and tax

compliance.

structures,

**Enabling activities** directly enable other activities to make a substantial contribution to an environmental objective. **Transitional** activities are activities for which low-carbon alternatives are not yet available and among others have greenhouse gas emission levels corresponding to

the best

performance.

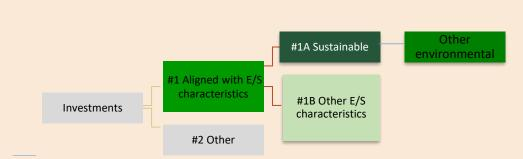
To comply with the EU Taxonomy, the criteria for fossil gas include limitations on emissions and switching to renewable power or low-carbon fuels by the end of 2035. For nuclear energy, the criteria include comprehensive safety and waste management rules.

Enabling activities directly enable other activities to make a substantial contribution to an environmental objective.

Transitional activities are activities for which low-carbon

low-carbon
alternatives are not
yet available and
among others have
greenhouse gas
emission levels
corresponding to
the best
performance.

Out of the Fund's portfolio segment which is aligned with the promoted environmental and/or social characteristics, the Fund undertakes a further commitment to invest a minimum of 1% of its portfolio to sustainable investments, with the portion of investments aligned with environmental and/or social characteristics



**#1** Aligned with E/S characteristics includes the investments of the financial product used to attain the environmental or social characteristics promoted by the financial product.

**#20ther** includes the remaining investments of the financial product which are neither aligned with the environmental or social characteristics, nor are qualified as sustainable investments.

The category #1 Aligned with E/S characteristics covers:

- The sub-category **#1A Sustainable** covers sustainable investments with environmental or social objectives.
- The sub-category **#1B Other E/S characteristics** covers investments aligned with the environmental or social characteristics that do not qualify as sustainable investments.

How does the use of derivatives attain the environmental or social characteristics promoted by the financial product?

The Fund may invest in certain types of derivatives for investment purposes or efficient portfolio management purposes, but these do not attain the environmental or social characteristics of the Fund.



To what minimum extent are sustainable investments with an environmental objective aligned with the EU Taxonomy?

0%

| Does the financial product invest in fossil gas and/or nuclear energy related activities that |
|---|
| comply with the EU Taxonomy <sup>111</sup> ?  |
|   |

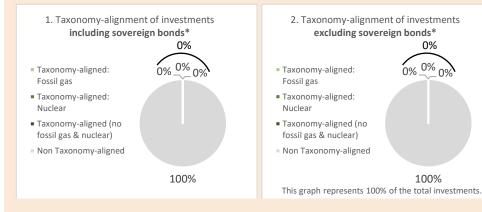
|   | Yes: |               |                  |
|---|------|---------------|------------------|
|   |      | In fossil gas | In nuclear energ |
| X | No   |               |                  |

<sup>&</sup>lt;sup>111</sup> Fossil gas and/or nuclear related activities will only comply with the EU Taxonomy where they contribute to limiting climate change ("climate change mitigation") and do not significantly harm any EU Taxonomy objective - see explanatory note in the left hand margin. The full criteria for fossil gas and nuclear energy economic activities that comply with the EU Taxonomy are laid down in Commission Delegated Regulation (EU) 2022/1214.

sustainable investments with an environmental objective that **do** not take into account the criteria for environmentally sustainable economic activities under the EU Taxonomy.

Reference benchmarks are indexes to measure whether the financial product attains the environmental or social characteristics that they promote.

The two graphs below show in green the minimum percentage of investments that are aligned with the EU Taxonomy. As there is no appropriate methodology to determine the Taxonomy-alignment of sovereign bonds\*, the first graph shows the Taxonomy alignment in relation to all the investments of the financial product including sovereign bonds, while the second graph shows the Taxonomy alignment only in relation to the investments of the financial product other than sovereign bonds.



\* For the purpose of these graphs, 'sovereign bonds' consist of all sovereign exposures

What is the minimum share of investments in transitional and enabling activities?

100%



What is the minimum share of sustainable investments with an environmental objective that are not aligned with the EU Taxonomy?



What is the minimum share of socially sustainable investments?



What investments are included under "#2 Other", what is their purpose and are there any minimum environmental or social safeguards?

"#2 Other' includes cash and derivatives for which there are no minimum environmental or social safeguards.



Is a specific index designated as a reference benchmark to determine whether this financial product is aligned with the environmental and/or social characteristics that it promotes?

No

How is the reference benchmark continuously aligned with each of the environmental or social characteristics promoted by the financial product?

N/A

How is the alignment of the investment strategy with the methodology of the index ensured on a continuous basis?

N/A

How does the designated index differ from a relevant broad market index?

N/A

Where can the methodology used for the calculation of the designated index be found?

N/A



Where can I find more product specific information online?

More product-specific information can be found on the website:

http://www.franklintempleton.ie/31968

#### Fund Supplement for the Franklin Responsible Income 2028 Fund

This Supplement is dated 28 April 2023.

This Supplement contains information specific to the Franklin Responsible Income 2028 Fund (the "Fund"), a sub-fund of Franklin Templeton Global Funds plc. The Company is an umbrella fund with segregated liability between sub-funds. This Supplement forms part of and should be read in conjunction with the latest Base Prospectus.

Investors should note that an investment in the Fund should not constitute a substantial proportion of an investment portfolio and may not be appropriate for all investors.

Prospective investors should refer to the annex to this Supplement regarding the Fund's environmental and / or social characteristics.

**INVESTMENT OBJECTIVE AND POLICIES:** The Fund's investment objective is to generate income while seeking to preserve capital.

The Fund will invest in a diversified portfolio of Euro denominated developed and Emerging Market Country fixed income debt securities, namely, freely transferable promissory notes, debentures, fixed and floating rate bonds, zero coupon bonds, non-convertible notes (i.e. notes which may not be converted into equity securities of the relevant issuer), credit- linked notes, commercial paper, certificates of deposit, and bankers' acceptances; repurchase agreements with debt securities as the underlying instruments (for efficient portfolio management purposes only); STRIPS and inflation indexlinked securities (i.e. securities adjusted periodically according to the general movements of inflation in the country of issue, please see the section of the Base Prospectus entitled "Inflation Protected Securities"); denominated in Euros, issued by sovereign, quasi-sovereign, supranational and corporate issuers that are listed or traded on Regulated Markets. The Fund may invest up to 30% of its Net Asset Value in debt securities issued by Emerging Market Countries. The debt securities in which the fund will invest will primarily be non-convertible in nature.

The strategy seeks to generate income over a defined period whilst minimizing single credit issuer risk by building a well-diversified portfolio. Securities are selected with a goal of maintaining a prudent level of diversification among sectors and issuers where the Investment Manager believes there are attractive fundamentals, specifically that securities possess attractive yields relative to the Investment Manager's fundamental view of the underlying credit and the overall level of yields available in the market and that their creditworthiness is deemed sufficient to make income payments and return principal at maturity. The Fund will pursue its investment objective and policy for a period of [five] years following its launch (the "Maturity Date"). Whilst the Fund seeks to preserve capital and return the Net Asset Value of the Shares at the time of investment, the Net Asset Value of the Shares at the end of the maturity period may be less than the Net Asset Value at the time of the original investment as a consequence of the Funds distribution policy, the Fund's costs or market movements.

The Fund will invest at least 60% of its Net Asset Value in the debt securities set out within paragraph two and rated above BBB- by S&P, above Baa3 by Moody's or above BBB- by Fitch or, if unrated, deemed to be of comparable quality by the Investment Manager while also aiming to achieve an average credit rating of Investment Grade. The Fund will only buy debt securities set out within paragraph two rated at least B- by S&P, B3 by Moody's or B- by Fitch or, if unrated, deemed to be of comparable quality by the Investment Manager. The Investment Manager, through its own proprietary credit selection process, will determine the credit quality of unrated debt securities and how they compare against debt securities that are rated by the established credit rating agencies.

The Investment Manager's proprietary credit selection process involves research on the issuers of the relevant debt securities, relying on a combination of financial statement analysis and direct contact with company management (to assess non-financial factors, including ESG issues), which over time can impact the default risk and risk/return expectations of the issuers of the debt securities in which the Investment Manager invests. Through this research the Investment Manager determines the credit quality of each issuer and unrated debt security.

The Fund may invest up to 10% of its Net Asset Value in debt securities rated B- by S&P, B3 by Moody's or B- by Fitch (including sub-categories or gradations therein). The continued holding of a security downgraded below its rating at the time of purchase will be evaluated on a case by case basis. As a result, the Fund may from time to time hold up to 40% of the Net Asset Value in debt securities that are rated below investment grade fixed income transferable securities.

The nature of the Fund's investment objective and policy means that the risk profile of the Fund may vary over time. The Fund may be invested and/or exposed to the various risks inherent in a portfolio of below-investment grade fixed income transferable securities. As the securities are redeemed and as the Maturity Date approaches, the nature of the risks associated with the portfolio may change and the Fund's exposure to risk may decrease due to a higher allocation in cash as the Fund matures. The Fund's risk profile may therefore change significantly between its launch date and Maturity Date.

The Fund may also purchase convertible securities (excluding contingent convertible securities) and other hybrid bond securities up to a maximum of 10% of its Net Asset Value. Such convertible securities will not embed derivatives.

The Fund may invest in Money Market Instruments including in money market UCITS or eligible collective investment schemes within the meaning of Regulation 68(1)(e) of the UCITS Regulations denominated in Euros. Investments made in units or shares of UCITS and / or eligible collective investment schemes may not in aggregate exceed 10% of the Net Asset Value of the Fund and to the extent such investment are listed or traded they must be listed or traded on a Regulated Market.

The Fund may also invest in certain types of derivatives, as described in the "Investment Techniques and Instruments and Financial Derivative Instruments" section in the Base Prospectus, but only for efficient portfolio management purposes. These types of derivatives include options, futures, options on futures and forward currency exchange contracts. The Fund may be leveraged to up to 100% of its Net Asset Value as a result of its use of derivative instruments.

ENVIRONMENTAL, SOCIAL AND GOVERNANCE FACTORS: The Fund employs a proprietary environmental, social and governance (ESG) rating methodology with the aim to avoid investment in issuers that are lagging in the transition to support a low-carbon economy. The ESG rating methodology is applied to at least 90% of issuers present in the Fund's portfolio and is binding for the portfolio construction. In relation to corporate issuers, the Fund uses a combination of external and internal data inputs to determine 'climate transition performance' (i.e. the extent to which an issuer is responding to the threat of climate change, for example by engaging in a combination of decarbonisation of products and services, establishing low or no emissions infrastructure, and reducing or eliminating reliance on fossil fuels, including revenue generated from fossil fuels), including but not limited to issuers' direct emissions trajectory relative to peers, decarbonisation of product and services portfolio, and the assessment of opportunities in clean technology and energy. In relation to government and governmentrelated issuers, the Fund uses a combination of data inputs to determine 'climate transition performance', including but not limited to issuers' environmental risk exposure and environmental risk management. These include data relating to energy resource management, resource conservation, water resource management, environmental performance, management of environmental externalities, energy security risk, productive land and mineral resources, vulnerability to environmental events and environmental externalities. The Fund is not permitted to invest in sovereign bonds issued by countries that have insufficient scoring according to the Freedom House Index, or those with an ESG rating of CCC according to MSCI. ESG factors are an important component of the Fund's corporate credit research process, combining bottom-up fundamental credit analysis with a review of any material ESG factors to arrive at a holistic assessment of credit strengths, weaknesses and potential risks. The Investment Managers' analysts may work with issuers presenting specific carbon emissions, water and wastewater issues so as to improve the risk management they apply in these areas.

Across the entire portfolio, the Fund shall not invest in issuers that:

- Repeatedly and seriously violate the United Nations Global Compact principles, the UN Guiding Principles on Business and Human Rights, and the OECD Guidelines for Multinational Enterprises, such as:
  - o Protection of international human rights
  - No complicity in human rights violations
  - Respect for freedom of association and the right to collective bargaining

- Elimination of forced labour
- Abolition of child labour
- Elimination of discrimination in respect of employment and occupation
- Precautionary principle in dealing with environmental problems / approach to environmental challenges
- o Promoting greater environmental awareness / responsibility
- o Development and dissemination / diffusion of environmentally friendly technologies
- Working / Standing up against corruption in all its forms
- "Not Free" status according to the Freedom House Index for sovereign issuers (https://freedomhouse.org) (PAII 16).
- Manufacture controversial weapons those that are defined as being indiscriminate; or those that manufacture components intended for use in such weapons
- Derive more than 5% of their revenue from production of conventional weapons.
- Manufacture tobacco or tobacco products; or those that derive revenue from such products that exceeds the Investment Managers' thresholds (5%).
- Derive more than 5% of their revenue from gambling or adult entertainment.
- Derive more than 5% of their revenue from the mining of thermal coal and its sale to external parties.
- Derive unacceptable levels of revenue (5%) from the most polluting fossil fuels.
- Exceed the Investment Manager's tolerance levels for fossil fuels (30%) or thermal coal (5%) used to generate electricity or lack ambitions decarbonization targets for electricity generation.
- Negatively affect biodiversity-sensitive areas
- Score an ESG rating of CCC (In the absence of a credible, off-the shelf ESG rating or where a
  material dispute exists, the Investment Manager may provide substantiation regarding why a
  security is mis-rated. This will need to be ratified / agreed by Head of Credit Research & the
  ESG team).

If an existing holding breaches the ESG guidelines after the time of purchase, the investment manager will divest of that security within 90 days.

As a result, the Fund uses a selectivity approach in order to exclude from its portfolio issuers that score in the bottom 20% of each respective investment universe.

**TAXONOMY REGULATION:** The Fund promotes environmental characteristics and is classified as an Article 8 pursuant to the Sustainable Finance Disclosure Regulation ((EU) 2019/2088).

The investments underlying the Fund do not take into account the EU criteria for environmentally sustainable economic activities, including enabling or transitional activities, within the meaning of the Taxonomy Regulation at this time and, therefore, the proportion of investments that qualify as environmentally sustainable economic activities under the Taxonomy Regulation is zero. However, in line with its ESG methodology, the Fund may hold investments that seek to contribute to climate change mitigation and climate change adaptation.

Investors should note that the "do no significant harm" principle under Taxonomy Regulation applies only to those investments underlying the Fund that take into account the EU criteria for environmentally sustainable economic activities. The investments underlying the remaining portion of the Fund do not take into account the EU criteria for environmentally sustainable economic activities under the Taxonomy Regulation.

**INVESTMENT PROCESS:** The Investment Manager's investment process relies primarily on bottomup, fundamental credit analysis. The Investment Manager's research aims to minimize default risk by identifying securities relating to issuers with strong fundamentals (such as assets and liabilities, returns on shareholder equity, and overall profitability), and securities offering sustainable cashflows, and attractive yields. The intention is that bonds are held to maturity to minimize reinvestment risk.

The credit research process firstly screens out smaller and less liquid credits from the Fund's investment universe and then credits deemed unlikely to offer attractive valuations or fundamentals. This process allows credit analysts to focus their time and efforts on analysing the subset of issuers and securities the Investment Manager believes are most likely to contribute to meeting the Fund's investment objectives.

A variety of factors have the potential to be material in assessing credit risk when deciding whether to invest in a company. The Investment Manager's credit research process looks to incorporate the impact of multiple financial and non-financial factors that over time can impact the default risk and risk/return expectations of the companies in which the Fund invests.

The Investment Manager produces and maintains detailed financial models and analysis of each company's financial structure, earnings and cash flow projections, business and financial risk factors, and any other pertinent company information to form a view of a company's creditworthiness and default risk. The Investment Manager conducts sensitivity analyses on their forecasts to assess the sustainability of the cash flows through different market environments.

ESG considerations or sovereign credit risk may be an important input for some bond issuers and less relevant for others, and its importance will be weighted accordingly. Quality of the management team based on past behaviour, the company's position in its industry sector, industry dynamics, and the issuer's capital structure (and its ability to provide downside asset protection) are also evaluated.

The Investment Manager's fundamental credit analysis therefore encompasses a variety of perspectives:

- Management team: The Investment Manager evaluates the quality of the company's
  management team based on past behaviour, including implementation of corporate strategy,
  and their track record of, for example, managing growth through acquisitions versus organic
  growth, and to develop expectations related to factors such as dividends and leverage.
- Strategic positioning and industry dynamics: The Investment Manager analyses the company's industry sector, looking at trends in the context of the overall economic cycle, barriers to entry, regulatory and environmental risks and opportunities, and each company's competitive positioning within the sector.
- View on sovereign: Working with our developed and emerging market sovereign analysts, the Investment Manager evaluates macroeconomic fundamentals in each issuer's country of risk. The Investment Manager also seeks to understand the linkages between sovereign and corporate credit risk.
- Downside asset protection: To assess the sustainability of cash flows, the Investment Manager
  conducts sensitivity analyses on earnings and cash flow projections to identify the extent of
  performance decline a company can weather before they are unable to meet their obligations.
  The Investment Manager also evaluates the issuer's capital structure and stress-test the market
  value of collateral on secured debt to evaluate the level of downside protection—collateral
  liquidation is important to recovery value.

This Fund has been designed for investors who will invest in the Fund and will hold Shares in the Fund until the Maturity Date. On the Maturity Date, the Fund will be liquidated and Shares in the Fund will be compulsorily redeemed at the prevailing Net Asset Value per Share. Shareholders may redeem their Shares in the Fund at any time. Shareholders will be notified via notice on Franklin Templeton website of the Maturity Date of the Fund as well as the compulsory redemption procedure.

The Investment Manager may begin liquidating all or a portion of the Fund's portfolio through opportunistic sales within a reasonable period prior to the Maturity Date taking into account market conditions and other relevant factors (the "wind-down period"). During the wind-down period, the Fund may deviate from its investment strategy by retaining some or all of the proceeds of any portfolio sales in cash or reinvesting any such proceeds in securities which the Investment Manager believes will provide adequate liquidity upon termination of the Fund.

Notwithstanding the fact that this Fund has been designed for investors who will invest in the Fund and will hold Shares in the Fund until the Maturity Date, Shareholders may request that Shares be redeemed in advance of the Maturity Date in accordance with the section of this Supplement entitled "**Key Information for Buying, Selling, Switching and Converting Shares**". However, in circumstances that investor(s) hold Shares in the Fund until the Maturity Date and any of the Fund's investments become less liquid on the Maturity Date, an investor will receive the available proceeds of the prevailing Net Asset Value per Share in respect of the liquidation of the Fund on or around the Maturity Date. The portion of the proceeds related to any such less liquid investments will be paid to investors in one payment at a later date upon realisation of the sale or maturity of such investments.

Investors should be aware that the Net Asset Value of the Fund at the Maturity Date may be less than the Net Asset Value of the Fund at the time of the initial investment as a consequence of market movements that might occur between the Initial Offer Period of the Fund and its Maturity Date.

The nature of the Fund's investment objective and policy means that the risk profile of the Fund may vary over time. The Fund may be invested and/or exposed to the various risks inherent in a portfolio of below-investment grade fixed income transferable securities. As the securities are redeemed and as the Maturity Date approaches, the nature of the risks associated with the portfolio may change and the Fund's exposure to risk may decrease due to a higher allocation in cash as the Fund matures. The Fund's risk profile may therefore change significantly between its launch date and Maturity Date.

If within 90 days of the launch of the Fund, the Net Asset Value of the Fund has not reached an amount which would allow the Fund to invest in accordance with its investment objective, the Directors may at their discretion determine that the Fund will not proceed and will be terminated, and investors redeemed, in accordance with the provisions of this Prospectus.

**INVESTMENT RESTRICTIONS:** The Fund's investments will be limited to investments permitted by the UCITS Regulations as set out in the Base Prospectus under the heading "**Investment Restrictions**". More information on the types of equity, fixed income and other eligible investments which an Underlying Fund may purchase are set out in the Base Prospectus under the heading "**Risk Factors**".

**BENCHMARK:** The Fund does not have a benchmark index. The Fund is actively managed. The Investment Manager has discretion in selecting investments within the Fund's objective and investment policies.

**PROFILE OF A TYPICAL INVESTOR:** The Fund could be a suitable investment for investors who are willing to hold Shares until the Maturity Date and who seek a diversified investment across a number of markets and desire for income generation through exposure to debt securities.

#### **RISK PROFILE AND KEY RISKS:**

- Debt Security Risk
- Credit Risk
- Risk of Investing in High Yield Securities
- Interest Rate Risk
- Investment Risk
- Market Liquidity & Volatility
- Emerging Market Risk
- Custody and Settlement Risks
- Derivatives Risks

- Prepayment and Reinvestment Risk
- Risk of Convertible Securities
- Risk of Investing in Government Securities
- Sustainability Risk
- Eurozone Risk

**INVESTMENT MANAGER:** Franklin Templeton Investment Management Limited

**BASE CURRENCY OF FUND:** Euro.

#### INFORMATION ON PURCHASING OR SELLING SHARES OF THE FUND **SHARE CLASS TYPES:**

|  | Class A                               | Class D   | Class K   | Class X                 |
|--|---------------------------------------|---|---|-------------------------|
| Accumulating Share   | Voc                                   | Vac   | Vac   | Vac                     |
| Classes  | Yes                                   | Yes   | Yes   | Yes                     |
| Distributing Share Classes   | Yes                                   | Yes   | Yes   | Yes                     |
| (Expenses from Income) <sup>112</sup>                                      |                                       |   |   |                         |
| Frequency of Dividend<br>Declarations                                      |                                       |   |   |                         |
| Daily  |                                       |   |   |                         |
| Monthly  | <b>√</b>                              | <b>✓</b>  | <b>√</b>  | ✓                       |
| Quarterly  | <b>√</b>                              | <b>✓</b>  | <b>√</b>  | <b>√</b>                |
| Semi-Annually  | <b>√</b>                              | <b>✓</b>  | ✓   | <b>√</b>                |
| Annually   | ✓                                     | <b>✓</b>  | ✓   | <b>√</b>                |
| Distributing Plus (e) Share<br>Classes<br>(Expenses charged to<br>Capital) | Yes                                   | Yes   | Yes   | Yes                     |
| Frequency of Dividend Declarations   |                                       |   |   |                         |
| Daily  |                                       |   |   |                         |
| Monthly  | <b>√</b>                              | <b>√</b>  | <b>√</b>  | ✓                       |
| Quarterly  | <b>√</b>                              | ✓   | <b>√</b>  | ✓                       |
| Semi-Annually  | <b>√</b>                              | <b>✓</b>  | <b>√</b>  | <b>√</b>                |
| Annually   | <b>√</b>                              | <b>✓</b>  | ✓   | ✓                       |
| Distributing Plus Share<br>Classes<br>(Target Distribution)                | Yes                                   | Yes   | Yes   | Yes                     |
| Frequency of Dividend Declarations   |                                       |   |   |                         |
| Daily  |                                       |   |   |                         |
| Monthly  | ✓                                     | ~   | ✓   | ✓                       |
| Quarterly  | <b>✓</b>                              | <b>✓</b>  | <b>√</b>  | ✓                       |
| Semi-Annually  | <b>√</b>                              | <b>√</b>  | <b>√</b>  | ✓                       |
| Annually   | <b>√</b>                              | <b>✓</b>  | ✓   | <b>√</b>                |
| Currency Denomination  | For each share class "Currency Denomi | I I s we offer the currency nations on Offer" sec | y denominations as listed at the detection below. | I<br>I in the following |

<sup>112</sup> For Distributing Share Classes (Expenses from Income), the Fund aims to retain a buffer (a percentage of net investment income) that the Investment Manager is looking to accrue during the distribution periods, which portion (or any residual part of it), shall be distributed at the Fund's Maturity if still available. A buffer may not be available in case these accruals are being used to help mitigate the impact of a credit event or a default within the Fund.

**CURRENCY DENOMINATIONS ON OFFER:** Euro (€); US Dollar (USD); Pound sterling (GBP); Singapore dollar (SGD); Hong Kong dollar (HKD); Australian Dollar (AUD) **FEES AND EXPENSES**¹:

|  | Class A | Class D | Class K | Class X |
|--|---------|---------|---------|---------|
| Initial Charge (Maximum)                     | 1.50%   | N/A     | N/A     | 1.00%   |
| Contingent Deferred Sales Charges            | N/A     | N/A     | 1.00%²  | N/A     |
| Management Fee (per annum)                   | 0.60%   | 1.15%   | 0.60%   | 0.20%   |
| Shareholder Services Fee (per annum)         | N/A     | N/A     | N/A     | N/A     |
| Administration and Custodian Fee (per annum) | 0.15%   | 0.15%   | 0.15%   | 0.15%   |
| Annual Supplementary Distribution Fee        | None    | None    | 0.20%   | None    |

<sup>&</sup>lt;sup>1</sup> For each category of fees and charges, the figures shown represent the maximum that may be charged as a percentage of the Net Asset Value. For more information on these and other fees and charges that are borne by the Fund and the Share Classes, please see the "Fees and Expenses" section of the Base Prospectus.

<sup>&</sup>lt;sup>2</sup> A contingent deferred sales charge ("**CDSC**") may be imposed on the redemption proceeds paid to a Shareholder that redeems class K Shares within the first 5 years, after the Shareholder's purchase of such Shares. The CDSC will decrease by 0.20% per annum in accordance with the below table;

| Year since Purchase<br>Payment was made | CDSC for<br>Class K Shares |
|---|----------------------------|
| First                                   | 1.00%                      |
| Second                                  | 0.80%                      |
| Third                                   | 0.60%                      |
| Fourth                                  | 0.40%                      |
| Fifth                                   | 0.20%                      |

#### MINIMUM INITIAL AND SUBSEQUENT SUBSCRIPTION AMOUNTS:

The minimum initial and subsequent investment per Shareholder in Shares of the Fund are set out in Schedule VII of the Base Prospectus. Unless otherwise indicated, the minimums indicated apply for each Fund offering the relevant Share Class.

For more information on distribution types and currency transaction methods that are employed by the Fund and the Share Classes, please see the section of the Base Prospectus entitled "Buying, Selling, Switching and Converting Shares".

#### **SHARE CLASS RESTRICTIONS:**

Class X Shares are available to Distributors, dealers or other intermediaries who have qualifying terms of business arrangements with a Distributor or dealer, or at the discretion of the Distributor or dealer.

For more information on these and other fees and charges that are borne by the Fund and the Share Classes, please see the section of the Base Prospectus entitled "Fees and Expenses".

Prospective investors should consult with their legal, tax and financial advisers in relation to which Share Class would best suit their investment needs.

#### KEY INFORMATION FOR BUYING, SELLING, SWITCHING AND CONVERTING SHARES:113\*

Dealing Deadline: Up to 4.00 pm New York (Eastern Time) in the United States on the

relevant Dealing Day.

Valuation Point: 4.00 pm in New York (Eastern Time) in the United States on the relevant

Dealing Day.

Determination of Net Asset Value:

Investments in collective investment schemes shall be valued on the basis of the latest available redemption price for the shares or units in the collective investment scheme. All other assets will be valued in accordance with the Base Prospectus.

Settlement: Unless otherwise agreed with the Administrator, settlement for

subscriptions for Shares made by direct application by an investor to the Administrator or through an authorized Dealer is due in immediately cleared funds within three Business Days after the relevant Dealing Day. Settlement for redemptions of Shares for each Fund will normally be made within three Business Days from receipt by the Administrator of

correct redemption documentation.

**Dealing Day:** Such Business Day or Business Days as the Directors from time to time

may determine, provided that, unless otherwise determined and notified in advance to Shareholders, each Business Day shall be a Dealing Day and provided further that there shall be at least two Dealing Days per month which take place at regular intervals. A Business Day is a day on which the London retail banks are open for normal business or any such

other day as the Directors may determine.

**Business Day:** A day on which the London retail banks are open for normal business or

any such other day as the Directors may determine.

Subscriptions, Redemptions and Exchanges: See the section of the Base Prospectus entitled "Buying, Selling, Switching and Converting Shares" for detailed information with regard to placing orders to subscribe, redeem and exchange shares of

the Fund.

Initial Offer Period: For each new Share Class offered by the Fund, the initial offer period

shall begin at 9.00 am (Irish time) on 22 February 2023 and shall end at 4.00 pm New York (Eastern Time) in the United States on 21 August 2023 and for any unlaunched Share Class offered by the Fund, the Initial Offer Period shall end at 4.00 pm New York (Eastern Time) in the United States on 21 August 2023 or such other date as the Directors may determine, in accordance with the requirements of the Central Bank.

Initial Offer Price: See the section of the Base Prospectus entitled "Initial Offer Period

and Initial Offer Price" for detailed information with regard to the Initial

Offer Price of Shares of the Fund.

Irish Stock Exchange

Listing:

None of the Shares of the Fund are currently listed on the Irish Stock

Exchange.

 $<sup>^{113}\,\</sup>mathrm{See}$  the Base Prospectus for more detailed information

Product name: Franklin Responsible Income 2028 Fund Legal entity identifier: 254900FTK4TK4QA6CU84

#### Sustainable investment means an investment in an economic activity that contributes to an environmental or social objective, provided that the investment does not significantly harm any environmental or social objective and that the investee companies follow good governance

practices.

The **EU Taxonomy** is a classification system laid down in Regulation (EU) 2020/852, establishing a list of environmentally sustainable economic activities. That Regulation does not lay down a list of socially sustainable economic activities. Sustainable investments with an environmental objective might be aligned with the Taxonomy or not.

# Sustainability indicators measure how the environmental or social characteristics promoted by the financial product are attained.

#### Environmental and/or social characteristics

| Do | Does this financial product have a sustainable investment objective? |  |  |           |  |  |
|----|--|--|--|-----------|--|--|
| •  |  | Yes  | •  | ×         | No   |  |
|    | susta  | inable investments vonmental objective:  in economic activities to qualify as environmental sustainable under the Taxonomy  in economic activities to not qualify as environmental sustainable under the Taxonomy  | with an% that tally EU that do nentally EU | ch<br>its | promotes Environmental/Social (E/S) naracteristics and while it does not have as sobjective a sustainable investment, it will eve a minimum proportion of 11% of distainable investments  with an environmental objective in economic activities that qualify as environmentally sustainable under the EU Taxonomy  X with an environmental objective in economic activities that do not qualify as environmentally sustainable under the EU Taxonomy  X with a social objective |  |
|    | susta  | I make a minimum of inable investments voluments volumen |  |           | romotes E/S characteristics, but will not ke any sustainable investments   |  |

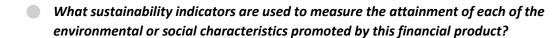
## What environmental and/or social characteristics are promoted by this financial product?

The environmental and/or social characteristics promoted by the Fund are:

- promoting the transition to a low-carbon economy by avoiding investments in issuers that are lagging in the transition; and
- implementing negative screens as part of its investment process, as further detailed in the Investment Strategy section of this annex..

Moreover, the Fund has a minimum allocation of 10% of its portfolio to sustainable investments in economic activities that contribute to environmental objectives and a minimum allocation of 1% of its portfolio to sustainable investments in economic activities that contribute to social objectives.

The Fund uses a variety of ways to assess its environmental and/or social performance, but does not use a reference benchmark to which it aligns the environmental and/or social characteristics that the Fund promotes.



The sustainability indicators used to measure the attainment of each environmental or social characteristic promoted by the Fund are:

- 1. Percentage of investments ingreen bonds;
- 2. Percentage of investments in social bonds;
- 3. Percentage of investments in sustainability bonds;



- Percentage of investments in bonds issued by best-in-class issuers ("Environmental Champions");
- 5. Percentage of investment in issuers having exposure to, or tying with excluded sectors and additional exclusions further described in the investment strategy section of this annex;
- 6. Exposure to the Principle Adverse Impact (PAI) indicators; and
- 7. List of issuers, with which the Investment Manager engages.

# What are the objectives of the sustainable investments that the financial product partially intends to make and how does the sustainable investment contribute to such objectives?

The objective of the sustainable investments is, amongst others, to fund and promote:

- a) the efficient use of energy, raw materials, water, and land;
- b) the production of renewable energy;
- the reduction of waste, and greenhouse gas (GHG) emissions, and lower impact of economic activities on biodiversity;
- d) the development of a circular economy;
- e) tackling inequalities and fostering social cohesion;
- f) social integration;
- g) good labour relations; or
- h) investments in human capital, including disadvantaged communities.

The Fund's sustainable investments include a minimum allocation of 10% of its portfolio to sustainable investments in economic activities that contribute to environmental objectives.

This is achieved by investing in bonds labelled as "green" or in any other securities whose:

- A) proceeds are used on eligible environmental projects;
- B) framework adheres to international standards (including but not limited to, the International Capital Market Association (the "ICMA") Green Bond Principles, future European Union Green Bond Standard (the "EU GBS")); and
- c) issuers do not significantly harm other environmental and social objectives while demonstrating good governance practices.

The use of proceeds for these bonds is clearly defined and aligned with the objectives above.

Additionally, the Fund commits to include a minimum allocation of 1% of its portfolio to sustainable social activities. This is achieved by investing in bonds labelled as "social" or in any other securities, whose:

- A) proceeds are used on eligible social projects;
- B) framework adheres to international standards (including but not limited to, ICMA Social Bond Principles); and
- C) issuers do not significantly harm other environmental and social objectives while demonstrating good governance practices.

Principal adverse impacts are the most significant negative impacts of investment decisions on sustainability factors relating to environmental, social and employee matters, respect for human rights, anticorruption and antibribery matters.

#### How do the sustainable investments that the financial product partially intends to make, not cause significant harm to any environmental or social sustainable investment objective?

The Investment Manager uses proprietary data tools and qualitative research to ensure alignment with the Do No Significant Harm (DNSH) principle across the portfolio.

Corporate issuers are monitored using the Principle Adverse Impact Risk App ("PAI Risk App"). The PAI Risk App uses data from MSCI to identify issuers involved in harmful economic activities and/or controversies. Issuers deemed to violate PAI #7 (activities negatively affecting biodiversity-sensitive areas), #10 (violation of the UN Global Compact principles and the principles of the OECD Guidelines for Multinational Enterprises), and #14 (exposure to controversial weapons) are excluded from the Fund's investment universe.

The Investment Manager also uses the Energy and Environmental Transition Index ("EETI") which ranks the remaining issuers in the Fund's investment universe according to their GHG emissions and intensity. Issuers falling within the bottom 20% of their peer groups with respect to PAI #1 (GHG emissions) and #3 (carbon footprint) (for corporates) and PAI #15 (GHG intensity) (for sovereigns) are excluded from the investment universe.

Additionally, sovereign issuers are subjected to tests based on their political liberties (PAI #16) and/or corruption.

When deploying funds to sustainable investments, especially with regards to the commitment to invest 11% of the Net Asset Value (NAV) in keeping with environmental and social objectives, the Investment Manager applies additional qualitative assessment (based on internal research or on external second party opinion) of the issuer's and of the projects' DNSH eligibility.

#### — How have the indicators for adverse impacts on sustainability factors been taken into account?

Adverse impact indicators, including PAIs and other data points deemed by the Investment Manager as proxies for adverse impact, are used to:

- a. remove issuers that are considered to do significant harm from the portfolio; and
- b. inform the Investment Manager about the risk associated with adverse impact and take appropriate action – that includes due diligence, qualitative scrutiny and/or engagement (for details of an engagement see sections "Principal Adverse Impact" and "Investment Strategy" of the Fund of this annex).

While assessing eligible green and social bonds, the Investment Manager reviews and documents the materiality of relevant PAIs for the project as well as how the project's implementation affects the issuer's overall PAIs outlook.

For example, while investing in a green bond whose use of proceeds targets development of renewable energy sources, (e.g. solar/PV panels), the Investment Manager ascertains that financed projects score well on PAIs linked to GHG emissions.

How are the sustainable investments aligned with the OECD Guidelines for Multinational Enterprises and the UN Guiding Principles on Business and Human Rights? Details:

For bonds issued by sovereign countries, the Organisation for Economic Cooperation and Development (the "OECD") Guidelines for Multinational Enterprises and the United Nations Guiding Principles on Business and Human Rights are not applicable to such investments. For bonds issued by corporate issuers, the sustainable investments are aligned with the OECD Guidelines for Multinational Enterprises and the UN Guiding Principles on Business and Human Rights.

Alignment is monitored using data from MSCI. Breaches identified by these service providers are flagged in the investment compliance system for subsequent investigation by the Investment Manager.

Where due diligence proves that the issuer is not aligned with OECD Guidelines for Multinational Enterprises and the UN Guiding Principles on Business and Human Rights, it is deemed uninvestable.

The EU Taxonomy sets out a "do not significant harm" principle by which Taxonomy-aligned investments should not significantly harm EU Taxonomy objectives and is accompanied by specific EU criteria.

The "do no significant harm" principle applies only to those investments underlying the financial product that take into account the EU criteria for environmentally sustainable economic activities. The investments underlying the remaining portion of this financial product do not take into account the EU criteria for environmentally sustainable economic activities.

Any other sustainable investments must also not significantly harm any environmental or social objectives.



### Does this financial product consider principal adverse impacts on sustainability factors?

Yes, PAI indicators are considered for the purpose of:

- (i) identifying issuers deemed to be "Best-in-class";
- (ii) restricting the Fund's investment universe; and
- (iii) guiding thematic engagement.

#### **Identifying Best-in-class issuers**

The Fund invests in bonds issued by corporates and sovereigns deemed by the Investment Manager to be "Environmental Champions". "Environmental Champions" are identified using two proprietary ESG rankings:

- The EETI ranks sovereign issuers energy efficiency, natural capital conservation, renewable energy performance, using various data points, including GHG Intensity (emissions normalized by gross domestic product, CO2e/GDP).
- The ESG Credit App ranks corporate issuers by their GHG emissions and GHG intensity using various data points such as scope 1 and 2 GHG emissions, emitters' historic trajectories.

#### Restricting Fund's investible universe

Sovereign issuers falling within the bottom 20% of the investment universe based on the EETI and corporate issuers falling within the bottom 20% (i.e. climate laggards) based on the ESG Credit App are also excluded from the portfolio.

#### **Guiding thematic engagement**

The Investment Manager commits to engage with 5% of active holdings which are considered as underperformers in terms of their aggregate exposure to applicable mandatory PAI metrics.

More information on how the Fund considered its PAIs may be found in the periodic reporting of the Fund



#### What investment strategy does this financial product follow?

The Fund employs a proprietary ESG rating methodology with the aim to avoid investment in issuers that are lagging in the transition to support a low-carbon economy. The ESG rating methodology is applied to at least 90% of the Fund's portfolio and is binding for the portfolio construction.

In relation to corporate issuers, the Fund uses a combination of external and internal data inputs to determine 'climate transition performance' (i.e. the extent to which an issuer is responding to the threat of climate change, for example by engaging in a combination of decarbonisation of products and services, establishing low or no emissions infrastructure, and reducing or eliminating reliance on fossil fuels, including revenue

The investment strategy guides investment decisions based on factors such as investment objectives and risk tolerance. generated from fossil fuels), including but not limited to issuers' direct emissions trajectory relative to peers, decarbonisation of product and services portfolio, and the assessment of opportunities in clean technology and energy.

In relation to government and government-related issuers, the Fund uses a combination of data inputs to determine 'climate transition performance', including but not limited to issuers' environmental risk exposure and environmental risk management. These include data relating to energy resource management, resource conservation, water resource management, environmental performance, management of environmental externalities, energy security risk, productive land and mineral resources, vulnerability to environmental events and environmental externalities.

The Fund uses a selectivity approach in order to exclude from its portfolio issuers (corporates and sovereigns) that score in the bottom 20% of its investment universe in terms of these metrics.

In addition to the above, the Fund applies specific ESG exclusions. Across the entire portfolio, the Fund shall not invest in issuers that:

- repeatedly and seriously violate the United Nations Global Compact principles, the UN Guiding Principles on Business and Human Rights, and the OECD Guidelines for Multinational Enterprises;
- have "Not Free" status according to the Freedom House Index<sup>114</sup> for sovereign issuers:
- manufacture controversial weapons such as those that are defined as being indiscriminate; or those that manufacture components intended for use in such weapons (PAI #14 (exposoure to controversial weapons));
- derive more than 5% of their revenue from production of conventional weapons;
- manufacture tobacco or tobacco products or those that derive revenue from such products that exceeds the Investment Managers' thresholds (5%);
- derive more than 5% of their revenue from gambling or adult entertainment;
- derive more than 5% of their revenue from the mining of thermal coal and its sale to external parties;
- derive unacceptable levels of revenue (5%) from the most polluting fossil fuels;
- exceed the Investment Manager's tolerance levels for fossil fuels (30%) or thermal coal (5%) used to generate electricity or lack ambitions decarbonization targets for electricity generation; and
- negatively affect biodiversity-sensitive areas (PAI #7 (activities negatively affecting biodiversity-sensitive areas);
- score an ESG rating of CCC according to MSCI.

If a security held by the Fund falls under at least one of the above exclusions, the Investment Manager will divest from such security as soon as practicable and at the latest within a period of six months.

What are the binding elements of the investment strategy used to select the investments to attain each of the environmental or social characteristics promoted by this financial product?

The binding elements of the investment strategy are:

- 1. The commitment to invest at least 11% of the Fund's portfolio into sustainable investments, mainly but not limited to, investing in green bonds and social bonds;
- 2. The exclusion of the bottom 20% of the investment universe based on the EETI and ESG Credit App;

1

 $<sup>{\</sup>color{blue}114} \ \underline{https://freedomhouse.org/countries/freedom-world/scores}$ 

3. The commitment to engage with the 5% of active holdings which are considered as underperformers in terms of their PAI metrics; and

- 4. The application of the ESG exclusions further described in the investment strategy section of this annex
  - What is the committed minimum rate to reduce the scope of the investments considered prior to the application of that investment strategy?

The Fund excludes from its portfolio issuers that score in the bottom 20% of its investment universe, based on EETI (sovereign issuers) and the ESG Credit App (corporate issuers).

What is the policy to assess good governance practices of the investee companies?

Assessment of good governance is achieved on both quantitative and qualitative levels.

For the quantitative assessment of corporate and sovereign issuers, the issuers not following governance practice are determined using data points included into PAI Risk App and are deemed uninvestible.

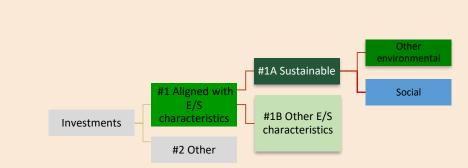
For the qualitative assessment of corporate issuers, the Investment Manager considers governance factors, such as board composition (including but not limited to gender, independence, skill set), governance practices or shareholders protection.

For qualitative analysis of sovereign issuers, the Investment Manager investigates factors such as political liberties, rule of law, government effectiveness, among others.

Issuers not passing PAI Risk App initial test and/or with qualitatively assessed governance deficiencies are deemed un-investible. .

#### What is the asset allocation planned for this financial product?

The Investment Manager employs a binding proprietary ESG methodology which is applied to at least 90% of the Fund's portfolio. The remaining portion (<10%) of the portfolio is not aligned with the promoted characteristics and consists of liquid assets (ancillary liquid assets, bank deposits, money market instruments and money market funds). Out of the Fund's portfolio segment which is aligned with the promoted environmental and/or social characteristics, the Fund undertakes a further commitment to invest a minimum of 11% of its portfolio to sustainable investments, with the portion of investments aligned with environmental and/or social characteristics.



**#1 Aligned with E/S characteristics** includes the investments of the financial product used to attain the environmental or social characteristics promoted by the financial product.

**#20ther** includes the remaining investments of the financial product which are neither aligned with the environmental or social characteristics, nor are qualified as sustainable investments.

The category #1 Aligned with E/S characteristics covers:

- The sub-category **#1A Sustainable** covers sustainable investments with environmental or social objectives.
- The sub-category **#1B Other E/S characteristics** covers investments aligned with the environmental or social characteristics that do not qualify as sustainable investments.

Good governance practices include sound management structures, employee relations, remuneration of staff and tax compliance.



Asset allocation describes the share of investments in specific assets.

Taxonomy-aligned activities are expressed as a share of:

- turnover reflecting the share of revenue from green activities of investee companies
- capital
   expenditure
   (CapEx) showing
   the green
   investments made
   by investee
   companies, e.g. for
   a transition to a
   green economy.
- operational
   expenditure
   (OpEx) reflecting
   green operational
   activities of
   investee
   companies.

How does the use of derivatives attain the environmental or social characteristics promoted by the financial product?

For asset-based derivatives, the Investment Manager subjects the asset to all relevant ESG screenings. The ESG screenings depend on the nature of the asset.

If it is impossible to determine the ESG quality of the underlying asset because of its nature (e.g., currency forwards for hedging purposes), the Investment Manager assesses the ESG credentials of a derivative contract counterparty. If a counterparty is a subsidiary without separate ESG reporting scheme, the ESG characteristics of a parent company apply. The Fund does not engage in derivatives with financial institutions which do not meet the Investment Manager's ESG criteria. To qualify as eligible counterparty, a financial institution must meet at least two of the following criteria:

- MSCI ESG rating of BBB or above or in absence of MSCI rating, being above industry average rating as judged by alternative third party ESG data providers;
- Signatory to the Equator Principles;
- Signatory to Task Force on Climate-Related Financial Disclosures;
- Is committed to set a SBTi Target.



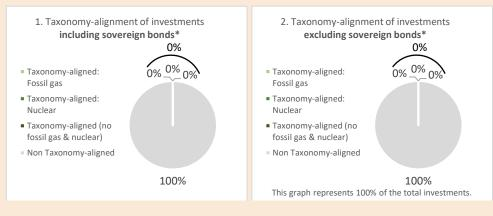
## To what minimum extent are sustainable investments with an environmental objective aligned with the EU Taxonomy?

The Fund does not commit to make sustainable investments with an environmental objective aligned to the EU Taxonomy and so the minimum for the Fund is 0%

Does the financial product invest in fossil gas and/or nuclear energy related activities that comply with the EU Taxonomy<sup>115</sup>?

|   | Yes: |               |                   |
|---|------|---------------|-------------------|
|   |      | In fossil gas | In nuclear energy |
| X | No   |               |                   |

The two graphs below show in green the minimum percentage of investments that are aligned with the EU Taxonomy. As there is no appropriate methodology to determine the Taxonomy-alignment of sovereign bonds\*, the first graph shows the Taxonomy alignment in relation to all the investments of the financial product including sovereign bonds, while the second graph shows the Taxonomy alignment only in relation to the investments of the financial product other than sovereign bonds.



\* For the purpose of these graphs, 'sovereign bonds' consist of all sovereign exposures

gas include limitations on emissions and switching to renewable power or low-carbon fuels by the end of 2035. For nuclear energy, the criteria include comprehensive safety and waste management rules. **Enabling activities** directly enable other activities to make a substantial contribution to an environmental objective. **Transitional** activities are activities for which low-carbon alternatives are not yet available and among others have greenhouse gas emission levels corresponding to the best performance.

To comply with the

EU Taxonomy, the

criteria for fossil

<sup>&</sup>lt;sup>115</sup> Fossil gas and/or nuclear related activities will only comply with the EU Taxonomy where they contribute to limiting climate change ("climate change mitigation") and do not significantly harm any EU Taxonomy objective - see explanatory note in the left hand margin. The full criteria for fossil gas and nuclear energy economic activities that comply with the EU Taxonomy are laid down in Commission Delegated Regulation (EU) 2022/1214.

are
sustainable
investments with an
environmental
objective that do
not take into
account the criteria
for environmentally
sustainable
economic activities
under the EU
Taxonomy.

Reference

indexes to

the financial product attains the environmental or

social

benchmarks are

measure whether

characteristics that they promote.

What is the minimum share of investments in transitional and enabling activities? The Fund does not commit to making sustainable investments in transitional and enabling activities and so the minimum for the Fund is 0%



What is the minimum share of sustainable investments with an environmental objective that are not aligned with the EU Taxonomy?

10%



What is the minimum share of socially sustainable investments?



What investments are included under "#2 Other", what is their purpose and are there any minimum environmental or social safeguards?

The "#2 Other" investments include liquid assets (ancillary liquid assets, bank deposits, money market instruments and money market funds) held for the purposes of servicing the day-to-day requirements of the Fund.

No minimum environmental and/or social safeguards have been put in place.



Is a specific index designated as a reference benchmark to determine whether this financial product is aligned with the environmental and/or social characteristics that it promotes?

No

How is the reference benchmark continuously aligned with each of the environmental or social characteristics promoted by the financial product?

N/A

How is the alignment of the investment strategy with the methodology of the index ensured on a continuous basis?

N/A

How does the designated index differ from a relevant broad market index?

N/A

Where can the methodology used for the calculation of the designated index be found?

N/A



Where can I find more product specific information online?

More product-specific information can be found on the website:

www.franklintempleton.lu/35080

#### Fund Supplement for the Franklin Responsible Income 2029 Fund

This Supplement is dated 14 March 2024.

This Supplement contains information specific to the Franklin Responsible Income 2029 Fund (the "Fund"), a sub-fund of Franklin Templeton Global Funds plc. The Company is an umbrella fund with segregated liability between sub-funds. This Supplement forms part of and should be read in conjunction with the latest Base Prospectus.

Investors should note that an investment in the Fund should not constitute a substantial proportion of an investment portfolio and may not be appropriate for all investors.

Prospective investors should refer to the annex to this Supplement regarding the Fund's environmental and / or social characteristics.

**INVESTMENT OBJECTIVE AND POLICIES:** The Fund's investment objective is to generate income while seeking to preserve capital.

The Fund will invest in a diversified portfolio of Euro denominated developed and Emerging Market Country fixed income debt securities, namely, freely transferable promissory notes, debentures, fixed and floating rate bonds, zero coupon bonds, non-convertible notes (i.e. notes which may not be converted into equity securities of the relevant issuer), credit- linked notes, commercial paper, certificates of deposit, and bankers' acceptances; repurchase agreements with debt securities as the underlying instruments (for efficient portfolio management purposes only); STRIPS and inflation indexlinked securities (i.e. securities adjusted periodically according to the general movements of inflation in the country of issue, please see the section of the Base Prospectus entitled "Inflation Protected Securities"); denominated in Euros, issued by sovereign, quasi-sovereign, supranational and corporate issuers that are listed or traded on Regulated Markets. The Fund may invest up to 30% of its Net Asset Value in debt securities issued by Emerging Market Countries. The debt securities in which the fund will invest will primarily be non-convertible in nature.

The strategy seeks to generate income over a defined period whilst minimizing single credit issuer risk by building a well-diversified portfolio. Securities are selected with a goal of maintaining a prudent level of diversification among sectors and issuers where the Investment Manager believes there are attractive fundamentals, specifically that securities possess attractive yields relative to the Investment Manager's fundamental view of the underlying credit and the overall level of yields available in the market and that their creditworthiness is deemed sufficient to make income payments and return principal at maturity. The Fund will pursue its investment objective and policy for a period of [five] years following its launch (the "Maturity Date"). Whilst the Fund seeks to preserve capital and return the Net Asset Value of the Shares at the end of the maturity period may be less than the Net Asset Value at the time of the original investment as a consequence of the Funds distribution policy, the Fund's costs or market movements.

The Fund will invest at least 60% of its Net Asset Value in the debt securities set out within paragraph two and rated above BBB- by S&P, above Baa3 by Moody's or above BBB- by Fitch or, if unrated, deemed to be of comparable quality by the Investment Manager while also aiming to achieve an average credit rating of Investment Grade. The Fund will only buy debt securities set out within paragraph two rated at least B- by S&P, B3 by Moody's or B- by Fitch or, if unrated, deemed to be of comparable quality by the Investment Manager. The Investment Manager, through its own proprietary credit selection process, will determine the credit quality of unrated debt securities and how they compare against debt securities that are rated by the established credit rating agencies.

The Investment Manager's proprietary credit selection process involves research on the issuers of the relevant debt securities, relying on a combination of financial statement analysis and direct contact with company management (to assess non-financial factors, including ESG issues), which over time can impact the default risk and risk/return expectations of the issuers of the debt securities in which the Investment Manager invests. Through this research the Investment Manager determines the credit quality of each issuer and unrated debt security.

The Fund may invest up to 10% of its Net Asset Value in debt securities rated B- by S&P, B3 by Moody's or B- by Fitch (including sub-categories or gradations therein). The continued holding of a security downgraded below its rating at the time of purchase will be evaluated on a case by case basis. As a

result, the Fund may from time to time hold up to 40% of the Net Asset Value in debt securities that are rated below investment grade fixed income transferable securities.

The nature of the Fund's investment objective and policy means that the risk profile of the Fund may vary over time. The Fund may be invested and/or exposed to the various risks inherent in a portfolio of below-investment grade fixed income transferable securities. As the securities are redeemed and as the Maturity Date approaches, the nature of the risks associated with the portfolio may change and the Fund's exposure to risk may decrease due to a higher allocation in cash as the Fund matures. The Fund's risk profile may therefore change significantly between its launch date and Maturity Date.

The Fund may also purchase convertible securities (excluding contingent convertible securities) and other hybrid bond securities up to a maximum of 10% of its Net Asset Value. Such convertible securities will not embed derivatives.

The Fund may invest in Money Market Instruments including in money market UCITS or eligible collective investment schemes within the meaning of Regulation 68(1)(e) of the UCITS Regulations denominated in Euros. Investments made in units or shares of UCITS and / or eligible collective investment schemes may not in aggregate exceed 10% of the Net Asset Value of the Fund and to the extent such investment are listed or traded they must be listed or traded on a Regulated Market.

The Fund may also invest in certain types of derivatives, as described in the "Investment Techniques and Instruments and Financial Derivative Instruments" section in the Base Prospectus, but only for efficient portfolio management purposes. These types of derivatives include options, futures, options on futures and forward currency exchange contracts. The Fund may be leveraged as a result of investment in derivatives. However, in accordance with the UCITS Regulations, the Fund will not be leveraged in excess of 100% of its Net Asset Value (as calculated using the commitment approach).

ENVIRONMENTAL, SOCIAL AND GOVERNANCE FACTORS: The Fund employs a proprietary environmental, social and governance (ESG) rating methodology with the aim to avoid investment in issuers that are lagging in the transition to support a low-carbon economy. The ESG rating methodology is applied to at least 90% of issuers present in the Fund's portfolio and is binding for the portfolio construction. In relation to corporate issuers, the Fund uses a combination of external and internal data inputs to determine 'climate transition performance' (i.e. the extent to which an issuer is responding to the threat of climate change, for example by engaging in a combination of decarbonisation of products and services, establishing low or no emissions infrastructure, and reducing or eliminating reliance on fossil fuels, including revenue generated from fossil fuels), including but not limited to issuers' direct emissions trajectory relative to peers, decarbonisation of product and services portfolio, and the assessment of opportunities in clean technology and energy. In relation to government and governmentrelated issuers, the Fund uses a combination of data inputs to determine 'climate transition performance', including but not limited to issuers' environmental risk exposure and environmental risk management. These include data relating to energy resource management, resource conservation, water resource management, environmental performance, management of environmental externalities. energy security risk, productive land and mineral resources, vulnerability to environmental events and environmental externalities. The Fund is not permitted to invest in sovereign bonds issued by countries that have insufficient scoring according to the Freedom House Index, or those with an ESG rating of CCC according to MSCI. ESG factors are an important component of the Fund's corporate credit research process, combining bottom-up fundamental credit analysis with a review of any material ESG factors to arrive at a holistic assessment of credit strengths, weaknesses and potential risks. The Investment Managers' analysts may work with issuers presenting specific carbon emissions, water and wastewater issues so as to improve the risk management they apply in these areas.

Across the entire portfolio, the Fund shall not invest in issuers that:

- Repeatedly and seriously violate the United Nations Global Compact principles, the UN Guiding Principles on Business and Human Rights, and the OECD Guidelines for Multinational Enterprises, such as:
  - Protection of international human rights
  - No complicity in human rights violations
  - o Respect for freedom of association and the right to collective bargaining
  - Elimination of forced labour
  - Abolition of child labour

- Elimination of discrimination in respect of employment and occupation
- Precautionary principle in dealing with environmental problems / approach to environmental challenges
- Promoting greater environmental awareness / responsibility
- Development and dissemination / diffusion of environmentally friendly technologies
- Working / Standing up against corruption in all its forms
- "Not Free" status according to the Freedom House Index for sovereign issuers (https://freedomhouse.org) (PAII 16).
- Manufacture controversial weapons those that are defined as being indiscriminate; or those that manufacture components intended for use in such weapons'
- Derive more than 5% of their revenue from production of conventional weapons.
- Manufacture tobacco or tobacco products; or those that derive revenue from such products that exceeds the Investment Managers' thresholds (5%).
- Derive more than 5% of their revenue from gambling or adult entertainment.
- Derive more than 5% of their revenue from the mining of thermal coal and its sale to external parties.
- Derive unacceptable levels of revenue (5%) from the most polluting fossil fuels.
- Exceed the Investment Manager's tolerance levels for fossil fuels (30%) or thermal coal (5%)
  used to generate electricity or lack ambitions decarbonization targets for electricity
  generation.
- Negatively affect biodiversity-sensitive areas
- Score an ESG rating of CCC (In the absence of a credible, off-the shelf ESG rating or where a
  material dispute exists, the Investment Manager may provide substantiation regarding why a
  security is mis-rated. This will need to be ratified / agreed by Head of Credit Research & the
  ESG team).

If an existing holding breaches the ESG guidelines after the time of purchase, the investment manager will divest of that security within 90 days.

As a result, the Fund uses a selectivity approach in order to exclude from its portfolio issuers that score in the bottom 20% of each respective investment universe.

**TAXONOMY REGULATION:** The Fund promotes environmental characteristics and is classified as an Article 8 pursuant to the Sustainable Finance Disclosure Regulation ((EU) 2019/2088).

The investments underlying the Fund do not take into account the EU criteria for environmentally sustainable economic activities, including enabling or transitional activities, within the meaning of the Taxonomy Regulation at this time and, therefore, the proportion of investments that qualify as environmentally sustainable economic activities under the Taxonomy Regulation is zero. However, in line with its ESG methodology, the Fund may hold investments that seek to contribute to climate change mitigation and climate change adaptation.

Investors should note that the "do no significant harm" principle under Taxonomy Regulation applies only to those investments underlying the Fund that take into account the EU criteria for environmentally sustainable economic activities. The investments underlying the remaining portion of the Fund do not take into account the EU criteria for environmentally sustainable economic activities under the Taxonomy Regulation.

**INVESTMENT PROCESS:** The Investment Manager's investment process relies primarily on bottomup, fundamental credit analysis. The Investment Manager's research aims to minimize default risk by identifying securities relating to issuers with strong fundamentals (such as assets and liabilities, returns on shareholder equity, and overall profitability), and securities offering sustainable cashflows, and attractive yields. The intention is that bonds are held to maturity to minimize reinvestment risk. The credit research process firstly screens out smaller and less liquid credits from the Fund's investment universe and then credits deemed unlikely to offer attractive valuations or fundamentals. This process allows credit analysts to focus their time and efforts on analysing the subset of issuers and securities the Investment Manager believes are most likely to contribute to meeting the Fund's investment objectives.

A variety of factors have the potential to be material in assessing credit risk when deciding whether to invest in a company. The Investment Manager's credit research process looks to incorporate the impact of multiple financial and non-financial factors that over time can impact the default risk and risk/return expectations of the companies in which the Fund invests.

The Investment Manager produces and maintains detailed financial models and analysis of each company's financial structure, earnings and cash flow projections, business and financial risk factors, and any other pertinent company information to form a view of a company's creditworthiness and default risk. The Investment Manager conducts sensitivity analyses on their forecasts to assess the sustainability of the cash flows through different market environments.

ESG considerations or sovereign credit risk may be an important input for some bond issuers and less relevant for others, and its importance will be weighted accordingly. Quality of the management team based on past behaviour, the company's position in its industry sector, industry dynamics, and the issuer's capital structure (and its ability to provide downside asset protection) are also evaluated.

The Investment Manager's fundamental credit analysis therefore encompasses a variety of perspectives:

- Management team: The Investment Manager evaluates the quality of the company's
  management team based on past behaviour, including implementation of corporate strategy,
  and their track record of, for example, managing growth through acquisitions versus organic
  growth, and to develop expectations related to factors such as dividends and leverage.
- Strategic positioning and industry dynamics: The Investment Manager analyses the company's industry sector, looking at trends in the context of the overall economic cycle, barriers to entry, regulatory and environmental risks and opportunities, and each company's competitive positioning within the sector.
- View on sovereign: Working with our developed and emerging market sovereign analysts, the Investment Manager evaluates macroeconomic fundamentals in each issuer's country of risk.
   The Investment Manager also seeks to understand the linkages between sovereign and corporate credit risk.
- Downside asset protection: To assess the sustainability of cash flows, the Investment Manager
  conducts sensitivity analyses on earnings and cash flow projections to identify the extent of
  performance decline a company can weather before they are unable to meet their obligations.
  The Investment Manager also evaluates the issuer's capital structure and stress-test the market
  value of collateral on secured debt to evaluate the level of downside protection—collateral
  liquidation is important to recovery value.

This Fund has been designed for Shareholderswho will invest in the Fund and will hold Shares in the Fund until the Maturity Date. Beforethe Fund's Maturity Date, a communication will be sent to all Shareholders of the Fund to set out the options available to them (set down in (i) and (ii) below) and the date at which the Fund will be liquidated (the "Fund's Liquidation Notice".

On the Maturity Date, Shareholders may either: (i) redeem their Shares in the Fund at the prevailing Net Asset Value per Share; or (ii) remain in the Fund for a maximum of a further 30 days, unless notified otherwise (the "Post-Investment Period"). During the Post-Investment Period, the Fund shall hold up to 100% of its net assets in cash, ancillary liquid assets, bank deposits, Money Market Instruments (i.e., means money market instruments that fall within one of the categories listed in Section A.1. of Schedule II of the Base Prospectus) and money market funds. The net proceeds of liquidation will be distributed among Shareholders of the Fund, within the settlement period disclosed in the Fund's Liquidation Notice, after the conclusion of the Post-Investment Period.

Shareholders may redeem their Shares in the Fund at any time, including during the Post-Investment Period. Shareholders will be notified via notice on Franklin Templeton website of the Maturity Date, Post-Investment Period of the Fund as well as the compulsory redemption procedure.

The Investment Manager may begin liquidating all or a portion of the Fund's portfolio through opportunistic sales within a reasonable period prior to the Maturity Date taking into account market conditions and other relevant factors (the "wind-down period"). During the wind-down period, the Fund may deviate from its investment strategy by retaining some or all of the proceeds of any portfolio sales in cash or reinvesting any such proceeds in securities which the Investment Manager believes will provide adequate liquidity upon termination of the Fund.

Notwithstanding the fact that this Fund has been designed for investors who will invest in the Fund and will hold Shares in the Fund until the Maturity Date, Shareholders may request that Shares be redeemed in advance of the Maturity Date in accordance with the section of this Supplement entitled "**Key Information for Buying, Selling, Switching and Converting Shares**". However, in circumstances that investor(s) hold Shares in the Fund until the Maturity Date and any of the Fund's investments become less liquid on the Maturity Date, an investor will receive the available proceeds of the prevailing Net Asset Value per Share in respect of the liquidation of the Fund on or around the Maturity Date. The portion of the proceeds related to any such less liquid investments will be paid to investors in one payment at a later date upon realisation of the sale or maturity of such investments.

Investors should be aware that the Net Asset Value of the Fund at the Maturity Date may be less than the Net Asset Value of the Fund at the time of the initial investment as a consequence of market movements that might occur between the Initial Offer Period of the Fund and its Maturity Date.

The nature of the Fund's investment objective and policy means that the risk profile of the Fund may vary over time. The Fund may be invested and/or exposed to the various risks inherent in a portfolio of below-investment grade fixed income transferable securities. As the securities are redeemed and as the Maturity Date approaches, the nature of the risks associated with the portfolio may change and the Fund's exposure to risk may decrease due to a higher allocation in cash as the Fund matures. The Fund's risk profile may therefore change significantly between its launch date and Maturity Date.

If within 90 days of the launch of the Fund, the Net Asset Value of the Fund has not reached an amount which would allow the Fund to invest in accordance with its investment objective, the Directors may at their discretion determine that the Fund will not proceed and will be terminated, and investors redeemed, in accordance with the provisions of this Prospectus.

**INVESTMENT RESTRICTIONS:** The Fund's investments will be limited to investments permitted by the UCITS Regulations as set out in the Base Prospectus under the heading "**Investment Restrictions**". More information on the types of equity, fixed income and other eligible investments which an Underlying Fund may purchase are set out in the Base Prospectus under the heading "**Risk Factors**".

**BENCHMARK:** The Fund does not have a benchmark index. The Fund is actively managed. The Investment Manager has discretion in selecting investments within the Fund's objective and investment policies.

FUND CATEGORY: Fixed Income Fund.

**PROFILE OF A TYPICAL INVESTOR:** The Fund could be a suitable investment for investors who are willing to hold Shares until the Maturity Date and who seek a diversified investment across a number of markets and desire for income generation through exposure to debt securities.

#### **RISK PROFILE AND KEY RISKS:**

- Debt Security Risk
- Credit Risk
- Risk of Investing in High Yield Securities
- Interest Rate Risk
- Investment Risk
- Market Liquidity & Volatility
- Emerging Market Risk
- Custody and Settlement Risks
- Derivatives Risks
- Prepayment and Reinvestment Risk
- Risk of Convertible Securities
- Risk of Investing in Government Securities

- Sustainability Risk
- Eurozone Risk

**INVESTMENT MANAGER:** Franklin Templeton Investment Management Limited

**BASE CURRENCY OF FUND: Euro.** 

# INFORMATION ON PURCHASING OR SELLING SHARES OF THE FUND SHARE CLASS TYPES:

|                                       | Class A             | Class D                 | Class K                 | Class X            |
|---------------------------------------|---------------------|-------------------------|-------------------------|--------------------|
| Accumulating Share                    |                     |                         |                         |                    |
| Classes                               | Yes                 | Yes                     | Yes                     | Yes                |
| Distributing Share Classes            |                     |                         |                         |                    |
| (Expenses from Income) <sup>116</sup> | Yes                 | Yes                     | Yes                     | Yes                |
| (Expenses nom moome)                  | res                 | res                     | res                     | res                |
| Frequency of Dividend                 |                     |                         |                         |                    |
| Declarations                          |                     |                         |                         |                    |
|                                       |                     |                         |                         |                    |
| Daily                                 |                     |                         |                         |                    |
| Monthly                               | ✓                   | <b>✓</b>                | ✓                       | <b>✓</b>           |
| Quarterly                             | ✓                   | ✓                       | ✓                       | ✓                  |
| Semi-Annually                         | <b>√</b>            | ✓                       | ✓                       | <b>√</b>           |
| Annually                              | <b>√</b>            | <b>✓</b>                | ✓                       | <b>√</b>           |
| •                                     |                     |                         |                         | <del> </del>       |
| Distributing Plus (e) Share Classes   |                     |                         |                         |                    |
| (Expenses charged to                  | Yes                 | Yes                     | Yes                     | Yes                |
| Capital)                              |                     |                         |                         |                    |
| Frequency of Dividend                 |                     |                         |                         |                    |
| Declarations                          |                     |                         |                         |                    |
|                                       |                     |                         |                         |                    |
| Daily                                 |                     |                         |                         |                    |
| Monthly                               | ✓                   | ✓                       | ✓                       | ✓                  |
| Quarterly                             | ✓                   | ✓                       | ✓                       | <b>√</b>           |
| Semi-Annually                         | ✓                   | <b>✓</b>                | ✓                       | <b>✓</b>           |
| Annually                              | <b>√</b>            | <b>✓</b>                | <b>√</b>                | <b>✓</b>           |
|                                       |                     |                         |                         |                    |
| Distributing Plus Share<br>Classes    |                     |                         |                         |                    |
| (Target Distribution)                 | Yes                 | Yes                     | Yes                     | Yes                |
| (Target Distribution)                 |                     |                         |                         |                    |
| Frequency of Dividend                 |                     |                         |                         |                    |
| Declarations                          |                     |                         |                         |                    |
| Daily                                 |                     |                         |                         | +                  |
| -                                     | <u> </u>            | <b>/</b>                | <b>√</b>                | <b> </b>           |
| Monthly                               | ·                   |                         |                         |                    |
| Quarterly                             | ✓                   | <b>✓</b>                | ✓                       | <b>✓</b>           |
| Semi-Annually                         | ✓                   | <b>√</b>                | ✓                       | <b>√</b>           |
| Annually                              | ✓                   | <b>√</b>                | ✓                       | <b>√</b>           |
| Currency Denomination                 | For each share clas | s we offer the currency | denominations as listed | d in the following |
| ,                                     | "Currency Denomi    | nations on Offer" sec   | ction below.            |                    |

**CURRENCY DENOMINATIONS ON OFFER:** Euro (€); US Dollar (USD); Pound sterling (GBP); Singapore dollar (SGD); Hong Kong dollar (HKD); Australian Dollar (AUD)

<sup>&</sup>lt;sup>116</sup> For Distributing Share Classes (Expenses from Income), the Fund aims to retain a buffer (a percentage of net investment income)that the Investment Manager is looking to accrue during the distribution periods, which portion (or any residual part of it), shall be distributed at the Fund's Maturity if still available. A buffer may not be available in case these accruals are being used to help mitigate the impact of a credit event or a default within the Fund.

#### FEES AND EXPENSES1:

|  | Class A | Class D | Class K | Class X |
|--|---------|---------|---------|---------|
| Initial Charge (Maximum)                     | 1.00%   | N/A     | 1.00%   | N/A     |
| Contingent Deferred Sales Charges            | N/A     | N/A     | 1.00%²  | N/A     |
| Management Fee<br>(per annum)                | 0.60%   | 1.15%   | 0.60%   | 0.20%   |
| Shareholder Services Fee (per annum)         | N/A     | N/A     | N/A     | N/A     |
| Administration and Custodian Fee (per annum) | 0.15%   | 0.15%   | 0.15%   | 0.15%   |
| Annual Supplementary Distribution Fee        | None    | None    | 0.20%   | None    |

<sup>&</sup>lt;sup>1</sup> For each category of fees and charges, the figures shown represent the maximum that may be charged as a percentage of the Net Asset Value. For more information on these and other fees and charges that are borne by the Fund and the Share Classes, please see the "Fees and Expenses" section of the Base Prospectus.

<sup>&</sup>lt;sup>2</sup> A contingent deferred sales charge ("CDSC") may be imposed on the redemption proceeds paid to a Shareholder that redeems class K Shares within the first 5 years, after the Shareholder's purchase of such Shares. The CDSC will decrease by 0.20% per annum in accordance with the below table:

| Year since Purchase<br>Payment was made | CDSC for<br>Class K Shares |
|---|----------------------------|
| First                                   | 1.00%                      |
| Second                                  | 0.80%                      |
| Third                                   | 0.60%                      |
| Fourth                                  | 0.40%                      |
| Fifth                                   | 0.20%                      |

#### MINIMUM INITIAL AND SUBSEQUENT SUBSCRIPTION AMOUNTS:

The minimum initial and subsequent investment per Shareholder in Shares of the Fund are set out in Schedule VII of the Base Prospectus. Unless otherwise indicated, the minimums indicated apply for each Fund offering the relevant Share Class.

For more information on distribution types and currency transaction methods that are employed by the Fund and the Share Classes, please see the section of the Base Prospectus entitled "Buying, Selling, Switching and Converting Shares".

#### **SHARE CLASS RESTRICTIONS:**

Class X Shares are available to Distributors, dealers or other intermediaries who have qualifying terms of business arrangements with a Distributor or dealer, or at the discretion of the Distributor or dealer.

For more information on these and other fees and charges that are borne by the Fund and the Share Classes, please see the section of the Base Prospectus entitled "Fees and Expenses".

Prospective investors should consult with their legal, tax and financial advisers in relation to which Share Class would best suit their investment needs.

#### KEY INFORMATION FOR BUYING, SELLING, SWITCHING AND CONVERTING SHARES:117\*

Dealing Deadline: Up to 4.00 pm New York (Eastern Time) in the United States on the

relevant Dealing Day.

Valuation Point: 4.00 pm in New York (Eastern Time) in the United States on the relevant

Dealing Day.

Determination of Net Asset Value:

Investments in collective investment schemes shall be valued on the basis of the latest available redemption price for the shares or units in the collective investment scheme. All other assets will be valued in

accordance with the Base Prospectus.

Settlement: Unless otherwise agreed with the Administrator, settlement for

subscriptions for Shares made by direct application by an investor to the Administrator or through an authorized Dealer is due in immediately cleared funds within three Business Days after the relevant Dealing Day. Settlement for redemptions of Shares for each Fund will normally be made within three Business Days from receipt by the Administrator of correct

redemption documentation.

**Dealing Day:** Such Business Day or Business Days as the Directors from time to time

may determine, provided that, unless otherwise determined and notified in advance to Shareholders, each Business Day shall be a Dealing Day and provided further that there shall be at least two Dealing Days per month which take place at regular intervals. A Business Day is a day on which the London retail banks are open for normal business or any such

other day as the Directors may determine.

Business Day: A day on which the London retail banks are open for normal business or

any such other day as the Directors may determine.

Subscriptions, Redemptions and Exchanges:

See the section of the Base Prospectus entitled "Buying, Selling, Switching and Converting Shares" for detailed information with regard to placing orders to subscribe, redeem and exchange shares of the Fund.

Initial Offer Period: For each new Share Class offered by the Fund, the initial offer period shall

begin at 9.00 am (Irish time) on 15 March 2024 and shall end at 4.00 pm New York (Eastern Time) in the United States on 23 September2024 and for any unlaunched Share Class offered by the Fund, the Initial Offer Period shall end at 4.00 pm New York (Eastern Time) in the United States on 23 September 2024 or such other date as the Directors may determine,

in accordance with the requirements of the Central Bank.

Initial Offer Price: See the section of the Base Prospectus entitled "Initial Offer Period and

Initial Offer Price" for detailed information with regard to the Initial Offer

Price of Shares of the Fund.

Irish Stock Exchange

Listing:

None of the Shares of the Fund are currently listed on the Irish Stock

Exchange.

<sup>&</sup>lt;sup>117</sup> See the Base Prospectus for more detailed information

Sustainable investment means an investment in an economic activity that contributes to an environmental or social objective, provided that the investment does not significantly harm any environmental or social objective and that the investee companies follow good governance practices.

a classification system laid down in Regulation (EU) 2020/852, establishing a list of environmentally sustainable economic activities. That Regulation does not lay down a list of socially sustainable economic activities. Sustainable investments with an environmental objective might be aligned with the

Taxonomy or not.

The **EU Taxonomy** is

Sustainability indicators measure how the environmental or social characteristics promoted by the financial product are attained.

Product name: Franklin Responsible Income 2029 Fund Legal entity identifier: 254900HN2FBZVQ2RSC08

#### Environmental and/or social characteristics

| Doe | Does this financial product have a sustainable investment objective?   |     |                       |   |  |  |
|-----|--|-----|-----------------------|---|--|--|
| ••  | Yes  | • • | ×                     | No  |  |  |
|     | It will make a minimum of sustainable investments with an environmental objective:%  in economic activities that qualify as environmentally sustainable under the EU Taxonomy  in economic activities that do not qualify as environmentally sustainable under the EU Taxonomy | X   | ch<br>its<br>ha<br>su | aracteristics and while it does not have as objective a sustainable investment, it will we a minimum proportion of 11% of stainable investments  with an environmental objective in economic activities that qualify as environmentally sustainable under the EU Taxonomy  with an environmental objective in economic activities that do not qualify as environmentally sustainable under the EU Taxonomy  with a social objective |  |  |
|     | It will make a minimum of sustainable investments with a social objective:%  |     |                       | omotes E/S characteristics, but will not e any sustainable investments  |  |  |

## What environmental and/or social characteristics are promoted by this financial product?

The environmental and/or social characteristics promoted by the Fund are:

- promoting the transition to a low-carbon economy by avoiding investments in issuers that are lagging in the transition; and
- implementing negative screens as part of its investment process, as further detailed in the Investment Strategy section of this annex..

Moreover, the Fund has a minimum allocation of 10% of its portfolio to sustainable investments in economic activities that contribute to environmental objectives and a minimum allocation of 1% of its portfolio to sustainable investments in economic activities that contribute to social objectives.

The Fund uses a variety of ways to assess its environmental and/or social performance, but does not use a reference benchmark to which it aligns the environmental and/or social characteristics that the Fund promotes

What sustainability indicators are used to measure the attainment of each of the environmental or social characteristics promoted by this financial product?

The sustainability indicators used to measure the attainment of each environmental or social characteristic promoted by the Fund are:

- 1. Percentage of investments ingreen bonds;
- 2. Percentage of investments in social bonds;
- 3. Percentage of investments in sustainability bonds;

- 4. Percentage of investments in bonds issued by best-in-class issuers ("Environmental Champions");
- 5. Percentage of investment in issuers having exposure to, or tying with excluded sectors and additional exclusions further described in the investment strategy section of this annex;
- 6. Exposure to the Principle Adverse Impact (PAI) indicators; and
- 7. List of issuers, with which the Investment Manager engages.

# What are the objectives of the sustainable investments that the financial product partially intends to make and how does the sustainable investment contribute to such objectives?

The objective of the sustainable investments is, amongst others, to fund and promote:

- a) the efficient use of energy, raw materials, water, and land;
- b) the production of renewable energy;
- the reduction of waste, and greenhouse gas (GHG) emissions, and lower impact of economic activities on biodiversity;
- d) the development of a circular economy;
- e) tackling inequalities and fostering social cohesion;
- f) social integration;
- g) good labour relations; or
- h) investments in human capital, including disadvantaged communities.

The Fund's sustainable investments include a minimum allocation of 10% of its portfolio to sustainable investments in economic activities that contribute to environmental objectives.

This is achieved by investing in bonds labelled as "green" or in any other securities whose:

- A) proceeds are used on eligible environmental projects;
- B) framework adheres to international standards (including but not limited to, the International Capital Market Association (the "ICMA") Green Bond Principles, future European Union Green Bond Standard (the "EU GBS")); and
- C) issuers do not significantly harm other environmental and social objectives while demonstrating good governance practices.

The use of proceeds for these bonds is clearly defined and aligned with the objectives above.

Additionally, the Fund commits to include a minimum allocation of 1% of its portfolio to sustainable social activities. This is achieved by investing in bonds labelled as "social" or in any other securities, whose:

- A) proceeds are used on eligible social projects;
- B) framework adheres to international standards (including but not limited to, ICMA Social Bond Principles); and
- C) issuers do not significantly harm other environmental and social objectives while demonstrating good governance practices.
- How do the sustainable investments that the financial product partially intends to make, not cause significant harm to any environmental or social sustainable investment objective?

The Investment Manager uses proprietary data tools and qualitative research to ensure alignment with the Do No Significant Harm (DNSH) principle across the portfolio.

Corporate issuers are monitored using the Principle Adverse Impact Risk App ("PAI Risk App"). The PAI Risk App uses data from MSCI to identify issuers involved in harmful economic activities and/or controversies. Issuers deemed to violate PAI #7 (activities negatively affecting biodiversity-sensitive areas), #10 (violation of the UN Global Compact principles and the principles of the OECD Guidelines for Multinational Enterprises), and #14 (exposure to controversial weapons) are excluded from the Fund's investment universe.

The Investment Manager also uses the Energy and Environmental Transition Index ("EETI") which ranks the remaining issuers in the Fund's investment universe according to their GHG emissions and intensity. Issuers falling within the bottom 20% of their peer groups with respect to PAI #1 (GHG emissions) and #3 (carbon footprint) (for corporates) and PAI #15 (GHG intensity) (for sovereigns) are excluded from the investment universe.

Additionally, sovereign issuers are subjected to tests based on their political liberties (PAI #16) and/or corruption.

When deploying funds to sustainable investments, especially with regards to the commitment to11% of the Net Asset Value (NAV) in keeping with environmental and social objectives, the Investment Manager applies additional qualitative assessment (based on internal research or on external second party opinion) of the issuer's and of the projects' DNSH eligibility.

— How have the indicators for adverse impacts on sustainability factors been taken into account?

Adverse impact indicators, including PAIs and other data points deemed by the Investment Manager as proxies for adverse impact, are used to:

- a. remove issuers that are considered to do significant harm from the portfolio; and
- inform the Investment Manager about the risk associated with adverse impact and take appropriate action – that includes due diligence, qualitative scrutiny and/or engagement (for details of an engagement see sections "Principal Adverse Impact" and "Investment Strategy" of the Fund of this annex).

While assessing eligible green and social bonds, the Investment Manager reviews and documents the materiality of relevant PAIs for the project as well as how the project's implementation affects the issuer's overall PAIs outlook.

For example, while investing in a green bond whose use of proceeds targets development of renewable energy sources, (e.g. solar/PV panels), the Investment Manager ascertains that financed projects score well on PAIs linked to GHG emissions.

How are the sustainable investments aligned with the OECD Guidelines for Multinational Enterprises and the UN Guiding Principles on Business and Human Rights? Details:

For bonds issued by sovereign countries, the Organisation for Economic Cooperation and Development (the "OECD") Guidelines for Multinational Enterprises and the United Nations Guiding Principles on Business and Human Rights are not applicable to such investments. For bonds issued by corporate issuers, the sustainable investments are aligned with the OECD Guidelines for Multinational Enterprises and the UN Guiding Principles on Business and Human Rights.

Alignment is monitored using data from MSCI. Breaches identified by these service providers are flagged in the investment compliance system for subsequent investigation by the Investment Manager.

Principal adverse impacts are the most significant negative impacts of investment decisions on sustainability factors relating to environmental, social and employee matters, respect for human rights, anticorruption and antibribery matters.

Where due diligence proves that the issuer is not aligned with OECD Guidelines for Multinational Enterprises and the UN Guiding Principles on Business and Human Rights, it is deemed uninvestable.

The EU Taxonomy sets out a "do not significant harm" principle by which Taxonomy-aligned investments should not significantly harm EU Taxonomy objectives and is accompanied by specific EU criteria.

The "do no significant harm" principle applies only to those investments underlying the financial product that take into account the EU criteria for environmentally sustainable economic activities. The investments underlying the remaining portion of this financial product do not take into account the EU criteria for environmentally sustainable economic activities.

Any other sustainable investments must also not significantly harm any environmental or social objectives.



## Does this financial product consider principal adverse impacts on sustainability factors?

Yes, PAI indicators are considered for the purpose of:

- (i) identifying issuers deemed to be "Best-in-class";
- (ii) restricting the Fund's investment universe; and
- (iii) guiding thematic engagement.

#### Identifying Best-in-class issuers

The Fund invests in bonds issued by corporates and sovereigns deemed by the Investment Manager to be "Environmental Champions". "Environmental Champions" are identified using two proprietary ESG rankings:

- The EETI ranks sovereign issuers energy efficiency, natural capital conservation, renewable energy performance, using various data points, including GHG Intensity (emissions normalized by gross domestic product, CO2e/GDP).
- The ESG Credit App ranks corporate issuers by their GHG emissions and GHG intensity using various data points such as scope 1 and 2 GHG emissions, emitters' historic trajectories.

#### Restricting Fund's investible universe

Sovereign issuers falling within the bottom 20% of the investment universe based on the EETI and corporate issuers falling within the bottom 20% (i.e. climate laggards) based on the ESG Credit App are also excluded from the portfolio.

#### **Guiding thematic engagement**

The Investment Manager commits to engage with 5% of active holdings which are considered as underperformers in terms of their aggregate exposure to applicable mandatory PAI metrics.

More information on how the Fund considered its PAIs may be found in the periodic reporting of the Fund.



#### What investment strategy does this financial product follow?

The Fund employs a proprietary ESG rating methodology with the aim to avoid investment in issuers that are lagging in the transition to support a low-carbon economy. The ESG rating methodology is applied to at least 90% of the Fund's portfolio and is binding for the portfolio construction.

In relation to corporate issuers, the Fund uses a combination of external and internal data inputs to determine 'climate transition performance' (i.e. the extent to which an issuer is responding to the threat of climate change, for example by engaging in a combination of decarbonisation of products and services, establishing low or no emissions infrastructure, and reducing or eliminating reliance on fossil fuels, including revenue generated from

The investment strategy guides investment decisions based on factors such as investment objectives and risk tolerance. fossil fuels), including but not limited to issuers' direct emissions trajectory relative to peers, decarbonisation of product and services portfolio, and the assessment of opportunities in clean technology and energy.

In relation to government and government-related issuers, the Fund uses a combination of data inputs to determine 'climate transition performance', including but not limited to issuers' environmental risk exposure and environmental risk management. These include data relating to energy resource management, resource conservation, water resource management, environmental performance, management of environmental externalities, energy security risk, productive land and mineral resources, vulnerability to environmental events and environmental externalities.

The Fund uses a selectivity approach in order to exclude from its portfolio issuers (corporates and sovereigns) that score in the bottom 20% of its investment universe in terms of these metrics).

In addition to the above, the Fund applies specific ESG exclusions. Across the entire portfolio, the Fund shall not invest in issuers that:

- repeatedly and seriously violate the United Nations Global Compact principles, the UN Guiding Principles on Business and Human Rights, and the OECD Guidelines for Multinational Enterprises;
- have "Not Free" status according to the Freedom House Index<sup>118</sup> for sovereign issuers (<a href="https://freedomhouse.org">https://freedomhouse.org</a>);
- manufacture controversial weapons such as those that are defined as being indiscriminate; or those that manufacture components intended for use in such weapons (PAI #14 (exposure to controversial weapons));
- derive more than 5% of their revenue from production of conventional weapons;
- manufacture tobacco or tobacco products or those that derive revenue from such products that exceeds the Investment Managers' thresholds (5%);
- derive more than 5% of their revenue from gambling or adult entertainment;
- derive more than 5% of their revenue from the mining of thermal coal and its sale to external parties;
- derive unacceptable levels of revenue (5%) from the most polluting fossil fuels;
- exceed the Investment Manager's tolerance levels for fossil fuels (30%) or thermal coal (5%) used to generate electricity or lack ambitions decarbonization targets for electricity generation; and
- negatively affect biodiversity-sensitive areas (PAI #7 (activities negatively affecting biodiversity-sensitive areas).
- score an ESG rating of CCC according to MSCI.

If a security held by the Fund falls under at least one of the above exclusions, the Investment Manager will divest from such security as soon as practicable and at the latest within a period of six months.

What are the binding elements of the investment strategy used to select the investments to attain each of the environmental or social characteristics promoted by this financial product?

The binding elements of the investment strategy are:

- 1. The commitment to invest at least 11% of the Fund's portfolio into sustainable investments, mainly but not limited to, investing in green bonds and social bonds;
- 2. The exclusion of the bottom 20% of the investment universe based on the EETI and ESG Credit App;
- 3. The commitment to engage with the 5% of active holdings which are considered as underperformers in terms of their PAI metrics; and

.

 $<sup>\</sup>underline{^{118}}\ \underline{^{https://freedomhouse.org/countries/freedom-world/scores}}$ 

4. The application of the ESG exclusions further described in the investment strategy section of this annex.

What is the committed minimum rate to reduce the scope of the investments considered prior to the application of that investment strategy?

The Fund excludes from its portfolio issuers that score in the bottom 20% of its investment universe, based on EETI (sovereign issuers) and the ESG Credit App (corporate issuers).

What is the policy to assess good governance practices of the investee companies?

Assessment of good governance is achieved on both quantitative and qualitative levels.

For the quantitative assessment of corporate and sovereign issuers, the issuers not following governance practice are typically determined using data points included into PAI Risk App and are deemed un-investible.

For the qualitative assessment of corporate issuers, the Investment Manager considers governance factors, such as board composition (including but not limited to gender, independence, skill set), governance practices or shareholders protection.

For qualitative analysis of sovereign issuers, the Investment Manager investigates factors such as political liberties, rule of law, government effectiveness, among others.

Issuers not passing PAI Risk App initial test and/or with qualitatively assessed governance deficiencies are deemed un-investible. .

#### What is the asset allocation planned for this financial product?

The Investment Manager employs a binding proprietary ESG methodology which is applied to at least 90% of the Fund's portfolio. The remaining portion (<10%) of the portfolio is not aligned with the promoted characteristics and consists of liquid assets (ancillary liquid assets, bank deposits, money market instruments and money market funds). Out of the Fund's portfolio segment which is aligned with the promoted environmental and/or social characteristics, the Fund undertakes a further commitment to invest a minimum of 11% of its portfolio to sustainable investments, with the portion of investments aligned with environmental and/or social characteristics.

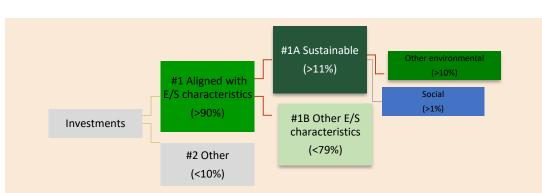
Good governance practices include sound management structures, employee relations, remuneration of staff and tax compliance.



Asset allocation describes the share of investments in specific assets.

Taxonomy-aligned activities are expressed as a share of:

- turnover reflecting the share of revenue from green activities of investee companies
- capital
  expenditure
  (CapEx) showing
  the green
  investments made
  by investee
  companies, e.g. for
  a transition to a
  green economy.
- operational expenditure (OpEx) reflecting green operational activities of investee companies.



**#1** Aligned with E/S characteristics includes the investments of the financial product used to attain the environmental or social characteristics promoted by the financial product.

**#20ther** includes the remaining investments of the financial product which are neither aligned with the environmental or social characteristics, nor are qualified as sustainable investments.

The category #1 Aligned with E/S characteristics covers:

- The sub-category **#1A Sustainable** covers sustainable investments with environmental or social objectives.
- The sub-category **#1B Other E/S characteristics** covers investments aligned with the environmental or social characteristics that do not qualify as sustainable investments.

How does the use of derivatives attain the environmental or social characteristics promoted by the financial product?

For asset-based derivatives, the Investment Manager subjects the asset to all relevant ESG screenings. The ESG screenings depend on the nature of the asset.

If it is impossible to determine the ESG quality of the underlying asset because of its nature (e.g., currency forwards for hedging purposes), the Investment Manager assesses the ESG credentials of a derivative contract counterparty. If a counterparty is a subsidiary without separate ESG reporting scheme, the ESG characteristics of a parent company apply. The Fund does not engage in derivatives with financial institutions which do not meet the Investment Manager's ESG criteria. To qualify as eligible counterparty, a financial institution must meet at least two of the following criteria:

- MSCI ESG rating of BBB or above or in absence of MSCI rating, being above industry average rating as judged by alternative third party ESG data providers;
- Signatory to the Equator Principles;
- Signatory to Task Force on Climate-Related Financial Disclosures;
- Is committed to set a SBTi Target.



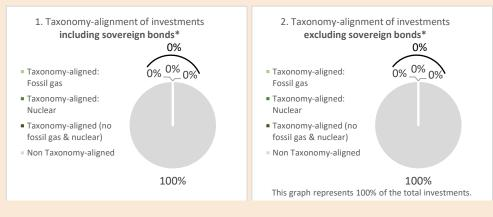
# To what minimum extent are sustainable investments with an environmental objective aligned with the EU Taxonomy?

The Fund does not invest in sustainable investments with an environmental objective aligned with the EU Taxonomy.

Does the financial product invest in fossil gas and/or nuclear energy related activities that comply with the EU Taxonomy<sup>119</sup>?

|   | Yes: |               |                   |
|---|------|---------------|-------------------|
|   |      | In fossil gas | In nuclear energy |
| X | No   |               |                   |

The two graphs below show in green the minimum percentage of investments that are aligned with the EU Taxonomy. As there is no appropriate methodology to determine the Taxonomy-alignment of sovereign bonds\*, the first graph shows the Taxonomy alignment in relation to all the investments of the financial product including sovereign bonds, while the second graph shows the Taxonomy alignment only in relation to the investments of the financial product other than sovereign bonds.



\* For the purpose of these graphs, 'sovereign bonds' consist of all sovereign exposures

Enabling activities directly enable other activities to make a substantial contribution to an environmental objective.

rules.

Transitional activities are activities for which low-carbon alternatives are not yet available and among others have greenhouse gas emission levels corresponding to the best performance.

To comply with the EU Taxonomy, the criteria for fossil gas include limitations on emissions and switching to renewable power or low-carbon fuels by the end of 2035. For nuclear energy, the criteria include comprehensive safety and waste management

<sup>119</sup> Fossil gas and/or nuclear related activities will only comply with the EU Taxonomy where they contribute to limiting climate change ("climate change mitigation") and do not significantly harm any EU Taxonomy objective - see explanatory note in the left hand margin. The full criteria for fossil gas and nuclear energy economic activities that comply with the EU Taxonomy are laid down in Commission Delegated Regulation (EU) 2022/1214.



Reference benchmarks are

indexes to

social

measure whether the financial

product attains the

environmental or

characteristics that

they promote.

What is the minimum share of investments in transitional and enabling activities?

The Fund does not invest in transitional and enabling activities.



What is the minimum share of sustainable investments with an environmental objective that are not aligned with the EU Taxonomy?

10%



What is the minimum share of socially sustainable investments?



What investments are included under "#2 Other", what is their purpose and are there any minimum environmental or social safeguards?

The "#2 Other" investments include liquid assets (ancillary liquid assets, bank deposits, money market instruments and money market funds) held for the purposes of servicing the day-to-day requirements of the Fund.

No minimum environmental and/or social safeguards have been put in place.



Is a specific index designated as a reference benchmark to determine whether this financial product is aligned with the environmental and/or social characteristics that it promotes?

No

How is the reference benchmark continuously aligned with each of the environmental or social characteristics promoted by the financial product?

N/A

How is the alignment of the investment strategy with the methodology of the index ensured on a continuous basis?

N/A

How does the designated index differ from a relevant broad market index?

N/A

Where can the methodology used for the calculation of the designated index be found?

N/A



Where can I find more product specific information online?

More product-specific information can be found on the website:

www.franklintempleton.lu/40441

#### Fund Supplement for the Franklin Responsible Series 3 Fund

This Supplement is dated 28 April 2023.

This Supplement contains information specific to the Franklin Responsible Series 3 Fund (the "Fund"), a sub-fund of Franklin Templeton Global Funds plc. The Company is an umbrella fund with segregated liability between sub-funds. This Supplement forms part of and should be read in conjunction with the latest Base Prospectus.

Investors should note that an investment in the Fund should not constitute a substantial proportion of an investment portfolio and may not be appropriate for all investors.

Prospective investors should refer to the annex to this Supplement regarding the Fund's environmental and / or social characteristics.

**INVESTMENT OBJECTIVE AND POLICIES:** The Fund's investment objective is to generate income while seeking to preserve capital.

The Fund will invest in a diversified portfolio of Euro denominated developed and Emerging Market Country fixed income debt securities, namely, freely transferable promissory notes, debentures, fixed and floating rate bonds, zero coupon bonds, non-convertible notes (i.e. notes which may not be converted into equity securities of the relevant issuer), credit- linked notes, commercial paper, certificates of deposit, and bankers' acceptances; repurchase agreements with debt securities as the underlying instruments (for efficient portfolio management purposes only); STRIPS and inflation indexlinked securities (i.e. securities adjusted periodically according to the general movements of inflation in the country of issue, please see the section of the Base Prospectus entitled "Inflation Protected Securities"); denominated in Euros, issued by sovereign, quasi-sovereign, supranational and corporate issuers that are listed or traded on Regulated Markets. The Fund may invest up to 30% of its Net Asset Value in debt securities issued by Emerging Market Countries. The debt securities in which the fund will invest will primarily be non-convertible in nature.

The strategy seeks to generate income over a defined period whilst minimizing single credit issuer risk by building a well-diversified portfolio. Securities are selected with a goal of maintaining a prudent level of diversification among sectors and issuers where the Investment Manager believes there are attractive fundamentals, specifically that securities possess attractive yields relative to the Investment Manager's fundamental view of the underlying credit and the overall level of yields available in the market and that their creditworthiness is deemed sufficient to make income payments and return principal at maturity. The Fund will pursue its investment objective and policy for a period of [five] years following its launch (the "Maturity Date"). Whilst the Fund seeks to preserve capital and return the Net Asset Value of the Shares at the end of the maturity period may be less than the Net Asset Value at the time of the original investment as a consequence of the Funds distribution policy, the Fund's costs or market movements.

The Fund will invest at least 60% of its Net Asset Value in the debt securities set out within paragraph two and rated above BBB- by S&P, above Baa3 by Moody's or above BBB- by Fitch or, if unrated, deemed to be of comparable quality by the Investment Manager while also aiming to achieve an average credit rating of Investment Grade. The Fund will only buy debt securities set out within paragraph two rated at least B- by S&P, B3 by Moody's or B- by Fitch or, if unrated, deemed to be of comparable quality by the Investment Manager. The Investment Manager, through its own proprietary credit selection process, will determine the credit quality of unrated debt securities and how they compare against debt securities that are rated by the established credit rating agencies.

The Investment Manager's proprietary credit selection process involves research on the issuers of the relevant debt securities, relying on a combination of financial statement analysis and direct contact with company management (to assess non-financial factors, including ESG issues), which over time can impact the default risk and risk/return expectations of the issuers of the debt securities in which the Investment Manager invests. Through this research the Investment Manager determines the credit quality of each issuer and unrated debt security.

The Fund may invest up to 10% of its Net Asset Value in debt securities rated B- by S&P, B3 by Moody's or B- by Fitch (including sub-categories or gradations therein). The continued holding of a security downgraded below its rating at the time of purchase will be evaluated on a case by case basis. As a

result, the Fund may from time to time hold up to 40% of the Net Asset Value in debt securities that are rated below investment grade fixed income transferable securities.

The nature of the Fund's investment objective and policy means that the risk profile of the Fund may vary over time. The Fund may be invested and/or exposed to the various risks inherent in a portfolio of below-investment grade fixed income transferable securities. As the securities are redeemed and as the Maturity Date approaches, the nature of the risks associated with the portfolio may change and the Fund's exposure to risk may decrease due to a higher allocation in cash as the Fund matures. The Fund's risk profile may therefore change significantly between its launch date and Maturity Date.

The Fund may also purchase convertible securities (excluding contingent convertible securities) and other hybrid bond securities up to a maximum of 10% of its Net Asset Value. Such convertible securities will not embed derivatives.

The Fund may invest in Money Market Instruments including in money market UCITS or eligible collective investment schemes within the meaning of Regulation 68(1)(e) of the UCITS Regulations denominated in Euros. Investments made in units or shares of UCITS and / or eligible collective investment schemes may not in aggregate exceed 10% of the Net Asset Value of the Fund and to the extent such investment are listed or traded they must be listed or traded on a Regulated Market.

The Fund may also invest in certain types of derivatives, as described in the "Investment Techniques and Instruments and Financial Derivative Instruments" section in the Base Prospectus, but only for efficient portfolio management purposes. These types of derivatives include options, futures, options on futures and forward currency exchange contracts. The Fund may be leveraged to up to 100% of its Net Asset Value as a result of its use of derivative instruments.

ENVIRONMENTAL, SOCIAL AND GOVERNANCE FACTORS: The Fund employs a proprietary environmental, social and governance (ESG) rating methodology with the aim to avoid investment in issuers that are lagging in the transition to support a low-carbon economy. The ESG rating methodology is applied to at least 90% of issuers present in the Fund's portfolio and is binding for the portfolio construction. In relation to corporate issuers, the Fund uses a combination of external and internal data inputs to determine 'climate transition performance' (i.e. the extent to which an issuer is responding to the threat of climate change, for example by engaging in a combination of decarbonisation of products and services, establishing low or no emissions infrastructure, and reducing or eliminating reliance on fossil fuels, including revenue generated from fossil fuels), including but not limited to issuers' direct emissions trajectory relative to peers, decarbonisation of product and services portfolio, and the assessment of opportunities in clean technology and energy. In relation to government and governmentrelated issuers, the Fund uses a combination of data inputs to determine 'climate transition performance', including but not limited to issuers' environmental risk exposure and environmental risk management. These include data relating to energy resource management, resource conservation, water resource management, environmental performance, management of environmental externalities, energy security risk, productive land and mineral resources, vulnerability to environmental events and environmental externalities. The Fund is not permitted to invest in sovereign bonds issued by countries that have insufficient scoring according to the Freedom House Index, or those with an ESG rating of CCC according to MSCI. ESG factors are an important component of the Fund's corporate credit research process, combining bottom-up fundamental credit analysis with a review of any material ESG factors to arrive at a holistic assessment of credit strengths, weaknesses and potential risks. The Investment Managers' analysts may work with issuers presenting specific carbon emissions, water and wastewater issues so as to improve the risk management they apply in these areas.

Across the entire portfolio, the Fund shall not invest in issuers that:

- Repeatedly and seriously violate the United Nations Global Compact principles, the UN Guiding Principles on Business and Human Rights, and the OECD Guidelines for Multinational Enterprises, such as:
  - Protection of international human rights
  - No complicity in human rights violations
  - Respect for freedom of association and the right to collective bargaining
  - Elimination of forced labour
  - Abolition of child labour

- Elimination of discrimination in respect of employment and occupation
- o Precautionary principle in dealing with environmental problems / approach to environmental challenges
- o Promoting greater environmental awareness / responsibility
- o Development and dissemination / diffusion of environmentally friendly technologies
- Working / Standing up against corruption in all its forms
- "Not Free" status according to the Freedom House Index for sovereign issuers (https://freedomhouse.org) (PAII 16).
- Manufacture controversial weapons those that are defined as being indiscriminate; or those that manufacture components intended for use in such weapons
- Derive more than 5% of their revenue from production of conventional weapons.
- Manufacture tobacco or tobacco products; or those that derive revenue from such products that exceeds the Investment Managers' thresholds (5%).
- Derive more than 5% of their revenue from gambling or adult entertainment.
- Derive more than 5% of their revenue from the mining of thermal coal and its sale to external parties.
- Derive unacceptable levels of revenue (5%) from the most polluting fossil fuels.
- Exceed the Investment Manager's tolerance levels for fossil fuels (30%) or thermal coal (5%) used to generate electricity or lack ambitions decarbonization targets for electricity generation.
- Negatively affect biodiversity-sensitive areas
- Score an ESG rating of CCC (In the absence of a credible, off-the shelf ESG rating or where a
  material dispute exists, the Investment Manager may provide substantiation regarding why a
  security is mis-rated. This will need to be ratified / agreed by Head of Credit Research & the
  ESG team).

If an existing holding breaches the ESG guidelines after the time of purchase, the investment manager will divest of that security within 90 days.

As a result, the Fund uses a selectivity approach in order to exclude from its portfolio issuers that score in the bottom 20% of each respective investment universe.

**TAXONOMY REGULATION:** The Fund promotes environmental characteristics and is classified as an Article 8 pursuant to the Sustainable Finance Disclosure Regulation ((EU) 2019/2088).

The investments underlying the Fund do not take into account the EU criteria for environmentally sustainable economic activities, including enabling or transitional activities, within the meaning of the Taxonomy Regulation at this time and, therefore, the proportion of investments that qualify as environmentally sustainable economic activities under the Taxonomy Regulation is zero. However, in line with its ESG methodology, the Fund may hold investments that seek to contribute to climate change mitigation and climate change adaptation.

Investors should note that the "do no significant harm" principle under Taxonomy Regulation applies only to those investments underlying the Fund that take into account the EU criteria for environmentally sustainable economic activities. The investments underlying the remaining portion of the Fund do not take into account the EU criteria for environmentally sustainable economic activities under the Taxonomy Regulation.

**INVESTMENT PROCESS:** The Investment Manager's investment process relies primarily on bottom-up, fundamental credit analysis. The Investment Manager's research aims to minimize default risk by identifying securities relating to issuers with strong fundamentals (such as assets and liabilities, returns on shareholder equity, and overall profitability), and securities offering sustainable cashflows, and attractive yields. The intention is that bonds are held to maturity to minimize reinvestment risk.

The credit research process firstly screens out smaller and less liquid credits from the Fund's investment universe and then credits deemed unlikely to offer attractive valuations or fundamentals. This process allows credit analysts to focus their time and efforts on analysing the subset of issuers and securities the Investment Manager believes are most likely to contribute to meeting the Fund's investment objectives.

A variety of factors have the potential to be material in assessing credit risk when deciding whether to invest in a company. The Investment Manager's credit research process looks to incorporate the impact of multiple financial and non-financial factors that over time can impact the default risk and risk/return expectations of the companies in which the Fund invests.

The Investment Manager produces and maintains detailed financial models and analysis of each company's financial structure, earnings and cash flow projections, business and financial risk factors, and any other pertinent company information to form a view of a company's creditworthiness and default risk. The Investment Manager conducts sensitivity analyses on their forecasts to assess the sustainability of the cash flows through different market environments.

ESG considerations or sovereign credit risk may be an important input for some bond issuers and less relevant for others, and its importance will be weighted accordingly. Quality of the management team based on past behaviour, the company's position in its industry sector, industry dynamics, and the issuer's capital structure (and its ability to provide downside asset protection) are also evaluated.

The Investment Manager's fundamental credit analysis therefore encompasses a variety of perspectives:

- Management team: The Investment Manager evaluates the quality of the company's
  management team based on past behaviour, including implementation of corporate strategy,
  and their track record of, for example, managing growth through acquisitions versus organic
  growth, and to develop expectations related to factors such as dividends and leverage.
- Strategic positioning and industry dynamics: The Investment Manager analyses the company's
  industry sector, looking at trends in the context of the overall economic cycle, barriers to entry,
  regulatory and environmental risks and opportunities, and each company's competitive
  positioning within the sector.
- View on sovereign: Working with our developed and emerging market sovereign analysts, the Investment Manager evaluates macroeconomic fundamentals in each issuer's country of risk.
   The Investment Manager also seeks to understand the linkages between sovereign and corporate credit risk.
- Downside asset protection: To assess the sustainability of cash flows, the Investment Manager
  conducts sensitivity analyses on earnings and cash flow projections to identify the extent of
  performance decline a company can weather before they are unable to meet their obligations.
  The Investment Manager also evaluates the issuer's capital structure and stress-test the market
  value of collateral on secured debt to evaluate the level of downside protection—collateral
  liquidation is important to recovery value.

This Fund has been designed for investors who will invest in the Fund and will hold Shares in the Fund until the Maturity Date. On the Maturity Date, the Fund will be liquidated and Shares in the Fund will be compulsorily redeemed at the prevailing Net Asset Value per Share. Shareholders may redeem their Shares in the Fund at any time. Shareholders will be notified via notice on Franklin Templeton website of the Maturity Date of the Fund as well as the compulsory redemption procedure.

The Investment Manager may begin liquidating all or a portion of the Fund's portfolio through opportunistic sales within a reasonable period prior to the Maturity Date taking into account market conditions and other relevant factors (the "wind-down period"). During the wind-down period, the Fund may deviate from its investment strategy by retaining some or all of the proceeds of any portfolio sales in cash or reinvesting any such proceeds in securities which the Investment Manager believes will provide adequate liquidity upon termination of the Fund.

Notwithstanding the fact that this Fund has been designed for investors who will invest in the Fund and will hold Shares in the Fund until the Maturity Date, Shareholders may request that Shares be redeemed in advance of the Maturity Date in accordance with the section of this Supplement entitled "**Key Information for Buying, Selling, Switching and Converting Shares**". However, in circumstances

that investor(s) hold Shares in the Fund until the Maturity Date and any of the Fund's investments become less liquid on the Maturity Date, an investor will receive the available proceeds of the prevailing Net Asset Value per Share in respect of the liquidation of the Fund on or around the Maturity Date. The portion of the proceeds related to any such less liquid investments will be paid to investors in one payment at a later date upon realisation of the sale or maturity of such investments.

Investors should be aware that the Net Asset Value of the Fund at the Maturity Date may be less than the Net Asset Value of the Fund at the time of the initial investment as a consequence of market movements that might occur between the Initial Offer Period of the Fund and its Maturity Date.

The nature of the Fund's investment objective and policy means that the risk profile of the Fund may vary over time. The Fund may be invested and/or exposed to the various risks inherent in a portfolio of below-investment grade fixed income transferable securities. As the securities are redeemed and as the Maturity Date approaches, the nature of the risks associated with the portfolio may change and the Fund's exposure to risk may decrease due to a higher allocation in cash as the Fund matures. The Fund's risk profile may therefore change significantly between its launch date and Maturity Date.

If within 90 days of the launch of the Fund, the Net Asset Value of the Fund has not reached an amount which would allow the Fund to invest in accordance with its investment objective, the Directors may at their discretion determine that the Fund will not proceed and will be terminated, and investors redeemed, in accordance with the provisions of this Prospectus.

**INVESTMENT RESTRICTIONS:** The Fund's investments will be limited to investments permitted by the UCITS Regulations as set out in the Base Prospectus under the heading "**Investment Restrictions**". More information on the types of equity, fixed income and other eligible investments which an Underlying Fund may purchase are set out in the Base Prospectus under the heading "**Risk Factors**".

**BENCHMARK:** The Fund does not have a benchmark index. The Fund is actively managed. The Investment Manager has discretion in selecting investments within the Fund's objective and investment policies.

**PROFILE OF A TYPICAL INVESTOR:** The Fund could be a suitable investment for investors who are willing to hold Shares until the Maturity Date and who seek a diversified investment across a number of markets and desire for income generation through exposure to debt securities.

#### **RISK PROFILE AND KEY RISKS:**

- Debt Security Risk
- Credit Risk
- · Risk of Investing in High Yield Securities
- Interest Rate Risk
- Investment Risk
- Market Liquidity & Volatility
- Emerging Market Risk
- Custody and Settlement Risks
- Derivatives Risks
- Prepayment and Reinvestment Risk
- Risk of Convertible Securities
- Risk of Investing in Government Securities
- Sustainability Risk
- Eurozone Risk

**INVESTMENT MANAGER:** Franklin Templeton Investment Management Limited

**BASE CURRENCY OF FUND: Euro.** 

#### INFORMATION ON PURCHASING OR SELLING SHARES OF THE FUND

#### **SHARE CLASS TYPES:**

|                                       | Class A          | Class D               | Class K              | Class X            |
|---------------------------------------|------------------|-----------------------|----------------------|--------------------|
| Accumulating Share                    | Yes              | Yes                   | Yes                  | Yes                |
| Classes                               | Yes              | res                   | res                  | Yes                |
| Distributing Share Classes            | Yes              | Yes                   | Yes                  | Yes                |
| (Expenses from Income) <sup>120</sup> | res              | 1 62                  | 162                  | res                |
| Frequency of Dividend                 |                  |                       |                      |                    |
| Declarations                          |                  |                       |                      |                    |
| Daily                                 |                  |                       |                      |                    |
| Monthly                               | <b>√</b>         | <b>√</b>              | ✓                    | <b>✓</b>           |
| Quarterly                             | <b>√</b>         | <b>√</b>              | ✓                    | ✓                  |
| Semi-Annually                         | <b>√</b>         | <b>/</b>              | <b>√</b>             | <b>√</b>           |
|                                       | -                |                       | ·                    |                    |
| Annually                              | <b>√</b>         | <b>√</b>              | ✓                    | <b>√</b>           |
| Distributing Plus (e) Share           |                  |                       |                      |                    |
| Classes<br>(Expenses charged to       | Yes              | Yes                   | Yes                  | Yes                |
| Capital)                              |                  |                       |                      |                    |
| Frequency of Dividend                 |                  |                       |                      |                    |
| Declarations                          |                  |                       |                      |                    |
| Daily                                 |                  |                       |                      |                    |
| Monthly                               | <b>√</b>         | <b>√</b>              | ✓                    | <b>✓</b>           |
| Quarterly                             | <b>√</b>         | <b>√</b>              | ✓                    | <b>√</b>           |
| Semi-Annually                         | <b>√</b>         | <b>√</b>              | ✓                    | ✓                  |
| Annually                              | ✓                | <b>√</b>              | ✓                    | <b>✓</b>           |
| Distributing Plus Share               |                  |                       |                      |                    |
| Classes                               | Yes              | Yes                   | Yes                  | Yes                |
| (Target Distribution)                 |                  |                       |                      |                    |
| Frequency of Dividend<br>Declarations |                  |                       |                      |                    |
|                                       |                  |                       |                      |                    |
| Daily                                 |                  |                       |                      |                    |
| Monthly                               | <b>√</b>         | <b>√</b>              | ✓                    | ✓                  |
| Quarterly                             | <b>√</b>         | <b>√</b>              | <b>√</b>             | <b>√</b>           |
| Semi-Annually                         | <b>√</b>         | <b>✓</b>              | ✓                    | <b>✓</b>           |
| Annually                              | ✓                | <b>√</b>              | ✓                    | <b>✓</b>           |
| Currency Denomination                 |                  |                       | ncy denominations as | listed in the folk |
| Suitericy Denomination                | "Currency Denomi | nations on Offer" sec | tion below.          |                    |

<sup>&</sup>lt;sup>120</sup> For Distributing Share Classes (Expenses from Income), the Fund aims to retain a buffer (a percentage of net investment income)that the Investment Manager is looking to accrue during the distribution periods, which portion (or any residual part of it), shall be distributed at the Fund's Maturity if still available. A buffer may not be available in case these accruals are being used to help mitigate the impact of a credit event or a default within the Fund.

**CURRENCY DENOMINATIONS ON OFFER:** Euro (€); US Dollar (USD); Pound sterling (GBP); Singapore dollar (SGD); Hong Kong dollar (HKD); Australian Dollar (AUD)

#### FEES AND EXPENSES1:

|  | Class A | Class D | Class K | Class X |
|--|---------|---------|---------|---------|
| Initial Charge (Maximum)                     | 1.50%   | N/A     | N/A     | 1.00%   |
| Contingent Deferred Sales Charges            | N/A     | N/A     | 1.00%²  | N/A     |
| Management Fee (per annum)                   | 0.60%   | 1.15%   | 0.60%   | 0.20%   |
| Shareholder Services Fee (per annum)         | N/A     | N/A     | N/A     | N/A     |
| Administration and Custodian Fee (per annum) | 0.15%   | 0.15%   | 0.15%   | 0.15%   |
| Annual Supplementary Distribution Fee        | None    | None    | 0.20%   | None    |

<sup>&</sup>lt;sup>1</sup> For each category of fees and charges, the figures shown represent the maximum that may be charged as a percentage of the Net Asset Value. For more information on these and other fees and charges that are borne by the Fund and the Share Classes, please see the "Fees and Expenses" section of the Base Prospectus.

<sup>&</sup>lt;sup>2</sup> A contingent deferred sales charge ("CDSC") may be imposed on the redemption proceeds paid to a Shareholder that redeems class K Shares within the first 5 years, after the Shareholder's purchase of such Shares. The CDSC will decrease by 0.20% per annum in accordance with the below table;

| Year since Purchase<br>Payment was made | CDSC for<br>Class K Shares |
|---|----------------------------|
| First                                   | 1.00%                      |
| Second                                  | 0.80%                      |
| Third                                   | 0.60%                      |
| Fourth                                  | 0.40%                      |
| Fifth                                   | 0.20%                      |

#### MINIMUM INITIAL AND SUBSEQUENT SUBSCRIPTION AMOUNTS:

The minimum initial and subsequent investment per Shareholder in Shares of the Fund are set out in Schedule VII of the Base Prospectus. Unless otherwise indicated, the minimums indicated apply for each Fund offering the relevant Share Class.

For more information on distribution types and currency transaction methods that are employed by the Fund and the Share Classes, please see the section of the Base Prospectus entitled "Buying, Selling, Switching and Converting Shares".

#### SHARE CLASS RESTRICTIONS:

Class X Shares are available to Distributors, dealers or other intermediaries who have qualifying terms of business arrangements with a Distributor or dealer, or at the discretion of the Distributor or dealer.

For more information on these and other fees and charges that are borne by the Fund and the Share Classes, please see the section of the Base Prospectus entitled "Fees and Expenses".

Prospective investors should consult with their legal, tax and financial advisers in relation to which Share Class would best suit their investment needs.

#### KEY INFORMATION FOR BUYING, SELLING, SWITCHING AND CONVERTING SHARES: 121

**Dealing Deadline:** Up to 4.00 pm New York (Eastern Time) in the United States on the

relevant Dealing Day.

Valuation Point: 4.00 pm in New York (Eastern Time) in the United States on the

relevant Dealing Day.

**Determination of Net Asset** 

Value:

Investments in collective investment schemes shall be valued on the basis of the latest available redemption price for the shares or units in the collective investment scheme. All other assets will be

valued in accordance with the Base Prospectus.

Settlement: Unless otherwise agreed with the Administrator, settlement for

subscriptions for Shares made by direct application by an investor to the Administrator or through an authorized Dealer is due in immediately cleared funds within three Business Days after the relevant Dealing Day. Settlement for redemptions of Shares for each Fund will normally be made within three Business Days from receipt by the Administrator of correct redemption documentation.

**Dealing Day:** Such Business Day or Business Days as the Directors from time to

time may determine, provided that, unless otherwise determined and notified in advance to Shareholders, each Business Day shall be a Dealing Day and provided further that there shall be at least two Dealing Days per month which take place at regular intervals. A Business Day is a day on which the London retail banks are open for normal business or any such other day as the Directors may

determine.

Business Day: A day on which the London retail banks are open for normal

business or any such other day as the Directors may determine.

**Subscriptions, Redemptions** 

and Exchanges:

See the section of the Base Prospectus entitled "Buying, Selling, Switching and Converting Shares" for detailed information with regard to placing orders to subscribe, redeem and exchange shares

of the Fund.

Initial Offer Period: For each new Share Class offered by the Fund, the initial offer

period shall begin at 9.00 am (Irish time) on 22 February 2023 and shall end at 4.00 pm New York (Eastern Time) in the United States on 21 August 2023 and for any unlaunched Share Class offered by the Fund, the Initial Offer Period shall end at 4.00 pm New York (Eastern Time) in the United States on 21 August 2023 or such other date as the Directors may determine in accordance with the

requirements of the Central Bank.

Initial Offer Price: See the section of the Base Prospectus entitled "Initial Offer

Period and Initial Offer Price" for detailed information with regard

to the Initial Offer Price of Shares of the Fund.

Irish Stock Exchange

Listing:

None of the Shares of the Fund are currently listed on the Irish

Stock Exchange.

<sup>&</sup>lt;sup>121</sup> See the Base Prospectus for more detailed information

Product name: Franklin Responsible Series 3 Fund Legal entity identifier: N/A

#### Sustainable investment means an investment in an economic activity that contributes to an environmental or social objective, provided that the investment does not significantly harm any environmental or social objective and that the investee companies follow good governance

practices. The **EU Taxonomy** is a classification system laid down in Regulation (EU) 2020/852, establishing a list of environmentally sustainable economic activities. That Regulation does not lay down a list of socially sustainable economic activities. Sustainable investments with an environmental objective might be aligned with the Taxonomy or not.

### Environmental and/or social characteristics

| Does this financial product have a sustainable investment objective? |  |   |      |  |  |  |  |
|--|--|---|------|--|--|--|--|
| •  | Yes  | • No  |      |  |  |  |  |
|  | It will make a minimum of sustainable investments with an environmental objective:%  in economic activities that qualify as environmentally sustainable under the EU Taxonomy  in economic activities that do not qualify as environmentally sustainable under the EU Taxonomy | characteristics and while it does not have its objective a sustainable investment, it we have a minimum proportion of 11% of sustainable investments  with an environmental objective in economy activities that qualify as environmentally sustainable under the EU Taxonomy  X with an environmental objective in economic activities that do not qualify as environmentally sustainable under the EU Taxonomy  X with a social objective | vill |  |  |  |  |
|  | It will make a minimum of sustainable investments with a social objective:%  | It promotes E/S characteristics, but will not make any sustainable investments  |      |  |  |  |  |



# What environmental and/or social characteristics are promoted by this financial product?

The environmental and/or social characteristics promoted by the Fund are:

- promoting the transition to a low-carbon economy by avoiding investments in issuers that are lagging in the transition; and
- implementing negative screens as part of its investment process, as further detailed in in the Investment Strategy section of this annex.

Moreover, the Fund has a minimum allocation of 10% of its portfolio to sustainable investments in economic activities that contribute to environmental objectives and a minimum allocation of 1% of its portfolio to sustainable investments in economic activities that contribute to social objectives.

The Fund uses a variety of ways to assess its environmental and/or social performance, but does not use a reference benchmark which to which it aligns the environmental and/or social characteristics that the Fund promotes.

Sustainability indicators measure how the environmental or social characteristics promoted by the financial product are attained.

#### What sustainability indicators are used to measure the attainment of each of the environmental or social characteristics promoted by this financial product?

The sustainability indicators used to measure the attainment of each environmental or social characteristic promoted by the Fund are:

- Percentage of investments in green bonds;
- Percentage of investments in social bonds;
- Percentage of investments in sustainability bonds;
- 4. Percentage of investments in bonds issued by best-in-class issuers ("Environmental Champions");
- 5. Percentage of investment in issuers having exposure to, or tying with excluded sectors and additional exclusions further described in the investment strategy section of this annex;
- 6. Exposure to the Principle Adverse Impact (PAI) indicators; and
- 7. List of issuers, with which the Investment Manager engages.

# What are the objectives of the sustainable investments that the financial product partially intends to make and how does the sustainable investment contribute to such objectives?

The objective of the sustainable investments is, amongst others, to fund and promote:

- a) the efficient use of energy, raw materials, water, and land;
- b) the production of renewable energy;
- the reduction of waste, and greenhouse gas (GHG) emissions, and lower impact of economic activities on biodiversity;
- d) the development of a circular economy;
- e) tackling inequalities and fostering social cohesion;
- f) social integration;
- g) good labour relations; or
- h) investments in human capital, including disadvantaged communities.

The Fund's sustainable investments include a minimum allocation of 10% of its portfolio to sustainable investments in economic activities that contribute to environmental objectives.

This is achieved by investing in bonds labelled as "green" or in any other securities whose:

- A) proceeds are used on eligible environmental projects;
- B) framework adheres to international standards (including but not limited to, the International Capital Market Association (the "ICMA") Green Bond Principles, future European Union Green Bond Standard (the "EU GBS")); and
- issuers do not significantly harm other environmental and social objectives while demonstrating good governance practices.

The use of proceeds for these bonds is clearly defined and aligned with the objectives above.

Additionally, the Fund commits to include a minimum allocation of 1% of its portfolio to sustainable social activities. This is achieved by investing in bonds labelled as "social" or in any other securities, whose:

A) proceeds are used on eligible social projects;

- framework adheres to international standards (including but not limited to, ICMA Social Bond Principles); and
- c) issuers do not significantly harm other environmental and social objectives while demonstrating good governance practices.

# How do the sustainable investments that the financial product partially intends to make, not cause significant harm to any environmental or social sustainable investment objective?

The Investment Manager uses proprietary data tools and qualitative research to ensure alignment with the Do No Significant Harm (DNSH) principle across the portfolio.

Corporate issuers are monitored using the Principle Adverse Impact Risk App ("PAI Risk App"). The PAI Risk App uses data from MSCI to identify issuers involved in harmful economic activities and/or controversies. Issuers deemed to violate PAI #7 (activities negatively affecting biodiversity-sensitive areas), #10 (violation of the UN Global Compact principles and the principles of the OECD Guidelines for Multinational Enterprises), and #14 (exposure to controversial weapons) are excluded from the Fund's investment universe.

The Investment Manager also uses the Energy and Environmental Transition Index ("EETI") which ranks the remaining issuers in the Fund's investment universe according to their GHG emissions and intensity. Issuers falling within the bottom 20% of their peer groups with respect to PAI #1 (GHG emissions) and #3 (carbon footprint) (for corporates) and PAI #15 (GHG intensity) (for sovereigns) are excluded from the investment universe.

Additionally, sovereign issuers are subjected to tests based on their political liberties (PAI #16) and/or corruption.

When deploying funds to sustainable investments, especially with regards to the commitment to 11% of the Net Asset Value (NAV) in keeping with environmental and social objectives, the Investment Manager applies additional qualitative assessment (based on internal research or on external second party opinion) of the issuer's and of the projects' DNSH eligibility.

#### — How have the indicators for adverse impacts on sustainability factors been taken into account?

Adverse impact indicators, including PAIs and other data points deemed by the Investment Manager as proxies for adverse impact, are used to:

- a. remove issuers that are considered to do significant harm from the portfolio; and
- b. inform the Investment Manager about the risk associated with adverse impact and take appropriate action – that includes due diligence, qualitative scrutiny and/or engagement (for details of an engagement see sections "Principal Adverse Impact" and "Investment Strategy" of the Fund of this annex).

While assessing eligible green and social bonds, the Investment Manager reviews and documents the materiality of relevant PAIs for the project as well as how the project's implementation affects the issuer's overall PAIs outlook.

For example, while investing in a green bond whose use of proceeds targets development of renewable energy sources, e.g. solar/PV panels, the Investment Manager ascertains that financed projects score well on PAIs linked to GHG emissions.

How are the sustainable investments aligned with the OECD Guidelines for Multinational Enterprises and the UN Guiding Principles on Business and Human Rights? Details:

For bonds issued by sovereign countries, the Organisation for Economic Cooperation and Development (the "OECD") Guidelines for Multinational Enterprises and the United Nations Guiding Principles on Business and Human Rights are not applicable to such investments. For bonds issued by corporate issuers, the sustainable investments are aligned with the OECD

Principal adverse impacts are the most significant negative impacts of investment decisions on sustainability factors relating to environmental, social and employee matters, respect for human rights, anticorruption and antibribery matters.

Guidelines for Multinational Enterprises and the UN Guiding Principles on Business and Human Rights.

The EU Taxonomy sets out a "do not significant harm" principle by which Taxonomy-aligned investments should not significantly harm EU Taxonomy objectives and is accompanied by specific EU criteria.

The "do no significant harm" principle applies only to those investments underlying the financial product that take into account the EU criteria for environmentally sustainable economic activities. The investments underlying the remaining portion of this financial product do not take into account the EU criteria for environmentally sustainable economic activities.

Any other sustainable investments must also not significantly harm any environmental or social objectives.

Alignment is monitored using data from MSCI. Breaches identified by these service providers are flagged in the investment compliance system for subsequent investigation by the Investment Manager.

Where due diligence proves that the issuer is not aligned with OECD Guidelines for Multinational Enterprises and the UN Guiding Principles on Business and Human Rights, it is deemed uninvestable.

### Does this financial product consider principal adverse impacts on sustainability factors?

Yes, PAI indicators are considered for the purpose of:

- (i) identifying issuers deemed to be "Best-in-class";
- (ii) restricting the Fund's investment universe; and
- (iii) guiding thematic engagement.

#### **Identifying Best-in-class issuers**

The Fund invests in bonds issued by corporates and sovereigns deemed by the Investment Manager to be "Environmental Champions". "Environmental Champions" are identified using two proprietary ESG rankings:



- The EETI ranks sovereign issuers energy efficiency, natural capital conservation, renewable energy performance, using various data points, including GHG Intensity (emissions normalized by gross domestic product, CO2e/GDP).
- The ESG Credit App ranks corporate issuers by their GHG emissions and GHG intensity using various data points such as scope 1 and 2 GHG emissions, emitters' historic trajectories.

#### Restricting Fund's investible universe

Sovereign issuers falling within the bottom 20% of the investment universe based on the EETI and corporate issuers falling within the bottom 20% (i.e. climate laggards) based on the ESG Credit App are also excluded from the portfolio.

#### **Guiding thematic engagement**

The Investment Manager commits to engage with 5% of active holdings which are considered as underperformers in terms of their aggregate exposure to applicable mandatory PAI metrics.

More information on how the Fund considered its PAIs may be found in the periodic reporting of the Fund.



The investment strategy guides investment decisions based on factors such as investment objectives and risk tolerance.

#### What investment strategy does this financial product follow?

The Fund employs a proprietary ESG rating methodology with the aim to avoid investment in issuers that are lagging in the transition to support a low-carbon economy. The ESG rating methodology is applied to at least 90% of the Fund's portfolio and is binding for the portfolio construction.

In relation to corporate issuers, the Fund uses a combination of external and internal data inputs to determine 'climate transition performance' (i.e. the extent to which an issuer is responding to the threat of climate change, for example by engaging in a combination of decarbonisation of products and services, establishing low or no emissions infrastructure, and reducing or eliminating reliance on fossil fuels, including revenue generated from fossil fuels), including but not limited to issuers' direct emissions trajectory relative to peers, decarbonisation of product and services portfolio, and the assessment of opportunities in clean technology and energy.

In relation to government and government-related issuers, the Fund uses a combination of data inputs to determine 'climate transition performance', including but not limited to issuers' environmental risk exposure and environmental risk management. These include data relating to energy resource management, resource conservation, water resource management, environmental performance, management of environmental externalities, energy security risk, productive land and mineral resources, vulnerability to environmental events and environmental externalities.

The Fund uses a selectivity approach in order to exclude from its portfolio issuers (corporates and sovereigns) that score in the bottom 20% of its investment universe in terms of these metrics.

In addition to the above, the Fund applies specific ESG exclusions. Across the entire portfolio, the Fund shall not invest in issuers that:

- repeatedly and seriously violate the United Nations Global Compact principles, the UN Guiding Principles on Business and Human Rights, and the OECD Guidelines for Multinational Enterprises;
- have "Not Free" status according to the Freedom House Index<sup>122</sup> for sovereign issuers;
- manufacture controversial weapons such as those that are defined as being indiscriminate; or those that manufacture components intended for use in such weapons (PAI #14 (exposoure to controversial weapons));
- derive more than 5% of their revenue from production of conventional weapons;
- manufacture tobacco or tobacco products or those that derive revenue from such products that exceeds the Investment Managers' thresholds (5%);
- derive more than 5% of their revenue from gambling or adult entertainment;
- derive more than 5% of their revenue from the mining of thermal coal and its sale to external parties;
- derive unacceptable levels of revenue (5%) from the most polluting fossil fuels;
- exceed the Investment Manager's tolerance levels for fossil fuels (30%) or thermal coal (5%) used to generate electricity or lack ambitions decarbonization targets for electricity generation; and
- negatively affect biodiversity-sensitive areas (PAI #7 (activities negatively affecting biodiversity-sensitive areas);
- score an ESG rating of CCC according to MSCI

If a security held by the Fund falls under at least one of the above exclusions, the Investment Manager will divest from such security as soon as practicable and at the latest within a period of six months.

.

 $<sup>\</sup>underline{^{122}}\ \underline{^{https://freedomhouse.org/countries/freedom-world/scores}}$ 

What are the binding elements of the investment strategy used to select the investments to attain each of the environmental or social characteristics promoted by this financial product?

The binding elements of the investment strategy are:

- The commitment to invest at least 11% of the Fund's portfolio into sustainable investments, mainly but not limited to, investing in green bonds and social bonds;
- 2. The exclusion of the bottom 20% of the investment universe based on the EETI and ESG Credit App;
- The commitment to engage with the 5% of active holdings which are considered as underperformers in terms of their PAI metrics; and
- 4. The application of the ESG exclusions further described in the investment strategy section of this annex.
  - What is the committed minimum rate to reduce the scope of the investments considered prior to the application of that investment strategy?

The Fund excludes from its portfolio issuers that score in the bottom 20% of its investment universe, based on EETI (sovereign issuers) and the ESG Credit App (corporate issuers).

What is the policy to assess good governance practices of the investee companies?

Assessment of good governance is achieved on both quantitative and qualitative levels.

For the quantitative assessment of corporate and sovereign issuers, the issuers not following governance practice are determined using data points included into PAI Risk App and are deemed uninvestible.

For the qualitative assessment of corporate issuers, the Investment Manager considers governance factors, such as board composition (including but not limited to gender, independence, skill set), governance practices or shareholders protection.

For qualitative analysis of sovereign issuers, the Investment Manager investigates factors such as political liberties, rule of law, government effectiveness, among others.

Issuers not passing PAI Risk App initial test and/or with qualitatively assessed governance deficiencies are deemed un-investible.



#### What is the asset allocation planned for this financial product?

The Investment Manager employs a binding proprietary ESG methodology which is applied to at least 90% of the Fund's portfolio. The remaining portion (<10%) of the portfolio is not aligned with the promoted characteristics and consists of liquid assets (ancillary liquid assets, bank deposits, money market instruments and money market funds).

Out of the Fund's portfolio segment which is aligned with the promoted environmental and/or social characteristics, the Fund undertakes a further commitment to invest a minimum of 11% of its portfolio to sustainable investments, with the portion of investments aligned with environmental and/or social characteristics

# Asset allocation describes the share of investments in specific assets.

**Good governance** 

practices include sound management

employee relations,

remuneration of

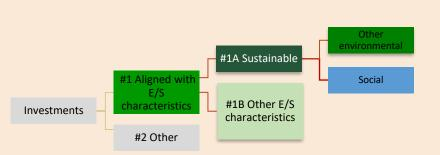
structures,

staff and tax

compliance.

Taxonomy-aligned activities are expressed as a share of:

- turnover reflecting the share of revenue from green activities of investee companies
- capital
  expenditure
  (CapEx) showing
  the green
  investments made
  by investee
  companies, e.g. for
  a transition to a
  green economy.
- operational expenditure (OpEx) reflecting green operational activities of investee companies.



**#1** Aligned with E/S characteristics includes the investments of the financial product used to attain the environmental or social characteristics promoted by the financial product.

**#20ther** includes the remaining investments of the financial product which are neither aligned with the environmental or social characteristics, nor are qualified as sustainable investments.

The category **#1 Aligned with E/S characteristics** covers:

- The sub-category **#1A Sustainable** covers sustainable investments with environmental or social objectives.
- The sub-category **#1B Other E/S characteristics** covers investments aligned with the environmental or social characteristics that do not qualify as sustainable investments.

#### How does the use of derivatives attain the environmental or social characteristics promoted by the financial product?

For asset-based derivatives, the Investment Manager subjects the asset to all relevant ESG screenings. The ESG screenings depend on the nature of the asset.

If it is impossible to determine the ESG quality of the underlying asset because of its nature (e.g., currency forwards for hedging purposes), the Investment Manager assesses the ESG credentials of a derivative contract counterparty. If a counterparty is a subsidiary without separate ESG reporting scheme, the ESG characteristics of a parent company apply. The Fund does not engage in derivatives with financial institutions which do not meet the Investment Manager's ESG criteria. To qualify as eligible counterparty, a financial institution must meet at least two of the following criteria:

- MSCI ESG rating of BBB or above or in absence of MSCI rating, being above industry average rating as judged by alternative third party ESG data providers;
- Signatory to the Equator Principles;
- Signatory to Task Force on Climate-Related Financial Disclosures;
- Is committed to set a SBTi Target.



# To what minimum extent are sustainable investments with an environmental objective aligned with the EU Taxonomy?

The Fund does not commit to make sustainable investments with an environmental objective aligned to the EU Taxonomy and so the minimum for the Fund is 0%

To comply with the EU Taxonomy, the criteria for fossil gas include limitations on emissions and switching to renewable power or low-carbon fuels by the end of 2035. For nuclear energy, the criteria include comprehensive safety and waste management rules. **Enabling activities** directly enable other activities to make a substantial contribution to an environmental objective. **Transitional** activities are activities for which low-carbon alternatives are not yet available and among others have greenhouse gas emission levels

corresponding to

performance.

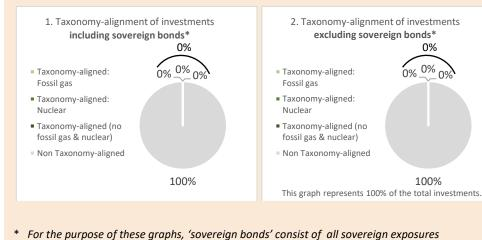
the best

are sustainable investments with an environmental objective that do not take into account the criteria for environmentally sustainable economic activities under the EU Taxonomy.

Does the financial product invest in fossil gas and/or nuclear energy related activities that comply with the EU Taxonomy<sup>123</sup>?

Yes:
In fossil gas In nuclear energy
X No

The two graphs below show in green the minimum percentage of investments that are aligned with the EU Taxonomy. As there is no appropriate methodology to determine the Taxonomy-alignment of sovereign bonds\*, the first graph shows the Taxonomy alignment in relation to all the investments of the financial product including sovereign bonds, while the second graph shows the Taxonomy alignment only in relation to the investments of the financial product other than sovereign bonds.



- Tor the purpose of these graphs, sovereigh bonds consist of an sovereigh exposures
- What is the minimum share of investments in transitional and enabling activities?

The Fund does not commit to making sustainable investments in transitional and enabling activities and so the minimum for the Fund is 0%



What is the minimum share of sustainable investments with an environmental objective that are not aligned with the EU Taxonomy?

10%



What is the minimum share of socially sustainable investments?



What investments are included under "#2 Other", what is their purpose and are there any minimum environmental or social safeguards?

The "#2 Other" investments include liquid assets (ancillary liquid assets, bank deposits, money market instruments and money market funds) held for the purposes of servicing the day-to-day requirements of the Fund.

No minimum environmental and/or social safeguards have been put in place..

<sup>&</sup>lt;sup>123</sup> Fossil gas and/or nuclear related activities will only comply with the EU Taxonomy where they contribute to limiting climate change ("climate change mitigation") and do not significantly harm any EU Taxonomy objective - see explanatory note in the left hand margin. The full criteria for fossil gas and nuclear energy economic activities that comply with the EU Taxonomy are laid down in Commission Delegated Regulation (EU) 2022/1214.



Reference benchmarks are indexes to measure whether the financial product attains the environmental or social characteristics that they promote. Is a specific index designated as a reference benchmark to determine whether this financial product is aligned with the environmental and/or social characteristics that it promotes?

No

How is the reference benchmark continuously aligned with each of the environmental or social characteristics promoted by the financial product?

N/A

How is the alignment of the investment strategy with the methodology of the index ensured on a continuous basis?

N/A

How does the designated index differ from a relevant broad market index?

N/A

Where can the methodology used for the calculation of the designated index be found?

N/A



Where can I find more product specific information online?

More product-specific information can be found on the website:

N/A

# Fund Supplement for the FTGF Brandywine Global Multi-Sector Impact Fund

This Supplement is dated 29 April 2024.

This Supplement contains information specific to the FTGF Brandywine Global Multi-Sector Impact Fund (the "Fund"), a sub-fund of Franklin Templeton Global Funds plc. The Company is an umbrella fund with segregated liability between sub-funds. This Supplement forms part of and should be read in conjunction with the latest Base Prospectus.

Prospective investors should refer to the annex to this Supplement regarding the Fund's environmental and / or social characteristics.

**INVESTMENT OBJECTIVE AND POLICIES**: Investors should note that an investment in the Fund should not constitute a substantial proportion of an investment portfolio and may not be appropriate for all investors.

The Fund's objective is to maximise income yield in all market conditions while preserving capital.

The Fund invests in: (i) debt securities and convertible securities (including contingent convertible securities, up to a maximum of 5% of the Fund's Net Asset Value), that are listed or traded on Regulated Markets located anywhere in the world, as set out in Schedule III of the Base Prospectus; (ii) units or shares of other collective investment schemes within the meaning of Regulation 68(1)(e) of the UCITS Regulations; and (iii) derivatives providing exposure to any or all of the following: debt securities, interest rates, currencies and indices (including fixed income and commodity indices) meeting the eligibility requirements of the Central Bank<sup>124</sup>. The Fund invests at least 70% of its Net Asset Value in debt securities and derivatives providing exposure to debt securities. The Fund will invest at least 85% of its Net Asset Value in US Dollars. However, when opportunities are available this may from time to time be a minimum of 80% in US Dollars.

The Investment Manager seeks to achieve the investment objective by allocating the Fund's assets into what the Investment Manager considers the most attractive, risk-adjusted, high real yielding sectors throughout the Business Cycle, and by using derivatives to protect capital and mitigate credit, currency and duration risks. The Investment Manager's investment approach combines a top-down analysis of macroeconomic conditions with a bottom-up fundamental analysis to identify what the Investment Manager considers the most attractive valuations during a Business Cycle. By using a value-oriented, global investing approach, the Investment Manager seeks to maximise the Fund's income through country, currency, sector, quality and security selection.

The Fund may not invest more than 10% of its Net Asset Value in units or shares of other collective investment schemes within the meaning of Regulation 68(1)(e) of the UCITS Regulations, and such investments will be for the purposes of gaining exposure to the types of instruments described herein or otherwise to pursue the investment objective and policy of the Fund. The Fund may invest in debt securities issued or guaranteed by national governments and their agencies, instrumentalities and political sub-divisions (as well as the agencies and instrumentalities of such sub-divisions); STRIPS and inflation index-linked securities; and debt securities of supranational organisations such as freely transferable promissory notes, bonds and debentures; corporate debt securities such as freely transferable promissory notes, debentures, fixed and floating rate bonds, zero coupon bonds, non-convertible notes, commercial paper, certificates of deposit, and bankers' acceptances issued by industrial, utility, finance, commercial banking or bank holding company organisations; structured notes

remedying of the situation, taking due account of the Shareholders.

<sup>124</sup> The Fund may invest in FDI on indices where the Investment Manager determines that this is an efficient way of gaining exposure to a particular market, asset class or geographical region. Details of the indices to which the Fund may gain exposure through derivatives shall be available upon request from the Investment Manager and, in accordance with the requirements of the Central Bank, the Investment Manager shall disclose where further material information on such indices can be obtained. Such indices are rebalanced on a periodic basis but such rebalancing is not expected to have a material effect on the costs incurred by the Fund within this strategy. Should the weightings of any particular index constituent in which the Fund is invested exceed the investment restrictions permitted by the Central Bank, the Investment Manager will adopt as a priority objective the

that are transferable securities, whose underlying exposure will be to fixed income securities, provided that the Fund would be permitted to invest directly in such underlying fixed income securities; securitised participations in loans that are transferable securities (up to a maximum of 10 % of the Funds NAV); mortgage-backed securities and asset-backed securities that are structured as debt securities, such as collateralised loan obligations and CMOs. The Fund may invest in convertible securities (including contingent convertible securities, up to a maximum of 5% of the Fund's Net Asset Value). The structured notes and mortgage-backed securities in which the Fund may invest will not contain embedded derivatives. The Fund will invest a maximum of 10% of its Net Asset Value in collateralised loan obligations. The Fund's aggregate exposure to securitised participations in loans and mortgage-backed securities and asset-backed securities that are structured as debt securities, such as collateralised loan obligations and CMOs, will not exceed 25% of its Net Asset Value. Reverse Repurchase Agreements which will have debt securities as the underlying instruments may be utilised for efficient portfolio management purposes. Except to the extent permitted by the UCITS Regulations, the securities in which the Fund will invest will be listed or traded on a Regulated Market located anywhere in the world, as set out in Schedule III of the Base Prospectus.

**ENVIRONMENTAL, SOCIAL AND GOVERNANCE FACTORS:** The Investment Manager seeks to achieve the investment objective by investing in the debt and/or debt related issuances of companies and countries (as referred to above) that currently implement, or are expected to implement, clear plans to promote a sustainable and equitable economy, as determined by the Investment Manager. The Fund supports the transition towards a sustainable economy by having a positive impact on fixed income issuers that the investment manager expects will deliver measurable environmental and social improvements. The Investment Manager's process identifies issuers and sectors that have yet to develop plans to improve upon sustainability risks, which may be reflected in bond valuations. These selected issuers ("the Issuers") will receive targeted engagement from the Investment Manager who will look to positively influence all issuers. The Investment Manager may also allocate to Issuers that it has determined are successfully executing on a plan to promote a sustainable and equitable economy.

Weaknesses in Issuers' sustainability practices will be identified before and after investment and the Investment Manager will assist the Issuers in developing remedial pathways or assist in keeping them on their pathway (e.g. disclose climate risks in financial reporting; disclose Scope 1-3 greenhouse gas emissions; and reduce emissions). This process aims to manage environmental, social and governance ("ESG") risks, create sustainability impact and generate value. Key performance Indicators ("KPIs") will be used for portfolio construction and to drive the Investment Manager's engagement agenda. These KPIs will also be related to the Principal Adverse Indicators ("PAIs")<sup>125</sup>. Environmental and social risks and opportunities will be shared with the Issuers and the Investment Manager's engagement will be ongoing in order to track progress, give feedback and ensure ESG milestones are met. Collaborative engagements with the Investment Manager's equity teams, industry working groups and banks (include lenders that are financing, or may finance, particular issuer(s)) will be a form of escalation if an issuer(s) fails to meet milestones.

The Investment Manager will divest a holding if a KPI does not reflect any improvement or if an Issuer has not implemented a policy to address an existing sustainability risk. Improvements will be sought over a full market cycle (2-3 years) and the Investment Manager will divest on or before the second year for corporate issuers, and the third year for sovereign issuers, understanding that a longer time horizon is needed to make an impact at a country level.

The Investment Manager's KPIs are primarily based on the mandatory and optional corporate, sovereign, and supranational Principal Adverse Indicators as outlined in the Sustainable Finance Disclosure Regulation. Additional KPIs will be added upon forthcoming regulation and resulting disclosures and data sets. These data sets will include but not be limited to: The EU Environmental and Social Taxonomies, the Taskforce on Nature-Related Financial Disclosures, and the UK's Climate-Related Financial Disclosure Regulation.

The Investment Manager also integrates an evaluation of the potential impacts of material ESG factors (as described in the section of the Prospectus entitled "Sustainability Risk") on an issuer, to determine whether, in the Investment Manager's view, an issuer's ESG practices present a financial opportunity

\_

<sup>&</sup>lt;sup>125</sup> PAIs are specific environmental, social and governance indicators which are detailed in The Joint Committee of the European Supervisory Authorities' ("ESA") Final Report on draft Regulatory Technical Standards.

or risk for an investment. This ESG integration will include qualitative research and may also include data driven risk analysis.

In addition to the integration of ESG factors, the Investment Manager utilises a multifaceted approach to assign E and S ratings to at least 90% of its current holdings. This process is largely quantitative and utilizes data sources provided by third parties. Qualitative research for countries includes but is not limited to information derived from various third-party sources such as sell-side research, non-governmental agency reports, national agencies, supranational agencies, news sources, and country reported data and information. For companies, qualitative research includes but is not limited to third-party and sell-side research, information available on trading platforms, news, company reported data and information such as earnings calls, financial statements, and sustainability/ESG/CSR reports. This data is used for ESG scoring, identifying material risks, candidates for engagement, tracking progress on corporate and sovereign interactions, and ultimately making portfolio management decisions. The results of this analysis form the basis for portfolio exclusion where the bottom decile, as defined by the environmental and social factors for scored issuers, of the investable universe will be screened out.

- The Investment Manager believes that climate change poses material risks to investee countries and companies, and therefore, to the Fund. Greenhouse gas emissions help inform the Investment Managers investment decisions and research. The Investment Manager will manage exposure to a sovereign or corporate issuer based on the issuer's greenhouse gas reduction policies or initiatives, such as Paris-aligned commitments. These commitments include evidence showing a reduction in reported greenhouse gas emissions and their intensity when applicable.
- The Fund will hold a minimum of 15% of the portfolio in sustainable investments, as defined by the Sustainable Finance Disclosure Regulation.
- Issuers are ranked based on a combined environmental and social score using the
  Investment Manager's proprietary methodology. Issuers ranked in the lowest scoring 10%
  (the bottom decile), are excluded from the investable universe as a result of the ratings
  methodology deployed. In the event an issuer falls into the bottom decile, the Investment
  Manager will divest the position in one month's time.
- Within the eligible pool of securities, the Investment Manager uses its own proprietary factor analysis to identify environmental and/ or social catalyst(s). Each environmental or social catalyst will be specific to the particular issuer, and will be identified at time of purchase; in addition, the Investment Manager will use KPIs to track the relevant social or environmental factor over time for sovereign and corporate debt issuers.
- The Fund will use KPIs to measure issuer progress along its respective sustainable pathway.
  The Investment Manager will divest from a position if progress is not measured by the
  relevant KPIs, reflected in issuer policies/decisions, or disclosed during engagements. The
  Investment Manager will have two years to observe measurable/tangible improvements
  before a divestment decision is made.
- A minimum of 90% of current holdings of debt and/or debt related issuances will be tracked and monitored for environmental and social factor deterioration or improvements.

The Investment Manager will perform a screen of the Fund's investable universe via the multifaceted approach to identify securities for exclusion (bottom decile) as mentioned above. In addition to this, the Investment Manager will monitor current and prospective holdings for deterioration and improvement for Environmental and Social factors (as described in the section of the Prospectus entitled "Sustainability Risk).

In terms of sovereign issuers, the ESG analysis framework covers a wide range of ESG factors that include but are not limited to: deforestation and land usage/conservation, climate change vulnerability, overall greenhouse gas emissions, reliance on fossil fuel exports, water usage, human rights, education opportunities, private sector oversight and regulation, and health and safety standards.

#### The Fund will not invest in:

 Companies involved in the production, sales and distribution tobacco products as well as related products (e-cigarettes and next generation tobacco/nicotine products) and supporting services (filters, smoking halls, etc.) whereby companies involved in production generating more than 5% of revenue and companies involved in sales and distribution generating more than 15% of revenue.

- Companies generating more than 10% of revenue from the production or distribution of conventional weapons.
- Companies involved in coal-based power generation or the mining or distribution of thermal coal.
- Companies generating more than 5% of revenue from nuclear energy<sup>126</sup>.
- Companies involved in Arctic and oils sands drilling.
- Companies involved in the production, sale or distribution of dedicated and key components of controversial weapons, 127 including nuclear weapons.
- Companies that produce, direct, or publish adult entertainment materials<sup>128</sup>.
- Companies assessed as 'fail' under the UN Global Compact.
- Sovereign issuers that do not score sufficiently on the Freedom House Index<sup>129</sup>.
- Sovereign issuers identified in the United Nations Security Council Sanctions<sup>130</sup> and high-risk jurisdictions identified by the Financial Action Task Force<sup>131</sup>.

Regarding corporate issuers, the Investment Manager evaluates environmental and social issues that include but are not limited to: carbon emissions and greenhouse gas emissions, water usage and conservation, stranded assets and other liabilities associated with physical and transition risks, potential product liabilities, and the failure for a corporate to address and amend breaches in safety and environmental standards and other controversies that would increase business risk.

There is a benchmark already assigned and used for performance comparison for the Fund (please see section headed "Benchmark") and not for the purpose of determining whether the Fund is aligned with the ESG characteristics set out above.

**TAXONOMY REGULATION:** The Fund promotes environmental characteristics and is classified as an Article 8 financial product pursuant to the Sustainable Finance Disclosure Regulation ((EU) 2019/2088).

The investments underlying the Fund do not take into account the EU criteria for environmentally sustainable economic activities, including enabling or transitional activities, within the meaning of the Taxonomy Regulation at this time and, therefore, the minimum proportion of investments that qualify as environmentally sustainable economic activities under the Taxonomy Regulation is zero. However, in line with its ESG methodology, the Fund may hold investments that contribute to climate change mitigation and climate change adaptation.

Investors should note that the "do no significant harm" principle under Taxonomy Regulation applies only to those investments underlying the Fund that take into account the EU criteria for environmentally sustainable economic activities. The investments underlying the remaining portion of the Fund do not take into account the EU criteria for environmentally sustainable economic activities under the Taxonomy Regulation.

The Fund may invest extensively in certain types of derivatives whether for investment purposes or the purposes of efficient portfolio management, as described in the "Investment Techniques and Instruments and Financial Derivative Instruments" section of the Base Prospectus, including, but not limited to, options, futures and options on futures, credit linked notes, forward currency exchange contracts and warrants. The Fund may also use swaps, namely, interest rate, total return, inflation and credit default swaps. To the extent that the Fund uses derivatives, and subject to the limit set out here, it will do so to gain exposure to any or all of the following: debt securities, interest rates,

\_

<sup>&</sup>lt;sup>126</sup> Uranium extraction, uranium concentration, refining, conversion and enrichment, the production of nuclear fuel structures, construction and use of nuclear reactors, treatment of spent nuclear fuel, nuclear decommissioning and radioactive waste management

<sup>&</sup>lt;sup>127</sup> (a) Weapons according to (i) The Convention of the Prohibition of the Use, Stockpiling, Production and Transfer of Anti-Personnel Mines and on their Destruction and (ii) The Convention on the Prohibition of Cluster Munitions and (b) weapons classed as either B- or C- weapons pursuant to the United Nations Biological Weapons Convention and the United Nations Chemical Weapons Convention respectively.

<sup>&</sup>lt;sup>128</sup> Producer of X-rated films, Producer of Pay-per-view programming or channels, Producer of sexually explicit video games, Producer of books or magazines with adult content, Live entertainment of an adult nature, Producer of adults-only material on the internet

<sup>129</sup> https://freedomhouse.org/report/freedom-world/

<sup>130</sup> https://www.un.org/securitycouncil/sanctions/information

<sup>131</sup> https://www.fatf-gafi.org/home/

currencies, indices (including fixed income and commodity indices) which meet the eligibility requirements of the Central Bank. With respect to such asset types, the Fund may take short derivative positions, or long derivative positions where direct purchase would not be possible or would be less efficient.

Derivatives, in general, involve special risks and costs and may result in losses to the Fund. For a fuller description of the risks involved, please see the section entitled "Risk Factors" in the Base Prospectus.

The market risk of the Fund will be measured using the value-at-risk ("VaR") methodology. The absolute VaR of the Fund will not exceed 20% of the Fund's Net Asset Value. Investors should note that VaR is a risk measurement tool that makes certain assumptions, which could prove wrong, and has inherent limitations. Funds using VaR may still have substantial losses. When deemed appropriate by the Investment Manager, the Fund may hold short positions, on individual securities, credit indices, currencies and/or interest rates. The Fund will not directly short securities but instead will hold any short positions through derivatives of the types described above.

It is anticipated that under normal market conditions, the Fund may be leveraged up to 500% of the Fund's Net Asset Value, with potentially all or a significant portion of such exposure being generated by short positions. Under exceptional circumstances, the Fund may be leveraged up to 700% of its Net Asset Value, with potentially all or a significant portion of such exposure being generated by short positions. Exceptional circumstances may include periods characterised by: (i) lack of liquidity, particularly in securities listed, traded or dealt on a Regulated Market, such that the Investment Manager alternatively seeks exposure in derivative markets; (ii) volatility whereby the Investment Manager seeks to hedge or be opportunistic while respecting the investment policies and restrictions applicable to the Fund; (iii) imperfect correlations and unanticipated market conditions. Derivatives can vary in efficiency and those that correspond to short-date maturities or are short-term maturity instruments are generally less efficient than those with longer-dated maturities or which are long-term maturity instruments. When very short-term/dated instruments are used, comparatively higher leverage values will result. The Investment Manager does not expect allocations to extreme short-term/dated instruments to be central to achieving the Fund's objective, but they may be used. The Fund has high leverage limits. If it uses a high amount of leverage, especially the higher amount permitted in exceptional circumstances, it may have greater losses than would have occurred absent the high leverage.

The Investment Manager employs an actively managed strategy to invest in a combination of Investment Grade and high yield bonds. Higher yields are generally available from securities rated BB+ or lower by S&P or its equivalent as rated by another NRSRO.

The Investment Manager intends to employ an active currency strategy, which forms a part of the Investment Manager's overall investment strategy. Please see "Currency Transactions" section in the Base Prospectus for further information with respect to techniques and instruments which may be employed by the Fund. With regard to currency exposure, the Fund may be net long or net short any currency, by using forward currency exchange contracts or other eligible currency derivatives, provided that the aggregate net short exposure to currencies other than the US Dollar will not exceed 100% of the Net Asset Value, and the aggregate net long exposure to all currencies will not exceed 200% of the Net Asset Value. The Investment Manager will calculate leverage using the sum of the notionals of the derivatives held by the Fund. The manner in which the Investment Manager will use short and long derivative positions will depend on the macro-economic environment. Short derivative positions may be used in order to hedge a specific risk within the portfolio, to reduce the risk of the broader portfolio, or to generate alpha. Long derivative positions might be used to efficiently add risk to the portfolio in certain macro-economic conditions where the Investment Manager determines that it is necessary.

The Fund's maximum exposure to total return swaps and SFTs, based on the notional value of such instruments, is 100% of its Net Asset Value, though the Fund is not currently expected to invest in such instruments.

Investors' attention is drawn to the section entitled "Further Information on the Securities in Which the Funds May Invest" in the Base Prospectus.

**BENCHMARK:** The Fund's benchmark index is the FTSE 3-month US Treasury Bill Index (the "Benchmark"). The Fund is actively managed. The Fund uses the Benchmark for performance comparison purposes only. The Benchmark does not constrain how the Investment Manager manages the Fund.

FUND CATEGORY: Fixed Income Fund.

**PROFILE OF A TYPICAL INVESTOR:** The Fund could be a suitable investment for investors who are looking to invest in a fund that is seeking to maximise income yield in all market conditions, as well as to preserve capital, and who are willing to accept fluctuations (sometimes significant) in the Net Asset Value per Share of the Fund. The Fund is suitable for medium to long-term investors.

#### **PRIMARY RISKS:** The Fund's primary risks are:

- Risks of Debt Securities
  - o Interest Rate Risk
  - Liquidity Risk
  - o Credit Risk
  - Risk of Government Securities
  - Risk of High Yield Securities
  - Risk of Rated and Unrated Securities
- Risks of Emerging Markets
- Custody and Settlement Risks
- Derivatives Risks
- Risks of Mortgage-Backed Securities
- Risks of Asset-Backed Securities
- Currency Risks
- Sustainability Risk
- Risks of Convertible Securities

#### **DERIVATIVE RISK MEASUREMENT METHODOLOGY: Value at risk.**

**INVESTMENT MANAGER:** Brandywine Global Investment Management, LLC.

BASE CURRENCY OF FUND: US Dollar.

#### KEY INFORMATION FOR BUYING, SELLING AND EXCHANGING SHARES: 132

Dealing Deadline: 4.00 pm in New York (Eastern Time) in the United States on the relevant

Dealing Day.

**Valuation Point:** 4.00 pm in New York (Eastern Time) in the United States.

Settlement: Three Business Days after the relevant Dealing Day. Three Business Days

from receipt by the Administrator of correct redemption documentation.

Business Day: A day on which the New York Stock Exchange is open for normal business or

any such other day as the Directors may determine and notify in advance to

Shareholders.

**Share Class Types:** See Summary of Shares table on the following page.

**Fees & Expenses:** See Summary of Shares table on the following page.

<sup>&</sup>lt;sup>132</sup> See the Base Prospectus for more detailed information.

| SHARE CLASSES AVAILABLE  |  |  |            |            |            |            |            |            |            |                  |            |             |             |             |
|--|--|--|------------|------------|------------|------------|------------|------------|------------|------------------|------------|-------------|-------------|-------------|
|  | Class<br>A   | Class<br>B   | Class<br>C | Class<br>E | Class<br>F | Class<br>J | Class<br>R | Class<br>T | Class<br>X | Premier<br>Class | S<br>Class | Class<br>P1 | Class<br>P2 | LM<br>Class |
| Accumulating<br>Share Classes                                      | Yes  | Yes  | Yes        | Yes        | Yes        | Yes        | Yes        | Yes        | Yes        | Yes              | Yes        | Yes         | Yes         | Yes         |
| Distributing Share<br>Classes (other<br>than Plus (e) and<br>Plus) | Yes  | Yes  | Yes        | Yes        | Yes        | Yes        | Yes        | Yes        | Yes        | Yes              | Yes        | Yes         | Yes         | Yes         |
| Frequency of Dividend Declarations                                 | Daily, Monthly, quarterly, semi-annually and annually.   |  |            |            |            |            |            |            |            |                  |            |             |             |             |
| Distributing Plus<br>(e) Share Classes                             | Yes  | No   | No         | Yes              | Yes        | Yes         | Yes         | Yes         |
| Distributing Plus<br>(u) Share Classes                             | No   | No   | No         | No         | No         | No         | No         | No         | Yes        | No               | No         | No          | No          | No          |
| Distributing Plus<br>Share Classes                                 | Yes  | No   | No         | Yes        | Yes        | No         | Yes        | Yes        | Yes        | Yes              | Yes        | Yes         | Yes         | Yes         |
| Frequency of Dividend Declarations                                 | Monthly,   | quarterly  | , semi-an  | nually an  | d annuall  | y.         |            |            |            |                  |            |             |             |             |
| FEES & EXPENSE   | S  |  |            |            |            |            |            |            |            |                  |            |             |             |             |
| Initial Sales<br>Charge  | 5.00%  | None   | None       | 2.50%      | None       | None       | None       | None       | None       | None             | None       | None        | None        | None        |
| Contingent Deferred Sales Charges                                  | None   | 5.00%  | 1.00%      | None       | None       | None       | None       | 3.00%      | None       | None             | None       | None        | None        | None        |
| Annual<br>Management Fee   | 1.10%  | 1.35%  | 1.60%      | 1.70%      | 0.80%      | 0.45%      | 0.70%      | 1.10%      | 0.55%      | 0.55%            | 0.55%      | 0.35%       | 0.55%       | None        |
| Annual<br>Shareholder<br>Services Fee                              | 0.15%  | 0.15%  | 0.15%      | 0.15%      | None       | None       | 0.15%      | 0.15%      | 0.15%      | None             | None       | None        | None        | None        |
| Annual<br>Supplemental<br>Distribution Fee                         | None   | None   | None       | None       | None       | None       | None       | 1.00%      | None       | None             | None       | None        | None        | None        |
| Annual Administration and Depositary Fee                           | 0.15%  | 0.15%  | 0.15%      | 0.15%      | 0.15%      | 0.15%      | 0.15%      | 0.15%      | 0.15%      | 0.15%            | 0.15%      | 0.15%       | 0.15%       | 0.15%       |
| OTHER INFORMA  | TION   |  |            |            |            |            |            |            |            |                  |            |             |             |             |
| Currency<br>Denominations  | US Dollars (US\$); Euro (€); Pound Sterling (GBP); Singapore Dollars (SGD); Australian Dollars (AUD); Swiss Francs (CHF); Japanese Yen (JPY); Norwegian Kroner (NOK); Swedish Kronor (SEK); Hong Kong Dollars (HKD); Canadian Dollars (CAD); offshore Chinese renminbi (CNH); Brazilian Real (BRL); New Zealand Dollars (NZD); Korean Won (KRW); Polish Zloty (PLN); Hungarian Forint (HUF); Czech Koruna (CZK).  Share classes in the currencies other than the Base Currency available in unhedged or hedged versions. Some share class letter types are not available in every currency variation – see Schedule IX of the Base Prospectus for details. |  |            |            |            |            |            |            |            |                  |            |             |             |             |
| Minimum<br>Subscription<br>Amounts                                 | Please refer to Schedule IX of the Base Prospectus.  |  |            |            |            |            |            |            |            |                  |            |             |             |             |
| Share Class<br>Eligibility &<br>Restrictions                       | Please r   | Please refer to Schedule V of the Base Prospectus. |            |            |            |            |            |            |            |                  |            |             |             |             |
| Initial Offer Period   | The initial offer period for each new and/or unlaunched Share Class shall begin at 9.00 am (Irish time) on 30 April 2024 and shall end at 4.00 pm (Irish time) on 30 October 2024 or such other date as the Directors may determine, in accordance with the requirements of the Central Bank.  |  |            |            |            |            |            |            |            |                  |            |             |             |             |
| Initial Offer Price  | Please refer to the section of the Base Prospectus entitled "Administration of the Company – Minimum Subscription Amounts and Initial Offer Prices".   |  |            |            |            |            |            |            |            |                  |            |             |             |             |

Sustainable investment means an investment in an economic activity that contributes to an environmental or social objective, provided that the investment does not significantly harm any environmental or social objective and that the investee companies follow good governance practices.

The **EU Taxonomy** is a classification system laid down in Regulation (EU) 2020/852, establishing a list of environmentally sustainable economic activities. That Regulation does not lay down a list of socially sustainable economic activities. Sustainable investments with an environmental objective might be aligned with the Taxonomy or not.

Product name: Brandywine Global Multi Sector Impact Fund Legal entity identifier: 254900QDA77XG4LVMI92

### Environmental and/or social characteristics

| Does this financial product have a sustant relevant, the percentage figure represents the minimates Yes  | ainable investment objective? [tick and fill in as um commitment to sustainable investments]  No   |
|--|--|
| It will make a minimum of sustainable investments with an environmental objective:%  in economic activities that qualify as environmentally sustainable under the EU Taxonomy  in economic activities that do not qualify as environmentally sustainable under the EU Taxonomy | It promotes Environmental/Social (E/S) characteristics and while it does not have as its objective a sustainable investment, it will have a minimum proportion of 15% of sustainable investments  with an environmental objective in economic activities that qualify as environmentally sustainable under the EU Taxonomy  with an environmental objective in economic activities that do not qualify as environmentally sustainable under the EU Taxonomy  with a social objective |
| It will make a minimum of sustainable investments with a social objective:%  | It promotes E/S characteristics, but will not make any sustainable investments   |



# What environmental and/or social characteristics are promoted by this financial product?

The Fund promotes a range of environmental and social characteristics, including but not limited to:

#### Evironmental:

- Climate mitigation;
- Climate adaptation;
- Water; and
- Biodiversity.

#### Social:

Equity.

No reference benchmark has been designated for the purpose of attaining the environmental or social characteristics promoted by the Fund.

Sustainability indicators measure how the environmental or social characteristics promoted by the financial product are attained.

impacts are the most significant negative impacts of investment decisions on sustainability factors relating to environmental, social and employee matters, respect for human rights, anticorruption and antibribery matters.

**Principal adverse** 

#### What sustainability indicators are used to measure the attainment of each of the environmental or social characteristics promoted by this financial product?

The sustainability indicators used to measure the attainment of each of the environmental or social characteristics promoted by the Fund are:

#### **Environmental**

- alignment of the portfolio to net zero targets using an approved framework;
- indicators relevant to the issuer, including but not limited to:
  - Reforestation/conservation;
  - Renewable energy generation and usage;
  - Green/sustainable infrastructure and supply chain;
  - Contribution to circular economy;
  - Conservation/usage/recycling;
  - Protection (against runoff/contamination/ pollution);
  - Tracking operations relative to biodiversity;
  - Protecting/regenerating biodiversity;

#### Social

- indicators relevant to the issuer, including but not limited to:
  - Pay gap/wages (reducing gender, workforce wage gaps);
  - Board composition;
  - Increasing access to basic needs; and
  - Promoting empowerment.

# What are the objectives of the sustainable investments that the financial product partially intends to make and how does the sustainable investment contribute to such objectives?

The Fund invests in companies and countries that implement or are expected to implement pathways toward a sustainable and equitable economy.

The strategy's sustainable investments will include mainly those that have already implemented practices and policies that support sustainable objectives, including:

- Environmental:
  - Climate change mitigation
  - Climate adaptation
  - Water conservation
  - o Conservation/usage/recycling
  - Biodiversity tracking and protection

# How do the sustainable investments that the financial product partially intends to make, not cause significant harm to any environmental or social sustainable investment objective?

The Investment Manager will only consider labeled bond issuances for potential sustainable investments.

In step one of the do no significant harm testing (DNSH), the Investment Manager will eliminate from consideration any security whose issuer is in the bottom decile according to its internal ESG score, fails the UNGC (PAI 10), or falls into an excluded sector as set out below. For securities that progress through this initial DNSH screen, step two requires the Investment Manager to consider third-party DNSH tests to determine the eligibility as a sustainable investment. If a security has progressed through the first two steps, the third and final step of DNSH testing is conducted as follows:

Review of offering documents and labeled bond frameworks (e.g. in order to assess use of proceeds, reporting requirements, etc. at time of purchase).

Review of corresponding mandatory and/or optional PAIs (e.g. in order to ensure alignment to use of proceeds from labeled bond issuance).

For sustainable investments in securities issued by government-related entities, such as supranational organisations (and such entity does not have a specific mission statement that indicates that all the activities/projects being financed are sustainable), the Investment Manager evaluates the DNSH principle at use-of-proceeds level.

How have the indicators for adverse impacts on sustainability factors been taken into account?

Mandatory PAIs for corporates and sovereigns are tracked, measured, and reported with respect to the fund's sustainable investment commitment. The Investment Manager also uses changes in PAIs and related KPIs to assess opportunity for improvement and impact, which will therefore inform investments and position sizes.

Mandatory PAIs are considered in the context of identifying sustainable investments. With the exception of PAI #10 (violations of the UNGC principles and OECD Guidelines for Multinational Enterprises) and PAI #14 (exposure to controversial weapons), PAI indicators may also be used as KPIs to track and monitor progress of investee issuers as further described below in this annex. The deterioration or lack of improvements of KPIs, optional and mandatory PAI indicators, or manager research will lead to compulsory engagement and, if required, divestment and/or exclusion from the investment universe.

Corporates PAI #10 or with exposure to PAI #14, and sovereign countries subject to social violations (PAI #16) are excluded from the investment universe.

The investment manager assesses DNSH thresholds for sustainable investments on a fundamental, sector/industry, country, and portfolio levels to make investment decisions.

How are the sustainable investments aligned with the OECD Guidelines for Multinational Enterprises and the UN Guiding Principles on Business and Human Rights? Details:

The investment manager tracks OECD/UNGC violations (sourced from a third party on an automated basis) and failures; companies that fail are excluded from the portfolio/investment universe.

The EU Taxonomy sets out a "do not significant harm" principle by which Taxonomy-aligned investments should not significantly harm EU Taxonomy objectives and is accompanied by specific EU criteria.

The "do no significant harm" principle applies only to those investments underlying the financial product that take into account the EU criteria for environmentally sustainable economic activities. The investments underlying the remaining portion of this financial product do not take into account the EU criteria for environmentally sustainable economic activities.

Any other sustainable investments must also not significantly harm any environmental or social objectives.



## Does this financial product consider principal adverse impacts on sustainability factors?

Yes. please refer to the response above for information on why and how the Fund considers principal adverse impacts on sustainability factors.



The investment strategy guides investment decisions based on factors such as investment objectives and risk tolerance.

#### What investment strategy does this financial product follow?

In addition to maximising income yield in all market conditions while preserving capital, the Fund supports the transition towards a sustainable economy by having a positive impact on fixed income issuers that the Investment Manager expects will deliver measurable environmental and social improvements.

The Issuers in the lowest scoring 10% (the bottom decile) are excluded from the investable universe as a result of the ratings methodology deployed. The ratings methodology comprises a proprietary system for scoring and ranking issuers along with the use of external vendor raw data, metrics and analysis. These inputs are used to create proprietary Environmental, Social and Governance (ESG) score for each issuer. The results of this analysis form the basis for portfolio exclusion where the bottom decile are screened out. In the event an issuer falls into the bottom decile, the Investment Manager will divest the position in one month's time.

A minimum of 90% of the Fund's net assets are tracked and monitored for environmental and social factor deterioration or improvements.

The Fund will use KPIs to measure issuer progress along its respective sustainable pathway. The Investment Manager will divest from a position if progress is not measured by the relevant KPIs, reflected in issuer policies/decisions, or disclosed during engagements. The Investment Manager will divest a holding if a KPI does not reflect any improvement or if an Issuer has not implemented a policy to address an existing sustainability risk. Improvements will be sought over a full market cycle (2-3 years) and the Investment Manager will divest on or before the second year for corporate issuers, and the third year for sovereign issuers, understanding that a longer time horizon is needed to make an impact at a country level.

With respect to GHG emissions, the Investment Manager will divest a company or country if the entity does not adhere to its Paris-aligned commitments, and do not evidence a reduction in greenhouse gas emissions according to a verified and reliable source.

The Fund excludes coal, Arctic and oil sands drilling; further, corporate issuers in the fossil fuel sector are exclude if their ESG scores fall in the bottom decile according to the ESG methodology used.

Furthermore, the fund also excludes:

- Companies involved in the production, sales and distribution tobacco products as well as related
  products (e-cigarettes and next generation tobacco/nicotine products) and supporting services
  (filters, smoking halls, etc.) whereby companies involved in production generating more than 5% of
  revenue and companies involved in sales and distribution generating more than 15% of revenue.
- Companies generating more than 10% of revenue from the production or distribution of conventional weapons.
- Companies involved in coal based power generation or the mining or distribution of thermal coal.
- Companies generating more than 5% of revenue from nuclear energy.
- Companies involved in the production, sale or distribution of dedicated and key components of controversial weapons, including nuclear weapons.
- Companies that produce, direct, or publish adult entertainment materials.
- Companies assessed as 'fail' under the UN Global Compact.
- Sovereign issuers that do not score sufficiently on the Freedom House Index.
- Sovereign issuers identified in the United Nations Security Council Sanctions and high-risk jurisdictions identified by the Financial Action Task Force.
- Companies involved in Arctic and oils sands drilling.

The Investment Manager's process identifies issuers and sectors that have yet to develop plans to address or improve upon sustainability risks, which may be reflected in valuations.

The Investment Manager will engage with issuers that have not devised plans via targeted engagement, and reward those that are successfully moving along a pathway, by increasing allocations. The Investment Manager's engagement Policy can be found on <a href="https://brandywineglobal.com/PDF/ESGandEngagementPolicy.pdf">https://brandywineglobal.com/PDF/ESGandEngagementPolicy.pdf</a>.

The investment process identifies weaknesses in issuers' sustainability practices, identifies relevant pathways, and outlines the improvements that need to be made (or stay on the course) by measuring KPIs and tracking milestones. This process aims to manage downside ESG risks, create sustainability impact and unlock value.

The Fund will use KPIs and fundamental analysis for portfolio construction, to drive the engagement agenda, and measure impact and progress. These sustainable pathways are meant to provide a continuum for improvement.

The Investment Manager will share environmental and social risks and opportunities with the issuer, continually meet with the decision-makers, and track progress to ensure milestones are met. Further, the Investment Manager will share its KPI metrics (being the mandatory PAI indicators) with the issuer in order for the issuer to understand how they will be measured and the improvements in their KPIs required to continue the Fund's investment.

Collaborative engagements with the Investment Manager equity teams, industry working groups, and banks will be a form of escalation if issuer fails to meet milestones. Divestment will be the final tool for issuer non-compliance.

In managing the Fund, the Investment Manager:

- accounts for ESG risks and opportunities for each buy/hold/sell;
- evaluates portfolio and universe using the Investment Managers proprietary environmental and social scoring/ranking system;
- uses external data to support its definition of sustainability;
- applies all (mandatory) Luxembourg Flag ESG label requirements;
- engages with the weakest scoring eligible issuers in the portfolio or universe to address existing ESG risks;
- commits to excluding the bottom decile of weakest scoring issuers in the universe;
- engages with entities to which it assigns a KPI or is identified as in need of impact/sustainable leadership; and
- increases allocations to issuers with demonstrable positive impact and/or improving composite environmental and social score.
- What are the binding elements of the investment strategy used to select the investments to attain each of the environmental or social characteristics promoted by this financial product?

The binding elements of the investment strategy used to select the investments to attain each of the environmental or social characteristics promoted by the Fund include:

- Commit to exclude the bottom decile (10%) of weakest scoring issuers in universe;
- Commit to invest at least 15% of the AUM in sustainable investments, as defined by SFDR;
- Application of the ESG exclusions further described in the investment strategy.

The process for purchasing securities for the portfolio includes identifying an area where an issuer can have sustainability leadership or which needs improvement, as determined by the Investment Manager and measured by relevant KPIs. For example, these related opportunities and KPIs include countries with high methane emissions due to a large agriculture sector, or a company within that sector that is not tracking methane and GHG emissions. The existing holdings within the portfolio use KPIs to assess whether an issuer has already demonstrated progress in a current area of sustainability or should improve based on the Investment Manager's research and assessment. The Investment Manager may exit a position if minimal or no improvement is reflected in the relevant KPI during or at the end of the requisite period, which is two years for corporate issuers and three years for countries. For example, a company or country may fail to implement a required policy or show a reduction in a metric such as water usage or runoff.

What is the committed minimum rate to reduce the scope of the investments considered prior to the application of that investment strategy?

10% (bottom decile) reduction.

What is the policy to assess good governance practices of the investee companies?

Good governance is assessed through fundamental analysis of the following characteristics: transparency & reporting, board structure, executive compensation, diversity (i.e. board, employees, and gender diversity), judicial effectiveness, corruption and the regulatory framework (i.e. the corporate compliance of regulations in jurisdiction in which the company operates).

Good governance practices include sound management structures, employee relations, remuneration of staff and tax compliance.

Furthermore, the Fund tracks and monitors PAIs for corporates and sovereigns. The Fund also relies on the MSCI ESG data to identify "UNGC failures" which are companies that have a high risk of violating the UNGC principles. These companies are excluded from the investments.



# Asset allocation describes the share of investments in specific assets.

Taxonomy-aligned activities are expressed as a share of:

- turnover reflecting the share of revenue from green activities of investee companies
- capital
  expenditure
  (CapEx) showing
  the green
  investments made
  by investee
  companies, e.g. for
  a transition to a
  green economy.
- operational expenditure (OpEx) reflecting green operational activities of investee companies.

#### What is the asset allocation planned for this financial product?

The Investment Manager employs a binding proprietary ESG methodology which is applied to at least 90% of the Fund's portfolio. The remaining portion (<10%) of the portfolio is not aligned with the promoted characteristics and consists primarily of liquid.

Out of the Fund's portfolio segment which is aligned with the promoted environmental and/or social characteristics, the Fund undertakes a further commitment to invest a minimum of 15% of its portfolio to sustainable investments.



**#1** Aligned with E/S characteristics includes the investments of the financial product used to attain the environmental or social characteristics promoted by the financial product.

**#2 Other** includes the remaining investments of the financial product which are neither aligned with the environmental or social characteristics, nor are qualified as sustainable investments.

The category **#1 Aligned with E/S characteristics** covers:

- The sub-category **#1A Sustainable** covers sustainable investments with environmental or social objectives.
- The sub-category **#1B Other E/S characteristics** covers investments aligned with the environmental or social characteristics that do not qualify as sustainable investments.

### How does the use of derivatives attain the environmental or social characteristics promoted by the financial product?

The ESG methodology is applied to the notional value of derivatives used to gain long exposure to bond futures and single-name credit derivatives.. Notional value for long positions is counted towards the ESG scoring.

To comply with the EU Taxonomy, the criteria for fossil gas include limitations on emissions and switching to renewable power or low-carbon fuels by the end of 2035. For nuclear energy, the criteria include comprehensive safety and waste management rules. **Enabling activities** directly enable other activities to make a substantial contribution to an environmental objective. **Transitional** activities are activities for which low-carbon alternatives are not vet available and

among others have

greenhouse gas

emission levels corresponding to

the best performance.





#### To what minimum extent are sustainable investments with an environmental objective aligned with the EU Taxonomy?

The Fund does not invest in sustainable investments with an environmental objective aligned with the EU Taxonomy.

Does the financial product invest in fossil gas and/or nuclear energy related activities that comply with the EU Taxonomy<sup>133</sup>?

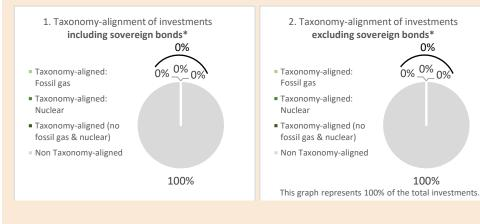


The two graphs below show in green the minimum percentage of investments that are aligned with the EU Taxonomy. As there is no appropriate methodology to determine the Taxonomy-alignment of sovereign bonds\*, the first graph shows the Taxonomy alignment in relation to all the investments of the financial product including sovereign bonds, while the second graph shows the Taxonomy alignment only in relation to the investments of the financial product other than sovereign bonds.

0%

0% 0% 0%

100%



What is the minimum share of investments in transitional and enabling activities? The Fund does not invest in transitional and enabling activities.

For the purpose of these graphs, 'sovereign bonds' consist of all sovereign exposures



What is the minimum share of sustainable investments with an environmental objective that are not aligned with the EU Taxonomy?

15% of the Fund's investments will be in sustainable investments with an environmental objective that are not aligned with the EU Taxonomy.



What is the minimum share of socially sustainable investments?

0%.

<sup>&</sup>lt;sup>133</sup> Fossil gas and/or nuclear related activities will only comply with the EU Taxonomy where they contribute to limiting climate change ("climate change mitigation") and do not significantly harm any EU Taxonomy objective - see explanatory note in the left hand margin. The full criteria for fossil gas and nuclear energy economic activities that comply with the EU Taxonomy are laid down in Commission Delegated Regulation (EU) 2022/1214.



What investments are included under "#2 Other", what is their purpose and are there any minimum environmental or social safeguards?

"#2 Other" comprises cash held on deposit, derivative instruments used for hedging and derivatives for which there are no minimum environmental or social safeguards.



Reference

the financial product attains the

social

**benchmarks** are indexes to

measure whether

environmental or

characteristics that

they promote.

Is a specific index designated as a reference benchmark to determine whether this financial product is aligned with the environmental and/or social characteristics that it promotes?

No.

How is the reference benchmark continuously aligned with each of the environmental or social characteristics promoted by the financial product?

N/A.

How is the alignment of the investment strategy with the methodology of the index ensured on a continuous basis?

N/A.

How does the designated index differ from a relevant broad market index?

N/A

Where can the methodology used for the calculation of the designated index be found?

N/A.



Where can I find more product specific information online?

More product-specific information can be found on the website:

http://www.franklintempleton.ie/34111

## Supplement for the FTGF Western Asset US Government Liquidity Fund

This Supplement is dated 21 February 2023.

This Supplement contains information specific to the FTGF Western Asset US Government Liquidity Fund (the "Fund"), a sub-fund of Franklin Templeton Global Funds plc. The Company is an umbrella fund with segregated liability between sub-funds. This Supplement forms part of and should be read in conjunction with the latest Base Prospectus.

**INVESTMENT OBJECTIVE AND POLICIES:** The Fund's investment objective is to maintain the principal of the Fund and provide a return in line with money market rates.

The Fund invests at least 99.5% of its Net Asset Value in:

- (i) eligible Money Market Instruments issued or guaranteed separately by the European Union, the national, regional and local administrations of the Member States or their central banks, the European Central Bank, the European Investment Bank, the European Investment Fund, the European Stability Mechanism, the European Financial Stability Facility, a central authority or central bank of a third country (including the US), the International Monetary Fund, the International Bank for Reconstruction and Development, the Council of Europe Development Bank, the European Bank for Reconstruction and Development, the Bank for International Settlements, and any other relevant international financial institution or organisation to which one or more Member States belong and which issuers may include, without limitation, Federal National Mortgage Association (Fannie Mae), Federal Home Loan Mortgage Corporation (Freddie Mac) Government National Mortgage Association (Ginnie Mae), Student Loan Marketing Association (Sallie Mae), Federal Farm Credit Banks Funding Corporation and Federal Home Loan Bank ("Public Debt Money Market Instruments")<sup>134</sup>;
- (ii) eligible Reverse Repurchase Agreements secured with Public Debt Money Market Instruments; and
- (iii) cash deposits held in US Dollars.

By way of derogation, the Fund is authorised by the Central Bank to invest up to 100% of its Net Asset Value in Public Debt Money Market Instruments provided that (i) it holds Public Debt Money Market Instruments from at least six different issues by issuer, (ii) and that it limits the investment in Public Debt Money Market Instruments from the same issue to a maximum of 30% of its Net Asset Value.

The Fund invests at least two-thirds of its Net Asset Value in Public Debt Money Market Instruments denominated in US Dollars and issued by US issuers.

The Fund limits the Weighted Average Maturity of its portfolio to 60 days or less and limits the Weighted Average Life of its portfolio to 120 days or less. The Fund complies on an ongoing basis with the portfolio rules described in the "Eligible Assets and Portfolio Rules" section at the end of this Supplement.

The Fund's maximum exposure to Reverse Repurchase Agreements, based on the notional value of such instruments, is 100% of its Net Asset Value. It is expected that the Fund will have exposure to these instruments in the range of 0% to 30% of its Net Asset Value.

The Fund does not intend to use financial derivative instruments for any purpose.

A maximum of 10% of the Fund's Net Asset Value may be invested in units or shares of other MMFs.

<sup>&</sup>lt;sup>134</sup> The eligibility criteria for Public Debt Money Market Instruments and reverse repurchase agreements and portfolio rules applicable to the Fund are further described in the "Eligible Assets and Portfolio Rules" section at the end of this Supplement.

The Fund is a short-term public debt constant Net Asset Value ("CNAV") Money Market Fund in accordance with the requirements of the Central Bank Regulations. The constant Net Asset Value per Share is rounded to the nearest cent. The Fund seeks to maintain a constant Net Asset Value per Share in respect of its Distributing Share Classes. The Net Asset Value of the Accumulating Share Classes of the Fund will fluctuate. The Fund's assets will be valued on the basis of the amortised cost method as well as on the basis of the mark-to-market or mark-to-model method. The Investment Manager and Sub-Investment Manager (collectively, "Western Asset") shall monitor the difference between the constant NAV (calculated based on the amortised cost method) and the NAV calculated in accordance with the mark-to-market or mark-to-model method and publish it daily on <a href="https://www.lmwamoneymarket.com">www.lmwamoneymarket.com</a>. If such difference exceeds 0.50% on a Dealing Day, the Fund's Net Asset Value will be calculated using a mark-to-market or mark-to-model valuation rather than a constant Net Asset Value using the amortised cost method of valuation.

The Company will make available on <a href="www.lmwamoneymarket.com">www.lmwamoneymarket.com</a> the following information in respect of the Fund to its Shareholders on a weekly basis:

- (i) the maturity breakdown of the portfolio;
- (ii) the credit profile;
- (iii) the Weighted Average Maturity and Weighted Average Life;
- (iv) details of the 10 largest holdings, including the name, country, maturity and asset type, and the counterparty in the case of Reverse Repurchase Agreements;
- (v) the total value of the assets; and
- (vi) the net yield.

The Fund does not rely on external support to guarantee its liquidity or to stabilise its constant Net Asset Value per Share. The Fund is not a guaranteed investment. There is a risk that Shareholders might not recover their initial investment. **The value of an investment in the Fund, in contrast to a deposit, may fluctuate.** 

If the Fund is assigned an external credit rating<sup>135</sup>, this rating will have been solicited or financed by Western Asset.

#### **Credit Quality Assessment Procedure:**

A prudent internal credit quality assessment procedure is applied for determining the credit quality of the Money Market Instruments held by the Fund (the "Credit Quality Assessment Procedure"). This procedure is based on prudent, systematic and continuous assessment methodologies that include an analysis of factors that influence the creditworthiness of the issuers of those Money Market Instruments and the credit quality of the Public Debt Money Market Instruments. These methodologies are reviewed at least annually to ensure they are appropriate. The Credit Quality Assessment Procedure and the reviews shall be performed by Western Asset and will not be undertaken by the teams who perform or are responsible for the portfolio management of the Fund.

#### **Liquidity Management Procedures:**

Prudent and rigorous liquidity management procedures are applied in managing the Fund. The following describes the actions to be taken where the Fund's weekly maturing assets fall below weekly liquidity thresholds:

(i) where weekly maturing assets fall below 30% of the Net Asset Value of the Fund and the net daily redemptions on a single Dealing Day exceed 10% of the Net Asset Value of the Fund,

-

<sup>&</sup>lt;sup>135</sup> Credit ratings must be provided by a registered and certified credit agency in accordance with Regulation (EC) No 1060/2009 of the European Parliament and of the Council of 16 September 2009 on credit rating agencies.

Western Asset will immediately inform the Directors. The Directors will decide whether to apply one or more of the following measures:

- (a) apply liquidity fees on redemptions that adequately reflect the cost to the Fund of achieving liquidity and ensure that Shareholders who remain in the Fund are not unfairly disadvantaged when other Shareholders redeem their Shares during the period;
- apply redemption gates that limit the amount of Shares to be redeemed in the Fund on any (b) one Dealing Day to a maximum of 10% of the Shares in the Fund for any period up to 15 Business Days<sup>136</sup>:
- suspend redemptions for any period up to 15 Business Days; or (c)
- (d) take no immediate action other than adopting as a priority objective the correction of that situation taking due account of the interests of the Fund's Shareholders.
- (ii) where weekly maturing assets fall below 10% of the Net Asset Value of the Fund, Western Asset will immediately inform the Directors and the Directors will apply one or more of the following measures:
  - apply liquidity fees on redemptions that adequately reflect the cost to the Fund of achieving (a) liquidity and ensure that Shareholders who remain in the Fund are not unfairly disadvantaged when other investors redeem their Shares during the period; or
  - (b) suspend redemptions for a period of up to 15 Business Days.

If the Directors suspend redemptions for the Fund and the total duration of such suspensions exceeds 15 Business Days within a period of 90 days, the Fund will automatically cease to be a public debt CNAV Money Market Fund and will be terminated. Each Shareholder in the Fund will immediately be informed in writing of such event.

The Fund's investments will be limited by these policies and the applicable requirements of the MMF Regulation (as set out at the end of this Supplement). In the event of a conflict, the more restrictive limitation will apply.

BENCHMARK: The Fund's benchmark index is the FTSE 1-month US Treasury Bill Index (the "Benchmark"). The Fund is actively managed, and the Investment Manager is not constrained by the Benchmark. The Investment Manager has discretion in selecting investments within the Fund's objective and investment policies and the applicable requirements of the MMF Regulation. The Benchmark is used for performance comparison purposes and by the Investment Manager in measuring and managing investment risk. The Fund's investments will include components of the Benchmark, although the weightings of the Fund's holdings may differ materially from those of the Benchmark and will normally include instruments not included in the Benchmark. The Investment Manager may overweight such investments in the Benchmark and include other non-Benchmark instruments which it considers to offer more attractive risk and reward characteristics and may underweight or not invest at all in other Benchmark investments which the Investment Manager considers less attractive.

FUND CATEGORY: Short-term public debt CNAV Money Market Fund.

PROFILE OF A TYPICAL INVESTOR: The Fund could be a suitable investment for investors who are looking to invest in a fund that is seeking a reasonable level of current income in line with money market rates while preserving its capital.

<sup>136</sup> On any Dealing Day where a redemption gate applies, redemptions in excess of 10% will be deferred to the next Dealing Day. Deferred redemptions will be added to redemption requests received on that next Dealing Day. They will not have priority. Please note that redemption gates may apply on successive Dealing Days.

#### **PRIMARY RISKS:** The Fund's primary risks are:

- Risks of Debt Securities
  - Risk of Government Securities
  - Interest Rate Risk
  - o Liquidity Risk
  - Credit Risk
- Concentration Risk
- Investments in Money Market Funds

**INVESTMENT MANAGER:** Western Asset Management Company Limited.

SUB-INVESTMENT MANAGER: Western Asset Management Company, LLC.

BASE CURRENCY OF FUND: US Dollar.

#### KEY INFORMATION FOR BUYING. SELLING AND EXCHANGING SHARES: 137

**Dealing Deadline:** 4.00 P.M. in New York (Eastern Time) in the United States on the relevant

Dealing Day or such other time as the Directors may decide and notify in advance to Shareholders; provided that on any day when the New York Stock Exchange ("NYSE"), the Federal Reserve Bank of New York ("FRBNY") or the US bond markets (as recommended by the US Securities Industry and Financial Markets Association ("SIFMA")) close early due to an unanticipated event, or if trading on the NYSE is restricted or if there is an emergency, the Dealing Deadline may be at the time of any such closing time but no later than 4.00 pm in New York (Eastern Time) in the United States. When SIFMA recommends an early close to the US bond markets on a business day before or after a day on which a US holiday is celebrated, the Dealing Deadline may be at or prior to the SIFMA recommended closing time but no later than 4.00 pm in New York (Eastern Time) in the United States, or such other time as the Directors may decide and notify in

advance to Shareholders.

Valuation Point: 4.00 pm in New York (Eastern Time) in the United States or such other time

as the Directors may determine and notify in advance to Shareholders, but in

no event earlier than the Dealing Deadline.

Settlement: For Class A Shares, Class A (G) US\$ Accumulating Shares and Class A (G)

US\$ Distributing (D) Shares: one Business Day after the relevant Dealing Day for Share subscriptions and one Business Day from receipt by the Administrator of correct redemption documentation for Share redemptions.

For all other Share Classes: three Business Days after the relevant Dealing Day for Share subscriptions and three Business Days from receipt by the Administrator of correct redemption documentation for Share redemptions.

Business Day: means a day on which the FRBNY, the NYSE and the US bond markets are

open for normal business or any such other day as the Directors may determine and notify in advance to Shareholders. Therefore, the Fund will be closed the days on which the following US holidays are observed: New Year's Day, Martin Luther King, Jr. Day, Presidents' Day, Good Friday, Memorial Day, Independence Day, Labor Day, Columbus Day, Veterans Day, Thanksgiving Day and Christmas Day. The NYSE, FRBNY and US bond markets are also closed on weekends and may be closed because of an emergency or other

unanticipated event.

**Share Class Types:** See Summary of Shares table on the following page.

**Fees & Expenses:** See Summary of Shares table on the following page.

<sup>137</sup> See the Base Prospectus for more information.

#### **SUMMARY OF SHARES**

| SHARE CLASS TYPES   |                    |  |            |            |            |            |            |                  |            |             |               |               |
|---|--------------------|--|------------|------------|------------|------------|------------|------------------|------------|-------------|---------------|---------------|
|   | Class<br>A         | Class<br>B   | Class<br>C | Class<br>E | Class<br>F | Class<br>R | Class<br>X | Premier<br>Class | S<br>Class | LM<br>Class | Class<br>A(G) | Class<br>L(G) |
| Accumulating Share Classes                                | Yes                | Yes  | Yes        | Yes        | No         | No         | Yes        | Yes              | No         | Yes         | Yes           | Yes           |
| Distributing Share Classes (other than Plus (e) and Plus) | Yes                | Yes  | Yes        | Yes        | No         | No         | Yes        | Yes              | No         | Yes         | Yes           | Yes           |
| Frequency of Dividend<br>Declarations                     | Daily, m           | eaily, monthly, quarterly, semi-annually and annually for Share Classes available.  Daily  Daily |            |            |            |            |            |                  | Daily      |             |               |               |
| Distributing Plus (e) Share Classes                       | No                 | No   | No         | No         | No         | No         | No         | No               | No         | No          | No            | No            |
| Distributing Plus Share Classes                           | No                 | No   | No         | No         | No         | No         | No         | No               | No         | No          | No            | No            |
| FEES & EXPENSES   |                    |  |            |            |            |            |            |                  |            |             |               |               |
| Initial Sales Charge                                      | 5.00%              | None   | None       | 2.50%      | N/A        | N/A        | None       | None             | N/A        | None        | None          | None          |
| Contingent Deferred Sales Charges                         | None               | 5.00%  | 1.00%      | None       | N/A        | N/A        | None       | None             | N/A        | None        | None          | 1.00%         |
| Annual Management Fee                                     | 0.80%              | 1.05%  | 1.30%      | 1.40%      | N/A        | N/A        | 0.60%      | 0.30%            | N/A        | None        | 0.80%         | 0.80%         |
| Annual Shareholder Services                               | None               | None   | None       | None       | N/A        | N/A        | None       | None             | N/A        | None        | None          | None          |
| Annual Administration & Depositary Fee                    | 0.15%              | 0.15%  | 0.15%      | 0.15%      | N/A        | N/A        | 0.15%      | 0.15%            | N/A        | 0.15%       | 0.15%         | 0.15%         |
| OTHER INFORMATION   |                    |  |            |            |            |            |            |                  |            |             |               |               |
| Currency Denominations                                    | US Dollars (US\$). |  |            |            |            |            |            |                  |            |             |               |               |
| Minimum Subscription Amounts                              | See Sch            | See Schedule IX of the Base Prospectus.  |            |            |            |            |            |                  |            |             |               |               |
| Share Class Eligibility & Restrictions                    | See Sch            | nedule V   | of the Bas | e Prospe   | ctus.      |            |            |                  |            |             |               |               |

#### **APPENDIX A**

#### ELIGIBLE ASSETS AND PORTFOLIO RULES FOR THE FUND

The Fund must comply at all times with the investment restrictions applying to UCITS funds as set out in Schedule II of the Base Prospectus and the investment restrictions applying to all Money Market Funds as described in Appendix B of this Supplement. The specific restrictions relating to eligible assets and portfolio rules applying to the Fund under the MMF Regulations are set out below.

#### **Eligible Assets**

Eligible Public Debt Money Market Instruments must fulfil the following requirements:

- (i) fall within one of the categories of Money Market Instruments;
- (ii) have either (a) a legal maturity at issuance of 397 days or less, or (b) a residual maturity of 397 days or less; and
- (iii) the issuer and the quality of the Money Market Instrument must have received a favourable assessment under the Credit Quality Assessment Procedure unless they are issued by the European Union, a central authority or central bank of a Member State, the European Central Bank, the European Investment Bank, the European Stability Mechanism or the European Financial Stability Facility.

Eligible Reverse Repurchase Agreements must fulfil the following conditions:

- (i) the Fund must have the right to terminate the agreement at any time upon giving prior notice of no more than two Business Days;
- (ii) the market value of the assets received as part of the Reverse Repurchase Agreement must be at all times at least equal to the value of the cash paid out;
- (iii) the assets received by the Fund must be eligible Public Debt Money Market Instruments and cannot be sold, reinvested, pledged or otherwise transferred;
- (iv) the assets received by the Fund must be issued by an entity that is independent from the counterparty and is expected not to display a high correlation with the performance of the counterparty;
- (v) the Fund must be able to recall the full amount of cash at any time on either an accrued basis or a mark-to-market basis. When the cash is recallable at any time on a mark-to-market basis, the mark-to-market value of the Reverse Repurchase Agreement must be used for the calculation of the Fund's Net Asset Value; and
- (vi) the Fund may receive as part of a Reverse Repurchase Agreement eligible Public Debt Money Market Instruments that have a legal maturity at issuance of more than 397 days or a residual maturity of more than 397 days provided that those assets has received a favourable assessment under the Credit Quality Assessment Procedure.

The Fund is not permitted to borrow or lend cash. The Fund may enter into operational liquidity facilities which do not constitute borrowing or lending for the purposes of the MMF Regulation.

#### Portfolio Rules for Short-Term Money Market Funds

The Fund must comply on an ongoing basis with the following requirements:

- (i) at least 10% of the Fund's Net Asset Value is to be comprised of daily maturing assets, Reverse Repurchase Agreements which are able to be terminated by giving prior notice of one Business Day or cash which is able to be withdrawn by giving prior notice of one Business Day. The Fund is not to acquire any asset other than a daily maturing asset when such acquisition would result in the Fund investing less than 10% of its portfolio in daily maturing assets;
- (ii) at least 30% of the Fund's Net Asset Value is to be comprised of weekly maturing assets, Reverse Repurchase Agreements which are able to be terminated by giving prior notice of five Business Days or cash which is able to be withdrawn by giving prior notice of five Business Days. The Fund is not to acquire any asset other than a weekly maturing asset when such acquisition would result in the Fund investing less than 30% of its portfolio in weekly maturing assets. For the purpose of the calculation, Public Debt Money Market Instruments that are highly liquid, can be redeemed and settled within one Business Day, and have a residual maturity of up to 190 days may also be included in the weekly maturing assets of the Fund, up to a limit of 17.5% of its Net Asset Value.

#### **APPENDIX B**

#### MONEY MARKET FUND INVESTMENT RESTRICTIONS

| 1   | Eligible Assets   |
|-----|---|
| -   | A money market fund ("MMF") shall invest only in one or more of the following categories of financial   |
| 4.4 | assets and only under the conditions specified in the Money Market Fund Regulation ("MMFR"):  |
| 1.1 | Money market instruments.   |
| 1.2 | Eligible securitisations and asset-backed commercial paper ("ABCPs").   |
| 1.3 | Deposits with credit institutions.  |
| 1.4 | Financial derivative instruments.   |
| 1.5 | Repurchase agreements that fulfil the conditions set out in Article 14.   |
| 1.6 | Reverse repurchase agreements that fulfil the conditions set out in Article 15.   |
| 1.7 | Units or shares of other MMFs.  |
| 2   | Investment Restrictions   |
| 2.1 | An MMF shall invest no more than:   |
|     | (a) 5% of its assets in money market instruments, securitisations and ABCPs issued by the same body;  |
|     | (b) 10% of its assets in deposits made with the same credit institution, unless the structure of  |
|     | the banking sector in the Member State in which the MMF is domiciled is such that there are   |
|     | insufficient viable credit institutions to meet that diversification requirement and it is not economically feasible for the MMF to make deposits in another Member State, in which case    |
|     | up to 15% of its assets may be deposited with the same credit institution.  |
| 2.2 | Diviney of deregation from point (a) of personnel 2.4 a V/NAV/ MMF requirement to 4.00/ af its  |
| 2.2 | By way of derogation from point (a) of paragraph 2.1, a VNAV MMF may invest up to 10% of its assets in money market instruments, securitisations and ABCPs issued by the same body provided |
|     | that the total value of such money market instruments, securitisations and ABCPs held by the VNAV   |
|     | MMF in each issuing body in which it invests more than 5% of its assets does not exceed 40 % of the value of its assets.  |
|     | the value of its assets.  |
| 2.3 | The aggregate of all of an MMF's exposures to securitisations and ABCPs shall not exceed 15% of   |
|     | the assets of the MMF. As from the date of application of the delegated act referred to in Article 11(4), the aggregate of all  |
|     | of an MMF's exposures to securitisations and ABCPs shall not exceed 20% of the assets of the  |
|     | MMF, whereby up to 15 % of the assets of the MMF may be invested in securitisations and ABCPs   |
|     | that do not comply with the criteria for the identification of STS securitisations and ABCPs.   |
| 2.4 | The aggregate risk exposure of an MMF to the same counterparty to OTC derivative transactions   |
|     | which fulfil the conditions set out in Article 13 of the MMFR shall not exceed 5% of the assets of the  |
|     | MMF.  |
| 2.5 | The cash received by the MMF as part of the repurchase agreement does not exceed 10% of its   |
|     | assets.   |
| 2.6 | The aggregate amount of cash provided to the same counterparty of an MMF in reverse repurchase  |
|     | agreements shall not exceed 15% of the assets of the MMF.   |
| 27  | Notwithstanding paragraphs 2.1 and 2.4 shows on MME shall not combine where to do no world  |
| 2.7 | Notwithstanding paragraphs 2.1 and 2.4 above, an MMF shall not combine, where to do so would result in an investment of more than 15% of its assets in a single body, any of the following: |
|     | - investments in money market instruments, securitisations and ABCPs issued by that body;   |
|     | - deposits made with that body;   |
|     | OTC financial derivative instruments giving counterparty risk exposure to that body.  |

- 2.8 By way of derogation from the diversification requirement provided for in paragraph 2.7, where the structure of the financial market in the Member State in which the MMF is domiciled is such that there are insufficient viable financial institutions to meet that diversification requirement and it is not economically feasible for the MMF to use financial institutions in another Member State, the MMF may combine the types of investments referred to in points (a) to (c) up to a maximum investment of 20% of its assets in a single body.
- An MMF may invest up to 100% of its assets in different money market instruments issued or guaranteed separately or jointly by the Union, the national, regional and local administrations of the Member States or their central banks, the European Central Bank, the European Investment Bank, the European Investment Fund, the European Stability Mechanism, the European Financial Stability Facility, a central authority or central bank of a third country, the International Monetary Fund, the International Bank for Reconstruction and Development, the Council of Europe Development Bank, the European Bank for Reconstruction and Development, the Bank for International Settlements, or any other relevant international financial institution or organisation to which one or more Member States belong.
- **2.10** Paragraph 2.9 shall only apply where all of the following requirements are met:
  - (a) the MMF holds money market instruments from at least six different issues by the issuer;
  - (b) the MMF limits the investment in money market instruments from the same issue to a maximum of 30% of its assets;
  - (c) the MMF makes express reference, in its fund rules or instruments of incorporation, to all administrations, institutions or organisations referred to in the first subparagraph that issue or guarantee separately or jointly money market instruments in which it intends to invest more than 5% of its assets;
  - (d) the MMF includes a prominent statement in its prospectus and marketing communications drawing attention to the use of the derogation and indicating all administrations, institutions or organisations referred to in the first subparagraph that issue or guarantee separately or jointly money market instruments in which it intends to invest more than 5% of its assets.
- 2.11 Notwithstanding the individual limits laid down in paragraph 2.1, an MMF may invest no more than 10% of its assets in bonds issued by a single credit institution that has its registered office in a Member State and is subject by law to special public supervision designed to protect bond-holders. In particular, sums deriving from the issue of those bonds shall be invested in accordance with the law in assets which, during the whole period of validity of the bonds, are capable of covering claims attaching to the bonds and which, in the event of failure of the issuer, would be used on a priority basis for the reimbursement of the principal and payment of the accrued interest.
- 2.12 Where an MMF invests more than 5% of its assets in the bonds referred to in paragraph 2.11 issued by a single issuer, the total value of those investments shall not exceed 40% of the value of the assets of the MMF.
- Notwithstanding the individual limits laid down in paragraph 2.1, an MMF may invest no more than 20% of its assets in bonds issued by a single credit institution where the requirements set out in point (f) of Article 10(1) or point (c) of Article 11(1) of Delegated Regulation (EU) 2015/61 are met, including any possible investment in assets referred to in paragraph 2.11.
- Where an MMF invests more than 5% of its assets in the bonds referred to in paragraph 2.13 issued by a single issuer, the total value of those investments shall not exceed 60% of the value of the assets of the MMF, including any possible investment in assets referred to in paragraph 2.11, respecting the limits set out therein.
- 2.15 Companies which are included in the same group for the purposes of consolidated accounts under Directive 2013/34/EU of the European Parliament and of the Council or in accordance with recognised international accounting rules, shall be regarded as a single body for the purpose of calculating the limits referred to in paragraphs 2.1 to 2.8.

| 3   | Eligible units or shares of MMFs  |
|-----|---|
| 3.1 | An MMF may acquire the units or shares of any other MMF ('targeted MMF') provided that all of the following conditions are fulfilled:   |
|     | <ul><li>(a) no more than 10% of the assets of the targeted MMF are able, according to its fund rules or instruments of incorporation, to be invested in aggregate in units or shares of other MMFs;</li><li>(b) the targeted MMF does not hold units or shares in the acquiring MMF.</li></ul>  |
| 3.2 | An MMF whose units or shares have been acquired shall not invest in the acquiring MMF during the period in which the acquiring MMF holds units or shares in it.   |
| 3.3 | An MMF may acquire the units or shares of other MMFs, provided that no more than 5% of its assets are invested in units or shares of a single MMF.  |
| 3.4 | An MMF may, in aggregate, invest no more than 17.5% of its assets in units or shares of other MMFs.   |
| 3.5 | Units or shares of other MMFs shall be eligible for investment by an MMF provided that all of the following conditions are fulfilled:  (a) the targeted MMF is authorised under the MMFR;  (b) where the targeted MMF is managed, whether directly or under a delegation, by the same manager as that of the acquiring MMF or by any other company to which the manager of the acquiring MMF is linked by common management or control, or by a substantial direct or indirect holding, the manager of the targeted MMF, or that other company, is prohibited from charging subscription or redemption fees on account of the investment by the acquiring MMF in the units or shares of the targeted MMF; |
| 3.6 | Short-term MMFs may only invest in units or shares of other short-term MMFs.  |
| 3.7 | Standard MMFs may invest in units or shares of short-term MMFs and standard MMFs.   |

## Fund Supplement for the Legg Mason Batterymarch International Large Cap Fund

This Supplement is dated 21 February 2023.

This Supplement contains information specific to the Legg Mason Batterymarch International Large Cap Fund (the "Fund"), a sub-fund of Franklin Templeton Global Funds plc. The Company is an umbrella fund with segregated liability between sub-funds. This Supplement forms part of and should be read in conjunction with the latest Base Prospectus.

This Fund is closed to new subscriptions (including conversions into the Fund) and is in the process of being terminated.

**INVESTMENT OBJECTIVE AND POLICIES:** The Fund's investment objective is to generate long-term capital appreciation.

The Fund will invest at all times at least 70% of its Net Asset Value in equity securities of non-US Companies each of which has a capitalisation of US\$750 million or more, which stocks are listed or traded on Regulated Markets listed in Schedule III of the Base Prospectus. Generally, the Fund invests in a number of different countries and it is expected that the Fund will invest at least 70% of its Net Asset Value assets in equity securities of companies with large capitalisations in at least three non-US markets. The Manager looks for well established companies which appear to be reasonably valued compared to their long-term earnings potential. These companies will be organised, incorporated or headquartered in a range of markets outside of the US, providing exposure to a range of non-US economies. The Fund may invest in preferred stock and equity related securities, and also, to a limited extent, may purchase units of other investment funds, including units or shares of other collective investment schemes within the meaning of Regulation 68(1)(e) of the UCITS Regulations (subject to a maximum of 10% of the Fund's Net Asset Value), that invest in non-US securities and which are listed or traded on Regulated Markets worldwide. No more than 5 per cent of the Fund's Net Asset Value will be invested in warrants. The Fund may also invest in Depository Receipts. The Fund may also invest in certain types of derivatives as described in the "Investment Techniques and Instruments and Financial Derivative Instruments" section in the Base Prospectus, but only for efficient portfolio management purposes. Although the Fund invests primarily in publicly traded equity securities, it may, but is not required to, invest in aggregate up to 30% of its Net Asset Value in other non-US securities, including debt securities and convertible securities and Money Market Instruments, Depository Receipts, non-publicly traded securities and mortgage-backed or asset-backed securities, Investors should note that an investment in the Fund should not constitute a substantial proportion of an investment portfolio and may not be appropriate for all investors.

Investors' attention is drawn to the section entitled "Further Information on the Securities in Which the Funds May Invest" in the Base Prospectus.

FUND CATEGORY: Equity Fund.

**PROFILE OF A TYPICAL INVESTOR:** The Fund could be a suitable investment for investors who are looking to invest in a fund that is seeking long-term capital appreciation and who are willing to accept fluctuations (sometimes significant) in the Net Asset Value per Share of the Fund during the short term.

**DERIVATIVE RISK MEASUREMENT METHODOLOGY:** Commitment approach.

BASE CURRENCY OF FUND: US Dollar.

### KEY INFORMATION FOR BUYING, SELLING AND EXCHANGING SHARES: 138

Dealing Deadline: 4.00 pm in New York (Eastern Time) in the United States on the relevant

Dealing Day.

Valuation Point: 4.00 pm in New York (Eastern Time) in the United States.

**Settlement:** Three Business Days after the relevant Dealing Day for Share subscriptions.

Three Business Days from receipt by the Administrator of correct redemption

documentation for Share redemptions.

Business Day: A day on which the New York Stock Exchange is open for normal business or

any such other day as the Directors may determine and notify in advance to

Shareholders.

**Share Class Types:** See Summary of Shares table on the following page.

**Fees & Expenses:** See Summary of Shares table on the following page.

<sup>&</sup>lt;sup>138</sup> See the Base Prospectus for more information.

#### **SUMMARY OF SHARES:**

| SHARE CLASSES AVAILA  | BLE                              |  |  |                                  |                         |                          |                        |   |                          |                         |  |
|---|----------------------------------|--|--|----------------------------------|-------------------------|--------------------------|------------------------|---|--------------------------|-------------------------|--|
|   | Class A                          | Class B  | Class C                                  | Class E                          | Class F                 | Class R                  | Class X                | Premier<br>Class  | S Class                  | LM Class                |  |
| Accumulating Share Classes                                      | Yes                              | Yes  | Yes                                      | Yes                              | Yes                     | Yes                      | Yes                    | Yes   | No                       | Yes                     |  |
| Distributing Share Classes<br>(other than Plus (e) and<br>Plus) | Yes                              | Yes  | Yes                                      | Yes                              | Yes                     | Yes                      | Yes                    | Yes   | No                       | Yes                     |  |
| Frequency of Dividend Declaration                               | Daily, mo                        | Daily, monthly, quarterly, semi-annually and annually. |  |                                  |                         |                          |                        |   |                          |                         |  |
| Distributing Plus (e) Share Classes                             | Yes                              | No   | No                                       | Yes                              | Yes                     | Yes                      | Yes                    | Yes   | No                       | Yes                     |  |
| Distributing Plus Share<br>Classes                              | Yes                              | No   | No                                       | Yes                              | Yes                     | Yes                      | Yes                    | Yes   | No                       | Yes                     |  |
| Frequency of Dividend Declarations                              | Monthly.                         | Monthly.   |  |                                  |                         |                          |                        |   |                          |                         |  |
| FEES & EXPENSES   | ı                                |  | ı  | ı                                | ı                       | ı                        | ı                      | ı   |                          | ı                       |  |
| Initial Sales Charge  | 5.00%                            | None   | None                                     | 2.50%                            | None                    | None                     | None                   | None  | N/A                      | None                    |  |
| Contingent Deferred Sales<br>Charges                            | None                             | 5.00%  | 1.00%                                    | None                             | None                    | None                     | None                   | None  | N/A                      | None                    |  |
| Annual Management Fee   | 1.40%                            | 1.90%  | 1.90%                                    | 2.15%                            | 1.15%                   | 0.90%                    | 0.70%                  | 0.70%   | N/A                      | None                    |  |
| Annual Shareholder<br>Services Fee                              | 0.35%                            | 0.35%  | 0.35%                                    | 0.35%                            | None                    | 0.35%                    | 0.35%                  | None  | N/A                      | None                    |  |
| Annual Administration and Depositary Fee                        | 0.15%                            | 0.15%  | 0.15%                                    | 0.15%                            | 0.15%                   | 0.15%                    | 0.15%                  | 0.15%   | N/A                      | 0.15%                   |  |
| OTHER INFORMATION   |                                  |  |  |                                  |                         |                          |                        |   | _                        |                         |  |
| Currency Denomination   | Francs (C<br>(HKD); C<br>Won (KR | CHF); Japa<br>anadian D<br>W); Polish                  | nese Yen (<br>ollars (CAI<br>Zloty (PLN) | JPY); Norw<br>)); offshore<br>). | egian Kror<br>Chinese r | ner (NOK);<br>enminbi (C | Swedish Kr<br>NH); New | Australian I<br>conor (SEK)<br>Zealand Do<br>n unhedged | ; Hong Kor<br>Ilars (NZD | ng Dollars<br>); Korean |  |
| Minimum Subscription<br>Amounts                                 |                                  |  | edule IX of t                            |                                  |                         | unchicy are              | , avaliable li         | ii uiiieugeu  | or neaged                | 1 101310115.            |  |
| Share Class Eligibility & Restrictions                          | Please re                        | fer to Sche  | edule V of th                            | ne Base Pr                       | ospectus.               |                          |                        |   |                          |                         |  |
| Initial Offer Price   |                                  |  | section of<br>ts and Initia              |                                  |                         | entitled "A              | dministratio           | on of the C   | ompany –                 | Minimum                 |  |

| GRANDFATHERED SHARE CLASSES                               |             |             |             |  |  |  |  |  |  |
|---|-------------|-------------|-------------|--|--|--|--|--|--|
|   | Class A (G) | Class B (G) | Class L (G) |  |  |  |  |  |  |
| Accumulating Share Classes                                | Yes         | Yes         | Yes         |  |  |  |  |  |  |
| Distributing Share Classes (other than Plus (e) and Plus) | No          | No          | No          |  |  |  |  |  |  |
| Currency Denomination                                     | US\$        | US\$        | US\$        |  |  |  |  |  |  |
| FEES & EXPENSES   |             |             |             |  |  |  |  |  |  |
| Initial Sales Charge                                      | None        | None        | None        |  |  |  |  |  |  |
| Contingent Deferred Sales<br>Charges <sup>1</sup>         | None        | 5.00%       | 1.00%       |  |  |  |  |  |  |
| Annual Management Fee                                     | 1.40%       | 1.90%       | 1.90%       |  |  |  |  |  |  |
| Annual Shareholder Services<br>Fee                        | None        | None        | None        |  |  |  |  |  |  |
| Annual Administration and Custodian Fee                   | 0.15%       | 0.15%       | 0.15%       |  |  |  |  |  |  |

# Fund Supplement for the FTGF Brandywine Global Dynamic US Equity Fund

This Supplement is dated 21 February 2023.

This Supplement contains information specific to the FTGF Brandywine Global Dynamic US Equity Fund (the "Fund"), a sub-fund of Franklin Templeton Global Funds plc. The Company is an umbrella fund with segregated liability between sub-funds. This Supplement forms part of and should be read in conjunction with the latest Base Prospectus.

**INVESTMENT OBJECTIVE AND POLICIES:** The Fund's investment objective is to provide long term capital appreciation.

The Fund invests at least 80% of its Net Asset Value in equity securities of companies with large market capitalisations that (1) have their seat or registered office in the United States or carry on a predominant portion of their activities in the United States and (2) are listed or traded on Regulated Markets as set out in Schedule III of the Base Prospectus.

The Fund invests in common stocks and preferred stocks. Subject to the limit above on investment in equity securities, the Fund may also invest in debt securities issued or guaranteed by US-domiciled issuers, including the United States government, its agencies, instrumentalities, and political subdivisions; corporate debt securities that are listed or traded on Regulated Markets, including freely transferable promissory notes, debentures, commercial paper, certificates of deposits, and bankers acceptances issued by industrial, utility, finance, commercial banking or bank holding company organisations; and warrants. The Fund will only purchase debt securities that are rated Investment Grade at the time of purchase.

A maximum of 10% of the Fund's Net Asset Value may be invested in units or shares of other collective investment schemes within the meaning of Regulation 68(1)(e) of the UCITS Regulations, and such investments will be for the purposes of gaining exposure to the types of instruments described herein or otherwise to pursue the investment objective and policies of the Fund. No more than 5% of the Fund's Net Asset Value will be invested in warrants. The Fund will not invest more than 20% of its Net Asset Value in securities of companies that have their seat or registered office outside the United States and carry on a predominant portion of their activities outside the United States. The Fund may invest in certain types of derivatives, as described in the "Investment Techniques and Instruments and Financial Derivative Instruments" section of the Base Prospectus, including options, futures and options on futures, swaps, forward currency exchange contracts and warrants, but only for efficient portfolio management purposes.

The Investment Manager uses a quantitative investment process, which combines disciplined stock valuation with rigorous portfolio construction. The Investment Manager employs structured rules to identify investment opportunities. The Investment Manager analyses fundamental company and stock information to measure and assess valuation, sentiment and quality with respect to investment opportunities. The Investment Manager selects stocks based on this quantitative research process, which is designed to identify stocks that have upside potential and relatively low downside risk. The Investment Manager does not intend for the Fund to concentrate its investments in any particular industry.

Investors' attention is drawn to the section in the Base Prospectus entitled "Further Information on the Securities in Which the Funds May Invest".

**BENCHMARK:** The Fund's benchmark index is the Russell 1000 Value Index (the "Benchmark"). The Fund is actively managed, and the Investment Manager has discretion in selecting investments within the Fund's objective and investment policies. The Investment Manager seeks to provide an average annualised return for the Fund, on a gross basis over a complete economic cycle of several years, equal to the return of the Benchmark plus 3%. There is no guarantee that the Investment Manager will meet its target, and the targeted return does not take into account the fees charged, which will reduce

the Fund's return. The Fund's investment in any particular sector will not deviate more than 15% from the Benchmark's exposure to that sector.

FUND CATEGORY: Equity Fund.

**PROFILE OF A TYPICAL INVESTOR:** The Fund could be a suitable investment for investors who are looking to invest in a fund that is seeking long term capital appreciation and income and who are willing to accept fluctuations (sometimes significant) in the Net Asset Value per Share of the Fund during the short term.

#### **PRIMARY RISKS:** The Fund's primary risks are:

- Equity Risks
- Concentration Risk
- · Custody and Settlement Risks

#### **DERIVATIVE RISK MEASUREMENT METHODOLOGY:**

**INVESTMENT MANAGER:** Brandywine Global Investment Management, LLC.

BASE CURRENCY OF FUND: US Dollar.

#### KEY INFORMATION FOR BUYING. SELLING AND EXCHANGING SHARES: 139

Dealing Deadline: 4.00 pm in New York (Eastern Time) in the United States on the relevant

Dealing Day.

Valuation Point: 4.00 pm in New York (Eastern Time) in the United States.

**Settlement:** Three Business Days after the relevant Dealing Day for Share subscriptions.

Three Business Days from receipt by the Administrator of correct redemption

documentation for Share redemptions.

Business Day: A day on which the New York Stock Exchange is open for normal business or

any such other day as the Directors may determine and notify in advance to

Shareholders.

**Share Class Types:** See Summary of Shares table on the following page.

**Fees & Expenses:** See Summary of Shares table on the following page.

 $<sup>^{\</sup>rm 139}$  See the Base Prospectus for more detailed information.

#### **SUMMARY OF SHARES:**

| SHARE CLASSES AV  | AILABLE  |  |   |   |   |  |                  |  |   |  |  |  |
|---|--|--|---|---|---|--|------------------|--|---|--|--|--|
|   | Class A  | Class E  | Class F   | Class R   | Class T   | Class X  | Premier<br>Class | S Class  | LM Class                                  |  |  |  |
| Accumulating Share Classes                                      | Yes  | Yes  | Yes   | Yes   | Yes   | Yes  | Yes              | Yes  | Yes                                       |  |  |  |
| Distributing Share<br>Classes (other than<br>Plus (e) and Plus) | Yes  | Yes  | Yes   | Yes   | Yes   | Yes  | Yes              | Yes  | Yes                                       |  |  |  |
| Frequency of<br>Dividend Declarations                           | Daily, monthly, quarterly, semi-annually and annually.   |  |   |   |   |  |                  |  |   |  |  |  |
| Distributing Plus (e)<br>Share Classes                          | Yes  | Yes  | Yes   | Yes   | Yes   | Yes  | Yes              | Yes  | Yes                                       |  |  |  |
| Distributing Plus Share<br>Classes                              | Yes  | Yes  | Yes   | Yes   | Yes   | Yes  | Yes              | Yes  | Yes                                       |  |  |  |
| Frequency of Dividend Declarations                              | Monthly, qua   | Monthly, quarterly, semi-annually and annually.                    |   |   |   |  |                  |  |   |  |  |  |
| FEES & EXPENSES   |  |  |   |   |   |  |                  |  |   |  |  |  |
| Initial Sales Charge  | 5.00%  | 2.50%  | None  | None  | None  | None   | None             | None   | None                                      |  |  |  |
| Contingent Deferred Sales Charges                               | None   | None   | None  | None  | 3.00%   | None   | None             | None   | None                                      |  |  |  |
| Annual Management<br>Fee  | 1.20%  | 1.95%  | 0.95%   | 0.70%   | 1.20%   | 0.60%  | 0.60%            | 0.50%  | None                                      |  |  |  |
| Annual Shareholder<br>Services Fee                              | 0.35%  | 0.35%  | None  | 0.35%   | 0.35%   | 0.35%  | None             | None   | None                                      |  |  |  |
| Annual<br>Supplemental<br>Distribution Fee                      | None   | None   | None  | None  | 1.00%   | None   | None             | None   | None                                      |  |  |  |
| Annual Administration and Depositary Fee                        | 0.15%  | 0.15%  | 0.15%   | 0.15%   | 0.15%   | 0.15%  | 0.15%            | 0.15%  | 0.15%                                     |  |  |  |
| OTHER INFORMATION   | ١  |  |   |   |   |  |                  |  |   |  |  |  |
| Currency<br>Denomination  | (CHF); Japa<br>Dollars (CA<br>(KRW); Poli<br>Share class | anese Yen (Ji<br>.D); offshore<br>ish Zloty (PLN<br>ses in the cur | PY); Norwegia<br>Chinese renn<br>N); South Afric<br>rencies other | an Kroner (No<br>ninbi (CNH);<br>can Rand (ZA<br>than the Bas | OK); Śwedish<br>Brazilian Rea<br>R); Hungaria<br>e Currency a | ollars (SGD); A<br>Kronor (SEK<br>al (BRL); New<br>n Forint (HUF<br>re available in<br>ation – see S | ); Hong Kong     | Dollars (HKI<br>llars (NZD); l<br>una (CZK).<br>r hedged ver | 0); Canadian<br>Korean Won<br>sions. Some |  |  |  |
|   | details.   | iottor typos t   | are not availa  | iolo III ovory (  | ounciley valid  | 3000   | oricadio ix oi   | THE BUSE IT  | oopeolus ioi                              |  |  |  |
| Minimum<br>Subscription<br>Amounts                              | Please refe  | r to Schedule  | IX of the Bas   | se Prospectus   | ;   |  |                  |  |   |  |  |  |
| Share Class<br>Eligibility &<br>Restrictions                    | Please refe  | r to Schedule  | V of the Base   | e Prospectus.   |   |  |                  |  |   |  |  |  |
| Initial Offer Period  | and shall e  | nd at 4.00 pi  | m New York  |   | e) on 21 Aug  | hall begin at 9<br>gust 2023 or<br>ank.  |                  |  |   |  |  |  |
| Initial Offer Price   |  | r to the section   |   | e Prospectus  | entitled "Adm   | ninistration of  | the Company      | / – Minimum  | Subscription                              |  |  |  |

### Fund Supplement for the Legg Mason ClearBridge Emerging Markets Infrastructure Fund

This Supplement is dated 21 February 2023.

This Supplement contains information specific to the Legg Mason ClearBridge Emerging Markets Infrastructure Fund (the "Fund"), a sub-fund of Franklin Templeton Global Funds plc. The Company is an umbrella fund with segregated liability between sub-funds. This Supplement forms part of and should be read in conjunction with the latest Base Prospectus.

This Fund is closed to new subscriptions (including conversions into the Fund) and is in the process of being terminated.

#### **INVESTMENT OBJECTIVE AND POLICIES:**

Investors should note that an investment in the Fund should not constitute a substantial proportion of an investment portfolio and may not be appropriate for all investors.

The Fund's investment objective is to achieve long-term stable growth comprised of regular and consistent income from dividends and interest, plus capital growth, from a portfolio of emerging markets infrastructure securities.

The Fund will invest at least 80% of its Net Asset Value in infrastructure companies via equity and equity-related securities listed or traded on Regulated Markets that are issued by companies that derive at least 50% of their earnings before interest, tax, depreciation and amortisation from assets located in Emerging Market Countries, including India. It is intended that no single Emerging Market Country shall make up more than 40% of the Fund's Net Asset Value. The equity and equity-related securities in which the Fund may invest includes common stock, preferred stock, depositary receipts, rights, warrants and participation notes of infrastructure companies. Participation notes typically will be used only where direct access to equities in a particular market is limited or delayed, which may include, for example, Russia or India.

The Fund will invest in infrastructure assets that possess common investment features. Generally this will result in investment in the following sectors:

- utilities (which may include electric, gas and water utilities and companies with similar characteristics);
- transport (which may include toll roads, bridges, tunnels, rail infrastructure, airports, ports and companies with similar characteristics);
- communications (satellite, wireless tower and other communication network related companies); and
- community and social infrastructure (which may include education, public housing, prison, stadia and related facilities and infrastructure).

The Investment Manager will seek to achieve the investment objective by constructing an investable universe of approximately 150 emerging market infrastructure companies that: (1) have a long life span (generally infrastructure assets are built and expected to last 40 years or more); (2) offer predictable cash flows because of the long-term nature of their contracts and the fact that fees or rents payable to such companies are typically dictated or constrained by regulation; (3) have low earnings volatility; (4) benefit from inflation protection of cash flows or assets; and (5) operate in the infrastructure sector where competition is limited due to high barriers to entry. The Investment Manager researches these companies and the specific business environments in which they operate. An important part of the research is meeting with the management of the companies and making contacts with governments, regulators, suppliers, competitors and other industry stakeholders. The Investment Manager uses a bottom-up approach in selecting investments and performs financial modelling of each company, which analyses how the company is likely to perform in different economic scenarios. The Investment Manager also forecasts macroeconomic development, and this helps identify sectors and regions that may be more attractive for investment. Such macroeconomic forecasts may also result in the

Investment Manager deciding to keep companies in the Fund's portfolio that are less attractive fundamentally but are located in a region or sector where the macroeconomic forecast is positive. To pursue its investment objective and policies, the Fund invests in those companies that the Investment Manager deems to offer over a 5-year holding period the most attractive returns comprised of regular and consistent income from dividends and interest, plus capital growth, against those companies' specific risks. As a guideline, the Fund will usually hold between 25 and 60 different investments.

The Fund may invest up to 20% of its Net Asset Value in securities traded on Russian markets and investment in securities traded on Russian markets will only be made in equity securities which are listed and/or traded on the Moscow Exchange.

The Fund may invest in American, international and global depositary receipts (ADRs / GDRs) of companies which are listed or traded on a Regulated Market as set out in Schedule III of the Base Prospectus.

The Fund may invest up to 20% of its Net Asset Value in closed-ended collective investment schemes such as REITs where the investment policies are consistent with the Fund's investment policies. Any REITs in which the Fund will invest shall be listed or traded on a Regulated Market. The Fund may invest up to 10% of its Net Asset Value in units or shares of other open-ended UCITS or other collective investment schemes within the meaning of Regulation 68(1)(e) of the UCITS Regulations, provided the investment policies and liquidity provisions of these collective investment schemes are consistent with those of the Fund.

The Fund may use certain types of derivatives as described in the "Investment Techniques and Instruments and Financial Derivative Instruments" section of the Base Prospectus, whether for investment purposes or efficient portfolio management purposes, including futures providing exposure to equity and equity-related securities and financial indices meeting the eligibility requirements of the Central Bank, currency swaps, rights and warrants, participation notes and forward currency exchange contracts. The Fund will not take short positions on securities. The participation notes in which the Fund may invest may contain embedded derivatives and/or leverage.

The Fund may be leveraged to up to 100% of its Net Asset Value as a result of its use of derivatives. The Investment Manager will use the commitment approach to measure the Fund's leverage.

Assets of the Fund may be denominated in currencies other than the Base Currency. As a result, the Fund may be exposed to currency risk due to fluctuations in the exchange rate between such currencies and the Base Currency.

The Investment Manager may or may not seek to mitigate this risk through the use of various hedging strategies using derivatives. More information concerning such currency hedging strategies and the risks associated therewith are set forth in the "Investment Techniques and Instruments and Financial Derivative Instruments" and "Risk Factors" sections in the Base Prospectus.

The Fund may use defensive measures, on a temporary and exceptional basis, when the Investment Manager deems it to be in the best interests of Shareholders. When using defensive measures, the Fund may not adhere to the investment policies set out above. For more information, please refer to the "Use of Temporary Defensive Measures" section of the Base Prospectus.

Investors' attention is drawn to the section entitled "Further Information on the Securities in Which the Funds May Invest" in the Base Prospectus.

The Fund is not a complete investment programme, and there can be no assurances it will achieve its objective.

**BENCHMARK:** The Fund's benchmark index is the S&P Emerging Markets Infrastructure Index (the "Benchmark"). The Fund is actively managed, and the Investment Manager is not constrained by the Benchmark. The Fund uses the Benchmark for performance comparison purposes. While some of the Fund's investments may be components of the Benchmark, the weightings of such holdings may differ materially from the weightings in the Benchmark.

#### **FUND CATEGORY:** Equity Fund.

**PROFILE OF A TYPICAL INVESTOR:** The Fund may suit investors who are seeking long-term stable growth comprised of regular and consistent income from dividends and interest, plus capital growth, from a portfolio of emerging markets infrastructure securities and who are willing to accept fluctuations (sometimes significant) in the Net Asset Value per share during the short term.

#### **PRIMARY RISKS:** The Fund's primary risks are:

- Equity Risks
- · Risks of Emerging Markets
- Concentration Risk
- Currency Risks
- Derivatives Risks
- Custody and Settlement Risks
- Infrastructure Risks

**DERIVATIVE RISK MEASUREMENT METHODOLOGY:** Commitment approach.

INVESTMENT MANAGER: ClearBridge Investments (North America) Pty Limited.

BASE CURRENCY OF FUND: US Dollar.

KEY INFORMATION FOR BUYING, SELLING AND EXCHANGING SHARES: 140

Dealing Deadline: 4.00 pm in New York (Eastern Time) in the United States on the relevant

Dealing Day.

**Valuation Point:** 4.00 pm in New York (Eastern Time) in the United States.

**Settlement:** Three Business Days after the relevant Dealing Day for Share subscriptions.

Three Business Days from receipt by the Administrator of correct redemption

documentation for Share redemptions.

Business Day: A day on which the New York Stock Exchange is open for normal business or

any such other day as the Directors may determine and notify in advance to

Shareholders.

**Share Class Types:** See Summary of Shares table on the following page.

Fees & Expenses: See Summary of Shares table on the following page.

 $<sup>^{\</sup>rm 140}$  See the Base Prospectus for more detailed information.

#### **SUMMARY OF SHARES:**

|  | Class A   | Class B  | Class C     | Class E     | Class F   | Class R   | Class T   | Class X  | Premier   | S Class              | LM    |
|--|---|--|-------------|-------------|-----------|-----------|-----------|----------|-----------|----------------------|-------|
|  | Class A   | Class B  | Class C     | Class E     | Class F   | Class R   | Class I   | Class A  | Class     | 3 Class              | Class |
| Accumulating Share Classes   | Yes   | Yes  | Yes         | Yes         | Yes       | Yes       | Yes       | Yes      | Yes       | Yes                  | Yes   |
| Distributing Share<br>Classes<br>(other than Plus (e) and<br>Plus) | Yes   | Yes  | Yes         | Yes         | Yes       | Yes       | Yes       | Yes      | Yes       | Yes                  | Yes   |
| Frequency of Dividend Declarations                                 | Daily, mo   | Daily, monthly, quarterly, semi-annually and annually.   |             |             |           |           |           |          |           |                      |       |
| Distributing Plus (e)<br>Share Classes                             | Yes   | No   | No          | Yes         | Yes       | Yes       | Yes       | Yes      | Yes       | Yes                  | Yes   |
| Distributing Plus Share<br>Classes                                 | Yes   | No   | No          | Yes         | Yes       | Yes       | Yes       | Yes      | Yes       | Yes                  | Yes   |
| Frequency of Dividend Declarations                                 | Monthly,  | quarterly,   | semi-annu   | ally and a  | nnually.  |           |           |          |           |                      |       |
| FEES & EXPENSES  |   |  |             |             |           |           |           | T        |           |                      |       |
| Initial Sales Charge   | 5.00%   | None   | None        | 2.50%       | None      | None      | None      | None     | None      | None                 | None  |
| Contingent Deferred Sales Charges                                  | None  | 5.00%  | 1.00%       | None        | None      | None      | 3.00%     | None     | None      | None                 | None  |
| Annual Management<br>Fee   | 1.65%   | 2.15%  | 2.15%       | 2.40%       | 1.40%     | 1.15%     | 1.65%     | 1.00%    | 1.00%     | 0.60%                | None  |
| Annual Shareholder<br>Services Fee                                 | 0.35%   | 0.35%  | 0.35%       | 0.35%       | None      | 0.35%     | 0.35%     | 0.35%    | None      | None                 | None  |
| Annual Supplemental Distribution Fee                               | None  | None   | None        | None        | None      | None      | 1.00%     | None     | None      | None                 | None  |
| Annual Administration and Depositary Fee                           | 0.15%   | 0.15%  | 0.15%       | 0.15%       | 0.15%     | 0.15%     | 0.15%     | 0.15%    | 0.15%     | 0.15%                | 0.15% |
| OTHER INFORMATION  |   |  |             |             |           |           |           |          |           |                      |       |
| Currency<br>Denominations  | Francs (<br>(HKD); (<br>Won (KF<br>Share cla<br>Some sh | US Dollars (US\$); Euro (€); Pound Sterling (GBP); Singapore Dollars (SGD); Australian Dollars (AUD); Swiss Francs (CHF); Japanese Yen (JPY); Norwegian Kroner (NOK); Swedish Kronor (SEK); Hong Kong Dollars (HKD); Canadian Dollars (CAD); offshore Chinese renminbi (CNH); New Zealand Dollars (NZD); Korean Won (KRW); Polish Zloty (PLN); Hungarian Forint (HUF); Czech Koruna (CZK).  Share classes in the currencies other than the Base Currency are available in unhedged or hedged versions. Some share class letter types are not available in every currency variation − see Schedule IX of the Base Prospectus for details. |             |             |           |           |           |          |           |                      |       |
| Minimum Subscription<br>Amounts                                    | Please re   | efer to Sch  | nedule IX o | of the Bas  | e Prospec | tus       |           |          |           |                      |       |
| Share Class Eligibility & Restrictions                             | Please re   | efer to Sch  | nedule V o  | f the Base  | Prospect  | us.       |           |          |           |                      |       |
| Initial Offer Period   | 2 Decem   | ber 2022   | and shall   | end at 4.00 | 0 pm New  | York (Eas | tern Time | on 2 Jun | e 2023 or | am (Irish such other |       |
|  |   | 2 December 2022 and shall end at 4.00 pm New York (Eastern Time) on 2 June 2023 or such other date as the Directors may determine, in accordance with the requirements of the Central Bank.  Please refer to the section of the Base Prospectus entitled "Administration of the Company – Minimum  |             |             |           |           |           |          |           |                      |       |

## Fund Supplement for the Legg Mason ClearBridge Global Equity Fund

This Supplement is dated 21 February 2023.

This Supplement contains information specific to the Legg Mason ClearBridge Global Equity Fund (the "Fund"), a sub-fund of Franklin Templeton Global Funds plc. The Company is an umbrella fund with segregated liability between sub-funds. This Supplement forms part of and should be read in conjunction with the latest Base Prospectus.

This Fund is closed to new subscriptions (including conversions into the Fund) and is in the process of being terminated.

**INVESTMENT OBJECTIVE AND POLICIES:** The Fund's investment objective is to provide long-term capital appreciation.

The Fund invests at all times at least two-thirds of its Net Asset Value in equity securities (including common stock and preferred shares) that are listed or traded on Regulated Markets as set out in Schedule III of the Base Prospectus. Up to 15% of the Fund's Net Asset Value may be invested in equity securities of issuers located in Emerging Market Countries. A maximum of 10% of the Fund's Net Asset Value may be invested in units or shares of other collective investment schemes within the meaning of Regulation 68(1)(e) of the UCITS Regulations. No more than 5% of the Fund's Net Asset Value will be invested in warrants. To manage capital flows, the Fund may hold cash or invest in short-term debt instruments that are cash equivalents. In making its investments, the Fund does not intend to concentrate on any particular industries or geographical areas.

The Investment Manager employs a value-oriented strategy that seeks to identify securities that are trading below their normal valuation and expectations. Once identified as undervalued, the Investment Manager analyses such securities from a quantitative and fundamental perspective. The quantitative analysis focuses on capitalisation, investability and valuation relative to sector, country and individual issuer ranges. This analysis allows the Investment Manager to eliminate stocks with characteristics associated with poor performance. Through its fundamental analysis, the Investment Manager seeks to understand deeply the issuer's business in order to identify the key components of its valuation and profitability, and the likelihood of its long-term recovery. The two-pronged process allows the Investment Manager to determine whether each particular security is appropriate for acquisition by the Fund. Once acquired, portfolio securities will be reviewed for possible sale if any of the following conditions arise: (i) the security meets the Investment Manager's target price; (ii) the upside potential of the security becomes less than that of new investment opportunities; (iii) the company has failed to achieve a recovery in prospects and/or earnings within the past eighteen months; or (iv) the security drops below a price minimum set by the Investment Manager. The Investment Manager believes that percentage holdings of individual securities normally will range between 1% to 3% of the Fund's Net Asset Value.

Although the Investment Manager anticipates that the assets of the Fund ordinarily will be invested primarily in equity securities, the Fund may also invest in aggregate a maximum of one-third of its Net Asset Value in convertible securities, preferred stocks, warrants, Rule 144A securities, Money Market Instruments, and mortgage-backed or asset-backed securities, which are listed on Regulated Markets listed on Schedule III of the Base Prospectus.

The Fund may invest in certain eligible China A-Shares via the Shanghai-Hong Kong Stock Connect and/or Shenzhen-Hong Kong Stock Connect (the "Stock Connects"). Exposure to China A-Shares through the Stock Connects will not be more than 10% of the Fund's Net Asset Value. See the section "Risk Factors – China Market Risks" in the Base Prospectus for a description of certain investment risks in connection with investing in China and through the Stock Connects.

Assets of the Fund may be denominated in currencies other than the Base Currency of the Fund. Therefore, the Fund may be exposed to currency risk due to fluctuations in the exchange rate between such other currencies and the US Dollar. The Investment Manager may or may not try to mitigate this risk by using various hedging strategies through the use of derivatives. The Fund will not use any

derivatives except forward currency exchange contracts including non-deliverable forward contracts. More information concerning such currency hedging strategies and the risks associated therewith are set forth in the "Investment Techniques and Instruments and Financial Derivative Instruments" and "Risk Factors" sections of the Base Prospectus.

Investors' attention is drawn to the section entitled "Further Information on the Securities in Which the Funds May Invest" in the Base Prospectus.

FUND CATEGORY: Equity Fund.

**PROFILE OF A TYPICAL INVESTOR:** The Fund could be a suitable investment for investors who are looking to invest in a fund that is seeking long-term capital appreciation and who are willing to accept fluctuations (sometimes significant) in the Net Asset Value per Share of the Fund during the short term.

#### **PRIMARY RISKS:** The Fund's primary risks are:

- Equity Risks
- Concentration Risk
- · Custody and Settlement Risks
- China Market Risks

**DERIVATIVE RISK MEASUREMENT METHODOLOGY:** Commitment approach.

INVESTMENT MANAGER: ClearBridge Investments, LLC.

BASE CURRENCY OF FUND: US Dollar.

KEY INFORMATION FOR BUYING, SELLING AND EXCHANGING SHARES: 141

Dealing Deadline: 4.00 pm in New York (Eastern Time) in the United States on the relevant

Dealing Day.

**Valuation Point:** 4.00 pm in New York (Eastern Time) in the United States.

**Settlement:** Three Business Days after the relevant Dealing Day for Share subscriptions.

Three Business Days from receipt by the Administrator of correct redemption

documentation for Share redemptions.

Business Day: A day on which the New York Stock Exchange is open for normal business or

any such other day as the Directors may determine and notify in advance to

Shareholders.

**Share Class Types:** See Summary of Shares table on the following page.

**Fees & Expenses:** See Summary of Shares table on the following page.

565

<sup>&</sup>lt;sup>141</sup> See the Base Prospectus for more information.

#### **SUMMARY OF SHARES:**

| SHARE CLASSES AVAILABLE   |   |   |            |            |            |            |            |                  |            |             |  |
|---|---|---|------------|------------|------------|------------|------------|------------------|------------|-------------|--|
|   | Class<br>A  | Class<br>B  | Class<br>C | Class<br>E | Class<br>F | Class<br>R | Class<br>X | Premier<br>Class | S<br>Class | LM<br>Class |  |
| Accumulating Share Classes                                      | Yes   | Yes   | Yes        | Yes        | Yes        | Yes        | Yes        | Yes              | Yes        | Yes         |  |
| Distributing Share Classes<br>(other than Plus (e) and<br>Plus) | Yes   | Yes   | Yes        | Yes        | Yes        | Yes        | Yes        | Yes              | Yes        | Yes         |  |
| Frequency of Dividend Declarations                              | Daily, m  | Daily, monthly, quarterly, semi-annually, annually. |            |            |            |            |            |                  |            |             |  |
| Distributing Plus (e) Share Classes                             | Yes   | No  | No         | Yes        | Yes        | Yes        | Yes        | Yes              | Yes        | Yes         |  |
| Distributing Plus Share<br>Classes                              | Yes   | No  | No         | Yes        | Yes        | Yes        | Yes        | Yes              | Yes        | Yes         |  |
| Frequency of Dividend Declarations                              | Monthly   | Monthly.  |            |            |            |            |            |                  |            |             |  |
| FEES & EXPENSES   |   |   |            |            |            |            |            |                  |            |             |  |
| Initial Sales Charge  | 5.00%   | None  | None       | 2.50%      | None       | None       | None       | None             | None       | None        |  |
| Contingent Deferred Sales<br>Charges                            | None  | 5.00%   | 1.00%      | None       | None       | None       | None       | None             | None       | None        |  |
| Annual Management Fee   | 1.35%   | 1.85%   | 1.85%      | 2.10%      | 1.10%      | 0.85%      | 0.675%     | 0.675%           | 0.60%      | None        |  |
| Annual Shareholder<br>Services Fee                              | 0.35%   | 0.35%   | 0.35%      | 0.35%      | None       | 0.35%      | 0.35%      | None             | None       | None        |  |
| Annual Administration and Depositary Fee                        | 0.15%   | 0.15%   | 0.15%      | 0.15%      | 0.15%      | 0.15%      | 0.15%      | 0.15%            | 0.15%      | 0.15%       |  |
| OTHER INFORMATION   |   |   |            |            |            |            |            |                  |            |             |  |
| Currency Denomination   | US Dollars (US\$); Euro (€); Pound Sterling (GBP); Singapore Dollars (SGD); Australian Dollars (AUD); Swiss Francs (CHF); Japanese Yen (JPY); Norwegian Kroner (NOK); Swedish Kronor (SEK); Hong Kong Dollars (HKD); Canadian Dollars (CAD); offshore Chinese renminbi (CNH); Brazilian Real (BRL); New Zealand Dollars (NZD); Korean Won (KRW); Polish Zloty (PLN). Share classes in the currencies other than the Base Currency are available in unhedged or hedged versions. |   |            |            |            |            |            |                  |            |             |  |
| Minimum Subscription<br>Amounts                                 | Please  | refer to S  | chedule I  | X of the B | ase Pros   | oectus.    |            |                  |            |             |  |
| Share Class Eligibility & Restrictions                          | Please  | refer to S  | chedule V  | of the Ba  | ase Prosp  | ectus.     |            |                  |            |             |  |

# Fund Supplement for the FTGF ClearBridge Global Growth Fund

This Supplement is dated 28 April 2023.

This Supplement contains information specific to the FTGF ClearBridge Global Growth Fund (the "Fund"), a sub-fund of Franklin Templeton Global Funds plc. The Company is an umbrella fund with segregated liability between sub-funds. This Supplement forms part of and should be read in conjunction with the latest Base Prospectus.

Prospective investors should refer to the annex to this Supplement regarding the Fund's environmental and / or social characteristics.

**INVESTMENT OBJECTIVE AND POLICIES:** The Fund's investment objective is to provide long-term capital appreciation. The Fund invests at least 80% of its Net Asset Value in equity securities that are listed or traded on Regulated Markets located anywhere in the world as set out in Schedule III. Up to 25% of the Fund's Net Asset Value may be invested in equity securities of issuers located in Emerging Market Countries. The Fund's exposure to Russian securities will not exceed 15% of the Fund's Net Asset Value. A maximum of 10% of the Fund's Net Asset Value may be invested in units or shares of other collective investment schemes within the meaning of Regulation 68(1)(e) of the UCITS Regulations, and such investments will be for the purposes of gaining exposure to the types of instruments described herein or otherwise to pursue the investment objective and policies of the Fund. No more than 5% of the Fund's Net Asset Value will be invested in warrants. To manage capital flows, the Fund may hold cash or invest in Money Market Instruments.

The Fund invests primarily in common stocks and preferred shares that, in the Investment Manager's opinion, appear to offer above average growth potential and trade at a significant discount to the Investment Manager's assessment of their intrinsic value. Intrinsic value, according to the Investment Manager, is the value of the company measured, to different extents depending on the type of company, on factors such as, but not limited to, the discounted value of its projected future free cash flows, the company's ability to earn returns on capital in excess of its cost of capital, private market values of similar companies and the costs to replicate the business. The Fund may invest in companies of any size. In making its investments, it is not intended that the Fund will concentrate on any particular industries or geographical areas.

**ENVIRONMENTAL, SOCIAL AND GOVERNANCE FACTORS:** The Investment Manager uses an established proprietary research and engagement process to determine a company's profile on environmental, social and governance ("ESG") issues. This includes generating an ESG rating, through its ESG ratings system, by assessing both quantitatively and qualitatively. This system has four rating levels: AAA, AA, A & B, assigned to companies based on performance on key ESG issues (such as health & safety, gender diversity, climate risk, corporate governance risk, data security), including performance relative to the companies' industry peer set. Companies that receive a B rating per the proprietary ESG rating system are not considered for investment in this Fund.

In addition, the Fund will not invest in:

- Companies with significant involvement in the extraction and/or production of fossil fuels and mining.
- Companies that generate 10% or more of their turnover from the production and/or distribution
  of weapons and companies that generate any turnover from (a) banned weapons according to
  (i) The Convention of the Prohibition of the Use, Stockpiling, Production and Transfer of AntiPersonnel Mines and on their Destruction and (ii) The Convention on the Prohibition of Cluster
  Munitions and (b) weapons classed as either B- or C- weapons pursuant to the United Nations
  Biological Weapons Convention and the United Nations Chemical Weapons Convention
  respectively.
- Companies that generate 15% or more of their revenues from nuclear power generation.

The Fund has no exposure to companies that produce tobacco and its products but may invest in companies that indirectly generate 5% or less of their revenues from tobacco.

The Investment Manager applies its ESG process (as set out above) to 100% of the portfolio of the Fund in order to maintain a portfolio ESG rating higher than that of the Fund's investment universe.

The Investment Manager's fundamental research integrates industry and company-specific ESG (environmental.

social and governance) analysis and engages with company management regarding the extent to which they promote best practices on ESG issues.

On a best effort basis, the Investment Manager proceeds with a formal review of alleged violations of UN Global Compact Principles<sup>142</sup>, international norms on human rights, labour rights, environment standards and anti-corruption statutes. The severity of the violation, response, frequency and nature of the involvement are considered when deciding appropriate action.

**TAXONOMY REGULATION:** The Fund promotes environmental characteristics and is classified as an Article 8 pursuant to the Sustainable Finance Disclosure Regulation ((EU) 2019/2088).

The investments underlying the Fund do not take into account the EU criteria for environmentally sustainable economic activities, including enabling or transitional activities, within the meaning of the Taxonomy Regulation at this time and, therefore, there may be zero investments whose economic activities qualify as environmentally sustainable economic activities under the Taxonomy Regulation. However, in line with its ESG methodology, the Fund may hold investments that seek to contribute to climate change mitigation and climate change adaptation.

Investors should note that the "do no significant harm" principle under Taxonomy Regulation applies only to those investments underlying the Fund that take into account the EU criteria for environmentally sustainable economic activities. The investments underlying the remaining portion of the Fund do not take into account the EU criteria for environmentally sustainable economic activities under the Taxonomy Regulation.

Assets of the Fund may be denominated in currencies other than the Base Currency of the Fund. Therefore, the Fund may be exposed to currency risk due to fluctuations in the exchange rate between such other currencies and the US Dollar. The Investment Manager may or may not try to mitigate this risk by using various hedging strategies through the use of derivatives. More information concerning such currency hedging strategies and the risks associated therewith are set forth in the sections entitled "Investment Techniques and Instruments and Financial Derivative Instruments" and "Risk Factors".

The Fund may also invest in certain types of derivatives, as described in the section entitled "Investment Techniques and Instruments and Financial Derivative Instruments", but only for efficient portfolio management purposes. The Fund may invest in options, futures and forward currency exchange contracts including non-deliverable forward contracts. The Fund may be leveraged to up to 50% of its Net Asset Value as a result of its use of derivatives.

Investors' attention is drawn to the section entitled "Further Information on the Securities in Which the Funds May Invest".

**BENCHMARK:** The Fund's benchmark index is the MSCI AC World Index (Net Dividends) (the "Benchmark"). The Fund is actively managed. The Investment Manager has discretion in selecting investments within the Fund's objective and investment policies. The Benchmark is used for performance comparison purposes. While many of the Fund's securities will be components of the Benchmark, the weightings of the holdings may differ materially from the weightings in the Benchmark. The Fund may also invest in securities that are not included in the Benchmark. The Fund's percentage

<sup>&</sup>lt;sup>142</sup> The UN Global Compact is a corporate sustainability initiative and requires participating companies to produce an annual Communication on Progress ("COP") that details their work to embed the Ten Principles (the Ten Principles may be accessed using the following link: <a href="https://www.unglobalcompact.org/what-is-gc/mission/principles">https://www.unglobalcompact.org/what-is-gc/mission/principles</a>) into their strategies and operations, as well as efforts to support the societal priorities of labour, environment, human rights and anti-corruption. The COP is a visible expression of commitment to

exposures to sectors and industries may differ materially from those of the Benchmark. The term 'Net Dividends' in the Benchmark name means that the Benchmark returns reflect the reinvestment of dividends after the deduction of withholding taxes.

FUND CATEGORY: Equity Fund.

**PROFILE OF A TYPICAL INVESTOR:** The Fund could be a suitable investment for investors who are looking to invest in a fund that is seeking long-term capital appreciation and who are willing to accept fluctuations (sometimes significant) in the Net Asset Value per Share of the Fund during the short term.

#### **PRIMARY RISKS:** The Fund's primary risks are:

- Equity Risks
- Concentration Risk
- Custody and Settlement Risks
- Currency Risks
- Risks of Emerging Markets
- Sustainability Risk

**DERIVATIVE RISK MEASUREMENT METHODOLOGY:** Commitment approach.

**INVESTMENT MANAGER:** ClearBridge Investments, LLC.

BASE CURRENCY OF FUND: US Dollar.

#### KEY INFORMATION FOR BUYING, SELLING AND EXCHANGING SHARES: 143

Dealing Deadline: 4.00 pm in New York (Eastern Time) in the United States on the relevant

Dealing Day.

Valuation Point: 4.00 pm in New York (Eastern Time) in the United States.

**Settlement:** Three Business Days after the relevant Dealing Day for Share subscriptions.

Three Business Days from receipt by the Administrator of correct redemption

documentation for Share redemptions.

Business Day: A day on which the New York Stock Exchange is open for normal business or

any such other day as the Directors may determine and notify in advance to

Shareholders.

**Share Class Types:** See Summary of Shares table on the following page.

Fees & Expenses: See Summary of Shares table on the following page.

<sup>&</sup>lt;sup>143</sup> See the Base Prospectus for more detailed information.

### **SUMMARY OF SHARES:**

|   | Cla   | s Class   | Class        | Class     | Class    | Class    | Class      | Class     | Premier                    | S     | LM    |  |
|---|---|---|--------------|-----------|----------|----------|------------|-----------|----------------------------|-------|-------|--|
|   | A   | B   | Class        | E         | F        | R        | T          | X         | Class                      | Class | Class |  |
| Accumulating Share Classes  | Ye  | Yes   | Yes          | Yes       | Yes      | Yes      | Yes        | Yes       | Yes                        | No    | Yes   |  |
| Distributing Share<br>Classes<br>(other than Plus (e) at<br>Plus) | nd Ye   | s Yes   | Yes          | Yes       | Yes      | Yes      | Yes        | Yes       | Yes                        | No    | Yes   |  |
| Frequency of Dividend Declarations                                | Dail  | Daily, monthly, quarterly, semi-annually and annually.  |              |           |          |          |            |           |                            |       |       |  |
| Distributing Plus (e) S<br>Classes                                | hare Ye   | s No  | No           | Yes       | Yes      | Yes      | Yes        | Yes       | Yes                        | No    | Yes   |  |
| Distributing Plus Shar<br>Classes                                 | e Ye  | s No  | No           | Yes       | Yes      | Yes      | Yes        | Yes       | Yes                        | No    | Yes   |  |
| Frequency of Dividender Declarations                              | d Mon   | hly.  |              |           |          |          |            |           |                            | •     |       |  |
| FEES & EXPENSES   |   |   |              |           |          |          |            |           |                            |       |       |  |
| Initial Sales Charge  | 5.00  | % None  | None         | 2.50%     | None     | None     | None       | None      | None                       | None  | None  |  |
| Contingent Deferred<br>Sales Charges                              | Nor   | e 5.00%   | 1.00%        | None      | None     | None     | 3.00%      | None      | None                       | None  | None  |  |
| Annual Management   | Fee 1.30  | % 1.80%   | 1.80%        | 2.05%     | 1.05%    | 0.80%    | 1.30%      | 0.65%     | 0.65%                      | 0.55% | None  |  |
| Annual Shareholder<br>Services Fee                                | 0.35  | % 0.35%   | 0.35%        | 0.35%     | None     | 0.35%    | 0.35%      | 0.35%     | None                       | None  | None  |  |
| Annual Supplemental Distribution Fee                              | Nor   | e None  | None         | None      | None     | None     | 1.00%      | None      | None                       | None  | None  |  |
| Annual Administration<br>Depositary Fee                           | and 0.15  | % 0.15%   | 0.15%        | 0.15%     | 0.15%    | 0.15%    | 0.15%      | 0.15%     | 0.15%                      | 0.15% | 0.15% |  |
| OTHER INFORMATION   | N   |   | <u> </u>     | L         |          |          |            |           |                            |       |       |  |
| Currency<br>Denominations   | Francs (Ch<br>Canadian<br>Polish Zlot<br>Share clas | US Dollars (US\$); Euro (€); Pound Sterling (GBP); Singapore Dollars (SGD); Australian Dollars (AUD); Swiss Francs (CHF); Japanese Yen (JPY); Norwegian Kroner (NOK); Swedish Kronor (SEK); Hong Kong Dollars (HKD); Canadian Dollars (CAD); offshore Chinese renminbi (CNH); New Zealand Dollars (NZD); Korean Won (KRW); Polish Zloty (PLN); Hungarian Forint (HUF); Czech Koruna (CZK).  Share classes in the currencies other than the Base Currency are available in unhedged or hedged versions. Some share class letter types are not available in every currency variation – see Schedule IX of the Base Prospectus for |              |           |          |          |            |           |                            |       |       |  |
| Minimum<br>Subscription<br>Amounts                                | Please refe   | r to Schedu   | le IX of the | Base Pro  | spectus. |          |            |           |                            |       |       |  |
| Share Class<br>Eligibility &<br>Restrictions                      | Please refe   | r to Schedu   | le V of the  | Base Pros | spectus. |          |            |           |                            |       |       |  |
| Initial Offer Period  | 22 Februar  | y 2023 and  | shall end a  | t 4.00 pm | New York | (Eastern | Time) on 2 | 21 August | gin at 9.00 at 2023 or suc |       |       |  |
| Initial Offer Price   | Please refe   | Directors may determine, in accordance with the requirements of the Central Bank.  Please refer to the section of the Base Prospectus entitled "Administration of the Company – Minimum Subscription Amounts and Initial Offer Prices".   |              |           |          |          |            |           |                            |       |       |  |

**Product name:** FTGF ClearBridge Global Growth Fund

#### Legal entity identifier: 549300S2ND6DHQ60NF78

## Environmental and/or social characteristics

Sustainable investment means an investment in an economic activity that contributes to an environmental or social objective, provided that the investment does not significantly harm any environmental or social objective and that the investee companies follow good governance practices.

The **EU Taxonomy** is a classification system laid down in Regulation (EU) 2020/852, establishing a list of environmentally sustainable economic activities. That Regulation does not lay down a list of socially sustainable economic activities. Sustainable investments with an environmental objective might be aligned with the

Taxonomy or not.



## What environmental and/or social characteristics are promoted by this financial product?

The environmental and/or social characteristics promoted by the Fund are key Environmental, Social and Governance (ESG) issues deemed material to the specific company and the sector in which the company operates which include, but are not limited to, health and safety, gender diversity, climate risk, corporate governance risk and data security.

"Promotion" of environmental and social characteristics forms two overlapping elements of the Fund's ESG approach: (i) integrating ESG analysis into fundamental research and portfolio construction; and (ii) using engagements with companies and proxy voting to manage risk and drive positive change.

No reference benchmark has been designated for the purpose of attaining the environmental or social characteristics promoted by the Fund.

What sustainability indicators are used to measure the attainment of each of the environmental or social characteristics promoted by this financial product?

The sustainability indicators used to measure the attainment of each of the environmental or social characteristics promoted by the Fund are:

the proportion of the Fund held in sustainable investments as defined by the Investment Manager's proprietary sustainable investments methodology utilising United Nations Sustainable Development Goals' (SDG) alignment;



Sustainability indicators measure how the environmental or social characteristics promoted by the financial product are attained.

- specific Principal Adverse Impact (PAI) indicators, namely: PAI #1 (GHG Emissions), PAI #2 (Carbon Footprint), PAI #3 (GHG Intensity), PAI #10 (Violations of UN Global Compact and OECD Guidelines), PAI #13 (Board Gender Diversity) and PAI #14 (Exposure to controversial weapons);
- proprietary methodologies to assess the progress of the Investment Manager's ESG engagement meetings; and
- portfolio exposure to best-in-class companies as determined by the Investment Manager's proprietary ESG rating.
- What are the objectives of the sustainable investments that the financial product partially intends to make and how does the sustainable investment contribute to such objectives?

The sustainable investments made by the Fund are in equity securities issued by companies which contribute to one of the following:

- through their products and services, to any one or more of the environmental or social objectives of the SDGs and their underlying targets and indicators determined through the Investment Manager's assessment for contribution; or
- GHG intensity and emissions reduction targets across a firm's economic activities determined through a third party verified decarbonization target aligned to the Paris Agreement. Issuers are monitored for progress against targets through our engagement process.

In addition to contributing to one of the environmental or social objectives listed above, companies must go through a proprietary good governance evaluation and must pass the Do No Significant Harm (DNSH) criteria as further detailed below.

How do the sustainable investments that the financial product partially intends to make, not cause significant harm to any environmental or social sustainable investment objective?

The Investment Manager uses a combination of third party severe risk controversy scores, third party global norms based screening including UN Global Compact (UNGC) compliance, PAI consideration\* and other material environmental, social, and governance factors, which are embedded in the Investment Manager's fundamental research and proprietary ESG ratings process, which includes a governance evaluation, to review if investments cause significant harm to any sustainable investment objective.

Additionally, the Investment Manager uses its engagement process to identify best in class securities.

\*The PAIs taken into consideration are dependent on the Investment Manager's proprietary ESG materiality assessment by sub-sector which is applied during its ESG rating process or on data availability.

— How have the indicators for adverse impacts on sustainability factors been taken into account?

All PAIs which are material to the company being rated are considered as part of the Investment Manager's ESG rating which is applied as part of the security selection process, as further detailed below.

 How are the sustainable investments aligned with the OECD Guidelines for Multinational Enterprises and the UN Guiding Principles on Business and Human Rights? Details:

The Investment Manager supports the principles of the UNGC. Therefore, the Fund does not invest in companies that violate any of the ten principles in each of the four areas (human rights, labor, environment, and anti-corruption) of the UNGC.

The Investment Manager uses a third-party data provider for UNGC to monitor compliance with UNGC principles. In instances where there are discrepancies or disagreements between the Investment Manager's research and the provider's assessment of a specific controversy, the Investment Manager, along with the compliance team and the sector or portfolio analysiswill

Principal adverse impacts are the most significant negative impacts of investment decisions on sustainability factors relating to environmental, social and employee matters, respect for human rights, anticorruption and antibribery matters.

engage the company on the issue. If the Investment Manager reaches consensus that the company has taken the necessary steps to address the controversy, or has effectively remediated the issue, the Investment Manager must provide a detailed explanation for why the company can continue to be invested in.

To ensure sustainable investments are aligned with the OECD guidelines, the Investment Manager uses a third-party provider as a best effort to monitor compliance and potential violations.

The EU Taxonomy sets out a "do not significant harm" principle by which Taxonomy-aligned investments should not significantly harm EU Taxonomy objectives and is accompanied by specific EU criteria.

The "do no significant harm" principle applies only to those investments underlying the financial product that take into account the EU criteria for environmentally sustainable economic activities. The investments underlying the remaining portion of this financial product do not take into account the EU criteria for environmentally sustainable economic activities.

Any other sustainable investments must also not significantly harm any environmental or social objectives.



## Does this financial product consider principal adverse impacts on sustainability factors?

Yes.

All PAIs which are material to the company being rated are considered as part of the Investment Manager's ESG rating which is applied as part of the security selection process, specifically:

#### PAI #1 (GHG Emissions), PAI #2 (Carbon Footprint), PAI #3 (GHG Intensity) -

- The Investment Manager assesses the specific climate-related risks and opportunities faced by individual companies as part of its stock selection process, which integrates these considerations, among other environmental, social and governance considerations;
- While the Investment Manager assesses each sector on a specific set of criteria that is pertinent to its business operations, the assessment generally includes careful consideration of climate-related factors such as: the regulatory/policy environment; the geographic location of assets and operations; the ability to pass on costs to customers; technology alternatives and advancements; changing customer preferences; commodity prices; future capital expenditure and R&D plans; long-term business strategy; overall quality of the management team; and other factors; and
- The Investment Manager uses MSCI Carbon Portfolio Analytics to assess exposure to companies with fossil fuel reserves. The Investment Manager conducts carbon intensity analysis on the firm's investments in aggregate to understand the carbon intensity of the firm's total assets relative to the global equity markets. The Investment Manager can also conduct analysis on carbon intensity at the portfolio level.

#### PAI #10 (Violation of UNGC / OECD Guidelines)

 Please refer to "How are the sustainable investments aligned with the OECD Guidelines for Multinational Enterprises and the UN Guiding Principles on Business and Human Rights?".

#### PAI #13 (Board gender diversity)

 The Investment Manager uses third-party data for board gender diversity monitoring. Further, the Investment Manager has a provision in its Proxy Voting Policy to vote against the nominating committee members and chair if the company does not have at least one female board director. The Investment Manager also has Diversity, Equality and Inclusion as a component of its ESG analysis and rating, as well as a firm-wide theme for company engagement.

#### PAI #14 (Exposure to controversial weapons)

The Fund does not invest in companies that generate any of their turnover from the production and/or distribution of controversial weapons (i.e., antipersonnel mines, nuclear weaponry, biological & chemical weaponry, and cluster munitions).

# × ×

#### What investment strategy does this financial product follow?

The Fund's investment objective is to provide long-term capital appreciation. The Fund invests at least 80% of its Net Asset Value in equity securities that are listed or traded on Regulated Markets located anywhere in the world. Up to 25% of the Fund's Net Asset Value may be invested in equity securities of issuers located in Emerging Market Countries. The Fund's exposure to Russian securities will not exceed 15% of the Fund's Net Asset Value. A maximum of 10% of the Fund's Net Asset Value may be invested in units or shares of other collective investment schemes within the meaning of Regulation 68(1)(e) of the UCITS Regulations, and such investments will be for the purposes of gaining exposure to the types of instruments described herein or otherwise to pursue the investment objective and policies of the Fund. No more than 5% of the Fund's Net Asset Value will be invested in warrants. To manage capital flows, the Fund may hold cash or invest in Money Market Instruments. The Fund invests primarily in common stocks and preferred shares that, in the Investment Manager's opinion, appear to offer above average growth potential and trade at a significant discount to the Investment Manager's assessment of their intrinsic value. Intrinsic value, according to the Investment Manager, is the value of the company measured, to different extents depending on the type of company, on factors such as, but not limited to, the discounted value of its projected future free cash flows, the company's ability to earn returns on capital in excess of its cost of capital, private market values of similar companies and the costs to replicate the business. The Fund may invest in companies of any size. In making its investments, it is not intended that the Fund will concentrate on any particular industries or geographical areas.

In selecting securities for investment by the Fund, the Investment Manager uses an established proprietary research and engagement process to determine a company's profile on environmental, social and governance ("ESG") issues. This includes generating an ESG rating, through its ESG ratings system, by assessing both quantitatively and qualitatively. This system has four rating levels: AAA, AA, A & B assigned to companies based on performance on key ESG issues (such as health & safety, gender diversity, climate risk, corporate governance risk, data security), including performance relative to the companies' industry peer set. The Investment Manager considers AAA and AA to be "best-in-class".

Companies that receive a B rating per the proprietary ESG rating system are not considered for investment in this Fund.

The Investment Manager applies a sustainability research process in considering ESG factors, including:

- Environmental factors such as a company's environmental practices, GHG emissions and energy efficiency initiatives;
- Social factors such as a company's approach to community relations, occupational safety and health, and reliability and pricing of services; and
- Governance factors such as the governance structure of the company, management incentives, and our alignment (as a minority shareholder) with the management, board and other major shareholders of the company.

On a best effort basis, the Investment Manager proceeds with a formal review of alleged violations of the UNGC, international norms on human rights, labour rights, environment standards and anti-corruption statutes. The severity of the violation, response, frequency and nature of the involvement are considered when deciding appropriate action. Further, the Investment Manager's compliance team maintains an list of UNGC violators of the MSCI universe and monitors the list on an ongoing basis.

What are the binding elements of the investment strategy used to select the investments to attain each of the environmental or social characteristics promoted by this financial product?

The investment strategy guides investment decisions based on factors such as investment objectives and risk tolerance. The Fund will not invest in:

- o companies that generate any of their turnover from the production and/or distribution of controversial weapons (i.e., antipersonnel mines, nuclear weaponry, biological & chemical weaponry, and cluster munitions).
- o companies that generate 15% or more of their revenues from nuclear power generation.
- o companies that generate 5% or more of their revenues from tobacco

Additionally, the Fund will not invest in B-rated companies per the Investment Manager's proprietary ESG rating system.

The Fund does not invest in companies that violate one or several of the ten principles under the four areas covered by UNGC (human rights, labour, environment and anti-corruption).

The Fund will maintain a proportion of sustainable investment above the minimum specified (5%).

The investment Manager applies its ESG process to 100% of the Fund's holdings

What is the committed minimum rate to reduce the scope of the investments considered prior to the application of that investment strategy?

There is no committed minimum rate to reduce the scope of the investments considered prior to the application of the investment strategy.

What is the policy to assess good governance practices of the investee companies? The Investment Manager has guidelines for assessing governance whereby the Investment Manager uses the ClearBridge ESG Ratings Manager, a proprietary platform for building and internally sharing ClearBridge ESG ratings and their rationales. Companies below a certain score within the ClearBridge's ESG rating's governance score, are deemed to have weak governance and paired with explanatory commentary.. Such companies are likely subject to engagement on identified area(s) of weak governance.

The Fund will invest in companies with good governance, based on due diligence and analysis. The Investment Manager will leverage engagement to communicate best practices and continually seek improvement.

#### What is the asset allocation planned for this financial product?

The Investment Manager employs a binding proprietary ESG methodology which is applied to at least 90% of the Fund's portfolio. The remaining portion (<10%) of the portfolio is not aligned with the promoted characteristics and consists of liquid assets (ancillary liquid assets, bank deposits, money market instruments and money market funds)

Out of the Fund's portfolio segment which is aligned with the promoted environmental and/or social characteristics, the Fund undertakes a further commitment to invest a minimum of 5% of its portfolio to sustainable investments, with the portion of investments aligned with environmental and/or social characteristics.

Good governance practices include sound management structures, employee relations, remuneration of staff and tax compliance.

Asset allocation describes the share of investments in specific assets.

Taxonomy-aligned activities are expressed as a share of:

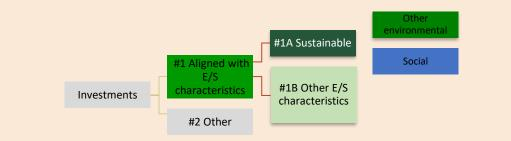
- turnover reflecting the share of revenue from green activities of investee companies
- capital
  expenditure
  (CapEx) showing
  the green
  investments made
  by investee
  companies, e.g. for
  a transition to a
  green economy.
- operational expenditure (OpEx) reflecting green operational activities of investee companies.

To comply with the EU Taxonomy, the criteria for fossil gas include limitations on emissions and switching to renewable power or low-carbon fuels by the end of 2035. For nuclear energy, the criteria include comprehensive safety and waste management rules.

Enabling activities directly enable other activities to make a substantial contribution to an environmental objective.

Transitional

activities are
activities for which
low-carbon
alternatives are not
yet available and
among others have
greenhouse gas
emission levels
corresponding to
the best
performance.

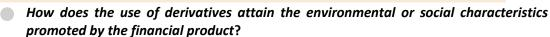


**#1** Aligned with E/S characteristics includes the investments of the financial product used to attain the environmental or social characteristics promoted by the financial product.

**#20ther** includes the remaining investments of the financial product which are neither aligned with the environmental or social characteristics, nor are qualified as sustainable investments.

The category #1 Aligned with E/S characteristics covers:

- The sub-category **#1A Sustainable** covers sustainable investments with environmental or social objectives.
- The sub-category **#1B Other E/S characteristics** covers investments aligned with the environmental or social characteristics that do not qualify as sustainable investments.



The Fund may invest in certain types of derivatives for investment purposes or efficient portfolio management purposes, but these do not attain the environmental or social characteristics of the Fund.



To what minimum extent are sustainable investments with an environmental objective aligned with the EU Taxonomy?

)%

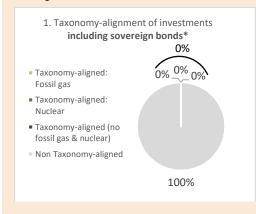
X

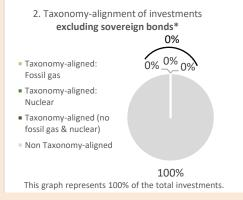
No

|     | Does the financial product invest in fossil gas and/or nuclear energy related activities that comply with the EU Taxonomy <sup>144</sup> ? |               |  |                   |  |  |  |  |  |  |  |
|-----|--|---------------|--|-------------------|--|--|--|--|--|--|--|
| Yes | s:   |               |  |                   |  |  |  |  |  |  |  |
|     |  | In fossil gas |  | In nuclear energy |  |  |  |  |  |  |  |

<sup>&</sup>lt;sup>144</sup> Fossil gas and/or nuclear related activities will only comply with the EU Taxonomy where they contribute to limiting climate change ("climate change mitigation") and do not significantly harm any EU Taxonomy objective - see explanatory note in the left hand margin. The full criteria for fossil gas and nuclear energy economic activities that comply with the EU Taxonomy are laid down in Commission Delegated Regulation (EU) 2022/1214.

The two graphs below show in green the minimum percentage of investments that are aligned with the EU Taxonomy. As there is no appropriate methodology to determine the Taxonomy-alignment of sovereign bonds\*, the first graph shows the Taxonomy alignment in relation to all the investments of the financial product including sovereign bonds, while the second graph shows the Taxonomy alignment only in relation to the investments of the financial product other than sovereign bonds.





- \* For the purpose of these graphs, 'sovereign bonds' consist of all sovereign exposures
- What is the minimum share of investments in transitional and enabling activities?
  0%



What is the minimum share of sustainable investments with an environmental objective that are not aligned with the EU Taxonomy?

1%. The minimum commitment to sustainable investments is 5% which can be achieved by a range of permutations, for example 1% in sustainable investments with an environmental objective not aligned with the EU Taxonomy and 4% in socially sustainable investments or vice versa.



### What is the minimum share of socially sustainable investments?

1%. The minimum commitment to sustainable investments is 5% which can be achieved by a range of permutations, for example 1% in sustainable investments with an environmental objective not aligned with the EU Taxonomy and 4% in socially sustainable investments or vice versa.



What investments are included under "#2 Other", what is their purpose and are there any minimum environmental or social safeguards?

'#2 Other' includes cash and other liquidity instruments for which there are no minimum environmental or social safeguards.



Reference benchmarks are indexes to measure whether the financial product attains the environmental or social characteristics that

they promote.

Is a specific index designated as a reference benchmark to determine whether this financial product is aligned with the environmental and/or social characteristics that it promotes?

#### No.

How is the reference benchmark continuously aligned with each of the environmental or social characteristics promoted by the financial product?

#### N/A

How is the alignment of the investment strategy with the methodology of the index ensured on a continuous basis?

### N/A

How does the designated index differ from a relevant broad market index?

#### N/A

Where can the methodology used for the calculation of the designated index be found?

N/A



Where can I find more product specific information online?

More product-specific information can be found on the website:

http://www.franklintempleton.ie/91853

# Fund Supplement for the Legg Mason ClearBridge Growth Fund

This Supplement is dated 21 February 2023.

This Supplement contains information specific to the Legg Mason ClearBridge Growth Fund (the "Fund"), a sub-fund of Franklin Templeton Global Funds plc. The Company is an umbrella fund with segregated liability between sub-funds. This Supplement forms part of and should be read in conjunction with the latest Base Prospectus.

This Fund is closed to new subscriptions (including conversions into the Fund) and is in the process of being terminated.

**INVESTMENT OBJECTIVE AND POLICIES:** The Fund's investment objective is to maximise long-term capital appreciation with a minimum long-term risk to principal.

The Fund invests at all times at least two-thirds of its Net Asset Value in equity securities that are listed or traded on Regulated Markets as set out in Schedule III of the Base Prospectus. The Fund may invest in common stocks, preferred stocks, warrants and securities convertible into or exchangeable for common stocks, such as convertible bonds and debentures, but invests at all times at least two-thirds of its Net Asset Value in equity securities. No more than 5% of the Fund's Net Asset Value will be invested in warrants. A maximum of 10% of the Fund's Net Asset Value may be invested in units or shares of other collective investment schemes within the meaning of Regulation 68(1)(e) of the UCITS Regulations. The Investment Manager anticipates that under normal market conditions the Fund will not invest more than 25% of its Net Asset Value in securities of companies domiciled in or have their principal place of business located outside of the United States. Any income realised will be incidental to the Fund's objective. The Fund may invest in certain types of derivatives, as described in the "Investment Techniques and Instruments and Financial Derivative Instruments" section of the Base Prospectus, but only for efficient portfolio management purposes.

The selection of common stocks will be made through an investment strategy referred to as "focus investing", whereby companies are identified and selected as eligible investments by examining all fundamental quantitative and qualitative aspects of the company, its management and its financial position as compared to its stock price. This is a bottom up, fundamental method of analysis as opposed to technical analysis, which is based on the study of trading volumes and prices. Focus investing is based on the principle that a shareholder's return from owning a stock is ultimately determined by the fundamental economics of the underlying business. The Investment Manager believes that a focus investor should focus on the long-term economic progress of the investment and disregard short-term nuances. Therefore, the Investment Manager will look to invest generally in those companies that, in the Investment Manager's opinion, are undervalued at the time of purchase. Generally, the Investment Manager will sell a security when the Investment Manager in its opinion believes that such security has realised its potential value or when the Investment Manager believes that such security is not likely to achieve that value in a reasonable period of time.

For temporary defensive purposes and subject to the above limitations, the Fund may invest in short-term debt securities issued or guaranteed by the US government, its agencies and instrumentalities; short-term corporate debt securities rated Investment Grade at the time of purchase, such as freely transferable promissory notes, debentures, bonds (including zero coupon bonds), convertible and non-convertible notes, commercial paper, certificates of deposits, and bankers acceptances issued by industrial, utility, finance, commercial banking or bank holding company organisations. In addition, the Fund may hold cash reserves, when necessary, for anticipated securities purchases, Shareholder redemptions or temporarily during periods when the Investment Manager believes prevailing market conditions call for a defensive posture. If the Fund invests substantially in such investments, it may not be pursuing its principal investment strategies and may not achieve its investment objective.

Investors' attention is drawn to the section entitled "Further Information on the Securities in Which the Funds May Invest" in the Base Prospectus.

### FUND CATEGORY: Equity Fund.

**PROFILE OF A TYPICAL INVESTOR:** The Fund could be a suitable investment for investors who are looking to invest in a fund that is seeking long-term capital appreciation and who are willing to accept fluctuations (sometimes significant) in the Net Asset Value per Share of the Fund during the short term.

PRIMARY RISKS: The Fund's primary risks are:

Equity Risks

Concentration Risk

Custody and Settlement Risks

**DERIVATIVE RISK MEASUREMENT METHODOLOGY:** Commitment approach.

**INVESTMENT MANAGER:** ClearBridge Investments, LLC.

BASE CURRENCY OF FUND: US Dollar.

KEY INFORMATION FOR BUYING, SELLING AND EXCHANGING SHARES: 145

Dealing Deadline: 4.00 pm in New York (Eastern Time) in the United States on the relevant

Dealing Day.

**Valuation Point:** 4.00 pm in New York (Eastern Time) in the United States.

**Settlement:** Three Business Days after the relevant Dealing Day for Share subscriptions.

Three Business Days from receipt by the Administrator of correct redemption

documentation for Share redemptions.

Business Day: A day on which the New York Stock Exchange is open for normal business or

any such other day as the Directors may determine and notify in advance to

Shareholders.

**Share Class Types:** See Summary of Shares table on the following page.

Fees & Expenses: See Summary of Shares table on the following page.

\_

<sup>&</sup>lt;sup>145</sup> See the Base Prospectus for more information.

### **SUMMARY OF SHARES:**

|  | Class                         | Class  | Class     | Class      | Class     | Class | Class | Premier | S     | LM    |  |  |  |
|--|-------------------------------|--|-----------|------------|-----------|-------|-------|---------|-------|-------|--|--|--|
|  | Α                             | В  | С         | E          | F         | R     | Х     | Class   | Class | Class |  |  |  |
| Accumulating Share Classes   | Yes                           | Yes  | Yes       | Yes        | Yes       | Yes   | Yes   | Yes     | No    | Yes   |  |  |  |
| Distributing Share<br>Classes<br>(other than Plus (e) and<br>Plus) | Yes                           | Yes  | Yes       | Yes        | Yes       | Yes   | Yes   | Yes     | No    | Yes   |  |  |  |
| Frequency of Dividend Declarations                                 | Daily, m                      | Daily, monthly, quarterly, semi-annually and annually.   |           |            |           |       |       |         |       |       |  |  |  |
| Distributing Plus (e)<br>Share Classes                             | Yes                           | No   | No        | Yes        | Yes       | Yes   | Yes   | Yes     | No    | Yes   |  |  |  |
| Distributing Plus Share<br>Classes                                 | Yes                           | No   | No        | Yes        | Yes       | Yes   | Yes   | Yes     | No    | Yes   |  |  |  |
| Frequency of Dividend Declarations                                 | Monthly                       | Monthly.   |           |            |           |       |       |         |       |       |  |  |  |
| FEES & EXPENSES  |                               |  |           |            |           |       |       |         |       |       |  |  |  |
| Initial Sales Charge   | 5.00%                         | None   | None      | 2.50%      | None      | None  | None  | None    | N/A   | None  |  |  |  |
| Contingent Deferred Sales Charges                                  | None                          | 5.00%  | 1.00%     | None       | None      | None  | None  | None    | N/A   | None  |  |  |  |
| Annual Management<br>Fee   | 1.20%                         | 1.70%  | 1.70%     | 1.95%      | 0.95%     | 0.70% | 0.60% | 0.60%   | N/A   | None  |  |  |  |
| Annual Shareholder<br>Services Fee                                 | 0.35%                         | 0.35%  | 0.35%     | 0.35%      | None      | 0.35% | 0.35% | None    | N/A   | None  |  |  |  |
| Annual Administration and Depositary Fee                           | 0.15%                         | 0.15%  | 0.15%     | 0.15%      | 0.15%     | 0.15% | 0.15% | 0.15%   | N/A   | 0.15% |  |  |  |
| OTHER INFORMATION  |                               |  |           |            |           |       |       |         |       |       |  |  |  |
| Currency<br>Denominations  | (AUD);<br>(SEK); H<br>Zealand | US Dollars (US\$); Euro (€); Pound Sterling (GBP); Singapore Dollars (SGD); Australian Dollars (AUD); Swiss Francs (CHF); Japanese Yen (JPY); Norwegian Kroner (NOK); Swedish Kronor (SEK); Hong Kong Dollars (HKD); Canadian Dollars (CAD); offshore Chinese renminbi (CNH); New Zealand Dollars (NZD); Korean Won (KRW); Polish Zloty (PLN).  Share classes in the currencies other than the Base Currency are available in unhedged or hedged |           |            |           |       |       |         |       |       |  |  |  |
| Minimum Subscription<br>Amounts                                    | Please r                      | efer to Sc   | hedule IX | of the Bas | se Prospe | ctus. |       |         |       |       |  |  |  |
| Share Class Eligibility & Restrictions                             | Please r                      | Please refer to Schedule IX of the Base Prospectus.  Please refer to Schedule V of the Base Prospectus.  |           |            |           |       |       |         |       |       |  |  |  |

# Fund Supplement for the FTGF ClearBridge Infrastructure Value Fund

This Supplement is dated 28 April 2023.

This Supplement contains information specific to the FTGF ClearBridge Infrastructure Value Fund (the "Fund"), a sub-fund of Franklin Templeton Global Funds plc. The Company is an umbrella fund with segregated liability between sub-funds. This Supplement forms part of and should be read in conjunction with the latest Base Prospectus.

Prospective investors should refer to the annex to this Supplement regarding the Fund's environmental and / or social characteristics.

### INVESTMENT OBJECTIVE AND POLICIES:

Investors should note that an investment in the Fund should not constitute a substantial proportion of an investment portfolio and may not be appropriate for all investors.

The Fund's investment objective is to achieve long-term stable growth comprised of regular and consistent income from dividends and interest, plus capital growth, from a portfolio of global infrastructure securities.

The Fund will invest at least 80% of its Net Asset Value in infrastructure companies via equity and equity-related securities listed or traded on Regulated Markets in the G7 countries of the United States, United Kingdom, Japan, Germany, France, Italy and Canada, and equity and equity-related securities listed or traded on Regulated Markets of other developed countries and Emerging Market Countries, including India. The equity and equity-related securities in which the Fund may invest includes common stock, preferred stock, depositary receipts, rights, warrants and participation notes of infrastructure companies. Participation notes typically will be used only where direct access to equities in a particular market is limited or delayed, which may include, for example, Russia or India.

The Fund will invest in infrastructure assets that possess common investment features. Generally this will result in investment in the following sectors:

- utilities (which may include electric, gas and water utilities and companies with similar characteristics);
- transport (which may include toll roads, bridges, tunnels, rail infrastructure, airports, ports and companies with similar characteristics);
- communications (satellite, wireless tower and other communication network related companies); and
- community and social infrastructure (which may include education, public housing, prison, stadia and related facilities and infrastructure).

The Investment Manager will seek to achieve the investment objective by constructing an investable universe of approximately 200 infrastructure companies that: (1) have a long life span (generally infrastructure assets are built and expected to last 40 years or more); (2) offer predictable cash flows because of the long-term nature of their contracts and the fact that fees or rents payable to such companies are typically dictated or constrained by regulation; (3) have low earnings volatility; (4) benefit from inflation protection of cash flows or assets; and (5) operate in the infrastructure sector where competition is limited due to high barriers to entry. The Investment Manager researches these companies and the specific business environments in which they operate. An important part of the research is meeting with the management of the companies and making contact with governments, regulators, suppliers, competitors and other industry stakeholders. The Investment Manager uses a bottom-up approach in selecting investments and performs financial modelling of each company, which analyses how the company is likely to perform in different economic scenarios. The Investment Manager also forecasts macroeconomic development, and this helps identify sectors and regions that may be more attractive for investment. Such macroeconomic forecasts may also result in the

Investment Manager deciding to keep companies in the Fund's portfolio that are less attractive fundamentally but are located in a region or sector where the macroeconomic forecast is positive.

**ENVIRONMENTAL, SOCIAL AND GOVERNANCE FACTORS:** For this Fund, environmental, social and governance ("ESG") risks and opportunities, to the extent possible, are considered in two major ways. Firstly, in the assessment of cash flows forecasted by the Investment Manager in respect of eligible investee companies as part of a fundamental security valuation, that is to say, based on ESG factors, the forecasted cash flows are adjusted higher or lower. Secondly, if the ESG factors cannot be captured in these forecasted cash flows they are instead captured through an adjustment to the required return, or hurdle rate, of the investment. In these circumstances, the relevant ESG factors, and company management of those factors, are assessed via a proprietary scorecard by the relevant analyst which in turn leads to an adjustment made to the required return, or hurdle rate, applied to each prospective investment.

As a result of the integrated approach to ESG, the Investment Manager applies its ESG process to at least 90% of the portfolio of the Fund. The Fund will maintain a portfolio ESG rating higher than that of the Fund's investment universe.

The Investment Manager applies a sustainability research process in considering ESG factors, including:

- Environmental factors such as a company's environmental practices, greenhouse gas emissions and energy efficiency initiatives
- Social factors such as a company's approach to community relations, occupational safety and health, and reliability and pricing of services
- Governance factors such as the governance structure of the company, management incentives, and our alignment (as a minority shareholder) with the management, board and other major shareholders of the company

Consistent with the Fund's valuation approach, which assumes a holding period of five years, sustainability is scored using an ESG score both at the present time, based on current processes, policies and behaviour, and in terms of an expected ESG score in five years, based on management targets and policies. This enables the team to identify companies whose sustainability practices are expected to improve.

The ESG scores are compared on a relative basis for the companies. The companies in the top quartile of are rewarded with a reduction in the required return, or hurdle rate, on a sliding scale. The bottom three-quartiles, based on the ESG scores, are penalised through an increase to the required return, or hurdle rate, on a sliding scale.

**TAXONOMY REGULATION:** The Fund promotes environmental characteristics and is classified as an Article 8 pursuant to the Sustainable Finance Disclosure Regulation ((EU) 2019/2088).

The investments underlying the Fund do not take into account the EU criteria for environmentally sustainable economic activities, including enabling or transitional activities, within the meaning of the Taxonomy Regulation at this time and, therefore, there may be zero investments whose economic activities qualify as environmentally sustainable economic activities under the Taxonomy Regulation. However, in line with its ESG methodology, the Fund may hold investments that seek to contribute to climate change mitigation and climate change adaptation.

Investors should note that the "do no significant harm" principle under Taxonomy Regulation applies only to those investments underlying the Fund that take into account the EU criteria for environmentally sustainable economic activities. The investments underlying the remaining portion of the Fund do not take into account the EU criteria for environmentally sustainable economic activities under the Taxonomy Regulation.

When constructing the Investment Manager's proprietary universes, approximately 600 companies are scored for liquidity, infrastructure exposure and infrastructure quality. Once the liquidity analysis has reduced this universe by around 50%, approximately 10% of the remaining companies are excluded due to a low infrastructure exposure where companies with unacceptable exposure to non-infrastructure activities (for example mining, tobacco, gambling, explosives and alcohol) are excluded. A further 20%

of companies are excluded due to weak infrastructure quality. The causes of low infrastructure quality are varied, but include a range of factors relating to business model, market structure, as well as ESG factors. Examples would include the exclusion of companies with direct commodity dependence or those which scored poorly regarding legal, political and regulatory environments or specific weather dependence.

In addition, the Fund will not invest in:

- Companies that derive a majority of their valuation from the extraction or production of fossil fuels.
- Companies that generate 10% or more of their turnover from the production and/or distribution
  of weapons and companies that generate any turnover from (a) banned weapons according to
  (i) The Convention of the Prohibition of the Use, Stockpiling, Production and Transfer of AntiPersonnel Mines and on their Destruction and (ii) The Convention on the Prohibition of Cluster
  Munitions and (b) weapons classed as either B- or C- weapons pursuant to the United Nations
  Biological Weapons Convention and the United Nations Chemical Weapons Convention
  respectively.
- Companies that generate 5% or more of their revenues from tobacco.

On a best effort basis, the Investment Manager proceeds with a formal review of alleged violations of UN Global Compact Principles<sup>146</sup>, international norms on human rights, labour rights, environment standards and anti-corruption statutes. The severity of the violation, response, frequency and nature of the involvement are considered when deciding appropriate action.

To pursue its investment objective and policies, the Fund invests in those companies that the Investment Manager deems to offer over a 5-year holding period the most attractive returns, comprised of regular and consistent income from dividends and interest, plus capital growth, against those companies' specific risks. As a guideline, the Fund will usually hold between 30 and 60 different investments.

The Fund may invest in American and global depositary receipts (ADRs / GDRs) of companies which are listed or traded on a Regulated Market as set out in Schedule III of the Base Prospectus.

The Fund may invest up to 20% of its Net Asset Value in closed-ended collective investment schemes such as REITs. Any REIT in which the Fund will invest shall be listed or traded on a Regulated Market. The Fund may invest up to 10% of its Net Asset Value in units or shares of other open-ended UCITS or other collective investment schemes within the meaning of Regulation 68(1)(e) of the UCITS Regulations, provided the investment policies and liquidity provisions of these collective investment schemes are consistent with those of the Fund.

The Fund may invest in certain eligible China A-Shares via the Shanghai-Hong Kong Stock Connect and/or Shenzhen-Hong Kong Stock Connect (the "Stock Connects"). Exposure to China A-Shares through the Stock Connects will not be more than 10% of the Fund's Net Asset Value. See the section "Risk Factors – China Market Risks" in the Base Prospectus for a description of certain investment risks in connection with investing in China and through the Stock Connects.

The Fund may use certain types of derivatives as described in the "Investment Techniques and Instruments and Financial Derivative Instruments" section of the Base Prospectus, whether for investment purposes or efficient portfolio management purposes, including futures providing exposure to equity and equity-related securities and financial indices meeting the eligibility requirements of the Central Bank, currency swaps, rights and warrants, participation notes and forward currency exchange contracts. The Fund may be leveraged to up to 100% of its Net Asset Value as a result of its use of derivatives. The Investment Manager will use the commitment approach to measure the Fund's leverage. The Fund will not hold short positions on individual securities. The participation notes in which

sustainability and stakeholders can view it on a participating company's profile page.

<sup>&</sup>lt;sup>146</sup> The UN Global Compact is a corporate sustainability initiative and requires participating companies to produce an annual Communication on Progress ("COP") that details their work to embed the Ten Principles (the Ten Principles may be accessed using the following link: https://www.unglobalcompact.org/what-is-gc/mission/principles) into their strategies and operations, as well as efforts to support the societal priorities of labour, environment, human rights and anti-corruption. The COP is a visible expression of commitment to

the Fund may invest may contain embedded derivatives and/or leverage. The Fund may be leveraged as a result, subject to the overall leverage limits set forth above.

Assets of the Fund may be denominated in currencies other than the Base Currency. As a result, the Fund may be exposed to currency risk due to fluctuations in the exchange rate between such currencies and the Base Currency. The Investment Manager may or may not seek to mitigate this risk through the use of various hedging strategies using derivatives. More information concerning such currency hedging strategies and the risks associated therewith are set forth in the "Investment Techniques and Instruments and Financial Derivative Instruments" and "Risk Factors" sections in the Base Prospectus.

The Fund may use defensive measures, on a temporary and exceptional basis, when the Investment Manager deems it to be in the best interests of Shareholders. When using defensive measures, the Fund may not adhere to the investment policies set out above. For more information, please refer to the "Use of Temporary Defensive Measures" section of the Base Prospectus.

Investors' attention is drawn to the section entitled "Further Information on the Securities in Which the Funds May Invest" in the Base Prospectus.

The Fund is not a complete investment programme, and there can be no assurances it will achieve its objective.

**BENCHMARK:** The Fund's benchmark index is the OECD G7 Inflation Index +5.5% (the "Benchmark"). The Fund is actively managed. The Investment Manager uses the Benchmark as its target return for the Fund – over the long term the Investment Manager seeks to provide an average annual return of the OECD G7 Inflation Index (which return will vary over time) plus 5.5%. "OECD G7" refers to the following countries: Canada, France, Germany, Italy, Japan, the UK and the US. There is no guarantee that the Investment Manager will meet its target, and the target does not take into account the fees charged, which will reduce the Fund's return. The Benchmark does not constrain the Investment Manager's management of the Fund.

FUND CATEGORY: Equity Fund.

**PROFILE OF A TYPICAL INVESTOR:** The Fund may suit investors who are seeking long-term stable growth comprised of regular and consistent income from dividends and interest, plus capital growth and who are willing to accept fluctuations (sometimes significant) in the Net Asset Value per share during the short term.

PRIMARY RISKS: The Fund's primary risks are:

- Equity Risks
- Risks of Emerging Markets
- China Market Risks
- Concentration Risk
- Currency Risks
- Derivatives Risks
- Custody and Settlement Risks
- Infrastructure Risks
- Sustainability Risk

**DERIVATIVE RISK MEASUREMENT METHODOLOGY:** Commitment approach.

INVESTMENT MANAGER: ClearBridge Investments (North America) Pty Limited.

BASE CURRENCY OF FUND: Euro.

### KEY INFORMATION FOR BUYING, SELLING AND EXCHANGING SHARES: 147

Dealing Deadline: 4.00 pm in New York (Eastern Time) in the United States on the relevant

Dealing Day.

**Valuation Point:** 4.00 pm in New York (Eastern Time) in the United States.

**Settlement:** Three Business Days after the relevant Dealing Day for Share subscriptions.

Three Business Days from receipt by the Administrator of correct redemption

documentation for Share redemptions.

Business Day: A day on which the New York Stock Exchange is open for normal business or

any such other day as the Directors may determine and notify in advance to

Shareholders.

**Share Class Types:** See Summary of Shares table on the following page.

**Fees & Expenses:** See Summary of Shares table on the following page.

\_

<sup>&</sup>lt;sup>147</sup> See the Base Prospectus for more detailed information.

## **SUMMARY OF SHARES:**

|  | Class A                                       | Class B   | Class C   | Class E   | Class F   | Class R                                | Class T              | Class U  | Class X                                 | Premier Class                          | S Class                                   | LM Class                 |  |
|--|---|---|---|---|---|--|----------------------|--|---|--|---|--------------------------|--|
| Accumulating<br>Share Classes                                    | Yes   | Yes   | Yes   | Yes   | Yes   | Yes                                    | Yes                  | Yes  | Yes                                     | Yes                                    | No  | Yes                      |  |
| Distributing Share<br>Classes<br>(other than Plus €<br>and Plus) | Yes   | Yes   | Yes   | Yes   | Yes   | Yes                                    | Yes                  | Yes  | Yes                                     | Yes                                    | No  | Yes                      |  |
| Frequency of Dividend Declarations                               | Daily, mor                                    | Daily, monthly, quarterly, semi-annually and annually.  |   |   |   |  |                      |  |   |  |   |                          |  |
| Distributing Plus<br>(e) Share Classes                           | Yes   | No  | No  | Yes   | Yes   | Yes                                    | Yes                  | Yes  | Yes                                     | Yes                                    | No  | Yes                      |  |
| Distributing Plus<br>Share Classes                               | Yes   | No  | No  | Yes   | Yes   | Yes                                    | Yes                  | Yes  | Yes                                     | Yes                                    | No  | Yes                      |  |
| Frequency of Dividend Declarations                               | Monthly, o                                    | Monthly, quarterly, semi-annually and annually.         |   |   |   |  |                      |  |   |  |   |                          |  |
| FEES & EXPENSE   | S   |   |   |   |   |  |                      |  |   |  |   |                          |  |
| Initial Sales<br>Charge  | 5.00%   | None  | None  | 2.50%   | None  | None                                   | None                 | None   | None                                    | None                                   | N/A                                       | None                     |  |
| Contingent<br>Deferred Sales<br>Charges                          | None  | 5.00%   | 1.00%   | None  | None  | None                                   | 3.00%                | None   | None                                    | None                                   | N/A                                       | None                     |  |
| Annual<br>Management<br>Fee                                      | 1.50%   | 2.00%   | 2.00%   | 2.25%   | 1.25%   | 1.00%                                  | 1.50%                | 0.65%  | 0.75%                                   | 0.75%                                  | N/A                                       | None                     |  |
| Annual<br>Shareholder<br>Services Fee                            | 0.35%   | 0.35%   | 0.35%   | 0.35%   | None  | 0.35%                                  | 0.35%                | None   | 0.35%                                   | None                                   | N/A                                       | None                     |  |
| Annual<br>Supplemental<br>Distribution Fee                       | None  | None  | None  | None  | None  | None                                   | 1.00%                | None   | None                                    | None                                   | None                                      | None                     |  |
| Annual<br>Administration<br>and Depositary<br>Fee                | 0.15%   | 0.15%   | 0.15%   | 0.15%   | 0.15%   | 0.15%                                  | 0.15%                | 0.15%  | 0.15%                                   | 0.15%                                  | N/A                                       | 0.15%                    |  |
|  |   |   |   |   | ОТН   | ER INFORI                              | MATION               |  |   |  |   |                          |  |
| Currency<br>Denominations  | Japanese<br>offshore<br>Hungaria<br>Share cla | e Yen (JPY<br>Chinese re<br>n Forint (H<br>asses in the | f); Norwegi<br>nminbi (CN<br>UF); Czech<br>currencies | an Kroner<br>IH); Brazilia<br>n Koruna (C<br>s other thar | (NOK); Św<br>an Real (Bl<br>CZK).<br>n the Base | edish Kror<br>RL); New Z<br>Currency a | or (SEK); lealand Do | GD); Austra<br>Hong Kong<br>Ilars (NZD)<br>e in unhedg<br>( of the Bas | Dollars (H<br>; Korean V<br>ged or hedg | HKD); Cana<br>Von (KRW)<br>ged version | adian Dolla<br>; Polish Zlo<br>s. Some sh | ors (CAD);<br>oty (PLN); |  |
| Minimum<br>Subscription<br>Amounts                               | Please re                                     | efer to Sche  | edule IX of   | the Base P  | rospectus.                                      |  |                      |  |   |  |   |                          |  |
| Share Class<br>Eligibility &<br>Restrictions                     | Please re                                     | efer to Sche  | edule V of t  | he Base P   | rospectus.                                      |  |                      |  |   |  |   |                          |  |
| Initial Offer<br>Period  | shall end                                     |   | m New Yo  | rk (Easterr   | n Time) on                                      | 21 August                              |                      | egin at 9.0<br>such other  |   |  |   |                          |  |
|  | shall end<br>accordan<br>Please re            | at 4.00 pi  | m New Yo<br>requireme<br>section of t                 | rk (Easterr<br>nts of the 0                               | n Time) on<br>Central Bar                       | 21 August                              | t 2023 or s          |  | date as th                              | e Director                             | s may dete                                | ermin                    |  |

Sustainable investment means an investment in an economic activity that contributes to an environmental or social objective, provided that the investment does not significantly harm any environmental or social objective and that the investee companies follow good governance practices.

The EU Taxonomy is a classification system laid down in Regulation (EU) 2020/852, establishing a list of environmentally sustainable economic activities. That Regulation does not lay down a list of socially sustainable economic activities. Sustainable

investments with an environmental objective might be aligned with the Taxonomy or not.

**Product name:** FTGF ClearBridge Infrastructure Value Fund **Legal entity identifier:** 549300C63RJNQRH38W57

# Environmental and/or social characteristics

| Does this financial product have a sust   | ainable investment objective?  |
|---|--|
| Yes   | • No   |
| in economic activities that qualify as environmental under the EU Taxonomy  in economic activities that qualify as environmentally sustainable under the EU Taxonomy  in economic activities that do not qualify as environmentally sustainable under the EU Taxonomy | It promotes Environmental/Social (E/S) characteristics and while it does not have as its objective a sustainable investment, it will have a minimum proportion of 15% of sustainable investments  with an environmental objective in economic activities that qualify as environmentally sustainable under the EU Taxonomy  with an environmental objective in economic activities that do not qualify as environmentally sustainable under the EU Taxonomy  with a social objective |
| It will make a minimum of sustainable investments with a social objective:%   | It promotes E/S characteristics, but will not make any sustainable investments   |



# What environmental and/or social characteristics are promoted by this financial product?

The Fund promotes positive impact with respect to:

- Climate change mitigation;
- Climate change adaptation; and/or
- Social impact.

The promotion of a positive impact in these areas results in the Fund promoting the following environmental and/or social characteristics:

- investments that support the transition to a low carbon economy, either through direct reduction in emissions, enabling of lower emission alternatives or the provision of lower emissions substitute products or services such as rail transport versus air or road alternatives;
- infrastructure investments supporting adaptation to climate change;
- infrastructure that supports social impact, such as provision of fair access to essential services, for example access to water, energy and communications; and
- compliance with the UN Global Compact (UNGC) principles.

No reference benchmark has been designated for the purpose of attaining the environmental or social characteristics promoted by the Fund.

Sustainability indicators measure how the environmental or social characteristics promoted by the financial product are attained.

Principal adverse impacts are the most significant negative impacts of investment decisions on sustainability factors relating to environmental, social and employee matters, respect for human rights, anticorruption and antibribery matters.

What sustainability indicators are used to measure the attainment of each of the environmental or social characteristics promoted by this financial product?

The sustainability indicators used to measure the attainment of each environmental or social characteristic promoted by the Fund are:

- the proportion of the Fund held in sustainable investments as defined by the Investment
   Manager's proprietary sustainable investments methodology; and
- the Fund's portfolio Environmental, Social and Governance (ESG) rating compared to the ESG rating of the investment universe;

The Fund's investment universe consists in the "investable universe", which includes 200 stocks collectively called the RARE200, reviewed quarterly as part of the investment process.

What are the objectives of the sustainable investments that the financial product partially intends to make and how does the sustainable investment contribute to such objectives?

Given the Fund's infrastructure mandate to invest in core infrastructure assets and the important role infrastructure plays in both the provision of essential services and energy transition, the Fund will hold investments that contribute to the sustainable objectives relating to climate change mitigation and/or adaptation objectives, and/or making a positive social contribution.

In practice, this is likely to result in the inclusion of companies with activities in, but not limited to, renewable energy and electricity grids that support the integration of renewable electricity, water utilities, rail transportation and communications. In general, these investments support climate change mitigation via the transition to a lower carbon economy as well as positive impacts to climate change adaptation and social objectives via fair access to essential services, with renewable energy being a well-known example. Additionally, other non-generation activities, such as rail transportation, can facilitate lower carbon emissions when compared to traditional truck or air transportation alternatives.

To achieve these objectives, the Investment Manager targets improving greenhouse gas (GHG) intensity and emissions reduction targets, engaging with companies where necessary to encourage them to align their business models, set emission reduction targets and disclose their climate change strategies.

How do the sustainable investments that the financial product partially intends to make, not cause significant harm to any environmental or social sustainable investment objective?

During the process of integration of ESG analysis into its investment decision making as further detailed below, including the construction and the management of the portfolio, the Investment Manager utilises ESG ratings, proprietary ESG scores and other data, including all mandatory PAIs, to review if investments cause significant harm to any sustainable investment objective. The Investment Manager augments PAIs with a combination of third-party data and assessments to evaluate potential significant harm.

Further, the Investment Manager supplements this information with insights on a company's latest plans to mitigate any future potential harm. Finally, the Investment Manager excludes investment in certain sectors as outlined further below as part of its PAI consideration and ensure no significant harm.

 How have the indicators for adverse impacts on sustainability factors been taken into account? The Investment Manager's investment process integrates ESG via a bottom-up research-driven approach that utilises many data sources, including PAIs. The manner in which PAIs are considered and taken into account is set out in further detail below.

How are the sustainable investments aligned with the OECD Guidelines for Multinational Enterprises and the UN Guiding Principles on Business and Human Rights? Details:

The Investment Manager supports the principles of the UNGC and so the Fund does not invest in companies that violate the ten principles in each of the four areas (human rights, labor, environment, and anti-corruption) of the UNGC.

The Investment Manager uses a third-party data provider for UNGC compliance monitoring, but in instances where there are discrepancies or disagreements between the Investment Manager and the provider's assessment on a specific controversy, the Investment Manager, along with the compliance team and members of the ESG team will engage the company on the issue. If the Investment Manager reaches consensus that the company has taken the necessary steps to address the controversy, or has effectively remediated the issue, the Investment Manager must provide a detailed explanation for why the company can continue to be owned.

The EU Taxonomy sets out a "do not significant harm" principle by which Taxonomy-aligned investments should not significantly harm EU Taxonomy objectives and is accompanied by specific EU criteria.

The "do no significant harm" principle applies only to those investments underlying the financial product that take into account the EU criteria for environmentally sustainable economic activities. The investments underlying the remaining portion of this financial product do not take into account the EU criteria for environmentally sustainable economic activities.

Any other sustainable investments must also not significantly harm any environmental or social objectives.

To ensure sustainable investments are aligned with the OECD guidelines, the Investment Manager uses a third-party provider to monitor compliance and potential violations.



# Does this financial product consider principal adverse impacts on sustainability factors?

Yes, PAIs are considered as part of the Investment Manager's broad ESG process as well as the consideration of the do no significant harm principle. The ESG processes as part of which PAIs are considered are: (i) the proprietary ESG score; (ii) controversy monitoring and ongoing engagement; and (iii) qualitative ESG considerations.

The following PAIs are considered:

### PAI #1 (GHG Emissions), PAI #2 (Carbon Footprint), PAI #3 (GHG Intensity) -

The Investment Manager assesses the specific climate-related risks and opportunities faced by individual companies as part of its bottom-up stock selection process, which integrates these, among other environmental, social and governance considerations. Each infrastructure sub-sector is assessed against a weighting of factors relevant to its business operations. Company management of GHG emissions, including credible reduction plans, is also considered as part of this process.

PAI #5 (Share of non-renewable energy production)

The Investment Manager assesses energy generation mix as part of its bottom-up research assessment, particularly as it pertains to climate change and Net Zero goals.

#### PAI #10 (Violations of UNGC / OECD Guidelines)

Please refer to "How are the sustainable investments aligned with the OECD Guidelines for Multinational Enterprises and the UN Guiding Principles on Business and Human Rights?".

### PAI #14 (Exposure to controversial weapons)

The Fund does not invest in companies that generate any turnover from (a) banned weapons according to (i) The Convention of the Prohibition of the Use, Stockpiling, Production and Transfer of Anti-Personnel Mines and on their Destruction and (ii) The Convention on the Prohibition of Cluster Munitions and (b) weapons classed as either B- or C- weapons pursuant to the United Nations Biological Weapons Convention and the United Nations Chemical Weapons Convention respectively.

# × ×

### The investment strategy guides investment decisions based on factors such as investment objectives and risk

tolerance.

### What investment strategy does this financial product follow?

The Fund's investment objective is to achieve long-term stable growth comprised of regular and consistent income from dividends and interest, plus capital growth, from a portfolio of global infrastructure securities. Based on the key characteristics of infrastructure, the Investment Manager creates a proprietary investible universe from which companies are selected for investment by the Fund. Fundamental to the investment process is a strong understanding of risk, asset quality and expected returns. ESG is integrated and considered in all key elements of the investments process.

The specialist infrastructure investment team within the Investment Manager considers ESG factors to be important and understands that they have the potential to, at times, materially affect long-term performance. The Investment Manager's process involves promoting strong ESG integration via a 'Three Pillar Framework' approach and proprietary scorecard (from which the ESG scores referred to below are derived). These processes combines input from the Investment Manager's in-depth sectors knowledge, communications with company management and non-executive directors as well as our network of industry experts, and various third-party sources, such as ESG risk provider Sustainalytics.

In this context, ESG risks and opportunities are considered in two ways:

- 1. in the assessment of cash flows forecasted by the Investment Manager in respect of eligible investee companies as part of a fundamental security valuation; that is to say, based on ESG factors, the forecasted cash flows are adjusted higher or lower; and
- 2. if the forecasted cash flows cannot capture the ESG factors they are instead captured through an adjustment to the investment's required return, or hurdle rate. In these circumstances, the relevant ESG factors, and company management of those factors, are assessed via a proprietary scorecard, which in turn leads to an adjustment to the required return, or hurdle rate, applied to each prospective investment.

As a result of the integrated approach to ESG, the Investment Manager applies its ESG process to all portfolio holdings. Further, the Investment Manager applies a sustainability research process in considering ESG factors including:

- Environmental factors such as a company's environmental practices, GHG emissions and energy efficiency initiatives;
- Social factors such as a company's approach to community relations, occupational safety and health and management of its human capital; and
- Governance factors such as the governance structure of the company, our alignment (as a minority shareholder) with the management, board and other major shareholders of the company and management and board quality including operating excellence, diversity and remuneration practices, amongst others.

Consistent with the Fund's valuation approach, which assumes a holding period of five years, sustainability is scored using an ESG score both at the present time, based on current processes, policies and behaviour, and in terms of an expected ESG score in five years, based on management targets and policies. This enables the team to identify companies whose sustainability practices are expected to improve. The ESG score is derived from the Investment Manager's proprietary ESG scorecard which details the ESG factors of each company which are assigned a score from 1-5 and which are used to produce an overall ESG score for each company.

The ESG scores are compared on a relative basis for the companies. The companies in the top quartile are rewarded with a reduction in the required return, or hurdle rate, on a sliding scale. Based on the ESG scores, on a sliding scale, the bottom three quartiles are penalised through an increase to the required return, or hurdle rate. Furthermore, analyst recommendations can include other qualitative ESG considerations when considering investment into a company.

What are the binding elements of the investment strategy used to select the investments to attain each of the environmental or social characteristics promoted by this financial product?

The Fund will maintain a portfolio ESG rating higher than that of the Fund's investment universe.

The Fund commits to apply its ESG methodology to at least 90% of its portfolio.

The Fund will maintain a proportion of sustainable investment above the minimum specified (15%).

The Fund will not invest in:

- companies that derive more than 10% of their revenue from the extraction or production of fossil fuels;
- o companies which generate more than 5% of revenue from tobacco;
- companies that generate 10% or more of their turnover from the production and/or distribution of weapons;
- companies that generate any turnover from (a) banned weapons according to (i) The Convention of the Prohibition of the Use, Stockpiling, Production and Transfer of Anti-Personnel Mines and on their Destruction and (ii) The Convention on the Prohibition of Cluster Munitions and (b) weapons classed as either B- or C- weapons pursuant to the United Nations Biological Weapons Convention and the United Nations Chemical Weapons Convention respectively; and
- o companies assessed as "Fail" under the UNGC.
- What is the committed minimum rate to reduce the scope of the investments considered prior to the application of that investment strategy?

There is no committed minimum rate to reduce the scope of the investments considered prior to the application of the investment strategy.

What is the policy to assess good governance practices of the investee companies? The Investment Manager reviews if companies exhibit good governance practices in their analysis and as part of the proprietary ESG scorecard. The Investment Manager does not invest in companies that exhibit poor governance practices. Scorecard factors with relevance to good governance practices, amongst others, include: (i) management quality; (ii) board effectiveness; (iii) operating excellence and risk control; and (iv) employee management. Additionally, the Investment Manager engages with company management, monitors changes in ESG ratings/data from external providers and monitors controversies (including relevant governance controversies) to ensure that the latest information is available and to assess that governance practices remain current.

Good governance practices include sound management structures, employee relations, remuneration of staff and tax compliance.



### What is the asset allocation planned for this financial product?

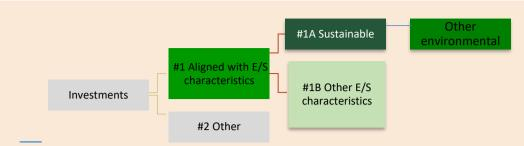
The Investment Manager employs a binding proprietary ESG methodology which is applied to at least 90% of the Fund's portfolio. The remaining portion (<10%) of the portfolio is not aligned with the promoted characteristics and consists of liquid assets (ancillary liquid assets, bank deposits, money market instruments and money market funds).

Asset allocation describes the share of investments in specific assets.

Taxonomy-aligned activities are expressed as a share of:

- turnover reflecting the share of revenue from green activities of investee companies
- capital
  expenditure
  (CapEx) showing
  the green
  investments made
  by investee
  companies, e.g. for
  a transition to a
  green economy.
- operational expenditure (OpEx) reflecting green operational activities of investee companies.

Out of the Fund's portfolio segment which is aligned with the promoted environmental and/or social characteristics, the Fund undertakes a further commitment to invest a minimum of 15% of its portfolio to



**#1** Aligned with E/S characteristics includes the investments of the financial product used to attain the environmental or social characteristics promoted by the financial product.

**#20ther** includes the remaining investments of the financial product which are neither aligned with the environmental or social characteristics, nor are qualified as sustainable investments.

The category #1 Aligned with E/S characteristics covers:

X

No

- The sub-category **#1A Sustainable** covers sustainable investments with environmental or social objectives.
- The sub-category **#1B Other E/S characteristics** covers investments aligned with the environmental or social characteristics that do not qualify as sustainable investments.

sustainable investments, with the portion of investments aligned with environmental and/or social characteristics.

How does the use of derivatives attain the environmental or social characteristics promoted by the financial product?

The Fund may invest in certain types of derivatives for investment purposes or efficient portfolio management purposes, but these are not used to promote the environmental or social characteristics.



To what minimum extent are sustainable investments with an environmental objective aligned with the EU Taxonomy?

0%

| Does the financial product invest in fossil gas and/or nuclear energy rela<br>activities that comply with the EU Taxonomy <sup>148</sup> ? |               |  |                   |  |  |  |  |  |  |  |
|--|---------------|--|-------------------|--|--|--|--|--|--|--|
| Yes:   |               |  |                   |  |  |  |  |  |  |  |
|  | In fossil gas |  | In nuclear energy |  |  |  |  |  |  |  |

<sup>&</sup>lt;sup>148</sup> Fossil gas and/or nuclear related activities will only comply with the EU Taxonomy where they contribute to limiting climate change ("climate change mitigation") and do not significantly harm any EU Taxonomy objective - see explanatory note in the left hand margin. The full criteria for fossil gas and nuclear energy economic activities that comply with the EU Taxonomy are laid down in Commission Delegated Regulation (EU) 2022/1214.


To comply with the EU Taxonomy, the criteria for fossil gas include limitations on emissions and switching to renewable power or low-carbon fuels by the end of 2035. For nuclear energy, the criteria include comprehensive safety and waste management rules. **Enabling activities** directly enable other activities to make a substantial contribution to an environmental objective. **Transitional** activities are activities for which low-carbon alternatives are not yet available and among others have

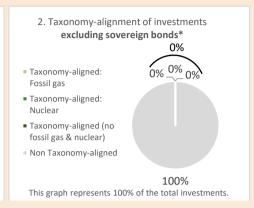
greenhouse gas

emission levels corresponding to

the best performance.

The two graphs below show in green the minimum percentage of investments that are aligned with the EU Taxonomy. As there is no appropriate methodology to determine the Taxonomy-alignment of sovereign bonds\*, the first graph shows the Taxonomy alignment in relation to all the investments of the financial product including sovereign bonds, while the second graph shows the Taxonomy alignment only in relation to the investments of the financial product other than sovereign bonds.





\* For the purpose of these graphs, 'sovereign bonds' consist of all sovereign exposures

What is the minimum share of investments in transitional and enabling activities?



What is the minimum share of sustainable investments with an environmental objective that are not aligned with the EU Taxonomy?

15%



What is the minimum share of socially sustainable investments?



What investments are included under "#2 Other", what is their purpose and are there any minimum environmental or social safeguards?

'#2 Other' may include cash [and derivatives] for which there are no minimum environmental or social safeguards.



Is a specific index designated as a reference benchmark to determine whether this financial product is aligned with the environmental and/or social characteristics that it promotes?

No.

are
sustainable
investments with an
environmental
objective that do
not take into
account the criteria
for environmentally
sustainable
economic activities
under the EU
Taxonomy.

Reference benchmarks are indexes to measure whether the financial product attains the environmental or social characteristics that they promote. How is the reference benchmark continuously aligned with each of the environmental or social characteristics promoted by the financial product?

N/A

How is the alignment of the investment strategy with the methodology of the index ensured on a continuous basis?

N/A

How does the designated index differ from a relevant broad market index?

N/A

Where can the methodology used for the calculation of the designated index be found?

N/A



Where can I find more product specific information online?

More product-specific information can be found on the website:

http://www.franklintempleton.ie/91548

# Fund Supplement for the FTGF ClearBridge US Aggressive Growth Fund

This Supplement is dated 28 April 2023.

This Supplement contains information specific to the FTGF ClearBridge US Aggressive Growth Fund (the "Fund"), a sub-fund of Franklin Templeton Global Funds plc. The Company is an umbrella fund with segregated liability between sub-funds. This Supplement forms part of and should be read in conjunction with the latest Base Prospectus.

Prospective investors should refer to the annex to this Supplement regarding the Fund's environmental and / or social characteristics.

**INVESTMENT OBJECTIVE AND POLICIES:** The Fund's investment objective is to generate long-term capital appreciation.

The Fund invests at least 70% of its Net Asset Value in common stocks of US Companies which are listed or traded on Regulated Markets in the United States listed in Schedule III of the Base Prospectus and that the Investment Manager believes are experiencing, or have potential to experience, growth of earnings and/or cash flow that exceed the average earnings and/or cash flow growth rate of companies having securities included in the Standard & Poor's Daily Price Index of 500 Common Stocks (the "S&P 500 Index"). The S&P 500 Index includes the common stocks of 500 leading US companies from a broad range of industries. An earnings growth rate exceeding that of companies in the S&P 500 Index is often achieved by small or medium-sized companies, generally referred to as "emerging growth companies", that stand to benefit from new products or services, technological developments or changes in management, but it also may be achieved by seasoned, established companies. As such, the Fund may invest in the securities of small, medium and large companies offering prospects of long-term earnings growth and/or cash flow without a specific target weighting for company size.

The Investment Manager focuses its stock selection for the Fund on the diversified group of emerging growth companies that may have passed their "start-up" phase and show positive earnings and the prospect of achieving significant profit gains in the two to three years after the Fund acquires their stocks. These companies generally may be expected to benefit from new technologies, techniques, products or services or cost-reducing measures, and may be affected by changes in management, capitalisation or asset deployment, government regulations or other external circumstances.

**ENVIRONMENTAL, SOCIAL AND GOVERNANCE FACTORS:** The Investment Manager uses an established proprietary research and engagement process to determine a company's profile on environmental, social and governance ("ESG") issues. This includes generating an ESG rating, through its ESG ratings system, by assessing both quantitatively and qualitatively. This system has four rating levels: AAA, AA, A & B assigned to companies based on performance on key ESG issues (such as health & safety, gender diversity, climate risk, corporate governance risk, data security), including performance relative to the companies' industry peer set. Companies that receive a B rating per the proprietary ESG rating system are not considered for investment in this Fund.

In addition, the Fund will not invest in:

- Companies with significant involvement in the extraction of fossil fuels and mining that analysts feel do not demonstrate clearly better ESG attributes than other similar companies.
- Companies that generate 10% or more of their turnover from the production and/or distribution
  of weapons and companies that generate any turnover from (a) banned weapons according to
  (i) The Convention of the Prohibition of the Use, Stockpiling, Production and Transfer of AntiPersonnel Mines and on their Destruction and (ii) The Convention on the Prohibition of Cluster
  Munitions and (b) weapons classed as either B- or C- weapons pursuant to the United Nations
  Biological Weapons Convention and the United Nations Chemical Weapons Convention
  respectively.

The Fund has no exposure to companies that produce tobacco and its products but may invest in companies that indirectly generate 5% or less of their revenues from tobacco.

The Investment Manager applies its ESG process (as set out above) to 100% of the portfolio of the Fund in order to maintain a portfolio ESG rating higher than that of the Fund's investment universe.

The Investment Manager's fundamental research integrates industry and company-specific ESG (environmental, social and governance) analysis and engages with company management regarding the extent to which they promote best practices on ESG issues.

On a best effort basis, the Investment Manager proceeds with a formal review of alleged violations of UN Global Compact Principles<sup>149</sup>, international norms on human rights, labour rights, environment standards and anti-corruption statutes. The severity of the violation, response, frequency and nature of the involvement are considered when deciding appropriate action.

**TAXONOMY REGULATION:** The Fund promotes environmental characteristics and is classified as an Article 8 pursuant to the Sustainable Finance Disclosure Regulation ((EU) 2019/2088).

The investments underlying the Fund do not take into account the EU criteria for environmentally sustainable economic activities, including enabling or transitional activities, within the meaning of the Taxonomy Regulation at this time and, therefore, there may be zero investments whose economic activities qualify as environmentally sustainable economic activities under the Taxonomy Regulation. However, in line with its ESG methodology, the Fund may hold investments that seek to contribute to climate change mitigation and climate change adaptation.

Investors should note that the "do no significant harm" principle under Taxonomy Regulation applies only to those investments underlying the Fund that take into account the EU criteria for environmentally sustainable economic activities. The investments underlying the remaining portion of the Fund do not take into account the EU criteria for environmentally sustainable economic activities under the Taxonomy Regulation.

Although the Investment Manager anticipates that the assets of the Fund ordinarily will be invested primarily in common stocks of US Companies, the Fund may also invest in aggregate up to 30% of its Net Asset Value in convertible securities, preferred stocks, warrants and Rule 144A securities, Money Market Instruments and mortgage-backed or asset-backed securities, which are listed or traded on Regulated Markets in the United States. A maximum of 20% of the Fund's Net Asset Value may be invested in securities of non-US Issuers or non-US Companies, including American Depository Receipts and Global Depository Receipts. A maximum of 5% of the Fund's Net Asset Value may be invested in warrants. A maximum of 10% of the Fund's Net Asset Value may be invested in units or shares of other collective investment schemes within the meaning of Regulation 68(1)(e) of the UCITS Regulations. The Fund may also invest in certain types of derivatives, as described in the "Investment Techniques and Instruments and Financial Derivative Instruments" section of the Base Prospectus, but only for efficient portfolio management purposes.

Investors' attention is drawn to the section entitled "Further Information on the Securities in Which the Funds May Invest" in the Base Prospectus.

**BENCHMARKS:** The Fund's benchmark indices are the Russell 3000 Growth Index and the S&P 500 Index (the "Benchmarks"). The Fund is actively managed. The Investment Manager has discretion in selecting investments within the Fund's objective and investment policies. The Benchmarks are used for performance comparison purposes. The Russell 3000 Growth Index is considered the Fund's primary benchmark because it consists of growth securities, which is aligned with the Investment Manager's focus on growth securities in managing the Fund. The performance of the S&P 500 Index may also be provided because it is considered a proxy for the US equity market. While most of the Fund's securities will be components of one or both Benchmarks, the weightings of the holdings may differ materially from the weightings in the Benchmarks. The Fund may also invest in securities that are

sustainability and stakeholders can view it on a participating company's profile page.

<sup>&</sup>lt;sup>149</sup> The UN Global Compact is a corporate sustainability initiative and requires participating companies to produce an annual Communication on Progress ("COP") that details their work to embed the Ten Principles (the Ten Principles may be accessed using the following link: <a href="https://www.unglobalcompact.org/what-is-gc/mission/principles">https://www.unglobalcompact.org/what-is-gc/mission/principles</a>) into their strategies and operations, as well as efforts to support the societal priorities of labour, environment, human rights and anti-corruption. The COP is a visible expression of commitment to

not included in the Benchmarks. The Fund's percentage exposures to sectors and industries may differ materially from those of the Benchmarks.

FUND CATEGORY: Equity Fund.

**PROFILE OF A TYPICAL INVESTOR:** The Fund could be a suitable investment for investors who are looking to invest in a fund that is seeking long-term capital appreciation and who are willing to accept fluctuations (sometimes significant) in the Net Asset Value per Share of the Fund during the short term.

### PRIMARY RISKS: The Fund's primary risks are:

- Equity Risks
- Concentration Risk
- · Custody and Settlement Risks
- Sustainability Risk

**DERIVATIVE RISK MEASUREMENT METHODOLOGY:** Commitment approach.

**INVESTMENT MANAGER:** ClearBridge Investments, LLC.

BASE CURRENCY OF FUND: US Dollar.

### KEY INFORMATION FOR BUYING, SELLING AND EXCHANGING SHARES: 150

Dealing Deadline: 4.00 pm in New York (Eastern Time) in the United States on the relevant

Dealing Day.

Valuation Point: 4.00 pm in New York (Eastern Time) in the United States.

**Settlement:** Three Business Days after the relevant Dealing Day for Share subscriptions.

Three Business Days from receipt by the Administrator of correct redemption

documentation for Share redemptions.

**Business Day:** A day on which the New York Stock Exchange is open for normal business or

any such other day as the Directors may determine and notify in advance to

Shareholders.

**Share Class Types:** See Summary of Shares table on the following page.

**Fees & Expenses:** See Summary of Shares table on the following page.

 $<sup>^{\</sup>rm 150}$  See the Base Prospectus for more detailed information.

### **SUMMARY OF SHARES:**

| SHARE CLASSES AVAIL  | ABLE   |   |            |            |            |            |             |             |   |            |             |  |  |
|--|--|---|------------|------------|------------|------------|-------------|-------------|---|------------|-------------|--|--|
|  | Class<br>A   | Class<br>B  | Class<br>C | Class<br>E | Class<br>F | Class<br>R | Class<br>T  | Class<br>X  | Premier<br>Class                            | S<br>Class | LM<br>Class |  |  |
| Accumulating Share Classes   | Yes  | Yes   | Yes        | Yes        | Yes        | Yes        | Yes         | Yes         | Yes   | No         | Yes         |  |  |
| Distributing Share<br>Classes<br>(other than Plus (e) and<br>Plus) | Yes  | Yes   | Yes        | Yes        | Yes        | Yes        | Yes         | Yes         | Yes   | No         | Yes         |  |  |
| Frequency of Dividend Declarations                                 | Daily, m   | Daily, monthly, quarterly, semi-annually and annually.  |            |            |            |            |             |             |   |            |             |  |  |
| Distributing Plus (e)<br>Share Classes                             | Yes  | No  | No         | Yes        | Yes        | Yes        | Yes         | Yes         | Yes   | No         | Yes         |  |  |
| Distributing Plus Share<br>Classes                                 | Yes  | No  | No         | Yes        | Yes        | Yes        | Yes         | Yes         | Yes   | No         | Yes         |  |  |
| Frequency of Dividend Declarations                                 | Monthly  | Monthly, quarterly, semi-annually and annually.   |            |            |            |            |             |             |   |            |             |  |  |
| FEES & EXPENSES  |  |   | ī          |            | ī          | ī          | ı           | ī           |   | ı          |             |  |  |
| Initial Sales Charge   | 5.00%  | None  | None       | 2.50%      | None       | None       | None        | None        | None  | N/A        | None        |  |  |
| Contingent Deferred Sales Charges                                  | None   | 5.00%   | 1.00%      | None       | None       | None       | 3.00%       | None        | None  | N/A        | None        |  |  |
| Annual Management Fee  | 1.30%  | 1.80%   | 1.80%      | 2.05%      | 1.05%      | 0.80%      | 1.30%       | 0.65%       | 0.65%                                       | N/A        | None        |  |  |
| Annual Shareholder<br>Services Fee                                 | 0.35%  | 0.35%   | 0.35%      | 0.35%      | None       | 0.35%      | 0.35%       | 0.35%       | None  | N/A        | None        |  |  |
| Annual Supplemental Distribution Fee                               | None   | None  | None       | None       | None       | None       | 1.00%       | None        | None  | N/A        | None        |  |  |
| Annual Administration and Depositary Fee                           | 0.15%  | 0.15%   | 0.15%      | 0.15%      | 0.15%      | 0.15%      | 0.15%       | 0.15%       | 0.15%                                       | N/A        | 0.15%       |  |  |
| OTHER INFORMATION  |  |   |            |            |            |            |             |             |   |            |             |  |  |
| Currency Denominations   | Francs (<br>(HKD); (<br>(KRW);<br>classes<br>share classes | US Dollars (US\$); Euro (€); Pound Sterling (GBP); Singapore Dollars (SGD); Australian Dollars (AUD); Swiss Francs (CHF); Japanese Yen (JPY); Norwegian Kroner (NOK); Swedish Kronor (SEK); Hong Kong Dollars (HKD); Canadian Dollars (CAD); offshore Chinese renminbi (CNH); New Zealand Dollars (NZD); Korean Won (KRW); Polish Zloty (PLN); South African Rand (ZAR); Hungarian Forint (HUF); Czech Koruna (CZK). Share classes in the currencies other than the Base Currency are available in unhedged or hedged versions. Some share class letter types are not available in every currency variation – see Schedule IX of the Base Prospectus for details. |            |            |            |            |             |             |   |            |             |  |  |
| Minimum Subscription<br>Amounts                                    | Please r   | efer to Sc  | hedule IX  | of the Bas | se Prospe  | ctus.      |             |             |   |            |             |  |  |
| Share Class Eligibility & Restrictions                             | Please r   | efer to Sc  | hedule V   | of the Bas | e Prospec  | etus.      |             |             |   |            |             |  |  |
| Initial Offer Period   | 22 Febru   | uary 2023   | and shall  | end at 4.0 | 00 pm Ne   | w York (E  | astern Tin  | ne) on 21   | egin at 9.00<br>August 2023<br>entral Bank. | or such o  |             |  |  |
| Initial Offer Price  |  |   |            | of the B   |            | pectus en  | titled "Adı | ministratio | n of the Co                                 | mpany –    | Minimum     |  |  |

| GRANDFATHERED SHA  | GRANDFATHERED SHARE CLASSES   |             |             |          |          |          |  |  |  |  |  |  |
|--|---|-------------|-------------|----------|----------|----------|--|--|--|--|--|--|
|  | Class A (G)   | Class B (G) | Class L (G) | Class GA | Class GE | Class GE |  |  |  |  |  |  |
| Accumulating Share Classes   | Yes   | Yes         | Yes         | Yes      | Yes      | Yes      |  |  |  |  |  |  |
| Distributing Share<br>Classes<br>(other than Plus (e) and<br>Plus) | No  | No          | No          | No Yes   |          | No       |  |  |  |  |  |  |
| Frequency of Dividend Declarations                                 | Annual.   | Annual.     |             |          |          |          |  |  |  |  |  |  |
| Currency Denomination  | US\$  | US\$        | US\$        | €        | US\$     | €        |  |  |  |  |  |  |
| FEES & EXPENSES  |   |             |             |          |          |          |  |  |  |  |  |  |
| Initial Sales Charge   | None  | None        | None        | None     | None     | None     |  |  |  |  |  |  |
| Contingent Deferred<br>Sales Charge                                | None  | 5.00%       | 1.00%       | None     | None     | None     |  |  |  |  |  |  |
| Annual Management<br>Fee   | 1.30%   | 1.80%       | 1.80%       | 1.42%    | 2.17%    | 2.17%    |  |  |  |  |  |  |
| Annual Shareholder<br>Services Fee                                 | None  | None        | None        | None     | None     | None     |  |  |  |  |  |  |
| Annual Administration and Depositary Fee                           | 0.15%   | 0.15%       | 0.15%       | 0.15%    | 0.15%    | 0.15%    |  |  |  |  |  |  |
| OTHER INFORMATION  |   |             |             |          |          |          |  |  |  |  |  |  |
| Share Class Eligibility & Restrictions                             | Please refer to Schedule V of the Base Prospectus.  Shares of Class GA Euro Accumulating, Class GA Euro Distributing (A), Class GE Euro Accumulating and Class GE US\$ Accumulating may be made available for subsequent subscriptions by existing Shareholders in the Share Class in the sole discretion of the Directors. |             |             |          |          |          |  |  |  |  |  |  |

Product name: FTGF ClearBridge US Aggressive Growth Fund Legal entity identifier: 5493007ZJMPVPNDQMY52

# Environmental and/or social characteristics

Sustainable investment means an investment in an economic activity that contributes to an environmental or social objective, provided that the investment does not significantly harm any environmental or social objective and that the investee companies follow good governance practices.

The **EU Taxonomy** is a classification system laid down in Regulation (EU) 2020/852, establishing a list of environmentally sustainable economic activities. That Regulation does not lay down a list of socially sustainable economic activities. Sustainable investments with an environmental objective might be aligned with the Taxonomy or not.

Does this financial product have a sustainable investment objective? [tick and fill in as relevant, the percentage figure represents the minimum commitment to sustainable investments] Yes × No It will make a minimum of It promotes Environmental/Social (E/S) Χ characteristics and while it does not have as sustainable investments with an its objective a sustainable investment, it will environmental objective: % have a minimum proportion of 5% of in economic activities that sustainable investments qualify as environmentally with an environmental objective in economic sustainable under the EU activities that qualify as environmentally Taxonomy sustainable under the EU Taxonomy in economic activities that do with an environmental objective in not qualify as environmentally Х economic activities that do not qualify as sustainable under the EU environmentally sustainable under the EU Taxonomy Taxonomy with a social objective Χ It will make a minimum of It promotes E/S characteristics, but will not make any sustainable investments sustainable investments with a social objective: %

# What environmental and/or social characteristics are promoted by this financial product?

The environmental and/or social characteristics promoted by the Fund are key Environmental, Social and Governance (ESG) issues deemed material to the specific company and the sector in which the company operates which include, but are not limited to, health and safety, gender diversity, climate risk, corporate governance risk and data security.

"Promotion" of environmental and social characteristics forms two overlapping elements of the Fund's ESG approach: (i) integrating ESG analysis into fundamental research and portfolio construction; and (ii) using engagements with companies and proxy voting to manage risk and drive positive change.

No reference benchmark has been designated for the purpose of attaining the environmental or social characteristics promoted by the Fund.

What sustainability indicators are used to measure the attainment of each of the environmental or social characteristics promoted by this financial product?

The sustainability indicators used to measure the attainment of each of the environmental or social characteristics promoted by the Fund are:

the proportion of the Fund held in sustainable investments as defined by the Investment Manager's proprietary sustainable investments methodology utilising UN Sustainable Development Goals' (SDG) alignment;

Sustainability indicators measure how the environmental or social characteristics promoted by the financial product are attained.

- specific Principal Adverse Impact (PAI) indicators, namely: PAI #1 (GHG Emissions), PAI #2 (Carbon Footprint), PAI #3 (GHG Intensity), PAI #10 (Violations of UN Global Compact and OECD Guidelines), PAI #13 (Board Gender Diversity) and PAI #14 (Exposure to controversial weapons);
- proprietary methodologies to assess the progress of the Investment Manager's ESG engagement meetings; and
- portfolio exposure to best-in-class companies as determined by the Investment Manager's proprietary ESG rating.

### What are the objectives of the sustainable investments that the financial product partially intends to make and how does the sustainable investment contribute to such objectives?

The sustainable investments made by the Fund are in equity securities issued by companies which contribute to one of the following:

- through their products and services, to any one or more of the environmental or social objectives of the SDGs and their underlying targets and indicators determined through the Investment Manager's assessment for contribution; or
- GHG intensity and emissions reduction targets across a firm's economic activities determined through a third party verified decarbonization target aligned to the Paris Agreement. Issuers are monitored for progress against targets through our engagement process.

In addition to contributing to one of the environmental or social objectives listed above, companies must go through a proprietary good governance evaluation and must pass the Do No Significant Harm (DNSH) criteria as further detailed below.

How do the sustainable investments that the financial product partially intends to make, not cause significant harm to any environmental or social sustainable investment objective?

The Investment Manager uses a combination of third party severe risk controversy scores, third party global norms based screening including UN Global Compact (UNGC) compliance, PAI consideration\* and other material environmental, social, and governance factors, which are embedded in the Investment Manager's fundamental research and proprietary ESG ratings process, which includes a governance evaluation, to review if investments cause significant harm to any sustainable investment objective.

Additionally, the Investment Manager uses its engagement process to identify best in class securities.

\*The PAIs taken into consideration are dependent on the Investment Manager's proprietary ESG materiality assessment by sub-sector which is applied during its ESG rating process or on data availability.

— How have the indicators for adverse impacts on sustainability factors been taken into account?

All PAIs which are material to the company being rated are considered as part of the Investment Manager's ESG rating which is applied as part of the security selection process, as further detailed below.

How are the sustainable investments aligned with the OECD Guidelines for Multinational Enterprises and the UN Guiding Principles on Business and Human Rights? Details:

The Investment Manager supports the principles of the UNGC. Therefore, the Fund does not invest in companies that violate any of the ten principles in each of the four areas (human rights, labor, environment, and anti-corruption) of the UNGC.

The Investment Manager uses a third-party data provider to monitor compliance with UNGC principles. In instances where there are discrepancies or disagreements in the provider's assessment of a specific controversy, the Investment Manager, along with the compliance team and the sector or portfolio analyst will engage the company on the issue. If the Investment

Principal adverse impacts are the most significant negative impacts of investment decisions on sustainability factors relating to environmental, social and employee matters, respect for human rights, anticorruption and antibribery matters.

Manager reaches consensus that the company has taken the necessary steps to address the controversy, or has effectively remediated the issue, the Investment Manager must provide a detailed explanation for why the company can continue to be invested in.

To ensure sustainable investments are aligned with the OECD guidelines, the Investment Manager uses a third-party provider as a best effort to monitor compliance and potential violations.

The EU Taxonomy sets out a "do not significant harm" principle by which Taxonomy-aligned investments should not significantly harm EU Taxonomy objectives and is accompanied by specific EU criteria.

The "do no significant harm" principle applies only to those investments underlying the financial product that take into account the EU criteria for environmentally sustainable economic activities. The investments underlying the remaining portion of this financial product do not take into account the EU criteria for environmentally sustainable economic activities.

Any other sustainable investments must also not significantly harm any environmental or social objectives.



### Does this financial product consider principal adverse impacts on sustainability factors?

Manager's ESG rating which is applied as part of the security selection process, specifically:

All PAIs which are material to the company being rated are considered as part of the Investment

### PAI #1 (GHG Emissions), PAI #2 (Carbon Footprint), PAI #3 (GHG Intensity) -

- The Investment Manager assesses the specific climate-related risks and opportunities faced by individual companies as part of its stock selection process, which integrates these considerations, among other environmental, social and governance considerations;
- While the Investment Manager assesses each sector on a specific set of criteria that is pertinent to its business operations, the assessment generally includes careful consideration of climaterelated factors such as: the regulatory/policy environment; the geographic location of assets and operations; the ability to pass on costs to customers; technology alternatives and advancements; changing customer preferences; commodity prices; future capital expenditure and R&D plans; long-term business strategy; overall quality of the management team; and other factors; and
- The Investment Manager uses MSCI Carbon Portfolio Analytics to assess exposure to companies with fossil fuel reserves. The Investment Manager conducts carbon intensity analysis on the firm's investments in aggregate to understand the carbon intensity of the firm's total assets relative to the global equity markets. The Investment Manager can also conduct analysis on carbon intensity at the portfolio level.

#### PAI #10 (Violation of UNGC / OECD Guidelines)

Please refer to "How are the sustainable investments aligned with the OECD Guidelines for Multinational Enterprises and the UN Guiding Principles on Business and Human Rights?".

### PAI #13 (Board gender diversity)

The Investment Manager uses third-party data for board gender diversity monitoring. Further, the Investment Manager has a provision in its Proxy Voting Policy to vote against the nominating committee members and chair if the company does not have at least one female board director. The Investment Manager also has Diversity, Equality and Inclusion as a

component of its ESG analysis and rating, as well as a firm-wide theme for company engagement.

#### PAI #14 (Exposure to controversial weapons)

 The Fund does not invest in companies that generate any of their turnover from the production and/or distribution of controversial weapons (i.e., antipersonnel mines, nuclear weaponry, biological & chemical weaponry, and cluster munitions).



### What investment strategy does this financial product follow?

The Fund's investment objective is to generate long-term capital appreciation. The Fund invests at least 70% of its Net Asset Value in common stocks of US Companies which are listed or traded on Regulated Markets in the United States and that the Investment Manager believes are experiencing, or have potential to experience, growth of earnings and/or cash flow that exceed the average earnings and/or cash flow growth rate of companies having securities included in the Standard & Poor's Daily Price Index of 500 Common Stocks (the "S&P 500 Index"). The S&P 500 Index includes the common stocks of 500 leading US companies from a broad range of industries. An earnings growth rate exceeding that of companies in the S&P 500 Index is often achieved by small or medium-sized companies, generally referred to as "emerging growth companies", that stand to benefit from new products or services, technological developments or changes in management, but it also may be achieved by seasoned, established companies. As such, the Fund may invest in the securities of small, medium and large companies offering prospects of long-term earnings growth and/or cash flow without a specific target weighting for company size. The Investment Manager focuses its stock selection for the Fund on the diversified group of emerging growth companies that may have passed their "start-up" phase and show positive earnings and the prospect of achieving significant profit gains in the two to three years after the Fund acquires their stocks. These companies generally may be expected to benefit from new technologies, techniques, products or services or cost-reducing measures, and may be affected by changes in management, capitalisation or asset deployment, government regulations or other external circumstances.

In selecting securities for investment by the Fund, the Investment Manager uses an established proprietary research and engagement process to determine a company's profile on environmental, social and governance ("ESG") issues. This includes generating an ESG rating, through its ESG ratings system, by assessing both quantitatively and qualitatively. This system has four rating levels: AAA, AA, A & B assigned to companies based on performance on key ESG issues (such as health & safety, gender diversity, climate risk, corporate governance risk, data security), including performance relative to the companies' industry peer set. The Investment Manager considers AAA and AA to be "best-in-class".

Companies that receive a B rating per the proprietary ESG rating system are not considered for investment in this Fund.

The Investment Manager applies a sustainability research process in considering ESG factors, including:

- Environmental factors such as a company's environmental practices, GHG emissions and energy efficiency initiatives;
- Social factors such as a company's approach to community relations, occupational safety and health, and reliability and pricing of services; and
- Governance factors such as the governance structure of the company, management incentives, and our alignment (as a minority shareholder) with the management, board and other major shareholders of the company.

On a best effort basis, the Investment Manager proceeds with a formal review of alleged violations of the UNGC, international norms on human rights, labour rights, environment standards and anti-corruption statutes. The severity of the violation, response, frequency and nature of the involvement are considered when deciding appropriate action. Further, the Investment Manager's compliance team maintains an list of UNGC violators of the MSCI universe and monitors the list on an ongoing basis.

What are the binding elements of the investment strategy used to select the investments to attain each of the environmental or social characteristics promoted by this financial product?

The Fund will not invest in:

The investment strategy guides investment decisions based on factors such as investment objectives and risk tolerance.

- companies that generate any of their turnover from the production and/or distribution of controversial weapons (i.e., antipersonnel mines, nuclear weaponry, biological & chemical weaponry, and cluster munitions); or
- companies that are involved in the following products and services (however, a maximum of 5% of the turnover of a company may entail operations attributable to the specified product or service):
  - tobacco;
  - commercial gambling operations; and
  - pornography.

Additionally, the Fund will not invest in B-rated companies per the Investment Manager's proprietary ESG rating system.

The Fund does not invest in companies that violate one or several of the ten principles under the four areas covered by UNGC (human rights, labour, environment and anti-corruption).

The Fund will maintain a proportion of sustainable investment above the minimum specified (5%).

The investment Manager applies its ESG process to 100% of the Fund's holdings

What is the committed minimum rate to reduce the scope of the investments considered prior to the application of that investment strategy?

There is no committed minimum rate to reduce the scope of the investments considered prior to the application of the investment strategy.

What is the policy to assess good governance practices of the investee companies?

The Investment Manager has guidelines for assessing governance whereby the Investment Manager uses the ClearBridge ESG Ratings Manager, a proprietary platform for building and internally sharing ClearBridge ESG ratings and their rationales. Companies below a certain score within the ClearBridge's ESG rating's governance score, are deemed to have weak governance and paired with explanatory commentary.. Such companies are likely subject to engagement on identified area(s) of weak governance.

The Fund will invest in companies with good governance, based on due diligence and analysis. The Investment Manager will leverage engagement to communicate best practices and continually seek improvement.

### What is the asset allocation planned for this financial product?

The Investment Manager employs a binding proprietary ESG methodology which is applied to at least 90% of the Fund's portfolio. The remaining portion (<10%) of the portfolio is not aligned with the promoted characteristics and consists of liquid assets (ancillary liquid assets, bank deposits, money market instruments and money market funds).

Out of the Fund's portfolio segment which is aligned with the promoted environmental and/or social characteristics, the Fund undertakes a further commitment to invest a minimum of 5% of its portfolio to sustainable investments, with the portion of investments aligned with environmental and/or social characteristics

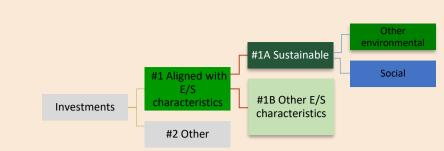
Good governance practices include sound management structures, employee relations, remuneration of staff and tax compliance.



Asset allocation describes the share of investments in specific assets.

Taxonomy-aligned activities are expressed as a share of:

- turnover reflecting the share of revenue from green activities of investee companies
- capital expenditure (CapEx) showing the green investments made by investee companies, e.g. for a transition to a green economy.
- operational expenditure (OpEx) reflecting green operational activities of investee companies.



**#1 Aligned with E/S characteristics** includes the investments of the financial product used to attain the environmental or social characteristics promoted by the financial product.

**#20ther** includes the remaining investments of the financial product which are neither aligned with the environmental or social characteristics, nor are qualified as sustainable investments.

The category **#1 Aligned with E/S characteristics** covers:

- The sub-category **#1A Sustainable** covers sustainable investments with environmental or social objectives.
- The sub-category **#1B Other E/S characteristics** covers investments aligned with the environmental or social characteristics that do not qualify as sustainable investments.
  - How does the use of derivatives attain the environmental or social characteristics promoted by the financial product?

The Fund may invest in certain types of derivatives for investment purposes or efficient portfolio management purposes, but these do not attain the environmental or social characteristics of the Fund.



To what minimum extent are sustainable investments with an environmental objective aligned with the EU Taxonomy?

0%

Does the financial product invest in fossil gas and/or nuclear energy related activities that comply with the EU Taxonomy<sup>151</sup>?

|   | Yes: |               |                  |
|---|------|---------------|------------------|
|   |      | In fossil gas | In nuclear energ |
| X | No   |               |                  |

<sup>&</sup>lt;sup>151</sup> Fossil gas and/or nuclear related activities will only comply with the EU Taxonomy where they contribute to limiting climate change ("climate change mitigation") and do not significantly harm any EU Taxonomy objective - see explanatory note in the left hand margin. The full criteria for fossil gas and nuclear energy economic activities that comply with the EU Taxonomy are laid down in Commission Delegated Regulation (EU) 2022/1214.

To comply with the EU Taxonomy, the criteria for fossil gas include limitations on emissions and switching to renewable power or low-carbon fuels by the end of 2035. For nuclear energy, the criteria include comprehensive safety and waste management rules.

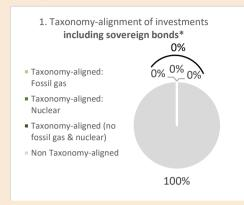
Enabling activities directly enable other activities to make a substantial contribution to an environmental objective.

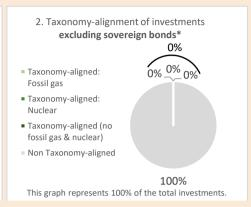
Transitional

activities are
activities for which
low-carbon
alternatives are not
yet available and
among others have
greenhouse gas
emission levels
corresponding to
the best
performance.

are sustainable investments with an environmental objective that do not take into account the criteria for environmentally sustainable economic activities under the EU Taxonomy.

Reference benchmarks are indexes to measure whether the financial product attains the environmental or social characteristics that they promote. The two graphs below show in green the minimum percentage of investments that are aligned with the EU Taxonomy. As there is no appropriate methodology to determine the Taxonomy-alignment of sovereign bonds\*, the first graph shows the Taxonomy alignment in relation to all the investments of the financial product including sovereign bonds, while the second graph shows the Taxonomy alignment only in relation to the investments of the financial product other than sovereign bonds.





- \* For the purpose of these graphs, 'sovereign bonds' consist of all sovereign exposures
- What is the minimum share of investments in transitional and enabling activities?
  0%



What is the minimum share of sustainable investments with an environmental objective that are not aligned with the EU Taxonomy?

1%. The minimum commitment to sustainable investments is 5% which can be achieved by a range of permutations, for example 1% in sustainable investments with an environmental objective not aligned with the EU Taxonomy and 4% in socially sustainable investments or vice versa.



### What is the minimum share of socially sustainable investments?

1%. The minimum commitment to sustainable investments is 5% which can be achieved by a range of permutations, for example 1% in sustainable investments with an environmental objective not aligned with the EU Taxonomy and 4% in socially sustainable investments or vice versa.



What investments are included under "#2 Other", what is their purpose and are there any minimum environmental or social safeguards?

'#2 Other' includes cash and other liquidity instruments for which there are no minimum environmental or social safeguards.



Is a specific index designated as a reference benchmark to determine whether this financial product is aligned with the environmental and/or social characteristics that it promotes?

No.

How is the reference benchmark continuously aligned with each of the environmental or social characteristics promoted by the financial product?

N/A

How is the alignment of the investment strategy with the methodology of the index ensured on a continuous basis?

N/A

How does the designated index differ from a relevant broad market index?

N/A

Where can the methodology used for the calculation of the designated index be found?

N/A



Where can I find more product specific information online?

More product-specific information can be found on the website:

http://www.franklintempleton.ie/90544

# Fund Supplement for the FTGF ClearBridge US Appreciation Fund

This Supplement is dated 28 April 2023.

This Supplement contains information specific to the FTGF ClearBridge US Appreciation Fund (the "Fund"), a sub-fund of Franklin Templeton Global Funds plc. The Company is an umbrella fund with segregated liability between sub-funds. This Supplement forms part of and should be read in conjunction with the latest Base Prospectus.

Prospective investors should refer to the annex to this Supplement regarding the Fund's environmental and / or social characteristics.

**INVESTMENT OBJECTIVE AND POLICIES:** The Fund's investment objective is to generate long-term capital appreciation.

The Fund will invest at least 70% of its Net Asset Value in equity securities of US Companies, which are listed or traded on Regulated Markets in the United States listed in Schedule III of the Base Prospectus. The Fund's investments will include common stocks, preferred stocks and equity related securities.

The Investment Manager will look for investments among a strong core of growth and value stocks, consisting mainly of blue-chip companies dominant in their industries. The Investment Manager may also invest in companies with prospects for sustained earnings growth and/or a cyclical earnings record. The Fund will typically invest in equity securities of medium and large companies, being companies within ranges of capitalisation as determined by the Investment Manager from time to time, but may also invest in small capitalisation companies.

**ENVIRONMENTAL, SOCIAL AND GOVERNANCE FACTORS:** The Investment Manager uses an established proprietary research and engagement process to determine a company's profile on environmental, social and governance ("ESG") issues. This includes generating an ESG rating, through its ESG ratings system, by assessing both quantitively and qualitatively. This system has four rating levels: AAA, AA, A & B assigned to companies based on performance on key ESG issues (such as health & safety, gender diversity, climate risk, corporate governance risk, data security), including performance relative to the companies' industry peer set.

Companies that receive a B rating per the proprietary ESG rating system are not considered for investment in this Fund.

In addition, the Fund will not invest in:

- Companies with significant involvement in the extraction of fossil fuels and mining that analysts feel do not demonstrate clearly better ESG attributes than other similar companies.
- Companies that generate 10% or more of their turnover from the production and/or distribution
  of weapons and companies that generate any turnover from (a) banned weapons according to
  (i) The Convention of the Prohibition of the Use, Stockpiling, Production and Transfer of AntiPersonnel Mines and on their Destruction and (ii) The Convention on the Prohibition of Cluster
  Munitions and (b) weapons classed as either B- or C- weapons pursuant to the United Nations
  Biological Weapons Convention and the United Nations Chemical Weapons Convention
  respectively.

The Fund has no exposure to companies that produce tobacco and its products but may invest in companies that indirectly generate 5% or less of their revenues from tobacco.

The Investment Manager applies its ESG process (as set out above) to 100% of the portfolio of the Fund in order to maintain a portfolio ESG rating higher than that of the Fund's investment universe.

The Investment Manager's fundamental research integrates industry and company-specific ESG (environmental, social and governance) analysis and engages with company management regarding

the extent to which they promote best practices on ESG issues. On a best effort basis, the Investment Manager proceeds with a formal review of alleged violations of UN Global Compact Principles 152, international norms on human rights, labour rights, environment standards and anti-corruption statutes. The severity of the violation, response, frequency and nature of the involvement are considered when deciding appropriate action.

TAXONOMY REGULATION: The Fund promotes environmental characteristics and is classified as an Article 8 pursuant to the Sustainable Finance Disclosure Regulation ((EU) 2019/2088).

The investments underlying the Fund do not take into account the EU criteria for environmentally sustainable economic activities, including enabling or transitional activities, within the meaning of the Taxonomy Regulation at this time and, therefore, there may be zero investments whose economic activities qualify as environmentally sustainable economic activities under the Taxonomy Regulation. However, in line with its ESG methodology, the Fund may hold investments that seek to contribute to climate change mitigation and climate change adaptation.

Investors should note that the "do no significant harm" principle under Taxonomy Regulation applies only to those investments underlying the Fund that take into account the EU criteria for environmentally sustainable economic activities. The investments underlying the remaining portion of the Fund do not take into account the EU criteria for environmentally sustainable economic activities under the Taxonomy Regulation.

The investment strategy of the Investment Manager consists of individual company selection and management of cash reserves. Companies in the Fund's portfolio are generally companies that the Investment Manager believes are undervalued or otherwise are considered by the Investment Manager to be growth companies that are available at a reasonable price. The Fund may also invest in aggregate up to 30% of its Net Asset Value in equity and equity related securities of US Companies with medium and small capitalisations; equity and equity-related securities of non-US Companies; non-publicly traded securities; warrants; Money Market Instruments; debt securities of US and non-US Issuers; mortgage-backed or assetbacked securities; and, subject to a maximum of 10% of the Fund's Net Asset Value (see below) in units or shares of other open-ended collective investment schemes within the meaning of Regulation 68(1)(e) of the UCITS Regulations. A maximum of 20% of the Fund's Net Asset Value may be invested in securities of companies or issuers located in Emerging Market Countries, Emerging European Countries and Emerging Asia/Pacific Countries. A maximum of 5% of the Fund's Net Asset Value may be invested in warrants. A maximum of 10% of the Fund's Net Asset Value may be invested in units or shares of other collective investment schemes within the meaning of Regulation 68(1)(e) of the UCITS Regulations. The Fund may also invest in certain types of derivatives, as described in the "Investment Techniques and Instruments and Financial Derivative Instruments" section of the Base Prospectus, but only for efficient portfolio management purposes.

The Investment Manager may increase the Fund's allocation to Money Market Instruments and ancillary liquid assets when, in the Investment Manager's opinion, market valuation levels become excessive.

Investors' attention is drawn to the section entitled "Further Information on the Securities in Which the Funds May Invest" in the Base Prospectus.

BENCHMARK: The Fund's benchmark is the S&P 500 Index (the "Benchmark"). The Fund is actively managed, and the Investment Manager is not constrained by the Benchmark. The Fund uses the Benchmark for performance comparison purposes only. While many of the Fund's securities will be components of the Benchmark, the weightings of the Fund's holdings may differ materially from the weightings in the Benchmark. The Fund may also invest in securities that are not included in the Benchmark. The Fund's percentage exposures to sectors and industries may differ materially from those of the Benchmark. There are no risk constraints related to the Benchmark that limit the

sustainability and stakeholders can view it on a participating company's profile page.

<sup>152</sup> The UN Global Compact is a corporate sustainability initiative and requires participating companies to produce an annual Communication on Progress ("COP") that details their work to embed the Ten Principles (the Ten following link: <a href="https://www.unglobalcompact.org/what-is-">https://www.unglobalcompact.org/what-is-</a> Principles may be accessed using the ac/mission/principles) into their strategies and operations, as well as efforts to support the societal priorities of labour, environment, human rights and anti-corruption. The COP is a visible expression of commitment to

management of the Fund. The Investment Manager's approach is intended to limit the Fund's losses in down markets, while generating competitive returns in up markets, with significantly less volatility than the Benchmark.

FUND CATEGORY: Equity Fund.

**PROFILE OF A TYPICAL INVESTOR:** The Fund could be a suitable investment for investors who are looking to invest in a fund that is seeking long-term capital appreciation and who are willing to accept fluctuations (sometimes significant) in the Net Asset Value per Share of the Fund during the short term.

### **PRIMARY RISKS:** The Fund's primary risks are:

- Equity Risks
- Concentration Risk
- Custody and Settlement Risks
- Sustainability Risk

**DERIVATIVE RISK MEASUREMENT METHODOLOGY:** Commitment approach.

**INVESTMENT MANAGER:** ClearBridge Investments, LLC.

BASE CURRENCY OF FUND: US Dollar.

### KEY INFORMATION FOR BUYING, SELLING AND EXCHANGING SHARES: 153

Dealing Deadline: 4.00 pm in New York (Eastern Time) in the United States on the relevant

Dealing Day.

**Valuation Point:** 4.00 pm in New York (Eastern Time) in the United States.

**Settlement:** Three Business Days after the relevant Dealing Day for Share subscriptions.

Three Business Days from receipt by the Administrator of correct redemption

documentation for Share redemptions.

Business Day: A day on which the New York Stock Exchange is open for normal business or

any such other day as the Directors may determine and notify in advance to

Shareholders.

**Share Class Types:** See Summary of Shares table on the following page.

**Fees & Expenses:** See Summary of Shares table on the following page.

 $<sup>^{\</sup>rm 153}$  See the Base Prospectus for more detailed information.

## **SUMMARY OF SHARES:**

|   | Class   | Class  | Class     | Class      | Class     | Class    | Class       | Class        | Premier                                     | S         | LM      |  |  |
|---|---|--|-----------|------------|-----------|----------|-------------|--------------|---|-----------|---------|--|--|
|   | A   | B  | Class     | E          | F         | R        | T           | X            | Class                                       | Class     | Class   |  |  |
| Accumulating Share<br>Classes                             | Yes   | Yes  | Yes       | Yes        | Yes       | Yes      | Yes         | Yes          | Yes   | No        | Yes     |  |  |
| Distributing Share Classes (other than Plus (e) and Plus) | Yes   | Yes  | Yes       | Yes        | Yes       | Yes      | Yes         | Yes          | Yes   | No        | Yes     |  |  |
| Frequency of Dividend Declarations                        | Daily, n  | Daily, monthly, quarterly, semi-annually, annually.  |           |            |           |          |             |              |   |           |         |  |  |
| Distributing Plus (e) Share Classes                       | Yes   | No   | No        | Yes        | Yes       | Yes      | Yes         | Yes          | Yes   | No        | Yes     |  |  |
| Distributing Plus Share<br>Classes                        | Yes   | No   | No        | Yes        | Yes       | Yes      | Yes         | Yes          | Yes   | No        | Yes     |  |  |
| Frequency of Dividend Declarations                        | Monthly   | Monthly, quarterly, semi-annually and annually.  |           |            |           |          |             |              |   |           |         |  |  |
| FEES & EXPENSES   |   |  |           |            |           |          |             |              |   |           |         |  |  |
| Initial Sales Charge                                      | 5.00%   | None   | None      | 2.50%      | None      | None     | None        | None         | None  | N/A       | None    |  |  |
| Contingent Deferred Sales<br>Charges                      | None  | 5.00%  | 1.00%     | None       | None      | None     | None        | None         | None  | N/A       | None    |  |  |
| Annual Management Fee                                     | 1.25%   | 1.75%  | 1.75%     | 2.00%      | 1.00%     | 0.75%    | 1.25%       | 0.625%       | 0.625%                                      | N/A       | None    |  |  |
| Annual Shareholder<br>Services Fee                        | 0.35%   | 0.35%  | 0.35%     | 0.35%      | None      | 0.35%    | 0.35%       | 0.35%        | None  | N/A       | None    |  |  |
| Annual Supplemental Distribution Fee                      | None  | None   | None      | None       | None      | None     | 1.00%       | None         | None  | N/A       | None    |  |  |
| Annual Administration and Depositary Fee                  | 0.15%   | 0.15%  | 0.15%     | 0.15%      | 0.15%     | 0.15%    | 0.15%       | 0.15%        | 0.15%                                       | N/A       | 0.15%   |  |  |
| OTHER INFORMATION   |   |  |           |            |           |          |             |              |   |           |         |  |  |
| Currency Denominations                                    | Swiss F<br>Dollars<br>Korean<br>Koruna<br>Share o | US Dollars (US\$); Euro (€); Pound Sterling (GBP); Singapore Dollars (SGD); Australian Dollars (AUD); Swiss Francs (CHF); Japanese Yen (JPY); Norwegian Kroner (NOK); Swedish Kronor (SEK); Hong Kong Dollars (HKD); Canadian Dollars (CAD); offshore Chinese renminbi (CNH); New Zealand Dollars (NZD); Korean Won (KRW); Polish Zloty (PLN); South African Rand (ZAR); Hungarian Forint (HUF); Czech Koruna (CZK).  Share classes in the currencies other than the Base Currency are available in unhedged or hedged versions. Some share class letter types are not available in every currency variation – see Schedule IX of the Base Prospectus for details. |           |            |           |          |             |              |   |           |         |  |  |
| Minimum Subscription<br>Amounts                           | Please  | refer to S   | chedule I | X of the B | ase Pros  | pectus.  |             |              |   |           |         |  |  |
| Share Class Eligibility & Restrictions                    | Please  | refer to S   | chedule \ | of the Ba  | ase Prosp | ectus.   |             |              |   |           |         |  |  |
| Initial Offer Period                                      | 22 Febi   | uary 202   | 3 and sha | all end at | 4.00 pm l | New York | (Eastern    | Time) on 2   | egin at 9.00<br>21 August 2<br>of the Centi | 023 or su |         |  |  |
| Initial Offer Price                                       |   | refer to the   |           |            |           |          | titled "Adı | ministration | n of the Cor                                | npany – N | Vinimum |  |  |

| GRANDFATHERED SHARE CLASSES  |   |                |                |             |             |          |             |  |  |
|--|---|----------------|----------------|-------------|-------------|----------|-------------|--|--|
|  | Class A<br>(G)  | Class B<br>(G) | Class L<br>(G) | Class<br>GA | Class<br>GA | Class GE | Class<br>GE |  |  |
| Accumulating Share Classes   | Yes   | Yes            | Yes            | Yes         | Yes         | Yes      | Yes         |  |  |
| Distributing Share<br>Classes<br>(other than Plus (e) and<br>Plus) | No  | No             | No             | No          | Yes         | No       | No          |  |  |
| Frequency of Dividend Declarations                                 | Annual.   |                |                |             |             |          |             |  |  |
| Currency Denomination  | US\$  | US\$           | US\$           | US\$        | €           | US\$     | €           |  |  |
| FEES & EXPENSES  |   |                |                |             |             |          |             |  |  |
| Initial Sales Charge   | None  | None           | None           | None        | None        | None     | None        |  |  |
| Contingent Deferred Sales Charges                                  | None  | 5.00%          | 1.00%          | None        | None        | None     | None        |  |  |
| Annual Management Fee  | 1.25%   | 1.75%          | 1.75%          | 1.42%       | 1.42%       | 2.17%    | 2.17%       |  |  |
| Annual Shareholder<br>Services Fee                                 | None  | None           | None           | None        | None        | None     | None        |  |  |
| Annual Administration and Depositary Fee                           | 0.15%   | 0.15%          | 0.15%          | 0.15%       | 0.15%       | 0.15%    | 0.15%       |  |  |
| Share Class Eligibility & Restrictions                             | Please refer to Schedule V of the Base Prospectus.  Shares of Class GA Euro Accumulating, Class GA US\$ Accumulating, Class GA Euro Distributing (A), Class GE Euro Accumulating and Class GE US\$ Accumulating may be made available for subsequent subscriptions by existing Shareholders in the Share Class in the sole discretion of the Directors. |                |                |             |             |          |             |  |  |

Product name: FTGF ClearBridge US Appreciation Fund Legal entity identifier: 549300SQ18HYQNQ20536

# Environmental and/or social characteristics

Sustainable investment means an investment in an economic activity that contributes to an environmental or social objective, provided that the investment does not significantly harm any environmental or social objective and that the investee companies follow good governance practices.

a classification system laid down in Regulation (EU) 2020/852, establishing a list of environmentally sustainable economic activities. That Regulation does not lay down a list of socially sustainable economic activities. Sustainable investments with an environmental objective might be aligned with the Taxonomy or not.

The **EU Taxonomy** is



# What environmental and/or social characteristics are promoted by this financial product?

The environmental and/or social characteristics promoted by the Fund are key Environmental, Social and Governance (ESG) issues deemed material to the specific company and the sector in which the company operates which include, but are not limited to, health and safety, gender diversity, climate risk, corporate governance risk and data security.

"Promotion" of environmental and social characteristics forms two overlapping elements of the Fund's ESG approach: (i) integrating ESG analysis into fundamental research and portfolio construction; and (ii) using engagements with companies and proxy voting to manage risk and drive positive change.

No reference benchmark has been designated for the purpose of attaining the environmental or social characteristics promoted by the Fund.

What sustainability indicators are used to measure the attainment of each of the environmental or social characteristics promoted by this financial product?

The sustainability indicators used to measure the attainment of each of the environmental or social characteristics promoted by the Fund are:

 the proportion of the Fund held in sustainable investments as defined by the Investment Manager's proprietary sustainable investments methodology utilising UN Sustainable Development Goals' (SDG) alignment;



Sustainability indicators measure how the environmental or social characteristics promoted by the financial product are attained.

- specific Principal Adverse Impact (PAI) indicators, namely: PAI #1 (GHG Emissions), PAI #2 (Carbon Footprint), PAI #3 (GHG Intensity), PAI #10 (Violations of UN Global Compact and OECD Guidelines), PAI #13 (Board Gender Diversity) and PAI #14 (Exposure to controversial weapons);
- proprietary methodologies to assess the progress of the Investment Manager's ESG engagement meetings; and
- portfolio exposure to best-in-class companies as determined by the Investment Manager's proprietary ESG rating.

### What are the objectives of the sustainable investments that the financial product partially intends to make and how does the sustainable investment contribute to such objectives?

The sustainable investments made by the Fund are in equity securities issued by companies which contribute to one of the following:

- through their products and services, to any one or more of the environmental or social objectives of the SDGs and their underlying targets and indicators determined through the Investment Manager's assessment for contribution; or
- GHG intensity and emissions reduction targets across a firm's economic activities determined through a third party verified decarbonization target aligned to the Paris Agreement. Issuers are monitored for progress against targets through our engagement process.

In addition to contributing to one of the environmental or social objectives listed above, companies must go through a proprietary good governance evaluation and must pass the Do No Significant Harm (DNSH) criteria as further detailed below.

How do the sustainable investments that the financial product partially intends to make, not cause significant harm to any environmental or social sustainable investment objective?

The Investment Manager uses a combination of third party severe risk controversy scores, third party global norms based screening including UN Global Compact (UNGC) compliance, PAI consideration\* and other material environmental, social, and governance factors, which are embedded in the Investment Manager's fundamental research and proprietary ESG ratings process, which includes a governance evaluation, to review if investments cause significant harm to any sustainable investment objective.

Additionally, the Investment Manager uses its engagement process to identify best in class securities.

\*The PAIs taken into consideration are dependent on the Investment Manager's proprietary ESG materiality assessment by sub-sector which is applied during its ESG rating process or on data availability.

— How have the indicators for adverse impacts on sustainability factors been taken into account?

All PAIs which are material to the company being rated are considered as part of the Investment Manager's ESG rating which is applied as part of the security selection process, as further detailed below.

— How are the sustainable investments aligned with the OECD Guidelines for Multinational Enterprises and the UN Guiding Principles on Business and Human Rights? Details:

The Investment Manager supports the principles of the UNGC. Therefore, the Fund does not invest in companies that violate any of the ten principles in each of the four areas (human rights, labor, environment, and anti-corruption) of the UNGC.

The Investment Manager uses a third-party data provider to monitor compliance with UNGC principles. In instances where there are discrepancies or disagreements between the Investment Manager's research and the provider's assessment of a specific controversy, the Investment Manager, along with the compliance team and the sector or portfolio analyst will engage the

Principal adverse impacts are the most significant negative impacts of investment decisions on sustainability factors relating to environmental, social and employee matters, respect for human rights, anticorruption and antibribery matters.

company on the issue. If the Investment Manager reaches consensus that the company has taken the necessary steps to address the controversy, or has effectively remediated the issue, the Investment Manager must provide a detailed explanation for why the company can continue to be invested in.

To ensure sustainable investments are aligned with the OECD guidelines, the Investment Manager uses a third-party provider as a best effort to monitor compliance and potential violations.

The EU Taxonomy sets out a "do not significant harm" principle by which Taxonomy-aligned investments should not significantly harm EU Taxonomy objectives and is accompanied by specific EU criteria.

The "do no significant harm" principle applies only to those investments underlying the financial product that take into account the EU criteria for environmentally sustainable economic activities. The investments underlying the remaining portion of this financial product do not take into account the EU criteria for environmentally sustainable economic activities.

Any other sustainable investments must also not significantly harm any environmental or social objectives.



# Does this financial product consider principal adverse impacts on sustainability factors?

Manager's ESG rating which is applied as part of the security selection process, specifically:

Yes.

All PAIs which are material to the company being rated are considered as part of the Investment

### PAI #1 (GHG Emissions), PAI #2 (Carbon Footprint), PAI #3 (GHG Intensity)

- The Investment Manager assesses the specific climate-related risks and opportunities faced by individual companies as part of its stock selection process, which integrates these considerations, among other environmental, social and governance considerations;
- While the Investment Manager assesses each sector on a specific set of criteria that is pertinent to its business operations, the assessment generally includes careful consideration of climaterelated factors such as: the regulatory/policy environment; the geographic location of assets and operations; the ability to pass on costs to customers; technology alternatives and advancements; changing customer preferences; commodity prices; future capital expenditure and R&D plans; long-term business strategy; overall quality of the management team; and other factors; and
- The Investment Manager uses MSCI Carbon Portfolio Analytics to assess exposure to companies with fossil fuel reserves. The Investment Manager conducts carbon intensity analysis on the firm's investments in aggregate to understand the carbon intensity of the firm's total assets relative to the global equity markets. The Investment Manager can also conduct analysis on carbon intensity at the portfolio level.

### PAI #10 (Violation of UNGC / OECD Guidelines)

 Please refer to "How are the sustainable investments aligned with the OECD Guidelines for Multinational Enterprises and the UN Guiding Principles on Business and Human Rights?".

### PAI #13 (Board gender diversity)

The Investment Manager uses third-party data for board gender diversity monitoring. Further, the Investment Manager has a provision in its Proxy Voting Policy to vote against the nominating committee members and chair if the company does not have at least one female board director. The Investment Manager also has Diversity, Equality and Inclusion as a

component of its ESG analysis and rating, as well as a firm-wide theme for company engagement.

### PAI #14 (Exposure to controversial weapons)

 The Fund does not invest in companies that generate any of their turnover from the production and/or distribution of controversial weapons (i.e., antipersonnel mines, nuclear weaponry, biological & chemical weaponry, and cluster munitions).



### The investment strategy guides investment decisions based on factors such as investment objectives and risk tolerance.

### What investment strategy does this financial product follow?

The Fund's investment objective is to generate long-term capital appreciation. The Fund invests at least 70% of its Net Asset Value in equity securities of US Companies, which are listed or traded on Regulated Markets in the United States. The Fund's investments will include common stocks, preferred stocks and equity related securities. The Investment Manager looks for investments among a strong core of growth and value stocks, consisting mainly of blue-chip companies dominant in their industries. The Investment Manager may also invest in companies with prospects for sustained earnings growth and/or a cyclical earnings record. The Fund will typically invest in equity securities of medium and large companies, being companies within ranges of capitalisation as determined by the Investment Manager from time to time, but may also invest in small capitalisation companies.

In selecting securities for investment by the Fund, the Investment Manager uses an established proprietary research and engagement process to determine a company's profile on environmental, social and governance ("ESG") issues. This includes generating an ESG rating, through its ESG ratings system, by assessing both quantitatively and qualitatively. This system has four rating levels: AAA, AA, A & B assigned to companies based on performance on key ESG issues (such as health & safety, gender diversity, climate risk, corporate governance risk, data security), including performance relative to the companies' industry peer set. The Investment Manager considers AAA and AA to be "best-in-class".

Companies that receive a B rating per the proprietary ESG rating system are not considered for investment in this Fund.

The Investment Manager applies a sustainability research process in considering ESG factors, including:

- Environmental factors such as a company's environmental practices, GHG emissions and energy efficiency initiatives;
- Social factors such as a company's approach to community relations, occupational safety and health, and reliability and pricing of services; and
- Governance factors such as the governance structure of the company, management incentives, and our alignment (as a minority shareholder) with the management, board and other major shareholders of the company.

On a best effort basis, the Investment Manager proceeds with a formal review of alleged violations of the UNGC, international norms on human rights, labour rights, environment standards and anti-corruption statutes. The severity of the violation, response, frequency and nature of the involvement are considered when deciding appropriate action. Further, the Investment Manager's compliance team maintains an list of UNGC violators of the MSCI universe and monitors the list on an ongoing basis.

What are the binding elements of the investment strategy used to select the investments to attain each of the environmental or social characteristics promoted by this financial product?

The Fund will not invest in:

- companies that generate any of their turnover from the production and/or distribution of controversial weapons (i.e., antipersonnel mines, nuclear weaponry, biological & chemical weaponry, and cluster munitions); or
- companies that are involved in the following products and services (however, a maximum of 5% of the turnover of a company may entail operations attributable to the specified product or service):
  - tobacco;

- commercial gambling operations; and
- pornography.

Additionally, the Fund will not invest in B-rated companies per the Investment Manager's proprietary ESG rating system.

The Fund does not invest in companies that violate one or several of the ten principles under the four areas covered by UNGC (human rights, labour, environment and anti-corruption).

The Fund will maintain a proportion of sustainable investment above the minimum specified (5%).

The investment Manager applies its ESG process to 100% of the Fund's holdings

What is the committed minimum rate to reduce the scope of the investments considered prior to the application of that investment strategy?

There is no committed minimum rate to reduce the scope of the investments considered prior to the application of the investment strategy.

What is the policy to assess good governance practices of the investee companies?

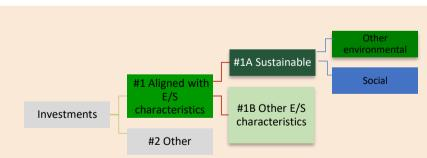
The Investment Manager has guidelines for assessing governance whereby the Investment Manager uses the ClearBridge ESG Ratings Manager, a proprietary platform for building and internally sharing ClearBridge ESG ratings and their rationales. Companies below a certain score within the ClearBridge's ESG rating's governance score, are deemed to have weak governance and paired with explanatory commentary.. Such companies are likely subject to engagement on identified area(s) of weak governance.

The Fund will invest in companies with good governance, based on due diligence and analysis. The Investment Manager will leverage engagement to communicate best practices and continually seek improvement.

### What is the asset allocation planned for this financial product?

The Investment Manager employs a binding proprietary ESG methodology which is applied to at least 90% of the Fund's portfolio. The remaining portion (<10%) of the portfolio is not aligned with the promoted characteristics and consists of liquid assets (ancillary liquid assets, bank deposits, money market instruments and money market funds).

Out of the Fund's portfolio segment which is aligned with the promoted environmental and/or social characteristics, the Fund undertakes a further commitment to invest a minimum of 5% of its portfolio to sustainable investments, with the portion of investments aligned with environmental and/or social characteristics.



**#1** Aligned with E/S characteristics includes the investments of the financial product used to attain the environmental or social characteristics promoted by the financial product.

**#20ther** includes the remaining investments of the financial product which are neither aligned with the environmental or social characteristics, nor are qualified as sustainable investments.

The category #1 Aligned with E/S characteristics covers:

- The sub-category **#1A Sustainable** covers sustainable investments with environmental or social objectives.
- The sub-category **#1B Other E/S characteristics** covers investments aligned with the environmental or social characteristics that do not qualify as sustainable investments.

Good governance practices include sound management structures, employee relations, remuneration of staff and tax compliance.



Asset allocation describes the share of investments in specific assets.

Taxonomy-aligned activities are expressed as a share of:

- turnover reflecting the share of revenue from green activities of investee companies
- capital
  expenditure
  (CapEx) showing
  the green
  investments made
  by investee
  companies, e.g. for
  a transition to a
  green economy.
- operational expenditure (OpEx) reflecting green operational activities of investee companies.

How does the use of derivatives attain the environmental or social characteristics promoted by the financial product?

The Fund may invest in certain types of derivatives for investment purposes or efficient portfolio management purposes, but these do not attain the environmental or social characteristics of the Fund.



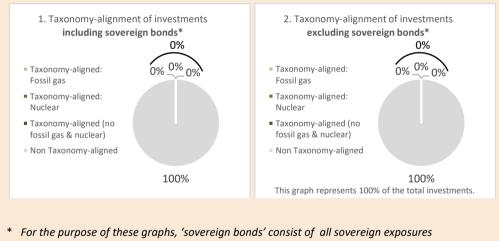
To what minimum extent are sustainable investments with an environmental objective aligned with the EU Taxonomy?

0%

Does the financial product invest in fossil gas and/or nuclear energy related activities that comply with the EU Taxonomy<sup>154</sup>?



The two graphs below show in green the minimum percentage of investments that are aligned with the EU Taxonomy. As there is no appropriate methodology to determine the Taxonomy-alignment of sovereign bonds\*, the first graph shows the Taxonomy alignment in relation to all the investments of the financial product including sovereign bonds, while the second graph shows the Taxonomy alignment only in relation to the investments of the financial product other than sovereign bonds.



What is the minimum share of investments in transitional and enabling activities?



What is the minimum share of sustainable investments with an environmental objective that are not aligned with the EU Taxonomy?

To comply with the

EU Taxonomy, the

criteria for fossil gas include limitations on emissions and

switching to

are
sustainable
investments with an
environmental
objective that do
not take into
account the criteria
for environmentally
sustainable
economic activities
under the EU
Taxonomy.

renewable power or low-carbon fuels by the end of 2035. For nuclear energy, the criteria include comprehensive safety and waste management rules. **Enabling activities** directly enable other activities to make a substantial contribution to an environmental objective. Transitional activities are activities for which low-carbon alternatives are not yet available and among others have greenhouse gas emission levels corresponding to the best performance.

<sup>&</sup>lt;sup>154</sup> Fossil gas and/or nuclear related activities will only comply with the EU Taxonomy where they contribute to limiting climate change ("climate change mitigation") and do not significantly harm any EU Taxonomy objective - see explanatory note in the left hand margin. The full criteria for fossil gas and nuclear energy economic activities that comply with the EU Taxonomy are laid down in Commission Delegated Regulation (EU) 2022/1214.

Reference benchmarks are indexes to measure whether the financial product attains the environmental or social characteristics that they promote. 1%. The minimum commitment to sustainable investments is 5% which can be achieved by a range of permutations, for example 1% in sustainable investments with an environmental objective not aligned with the EU Taxonomy and 4% in socially sustainable investments or vice versa.



### What is the minimum share of socially sustainable investments?

1%. The minimum commitment to sustainable investments is 5% which can be achieved by a range of permutations, for example 1% in sustainable investments with an environmental objective not aligned with the EU Taxonomy and 4% in socially sustainable investments or vice versa.



What investments are included under "#2 Other", what is their purpose and are there any minimum environmental or social safeguards?

'#2 Other' includes cash and other liquidity instruments for which there are no minimum environmental or social safequards.



Is a specific index designated as a reference benchmark to determine whether this financial product is aligned with the environmental and/or social characteristics that it promotes?

No.

How is the reference benchmark continuously aligned with each of the environmental or social characteristics promoted by the financial product?

N/A

How is the alignment of the investment strategy with the methodology of the index ensured on a continuous basis?

N/A

How does the designated index differ from a relevant broad market index?

N/A

Where can the methodology used for the calculation of the designated index be found?

N/A



Where can I find more product specific information online?

More product-specific information can be found on the website:

http://www.franklintempleton.ie/90546

# Fund Supplement for the FTGF ClearBridge US Equity Sustainability Leaders Fund

This Supplement is dated 28 April 2023.

This Supplement contains information specific to the FTGF ClearBridge US Equity Sustainability Leaders Fund (the "Fund"), a sub-fund of Franklin Templeton Global Funds plc. The Company is an umbrella fund with segregated liability between sub-funds. This Supplement forms part of and should be read in conjunction with the latest Base Prospectus.

Prospective investors should refer to the annex to this Supplement regarding the Fund's environmental and / or social characteristics.

**INVESTMENT OBJECTIVE AND POLICIES:** The Fund's investment objective is to provide long term capital appreciation.

The Fund invests at all times at least 85% of its Net Asset Value in US equity securities (including common stock and preferred shares) that are listed or traded on Regulated Markets in the United States as set out in Schedule III of the Base Prospectus and that are issued by companies that meet the Investment Manager's financial criteria (as discussed below) and its criteria for sustainability and environmental, social and governance ("ESG") policies ("Sustainability Leaders").

The Investment Manager applies its ESG Sustainability Leader criteria (as set out below) to 100% of the portfolio of the Fund. As further described below, the Investment Manager's portfolio construction process restricts the companies in the Fund's investable universe by at least 20% to accommodate only those companies that are Sustainability Leaders.

The Investment Manager uses an established proprietary research and engagement process to determine whether a company is a Sustainability Leader. This proprietary process of the Investment Manager includes generating an ESG ratings system based on the Investment Manager's long-standing experience managing ESG investment strategies and identifying ESG best practices. Sustainability leadership may be assessed both quantitatively and qualitatively, through the Investment Manager's ESG ratings system and its direct research and engagement process. The Investment Manager's ESG rating system consists of four rating levels: AAA, AA, A and B, which are assigned to companies based on their sustainability strategy and performance key ESG issues (such as health & safety, gender diversity, climate risk, corporate governance risk, data security on an absolute basis and compared to their peers. The ESG ratings are assigned by the Investment Manager's fundamental analysts as part of their company coverage. The Investment Manager's direct research and engagement process is an integral part of its sustainability leadership review. The Investment Manager may: (1) meet with and engage the management and external stakeholders of an issuer held by the Fund to discuss environmental, social and governance matters; and (2) track the progress of the ESG leadership of the issuer on ESG issues such as reductions in greenhouse gas emissions, increased use of cleaner raw ingredients based on natural sources, executive compensation, independence and diversity of the board, improved corporate reporting on sustainability practices and higher worker safety goals.

The Investment Manager's evaluation of a company's ESG rating and sustainability leadership is integrated with a thorough assessment of that company's investment worthiness based on financial criteria. The Investment Manager seeks to invest over the long term in companies that it considers to be of high quality with sustainable competitive advantages as evidenced by high returns on capital, strong balance sheets, and capable management teams that allocate capital in an efficient manner. The Investment Manager will use quantitative and fundamental analysis to identify investment candidates with these attributes, and will evaluate industry dynamics (based on ESG factors, competitiveness, industry concentration, and the cyclical and secular outlooks for the industry), the strength of a company's business model and management skill. Valuation will be carefully examined by the Investment Manager using a variety of techniques that depend on the type of company being researched. Methods typically used are discounted cash flow analysis, market implied growth and returns relative to the -Investment Manager's expectations, multiple comparisons and scenario

analysis. The Investment Manager will also use the same process and criteria to consider newer companies with promising future prospects that may not yet have demonstrated substantial profitability.

A Sustainability Leader, in the Investment Manager's view, is a company that: (1) offers products and services that have a positive impact on society (as described below); and (2) has well defined strategies in place that make the company an attractive long-term investment for the Fund. The Investment Manager seeks to invest in companies that go beyond doing less harm to people and the planet relative to its peers, but also, in many cases, offer solutions to address negative impact from the actions of less responsible companies and industries. Further, sustainability is not limited to environmental stewardship, but also includes a company's policies with regard to treating employees fairly and furthering their professional development, interacting in a positive way within the local community, promoting safety at all times, managing its supply chain responsibly, and employing corporate governance practices that are shareholder friendly and transparent. It is also the Investment Manager's intention to engage with and encourage management of Sustainability Leaders to improve, where deemed necessary, in certain ESG areas identified by the Investment Manager.

Leadership ESG characteristics and weightings are determined by sector, but also share common traits such as transparency, management involvement, innovation, long-term view, and willingness to engage with investors on sustainability matters. Leadership, in the Investment Manager's view, is associated with a company that is showing evidence of best practices of ESG policies within a given sector or industry. The Investment Manager may also identify potential investments in companies that are not yet proven Sustainability Leaders but have attractive early sustainability leadership qualities warranting an "A" rating according to the Investment Manager's ESG rating system. The Investment Manager will exercise its judgment in applying the ESG ratings system. The -Investment Manager is also guided by its proxy voting policies and procedures, which include proxy guidelines for traditional governance, environmental and social proposals. In addition, the -Investment Manager votes for shareholder proposals that the Investment Manager believes will in practice promote good governance, greater corporate transparency, accountability and ethical practices. In particular the -Investment Manager typically votes for proposals that seek additional information from issuers, particularly when the company has not adequately addressed shareholders' social and environmental concerns.

The Fund has no exposure to fossil fuel producers, to producers of controversial weapons (i.e., antipersonnel mines, nuclear weaponry, biological & chemical weaponry and cluster munitions) and to companies that generate 5% or more of their revenues from tobacco, or more than 5% of revenues from conventional weapons or 15% of revenues from nuclear power generation. On a best effort basis, the Investment Manager proceeds with a formal review of alleged violations of UN Global Compact Principles, international norms on human rights, labour rights, environment standards and anticorruption statutes. The severity of the violation, response, frequency and nature of the involvement are considered when deciding appropriate action.

The Investment Manager will sell a security if the issuer no longer meets its ESG and/or financial criteria. In addition, the Investment Manager will seek to replace securities when a company's risk/reward profile is no longer favourable due to price appreciation or if a company's financial criteria have deteriorated meaningfully relative to original expectations. Securities may also be sold to permit investment in a company considered by the Investment Manager to be a more attractive alternative.

**TAXONOMY REGULATION:** The Fund promotes environmental characteristics and is classified as an Article 8 pursuant to the Sustainable Finance Disclosure Regulation ((EU) 2019/2088).

The investments underlying the Fund do not take into account the EU criteria for environmentally sustainable economic activities, including enabling or transitional activities, within the meaning of the Taxonomy Regulation at this time and, therefore, there may be zero investments whose economic activities qualify as environmentally sustainable economic activities under the Taxonomy Regulation. However, in line with its ESG methodology, the Fund may hold investments that seek to contribute to climate change mitigation and climate change adaptation.

Investors should note that the "do no significant harm" principle under Taxonomy Regulation applies only to those investments underlying the Fund that take into account the EU criteria for environmentally sustainable economic activities. The investments underlying the remaining portion of the Fund do not

take into account the EU criteria for environmentally sustainable economic activities under the Taxonomy Regulation.

Although the assets of the Fund ordinarily will be invested primarily in common stocks of US companies, the Fund may also invest in aggregate up to 15% of its Net Asset Value in convertible securities (which will not contain embedded derivatives and/or leverage), preferred stocks, warrants, REITs, Rule 144A securities and Money Market Instruments securities, which are listed or traded on Regulated Markets in the US. A maximum of 15% of the Fund's Net Asset Value may be invested in securities of non-US issuers, including American Depository Receipts and Global Depository Receipts. A maximum of 5% of the Fund's Net Asset Value may be invested in warrants. A maximum of 10% of the Fund's Net Asset Value may be invested in units or shares of other collective investment schemes within the meaning of Regulation 68(1)(e) of the UCITS Regulations, and such investments will be made to gain exposure to the types of investments contemplated in these policies. The Fund may also invest in certain types of derivatives, as described in the "Investment Techniques and Instruments and Financial Derivative Instruments" section in the Base Prospectus, but only for efficient portfolio management purposes. These types of derivatives include options, futures, options on futures and forward currency exchange contracts. The Fund may be leveraged to up to 100% of its Net Asset Value as a result of its use of derivative instruments.

Investors' attention is drawn to the section entitled "Further Information on the Securities in Which the Funds May Invest" in the Base Prospectus.

**BENCHMARK:** The Fund's benchmark index is the Russell 3000 Index (the "Benchmark"). The Fund is actively managed. The Investment Manager has discretion in selecting investments within the Fund's objective and investment policies. The Benchmark is used for performance comparison purposes. While most of the Fund's securities will be components of the Benchmark, the weightings of the holdings may differ materially from the weightings in the Benchmark. The Fund may also invest in securities that are not included in the Benchmark. The Fund's percentage exposures to sectors and industries may differ materially from those of the Benchmark.

FUND CATEGORY: Equity Fund.

**PROFILE OF A TYPICAL INVESTOR:** The Fund could be a suitable investment for investors who are looking to invest in a fund that is seeking long term capital appreciation and who are willing to accept fluctuations (sometimes significant) in the Net Asset Value per Share of the Fund during the short term.

**PRIMARY RISKS:** The Fund's primary risks are:

- Equity Risks
- ESG Risks
- Concentration Risk
- Custody and Settlement Risks
- Sustainability Risk

**DERIVATIVE RISK MEASUREMENT METHODOLOGY:** Commitment approach.

**INVESTMENT MANAGER:** ClearBridge Investments, LLC.

BASE CURRENCY OF FUND: US Dollar.

### KEY INFORMATION FOR BUYING, SELLING AND EXCHANGING SHARES: 155

Dealing Deadline: 4.00 pm in New York (Eastern Time) in the United States on the relevant

Dealing Day.

**Valuation Point:** 4.00 pm in New York (Eastern Time) in the United States.

**Settlement:** Three Business Days after the relevant Dealing Day for Share subscriptions.

Three Business Days from receipt by the Administrator of correct redemption

documentation for Share redemptions.

Business Day: A day on which the New York Stock Exchange is open for normal business or

any such other day as the Directors may determine and notify in advance to

Shareholders.

**Share Class Types:** See Summary of Shares table on the following page.

**Fees & Expenses:** See Summary of Shares table on the following page.

\_

 $<sup>^{\</sup>rm 155}$  See the Base Prospectus for more detailed information.

### **SUMMARY OF SHARES:**

| SHARE CLASSES AVAILAB   | ı  |  |            |             |            |            |            |            |            |                           |            |             |
|---|--|--|------------|-------------|------------|------------|------------|------------|------------|---------------------------|------------|-------------|
|   | Class<br>A   | Class<br>B   | Class<br>C | Class<br>E  | Class<br>F | Class<br>R | Class<br>T | Class<br>U | Class<br>X | Premier<br>Class          | S<br>Class | LM<br>Class |
| Accumulating Share Classes                                      | Yes  | Yes  | Yes        | Yes         | Yes        | Yes        | Yes        | Yes        | Yes        | Yes                       | Yes        | Yes         |
| Distributing Share Classes<br>(other than Plus (e) and<br>Plus) | Yes  | Yes  | Yes        | Yes         | Yes        | Yes        | Yes        | Yes        | Yes        | Yes                       | Yes        | Yes         |
| Frequency of Dividend Declarations                              | Daily, monthly, quarterly, semi-annually and annually.   |  |            |             |            |            |            |            |            |                           |            |             |
| Distributing Plus (e) Share<br>Classes                          | Yes  | No   | No         | Yes         | Yes        | Yes        | Yes        | Yes        | Yes        | Yes                       | Yes        | Yes         |
| Distributing Plus Share<br>Classes                              | Yes  | No   | No         | Yes         | Yes        | Yes        | Yes        | Yes        | Yes        | Yes                       | Yes        | Yes         |
| Frequency of Dividend Declarations                              | Monthly, quarterly, semi-annually and annually.  |  |            |             |            |            |            |            |            |                           |            |             |
| FEES & EXPENSES   |  |  |            |             |            |            |            |            |            |                           |            |             |
| Initial Sales Charge  | 5.00%  | None   | None       | 2.50%       | None       | None       | None       | None       | None       | None                      | None       | None        |
| Contingent Deferred Sales<br>Charges                            | None   | 5.00%  | 1.00%      | None        | None       | None       | 3.00%      | None       | None       | None                      | None       | None        |
| Annual Management Fee   | 1.20%  | 1.70%  | 1.70%      | 1.95%       | 0.95%      | 0.70%      | 1.20%      | 0.50%      | 0.60%      | 0.60%                     | 0.40%      | None        |
| Annual Shareholder<br>Services Fee                              | 0.35%  | 0.35%  | 0.35%      | 0.35%       | None       | 0.35%      | 0.35%      | None       | 0.35%      | None                      | None       | None        |
| Annual Supplemental<br>Distribution Fee                         | None   | None   | None       | None        | None       | None       | 1.00%      | None       | None       | None                      | None       | None        |
| Annual Administration and Depositary Fee                        | 0.15%  | 0.15%  | 0.15%      | 0.15%       | 0.15%      | 0.15%      | 0.15%      | 0.15%      | 0.15%      | 0.15%                     | 0.15%      | 0.15%       |
| OTHER INFORMATION   |  |  |            |             |            |            |            |            |            |                           |            |             |
| Currency Denominations  | US Dollars (US\$); Euro (€); Pound Sterling (GBP); Singapore Dollars (SGD); Australian Dollars (AUD); Swiss Francs (CHF); Japanese Yen (JPY); Norwegian Kroner (NOK); Swedish Kronor (SEK); Hong Kong Dollars (HKD); Canadian Dollars (CAD); offshore Chinese renminbi (CNH); New Zealand Dollars (NZD); Korean Won (KRW); Polish Zloty (PLN); Hungarian Forint (HUF); Czech Koruna (CZK).  Share classes in the currencies other than the Base Currency are available in unhedged or hedged versions. Some share class letter types are not available in every currency variation – see Schedule IX of the Base Prospectus for details. |  |            |             |            |            |            |            |            |                           |            |             |
| Minimum Subscription<br>Amounts                                 | Please   | refer to So  | chedule IX | K of the B  | ase Prosp  | ectus.     |            |            |            |                           |            |             |
| Share Class Eligibility & Restrictions                          | Please   | refer to So  | chedule V  | of the Ba   | ase Prosp  | ectus.     |            |            |            |                           |            |             |
| Initial Offer Period  | 22 Febr  | uary 2023  | 3 and sha  | ll end at 4 | .00 pm N   | ew York (  |            | ime) on 2  | 1 August   | in at 9.00<br>2023 or suc |            |             |
| Initial Offer Price   |  | Please refer to the section of the Base Prospectus entitled "Administration of the Company – Minimum Subscription Amounts and Initial Offer Prices". |            |             |            |            |            |            |            |                           |            |             |

Sustainable investment means an investment in an economic activity that contributes to an environmental or social objective, provided that the investment does not significantly harm any environmental or social objective and that the investee companies follow good governance practices.

a classification system laid down in Regulation (EU) 2020/852, establishing a list of environmentally sustainable economic activities. That Regulation does not lay down a list of socially sustainable

The **EU Taxonomy** is

not lay down a list of socially sustainable economic activities. Sustainable investments with an environmental objective might be aligned with the Taxonomy or not.

Product name: FTGF ClearBridge US Equity Sustainability Leaders Fund

Legal entity identifier: 549300RLIXEW79ZFOB12

# Environmental and/or social characteristics

| Does this financial product have a sust relevant, the percentage figure represents the minim   | ainable investment objective? [tick and fill in as um commitment to sustainable investments]  No   |
|--|--|
| It will make a minimum of sustainable investments with an environmental objective:%  in economic activities that qualify as environmentally sustainable under the EU Taxonomy  in economic activities that do not qualify as environmentally sustainable under the EU Taxonomy | It promotes Environmental/Social (E/S) characteristics and while it does not have as its objective a sustainable investment, it will have a minimum proportion of 50% of sustainable investments  with an environmental objective in economic activities that qualify as environmentally sustainable under the EU Taxonomy  X with an environmental objective in economic activities that do not qualify as environmentally sustainable under the EU Taxonomy  X with a social objective |
| It will make a minimum of sustainable investments with a social objective:%  | It promotes E/S characteristics, but will not make any sustainable investments   |



# What environmental and/or social characteristics are promoted by this financial product?

The environmental and/or social characteristics promoted by the Fund include:

- Energy efficiency;
- Clean power;
- Carbon mitigating enabling technologies;
- Water efficiency;
- Material waste reduction processes;
- Workforce diversity;
- Health and wellness;
- Fair wages;
- Supply chain monitoring; and
- Community involvement.

"Promotion" of environmental and social characteristics forms two overlapping elements of the Fund's Environmental, Social and Governance (ESG) approach: (i) integrating ESG analysis into fundamental research and portfolio construction; and (ii) using engagements with companies and proxy voting to manage risk and drive positive change.

No reference benchmark has been designated for the purpose of attaining the environmental or social characteristics promoted by the Fund.

What sustainability indicators are used to measure the attainment of each of the environmental or social characteristics promoted by this financial product?

The sustainability indicators used to measure the attainement of each of the environmental or social characteristics promoted by the Fund are:

- The proportion of the Fund held in sustainable investments as defined under the Investment Manager's proprietary sustainable investments methodology which includes alignment with the United Nations Sustainable Development Goals ("SDG") and consideration of Do No Significant Harm (DNSH);
- Specific principal adverse impact ("PAI") indicators, specifically PAI #1 (GHG Emissions), PAI #2 (Carbon Footprint), PAI #3 (GHG Intensity), PAI #4 (Exposure to companies active in the fossil fuel sector), PAI #7 (Activities negatively affecting biodiversity-sensitive areas), PAI #10 (Violations of the UN Global Compact and OECD Guidelines), PAI #13 (Board Gender Diversity), and PAI #14 (Exposure to controversial weapons);
- proprietary methodologies to assess the progress of the Investment Manager's ESG engagement meetings;
- o Portfolio exposure to best-in-class issuers, as defined by proprietary ESG ratings; and
- Proportion of companies that have set, and have committed to set, science-based targets for greenhouse gas emissions reductions.
- What are the objectives of the sustainable investments that the financial product partially intends to make and how does the sustainable investment contribute to such objectives?

The sustainable investments made by the Fund are in equity securities issued by companies which contribute to one of the following:

- through their products and services, to any one or more of the environmental or social objectives of the SDGs and their underlying targets and indicators determined through the Investment Manager's assessment for contribution; or
- GHG intensity and emissions reduction targets across a firm's economic activities determined through a third party verified decarbonization target aligned to the Paris Agreement. Issuers are monitored for progress against targets through our engagement process.

In addition to contributing to one of the environmental or social objectives listed above, companies must go through a proprietary good governance evaluation and must pass the Do No Significant Harm (DNSH) criteria as further detailed below.

How do the sustainable investments that the financial product partially intends to make, not cause significant harm to any environmental or social sustainable investment objective?

The Investment Manager uses a combination of third party severe risk controversy scores, third party global norms based screening including UNGC compliance, PAI consideration\* and other material environmental, social, and governance factors, which are embedded in the Investment Manager's fundamental research and proprietary ESG ratings process, which includes a governance evaluation, to review if investments cause significant harm to any sustainable investment objective.

Additionally, the Investment Manager uses its engagement process to identify best in class securities.

- \* The PAIs taken into consideration are dependent on the Investment Manager's proprietary ESG materiality assessment by sub-sector which is applied during its ESG rating process or on data availability.
  - How have the indicators for adverse impacts on sustainability factors been taken into account?

Sustainability indicators measure how the environmental or social characteristics promoted by the financial product are attained.

Principal adverse impacts are the most significant negative impacts of investment decisions on sustainability factors relating to environmental, social and employee matters, respect for human rights, anti-corruption and anti-bribery matters.

PAIs which are material to the company being assessed are considered as part of the Investment Manager's investment process, as further detailed below. The manner in which PAIs are considered and taken into account is set out in further detail below.

How are the sustainable investments aligned with the OECD Guidelines for Multinational Enterprises and the UN Guiding Principles on Business and Human Rights? Details:

The Investment Manager supports the principles of the UNGC. Therefore, the Fund does not invest in companies that violate any of the ten principles in each of the four areas (human rights, labor, environment, and anti-corruption) of the UNGC.

The Investment Manager uses a third-party data provider to monitor compliance with UNGC principles. In instances where there are discrepancies or disagreements between the Investment Manager's research and the provider's assessment of a specific controversy, the Investment Manager, along with the compliance team and the sector or portfolio analyst will engage the company on the issue. If the Investment Manager reaches consensus that the company has taken the necessary steps to address the controversy, or has effectively remediated the issue, the Investment Manager must provide a detailed explanation for why the company can continue to be invested in.

To ensure sustainable investments are aligned with the OECD guidelines, the Investment Manager uses a third-party provider as a best effort to monitor compliance and potential violations.

The EU Taxonomy sets out a "do not significant harm" principle by which Taxonomy-aligned investments should not significantly harm EU Taxonomy objectives and is accompanied by specific EU criteria.

The "do no significant harm" principle applies only to those investments underlying the financial product that take into account the EU criteria for environmentally sustainable economic activities. The investments underlying the remaining portion of this financial product do not take into account the EU criteria for environmentally sustainable economic activities.

Any other sustainable investments must also not significantly harm any environmental or social objectives.



# Does this financial product consider principal adverse impacts on sustainability factors?

Yes,

All PAIs which are material to the company being rated are considered as part of the Investment Manager's ESG rating which is applied as part of the security selection process, specifically: PAI #1 (GHG Emissions), PAI #2 (Carbon Footprint), PAI #3 (GHG Intensity)

- The Investment Manager assesses the specific climate-related risks and opportunities faced by individual companies as part of its stock selection process, which integrates these considerations, among other environmental, social and governance considerations;
- While the Investment Manager assesses each sector on a specific set of criteria that is pertinent to its business operations, the assessment generally includes careful consideration of climaterelated factors such as: the regulatory/policy environment; the geographic location of assets and operations; the ability to pass on costs to customers; technology alternatives and advancements; changing customer preferences; commodity prices; future capital expenditure and R&D plans; long-term business strategy; overall quality of the management team; and other factors; and
- The Investment Manager uses MSCI Carbon Portfolio Analytics to assess exposure to companies with fossil fuel reserves. The Investment Manager conducts carbon intensity analysis on the firm's investments in aggregate to understand the carbon intensity of the firm's total assets

relative to the global equity markets. The Investment Manager can also conduct analysis on carbon intensity at the portfolio level.

### PAI #4 (Exposure to companies active in the fossil fuel sector)

 The Fund will not invest in a company whose primary business involves the extraction of fossil fuels.

### PAI #7 (Activities negatively affecting biodiversity-sensitive areas)

While the fund does not currently have formal thresholds on exclusions related to biodiversity issues, it is taken into consideration among the broader environmental and climate impact assessment for investments and potential investments of the Fund. The Fund expects all companies invested in to have a positive biodiversity profile and any transgressions could result in exclusion from investment.

### PAI #10 (Violation of UNGC / OECD Guidelines)

 Please refer to "How are the sustainable investments aligned with the OECD Guidelines for Multinational Enterprises and the UN Guiding Principles on Business and Human Rights?".

### PAI #13 (Board gender diversity)

The Investment Manager uses third-party data for board gender diversity monitoring. Further, the Investment Manager has a provision in its Proxy Voting Policy to vote against the nominating committee members and chair if the company does not have at least one female board director. The Investment Manager also has Diversity, Equality and Inclusion as a component of its ESG analysis and rating, as well as a firm-wide theme for company engagement.

### PAI #14 (Exposure to controversial weapons)

 The Fund does not invest in companies that generate any of their turnover from the production and/or distribution of controversial weapons (i.e., antipersonnel mines, nuclear weaponry, biological & chemical weaponry, cluster munitions, white phosphorus).

### What investment strategy does this financial product follow?

The Fund's investment objective is to provide long term capital appreciation. The Fund invests at all times at least 85% of its Net Asset Value in US equity securities that are issued by companies that meet the Investment Manager's financial criteria and its criteria for sustainability and ESG policies ("Sustainability Leaders"). The Investment Manager applies its ESG Sustainability Leader criteria (as set out below) to 100% of the portfolio of the Fund.

The Fund uses an established proprietary research and engagement process to determine whether a company is a Sustainability Leader. This proprietary process includes generating an ESG ratings system based on the Investment Manager's longstanding experience managing ESG investment strategies and identifying ESG best practices. Sustainability leadership may be assessed both quantitatively and qualitatively, through the Investment Manager's ESG ratings system and its direct research and engagement process. The ESG rating system consists of four rating levels: AAA, AA, A and B, which are assigned to companies based on their sustainability strategy and performance key ESG issues such as health & safety, gender diversity, climate risk, corporate governance risk, data security on an absolute basis and compared to their peers. The Investment Manager considers AAA and AA to be "best-in-class". The ESG ratings are assigned by the Investment Manager's research analysts as part of their company coverage. The Investment Manager may: (1) meet with and engage the management and external stakeholders of an issuer held by the Fund to discuss environmental, social and governance matters; and (2) track the progress of the ESG leadership of the issuer on ESG issues such as reductions in greenhouse gas emissions, increased use of cleaner raw ingredients based on natural sources, executive compensation, independence and diversity of the board, improved corporate reporting on sustainability practices and higher worker safety goals.

The Investment Manager's evaluation of a company's ESG rating and sustainability leadership is integrated with a thorough assessment of that company's investment worthiness based on financial criteria. The Fund seeks to invest over the long term in companies that it considers to be of high quality with sustainable competitive advantages as evidenced by high returns on capital, strong balance sheets, and capable management teams that allocate capital in an efficient manner. The Fund will use quantitative and



The investment strategy guides investment decisions based on factors such as investment objectives and risk tolerance. fundamental analysis to identify investment candidates with these attributes, and will evaluate industry dynamics (based on ESG factors, competitiveness, industry concentration, and the cyclical and secular outlooks for the industry), the strength of a company's business model and management skill.

A Sustainability Leader, in the Investment Manager's view, is a company that: (1) offers products and services that have a positive impact on society (as described below); and (2) has well defined strategies in place that make the company an attractive long-term investment for the Fund. The Fund seeks to invest in companies that go beyond doing less harm to people and the planet relative to its peers, but also, in many cases, offer solutions to address negative impact from the actions of less responsible companies and industries. It is also the Fund's intention to engage with and encourage management of Sustainability Leaders to improve, where deemed necessary, in certain ESG areas identified by the Investment Manager. The Fund may also identify potential investments in companies that are not yet proven Sustainability Leaders but have attractive early sustainability leadership qualities warranting an "A" rating according to the Investment Manager's ESG rating system. The Fund will exercise its judgment in applying the ESG ratings system. The Fund has no exposure to fossil fuel producers, to producers of controversial weapons (i.e., antipersonnel mines, nuclear weaponry, biological & chemical weaponry and cluster munitions) and to companies that generate 5% or more of their revenues from tobacco, or more than 5% of revenues from conventional weapons or 15% of revenues from nuclear power generation.

The Fund will sell a security if the issuer no longer meets its ESG and/or financial criteria, provided that the sale is in the best interests of shareholders. In addition, the Fund will seek to replace securities when a company's risk/reward profile is no longer favourable due to price appreciation or if a company's financial criteria have deteriorated meaningfully relative to original expectations. Securities may also be sold to permit investment in a company considered by the Investment Manager to be a more attractive alternative.

What are the binding elements of the investment strategy used to select the investments to attain each of the environmental or social characteristics promoted by this financial product?

The Fund has no exposure to:

- fossil fuel producers;
- companies that generate any of their turnover from the production and/or distribution of controversial weapons (i.e., antipersonnel mines, nuclear weaponry, biological & chemical weaponry, cluster munitions, white phosphorus);
- o companies that generate 5% or more of their revenues from tobacco;
- o companies that generate more than 5% of revenues from conventional weapons; and
- o companies that generate 15% of revenues from nuclear power generation.

The Fund does not invest in companies that are involved in the following products and services: (i) commercial gambling operations; and (ii) pornography. However a maximum of 5% of the turnover in a company in which the investment is made may entail operations attributable to to points (i) and (ii) above.

The Fund will not invest in any B rated companies as rated by the Investment Manager's proprietary ESG rating system.

The Investment Manager applies the ESG process as set out above to at least 90% of the Fund's portfolio.

The Investment Manager commits to maintain a portfolio ESG rating higher than that of the Fund's investment universe.

The Fund does not invest in companies that violate one or several of the ten principles under the four areas covered by UNGC (human rights, labour, environment and anti-corruption). The Fund will maintain a proportion of sustainable investment above the minimum specified (50%).

Good governance practices include sound management structures, employee relations, remuneration of staff and tax compliance.

Asset allocation describes the share of investments in specific assets.



Taxonomy-aligned activities are expressed as a share of:

- turnover reflecting the share of revenue from green activities of investee companies
- expenditure
  (CapEx) showing
  the green
  investments made
  by investee
  companies, e.g. for
  a transition to a
  green economy.
- Operational expenditure (OpEx) reflecting green operational activities of investee companies.

What is the committed minimum rate to reduce the scope of the investments considered prior to the application of that investment strategy?

There is no committed minimum rate to reduce the scope of the investments considered prior to the application of the investment strategy.

What is the policy to assess good governance practices of the investee companies?

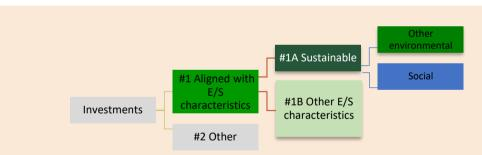
The Investment Manager has guidelines for assessing governance whereby the Investment Manager uses the ClearBridge ESG Ratings Manager, a proprietary platform for building and internally sharing ClearBridge ESG ratings and their rationales. The Fund will invest in companies with good governance, based on due diligence and analysis. The Investment Manager will leverage engagement to communicate best practices and continually seek improvement.

The Fund is also guided by its proxy voting policies and procedures, which include proxy guidelines for traditional governance, environmental and social proposals. In addition, the Investment Manager votes for shareholder proposals that it believes will in practice promote good governance, greater corporate transparency, accountability and ethical practices. In particular the Investment Manager typically votes for proposals that seek additional information from issuers, particularly when the company has not adequately addressed shareholders' social and environmental concerns.

### What is the asset allocation planned for this financial product?

The Investment Manager employs a binding proprietary ESG methodology which is applied to at least 90% of the Fund's portfolio. The remaining portion (<10%) of the portfolio is not aligned with the promoted characteristics and consists of liquid assets (ancillary liquid assets, bank deposits, money market instruments and money market funds).

Out of the Fund's portfolio segment which is aligned with the promoted environmental and/or social characteristics, the Fund undertakes a further commitment to invest a minimum of 50% of its portfolio to sustainable investments, with the portion of investments aligned with environmental and/or social characteristics



**#1** Aligned with E/S characteristics includes the investments of the financial product used to attain the environmental or social characteristics promoted by the financial product.

**#20ther** includes the remaining investments of the financial product which are neither aligned with the environmental or social characteristics, nor are qualified as sustainable investments.

The category **#1 Aligned with E/S characteristics** covers:

- The sub-category **#1A Sustainable** covers sustainable investments with environmental or social objectives.
- The sub-category **#1B Other E/S characteristics** covers investments aligned with the environmental or social characteristics that do not qualify as sustainable investments.
  - How does the use of derivatives attain the environmental or social characteristics promoted by the financial product?

The Fund may invest in certain types of derivatives for investment purposes or efficient portfolio management purposes, but these do not attain the environmental or social characteristics of the Fund.

To comply with the EU Taxonomy, the criteria for fossil gas include limitations on emissions and switching to renewable power or low-carbon fuels by the end of 2035. For nuclear energy, the criteria include comprehensive safety and waste management rules.

Enabling activities directly enable other activities to make a substantial contribution to an environmental objective.

Transitional activities are activities for which low-carbon alternatives are not yet available and among others have greenhouse gas emission levels corresponding to the best performance.

are sustainable investments with an environmental objective that do not take into account the criteria for environmentally sustainable economic activities under the EU Taxonomy.

Reference benchmarks are indexes to measure whether the financial product attains the environmental or social characteristics that they promote.




To what minimum extent are sustainable investments with an environmental objective aligned with the EU Taxonomy?

0%

Does the financial product invest in fossil gas and/or nuclear energy related activities that comply with the EU Taxonomy<sup>156</sup>?



The two graphs below show in green the minimum percentage of investments that are aligned with the EU Taxonomy. As there is no appropriate methodology to determine the Taxonomy-alignment of sovereign bonds\*, the first graph shows the Taxonomy alignment in relation to all the investments of the financial product including sovereign bonds, while the second graph shows the Taxonomy alignment only in relation to the investments of the financial product other than sovereign bonds.



What is the minimum share of investments in transitional and enabling activities?



What is the minimum share of sustainable investments with an environmental objective that are not aligned with the EU Taxonomy?

*35%* 

0%



What is the minimum share of socially sustainable investments? 15%



What investments are included under "#2 Other", what is their purpose and are there any minimum environmental or social safeguards?

<sup>&</sup>lt;sup>156</sup> Fossil gas and/or nuclear related activities will only comply with the EU Taxonomy where they contribute to limiting climate change ("climate change mitigation") and do not significantly harm any EU Taxonomy objective - see explanatory note in the left hand margin. The full criteria for fossil gas and nuclear energy economic activities that comply with the EU Taxonomy are laid down in Commission Delegated Regulation (EU) 2022/1214.

'#2 Other' may include cash and liquidity instruments for which there are no minimum environmental or social safeguards .



Is a specific index designated as a reference benchmark to determine whether this financial product is aligned with the environmental and/or social characteristics that it promotes?

No

How is the reference benchmark continuously aligned with each of the environmental or social characteristics promoted by the financial product?

N/A

How is the alignment of the investment strategy with the methodology of the index ensured on a continuous basis?

N/A

How does the designated index differ from a relevant broad market index?

N/A

Where can the methodology used for the calculation of the designated index be found?

N/A



Where can I find more product specific information online?

More product-specific information can be found on the website:

http://www.franklintempleton.ie/91383

# Fund Supplement for the FTGF ClearBridge US Large Cap Growth Fund

This Supplement is dated 28 April 2023.

This Supplement contains information specific to the FTGF ClearBridge US Large Cap Growth Fund (the "Fund"), a sub-fund of Franklin Templeton Global Funds plc. The Company is an umbrella fund with segregated liability between sub-funds. This Supplement forms part of and should be read in conjunction with the latest Base Prospectus.

Prospective investors should refer to the annex to this Supplement regarding the Fund's environmental and / or social characteristics.

**INVESTMENT OBJECTIVE AND POLICIES:** The Fund's investment objective is to generate long-term capital appreciation.

The Fund invests at least 70% of its Net Asset Value in equity securities of a concentrated group of US Companies with large market capitalisations, which are listed or traded on Regulated Markets in the United States listed on Schedule III of the Base Prospectus. The core holdings of the Fund will be large market capitalisation US Companies that are dominant in their respective industries, global in scope and have a long-term history of performance.

The Investment Manager defines large market capitalisation companies as those having capitalisations similar to companies listed in the Russell 1000 Growth Index at the time of purchase. Companies whose capitalisations, after the time of purchase, no longer meet this definition will continue to be considered large capitalisation companies for the purposes of this investment policy.

**ENVIRONMENTAL, SOCIAL AND GOVERNANCE FACTORS:** The Investment Manager uses an established proprietary research and engagement process to determine a company's profile on environmental, social and governance ("ESG") issues. This includes generating an ESG rating, through its ESG ratings system, by assessing both quantitively and qualitatively. This system has four rating levels: AAA, AA, A & B assigned to companies based on performance on key ESG issues (such as health & safety, gender diversity, climate risk, corporate governance risk, data security), including performance relative to the companies' industry peer set.

Companies that receive a B rating per the proprietary ESG rating system are not considered for investment in this Fund.

In addition, the Fund will not invest in:

- Companies with significant involvement in the extraction of fossil fuels and mining that analysts feel do not demonstrate clearly better ESG attributes than other similar companies.
- Companies that generate 10% or more of their turnover from the production and/or distribution
  of weapons and companies that generate any turnover from (a) banned weapons according to
  (i) The Convention of the Prohibition of the Use, Stockpiling, Production and Transfer of AntiPersonnel Mines and on their Destruction and (ii) The Convention on the Prohibition of Cluster
  Munitions and (b) weapons classed as either B- or C- weapons pursuant to the United Nations
  Biological Weapons Convention and the United Nations Chemical Weapons Convention
  respectively.

The Fund has no exposure to companies that produce tobacco and its products but may invest in companies that indirectly generate 5% or less of their revenues from tobacco.

The Investment Manager applies its ESG process (as set out above) to 100% of the portfolio of the Fund in order to maintain a portfolio ESG rating higher than that of the Fund's investment universe.

The Investment Manager's fundamental research integrates industry and company-specific ESG (environmental, social and governance) analysis and engages with company management regarding the extent to which they promote best practices on ESG issues. On a best effort basis, the Investment Manager proceeds with a formal review of alleged violations of UN Global Compact Principles <sup>157</sup>, international norms on human rights, labour rights, environment standards and anti-corruption statutes. The severity of the violation, response, frequency and nature of the involvement are considered when deciding appropriate action.

**TAXONOMY REGULATION:** The Fund promotes environmental characteristics and is classified as an Article 8 pursuant to the Sustainable Finance Disclosure Regulation ((EU) 2019/2088).

The investments underlying the Fund do not take into account the EU criteria for environmentally sustainable economic activities, including enabling or transitional activities, within the meaning of the Taxonomy Regulation at this time and, therefore, there may be zero investments whose economic activities qualify as environmentally sustainable economic activities under the Taxonomy Regulation. However, in line with its ESG methodology, the Fund may hold investments that seek to contribute to climate change mitigation and climate change adaptation.

Investors should note that the "do no significant harm" principle under Taxonomy Regulation applies only to those investments underlying the Fund that take into account the EU criteria for environmentally sustainable economic activities. The investments underlying the remaining portion of the Fund do not take into account the EU criteria for environmentally sustainable economic activities under the Taxonomy Regulation.

The Fund's investments will consist of common stocks and to a lesser extent preferred stock and equity-related securities issued by or related to large market capitalisation US Companies, which are believed to afford attractive opportunities for investment growth. The Fund may also invest in aggregate up to 30% of its Net Asset Value in Money Market Instruments; equity and equity related securities of US or non-US Companies irrespective of market capitalisation; debt securities; non-publicly traded securities and mortgage-backed or asset-backed securities. No more than 10% of the Fund's Net Asset Value may be invested in American Depository Receipts and/or Global Depository Receipts. The Fund will not invest in securities listed or traded on Regulated Markets in any Emerging Market Countries, Emerging European Countries or Emerging Asia/Pacific Countries. A maximum of 5% of the Fund's Net Asset Value may be invested in warrants. A maximum of 10% of the Fund's Net Asset Value may be invested in units or shares of other collective investment schemes within the meaning of Regulation 68(1)(e) of the UCITS Regulations. The Fund may also invest in certain types of derivatives, as described in the "Investment Techniques and Instruments and Financial Derivative Instruments" section of the Base Prospectus, but only for efficient portfolio management purposes.

Investors' attention is drawn to the section entitled "Further Information on the Securities in Which the Funds May Invest" in the Base Prospectus.

**BENCHMARKS:** The Fund's benchmark indices are the Russell 1000 Growth Index and the S&P 500 Index (the "Benchmarks"). The Fund is actively managed. The Investment Manager has discretion in selecting investments within the Fund's objective and investment policies. The Benchmarks are used for performance comparison purposes. The Russell 1000 Growth Index is considered the Fund's primary benchmark because it consists of growth securities, which is aligned with the Investment Manager's focus on growth securities in managing the Fund. The performance of the S&P 500 Index may also be provided because it is considered a proxy for the US equity market. While most of the Fund's securities will be components of one or both Benchmarks, the weightings of the holdings may differ materially from the weightings in the Benchmarks. The Fund may also invest in securities that are not included in the Benchmarks. The Fund's percentage exposures to sectors and industries may differ materially from those of the Benchmarks.

**FUND CATEGORY:** Equity Fund.

-

<sup>&</sup>lt;sup>157</sup> The UN Global Compact is a corporate sustainability initiative and requires participating companies to produce an annual Communication on Progress ("COP") that details their work to embed the Ten Principles (the Ten Principles may be accessed using the following link: https://www.unglobalcompact.org/what-is-gc/mission/principles) into their strategies and operations, as well as efforts to support the societal priorities of labour, environment, human rights and anti-corruption. The COP is a visible expression of commitment to sustainability and stakeholders can view it on a participating company's profile page.

**PROFILE OF A TYPICAL INVESTOR:** The Fund could be a suitable investment for investors who are looking to invest in a fund that is seeking long-term capital appreciation and who are willing to accept fluctuations (sometimes significant) in the Net Asset Value per Share of the Fund during the short term.

### **PRIMARY RISKS:** The Fund's primary risks are:

Equity Risks

- Concentration Risk
- · Custody and Settlement Risks
- Sustainability Risk

**DERIVATIVE RISK MEASUREMENT METHODOLOGY:** Commitment approach.

**INVESTMENT MANAGER:** ClearBridge Investments, LLC.

BASE CURRENCY OF FUND: US Dollar.

### KEY INFORMATION FOR BUYING, SELLING AND EXCHANGING SHARES: 158

Dealing Deadline: 4.00 pm in New York (Eastern Time) in the United States on the relevant

Dealing Day.

Valuation Point: 4.00 pm in New York (Eastern Time) in the United States.

**Settlement:** Three Business Days after the relevant Dealing Day for Share subscriptions.

Three Business Days from receipt by the Administrator of correct redemption

documentation for Share redemptions.

Business Day: A day on which the New York Stock Exchange is open for normal business or

any such other day as the Directors may determine and notify in advance to

Shareholders.

**Share Class Types:** See Summary of Shares table on the following page.

**Fees & Expenses:** See Summary of Shares table on the following page.

<sup>&</sup>lt;sup>158</sup> See the Base Prospectus for more detailed information.

### **SUMMARY OF SHARES:**

| SHARE CLASSES AVAILABLE  |  |   |            |            |            |             |            |              |               |                  |            |             |
|--|--|---|------------|------------|------------|-------------|------------|--------------|---------------|------------------|------------|-------------|
|  | Class<br>A   | Class<br>B  | Class<br>C | Class<br>E | Class<br>F | Class<br>R  | Class<br>T | Class<br>U   | Class X       | Premier<br>Class | S<br>Class | LM<br>Class |
| Accumulating Share Classes   | Yes  | Yes   | Yes        | Yes        | Yes        | Yes         | Yes        | Yes          | Yes           | Yes              | No         | Yes         |
| Distributing Share<br>Classes<br>(other than Plus (e)<br>and Plus) | Yes  | Yes   | Yes        | Yes        | Yes        | Yes         | Yes        | Yes          | Yes           | Yes              | No         | Yes         |
| Frequency of Dividend Declarations                                 | Daily, monthly, quarterly, semi-annually and annually.   |   |            |            |            |             |            |              |               |                  |            |             |
| Distributing Plus (e)<br>Share Classes                             | Yes  | No  | No         | Yes        | Yes        | Yes         | Yes        | Yes          | Yes           | Yes              | No         | Yes         |
| Distributing Plus<br>Share Classes                                 | Yes  | No  | No         | Yes        | Yes        | Yes         | Yes        | Yes          | Yes           | Yes              | No         | Yes         |
| Frequency of Dividend Declarations                                 | Monthly, quarterly, semi-annually and annually.  |   |            |            |            |             |            |              |               |                  |            |             |
| FEES & EXPENSES  |  |   |            |            |            |             |            |              |               |                  |            |             |
| Initial Sales Charge   | 5.00%  | None  | None       | 2.50%      | None       | None        | None       | None         | None          | None             | N/A        | None        |
| Contingent Deferred<br>Sales Charges                               | None   | 5.00%   | 1.00%      | None       | None       | None        | 3.00%      | None         | None          | None             | N/A        | None        |
| Annual Management<br>Fee   | 1.25%  | 1.75%   | 1.75%      | 2.00%      | 1.00%      | 0.75%       | 1.25%      | 0.525%       | 0.625%        | 0.625%           | N/A        | None        |
| Annual Shareholder<br>Services Fee                                 | 0.35%  | 0.35%   | 0.35%      | 0.35%      | None       | 0.35%       | 0.35%      | None         | 0.35%         | None             | N/A        | None        |
| Annual Supplemental Distribution Fee                               | None   | None  | None       | None       | None       | None        | 1.00%      | None         | None          | None             | N/A        | None        |
| Annual Administration and Depositary Fee                           | 0.15%  | 0.15%   | 0.15%      | 0.15%      | 0.15%      | 0.15%       | 0.15%      | 0.15%        | 0.15%         | 0.15%            | N/A        | 0.15%       |
| OTHER INFORMATION  | N  |   |            |            |            |             |            |              |               |                  | <u>.</u>   |             |
| Currency<br>Denominations  | US Dollars (US\$); Euro (€); Pound Sterling (GBP); Singapore Dollars (SGD); Australian Dollars (AUD); Swiss Francs (CHF); Japanese Yen (JPY); Norwegian Kroner (NOK); Swedish Kronor (SEK); Hong Kong Dollars (HKD); Canadian Dollars (CAD); offshore Chinese renminbi (CNH); Brazilian Real (BRL); New Zealand Dollars (NZD); Korean Won (KRW); Polish Zloty (PLN); South African Rand (ZAR); Hungarian Forint (HUF); Czech Koruna (CZK).  Share classes in the currencies other than the Base Currency are available in unhedged or hedged versions. Some share class letter types are not available in every currency variation – see Schedule IX of the Base Prospectus for details. |   |            |            |            |             |            |              |               |                  |            |             |
| Minimum<br>Subscription<br>Amounts                                 | Please ref   | Please refer to Schedule IX of the Base Prospectus. |            |            |            |             |            |              |               |                  |            |             |
| Share Class<br>Eligibility &<br>Restrictions                       | Please ref   | fer to Sche   | edule V of | the Base   | Prospectu  | S.          |            |              |               |                  |            |             |
| Initial Offer Period   |  | end at 4.0  | 0 pm New   | York (Eas  | tern Time  | ) on 21 Au  |            |              | 9.00 am (Iris |                  |            |             |
| Initial Offer Price  |  | fer to the<br>and Initial                           |            |            | e Prospec  | tus entitle | d "Admin   | istration of | the Compa     | nny – Minim      | num Sub    | scription   |

| GRANDFATHERED SHARE CLASSES                               |  |                |          |  |  |  |  |
|---|--|----------------|----------|--|--|--|--|
|   | Class A (G)  | Class L<br>(G) | Class GA |  |  |  |  |
| Accumulating Share Classes                                | Yes  | Yes            | Yes      |  |  |  |  |
| Distributing Share Classes (other than Plus (e) and Plus) | No   | No             | No       |  |  |  |  |
| Frequency of Dividend Declarations                        | Annual.  |                |          |  |  |  |  |
| Currency Denomination                                     | US\$   | US\$           | US\$     |  |  |  |  |
| FEES & EXPENSES   |  |                |          |  |  |  |  |
| Initial Sales Charge                                      | None   | None           | None     |  |  |  |  |
| Contingent Deferred Sales Charges                         | None   | 1.00%          | None     |  |  |  |  |
| Annual Management Fee                                     | 1.25%  | 1.75%          | 1.42%    |  |  |  |  |
| Annual Shareholder Services Fee                           | None   | None           | None     |  |  |  |  |
| Annual Administration and Depositary Fee                  | 0.15%  | 0.15%          | 0.15%    |  |  |  |  |
| OTHER INFORMATION   |  |                |          |  |  |  |  |
|   | Please refer to Schedule V of the Base Prospectus.  Shares of Class GA US\$ Accumulating may be made available for subsequent subscriptions by existing Shareholders in the Share Class in the sole discretion of the Directors. |                |          |  |  |  |  |
| Share Class Eligibility & Restrictions                    |  |                |          |  |  |  |  |

### Legal entity identifier: 5493003YRBLHS9UVBW79

# Environmental and/or social characteristics

Sustainable investment means an investment in an economic activity that contributes to an environmental or social objective, provided that the investment does not significantly harm any environmental or social objective and that the investee companies follow good governance practices.

The EU Taxonomy is a classification system laid down in Regulation (EU) 2020/852, establishing a list of environmentally sustainable economic activities. That Regulation does not lay down a list of

not lay down a list of socially sustainable economic activities. Sustainable investments with an environmental objective might be aligned with the Taxonomy or not.



Sustainability indicators measure how the environmental or social characteristics promoted by the financial product are attained.

| Does this financial product have a sustant relevant, the percentage figure represents the minima Yes   | ainable investment objective? [tick and fill in as um commitment to sustainable investments]  No   |
|--|--|
| It will make a minimum of sustainable investments with an environmental objective:%  in economic activities that qualify as environmentally sustainable under the EU Taxonomy  in economic activities that do not qualify as environmentally sustainable under the EU Taxonomy | It promotes Environmental/Social (E/S) characteristics and while it does not have as its objective a sustainable investment, it will have a minimum proportion of 20% of sustainable investments  with an environmental objective in economic activities that qualify as environmentally sustainable under the EU Taxonomy  X with an environmental objective in economic activities that do not qualify as environmentally sustainable under the EU Taxonomy  X with a social objective |
| It will make a minimum of sustainable investments with a social objective:%  | It promotes E/S characteristics, but will not make any sustainable investments   |

# What environmental and/or social characteristics are promoted by this financial product?

The environmental and/or social characteristics promoted by the Fund are key Environmental, Social and Governance (ESG) issues deemed material to the specific company and the sector in which the company operates which include, but are not limited to, health and safety, gender diversity, climate risk, corporate governance risk and data security.

"Promotion" of environmental and social characteristics forms two overlapping elements of the Fund's ESG approach: (i) integrating ESG analysis into fundamental research and portfolio construction; and (ii) using engagements with companies and proxy voting to manage risk and drive positive change.

No reference benchmark has been designated for the purpose of attaining the environmental or social characteristics promoted by the Fund.

What sustainability indicators are used to measure the attainment of each of the environmental or social characteristics promoted by this financial product?

The sustainability indicators used to measure the attainment of each of the environmental or social characteristics promoted by the Fund are:

the proportion of the Fund held in sustainable investments as defined by the Investment Manager's proprietary sustainable investments methodology utilising UN Sustainable Development Goals' (SDG) alignment;

- specific Principal Adverse Impact (PAI) indicators, namely: PAI #1 (GHG Emissions), PAI #2 (Carbon Footprint), PAI #3 (GHG Intensity), PAI #10 (Violations of UN Global Compact and OECD Guidelines), PAI #13 (Board Gender Diversity) and PAI #14 (Exposure to controversial weapons);
- proprietary methodologies to assess the progress of the Investment Manager's ESG engagement meetings; and
- portfolio exposure to best-in-class companies as determined by the Investment Manager's proprietary ESG rating.

### What are the objectives of the sustainable investments that the financial product partially intends to make and how does the sustainable investment contribute to such objectives?

The sustainable investments made by the Fund are in equity securities issued by companies which contribute to one of the following:

- through their products and services, to any one or more of the environmental or social objectives of the SDGs and their underlying targets and indicators determined through the Investment Manager's assessment for contribution; or
- GHG intensity and emissions reduction targets across a firm's economic activities determined through a third party verified decarbonization target aligned to the Paris Agreement. Issuers are monitored for progress against targets through our engagement process.

In addition to contributing to one of the environmental or social objectives listed above, companies must go through a proprietary good governance evaluation and must pass the Do No Significant Harm (DNSH) criteria as further detailed below.

### How do the sustainable investments that the financial product partially intends to make, not cause significant harm to any environmental or social sustainable investment objective?

The Investment Manager uses a combination of third party severe risk controversy scores, third party global norms based screening including UN Global Compact (UNGC) compliance, PAI consideration\* and other material environmental, social, and governance factors, which are embedded in the Investment Manager's fundamental research and proprietary ESG ratings process, which includes a governance evaluation, to review if investments cause significant harm to any sustainable investment objective.

Additionally, the Investment Manager uses its engagement process to identify best in class securities.

\*The PAIs taken into consideration are dependent on the Investment Manager's proprietary ESG materiality assessment by sub-sector which is applied during its ESG rating process or on data availability.

— How have the indicators for adverse impacts on sustainability factors been taken into account?

All PAIs which are material to the company being rated are considered as part of the Investment Manager's ESG rating which is applied as part of the security selection process, as further detailed below.

— How are the sustainable investments aligned with the OECD Guidelines for Multinational Enterprises and the UN Guiding Principles on Business and Human Rights? Details:

The Investment Manager supports the principles of the UNGC. Therefore, the Fund does not invest in companies that violate any of the ten principles in each of the four areas (human rights, labor, environment, and anti-corruption) of the UNGC.

The Investment Manager uses a third-party data provider to monitor compliance with UNGC principles. In instances where there are discrepancies or disagreements between the Investment Manager's research and the provider's assessment of a specific controversy, the Investment

Principal adverse impacts are the most significant negative impacts of investment decisions on sustainability factors relating to environmental, social and employee matters, respect for human rights, anticorruption and antibribery matters.

Manager, along with the compliance team and the sector or portfolio analyst will engage the company on the issue. If the Investment Manager reaches consensus that the company has taken the necessary steps to address the controversy, or has effectively remediated the issue, the Investment Manager must provide a detailed explanation for why the company can continue to be invested in.

To ensure sustainable investments are aligned with the OECD guidelines, the Investment Manager uses a third-party provider as a best effort to monitor compliance and potential violations.

The EU Taxonomy sets out a "do not significant harm" principle by which Taxonomy-aligned investments should not significantly harm EU Taxonomy objectives and is accompanied by specific EU criteria.

The "do no significant harm" principle applies only to those investments underlying the financial product that take into account the EU criteria for environmentally sustainable economic activities. The investments underlying the remaining portion of this financial product do not take into account the EU criteria for environmentally sustainable economic activities.

Any other sustainable investments must also not significantly harm any environmental or social objectives.



# Does this financial product consider principal adverse impacts on sustainability factors?

Yes.

All PAIs which are material to the company being rated are considered as part of the Investment Manager's ESG rating which is applied as part of the security selection process, specifically:

### PAI #1 (GHG Emissions), PAI #2 (Carbon Footprint), PAI #3 (GHG Intensity) -

- The Investment Manager assesses the specific climate-related risks and opportunities faced by individual companies as part of its stock selection process, which integrates these considerations, among other environmental, social and governance considerations;
- While the Investment Manager assesses each sector on a specific set of criteria that is pertinent to its business operations, the assessment generally includes careful consideration of climaterelated factors such as: the regulatory/policy environment; the geographic location of assets and operations; the ability to pass on costs to customers; technology alternatives and advancements; changing customer preferences; commodity prices; future capital expenditure and R&D plans; long-term business strategy; overall quality of the management team; and other factors; and
- The Investment Manager uses MSCI Carbon Portfolio Analytics to assess exposure to companies with fossil fuel reserves. The Investment Manager conducts carbon intensity analysis on the firm's investments in aggregate to understand the carbon intensity of the firm's total assets relative to the global equity markets. The Investment Manager can also conduct analysis on carbon intensity at the portfolio level.

### PAI #10 (Violation of UNGC / OECD Guidelines)

 Please refer to "How are the sustainable investments aligned with the OECD Guidelines for Multinational Enterprises and the UN Guiding Principles on Business and Human Rights?".

### PAI #13 (Board gender diversity)

The Investment Manager uses third-party data for board gender diversity monitoring. Further, the Investment Manager has a provision in its Proxy Voting Policy to vote against the nominating committee members and chair if the company does not have at least one female board director. The Investment Manager also has Diversity, Equality and Inclusion as a component of its ESG analysis and rating, as well as a firm-wide theme for company engagement.

### PAI #14 (Exposure to controversial weapons)

 The Fund does not invest in companies that generate any of their turnover from the production and/or distribution of controversial weapons (i.e., antipersonnel mines, nuclear weaponry, biological & chemical weaponry, and cluster munitions).

### What investment strategy does this financial product follow?

The Fund's investment objective is to generate long-term capital appreciation. The Fund invests at least 70% of its Net Asset Value in equity securities of a concentrated group of US Companies with large market capitalisations, which are listed or traded on Regulated Markets in the United States. The core holdings of the Fund will be large market capitalisation US Companies that are dominant in their respective industries, global in scope and have a long-term history of performance. The Investment Manager defines large market capitalisation companies as those having capitalisations similar to companies listed in the Russell 1000 Growth Index at the time of purchase. Companies whose capitalisations, after the time of purchase, no longer meet this definition will continue to be considered large capitalisation companies for the purposes of this investment policy.

In selecting securities for investment by the Fund, the Investment Manager uses an established proprietary research and engagement process to determine a company's profile on environmental, social and governance ("ESG") issues. This includes generating an ESG rating, through its ESG ratings system, by assessing both quantitatively and qualitatively. This system has four rating levels: AAA, AA, A & B assigned to companies based on performance on key ESG issues (such as health & safety, gender diversity, climate risk, corporate governance risk, data security), including performance relative to the companies' industry peer set. The Investment Manager considers AAA and AA to be "best-in-class".

Companies that receive a B rating per the proprietary ESG rating system are not considered for investment in this Fund.

The Investment Manager applies a sustainability research process in considering ESG factors, including:

- Environmental factors such as a company's environmental practices, GHG emissions and energy efficiency initiatives;
- Social factors such as a company's approach to community relations, occupational safety and health, and reliability and pricing of services; and
- Governance factors such as the governance structure of the company, management incentives, and our alignment (as a minority shareholder) with the management, board and other major shareholders of the company.

On a best effort basis, the Investment Manager proceeds with a formal review of alleged violations of the UNGC, international norms on human rights, labour rights, environment standards and anti-corruption statutes. The severity of the violation, response, frequency and nature of the involvement are considered when deciding appropriate action. Further, the Investment Manager's compliance team maintains an list of UNGC violators of the MSCI universe and monitors the list on an ongoing basis.

What are the binding elements of the investment strategy used to select the investments to attain each of the environmental or social characteristics promoted by this financial product?

The Fund will not invest in:

companies that generate any of their turnover from the production and/or distribution of controversial weapons (i.e., antipersonnel mines, nuclear weaponry, biological & chemical weaponry, and cluster munitions);



The investment strategy guides investment decisions based on factors such as investment objectives and risk tolerance.

- companies that are involved in the following products and services (however, a maximum of 5% of the turnover of a company may entail operations attributable to the specified product or service):
  - tobacco; and
  - pornography.

Additionally, the Fund will not invest in B-rated companies per the Investment Manager's proprietary ESG rating system.

The Fund does not invest in companies that violate one or several of the ten principles under the four areas covered by UNGC (human rights, labour, environment and anti-corruption).

The Fund will maintain a proportion of sustainable investment above the minimum specified (20%).

The investment Manager applies its ESG process to 100% of the Fund's holdings.

What is the committed minimum rate to reduce the scope of the investments considered prior to the application of that investment strategy?

There is no committed minimum rate to reduce the scope of the investments considered prior to the application of the investment strategy.

What is the policy to assess good governance practices of the investee companies? The Investment Manager has guidelines for assessing governance whereby the Investment Manager uses the ClearBridge ESG Ratings Manager, a proprietary platform for building and internally sharing ClearBridge ESG ratings and their rationales. Companies below a certain score within the ClearBridge's ESG rating's governance score, are deemed to have weak governance and paired with explanatory commentary. Such companies are likely subject to engagement on identified area(s) of weak governance.

The Fund will invest in companies with good governance, based on due diligence and analysis. The Investment Manager will leverage engagement to communicate best practices and continually seek improvement.

### What is the asset allocation planned for this financial product?

The Investment Manager employs a binding proprietary ESG methodology which is applied to at least 90% of the Fund's portfolio. The remaining portion (<10%) of the portfolio is not aligned with the promoted characteristics and consists of liquid assets (ancillary liquid assets, bank deposits, money market instruments and money market funds).

Good governance practices include sound management structures, employee relations, remuneration of staff and tax compliance.

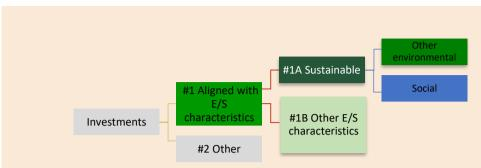


Asset allocation describes the share of investments in specific assets.

Taxonomy-aligned activities are expressed as a share of:

- turnover reflecting the share of revenue from green activities of investee companies
- capital
  expenditure
  (CapEx) showing
  the green
  investments made
  by investee
  companies, e.g. for
  a transition to a
  green economy.
- operational expenditure (OpEx) reflecting green operational activities of investee companies.

Out of the Fund's portfolio segment which is aligned with the promoted environmental and/or social characteristics, the Fund undertakes a further commitment to invest a minimum of 20% of its portfolio to sustainable investments, with the portion of investments aligned with environmental and/or social characteristics.



**#1** Aligned with E/S characteristics includes the investments of the financial product used to attain the environmental or social characteristics promoted by the financial product.

**#20ther** includes the remaining investments of the financial product which are neither aligned with the environmental or social characteristics, nor are qualified as sustainable investments.

The category #1 Aligned with E/S characteristics covers:

- The sub-category **#1A Sustainable** covers sustainable investments with environmental or social objectives.
- The sub-category **#1B Other E/S characteristics** covers investments aligned with the environmental or social characteristics that do not qualify as sustainable investments.
  - How does the use of derivatives attain the environmental or social characteristics promoted by the financial product?

The Fund may invest in certain types of derivatives for investment purposes or efficient portfolio management purposes, but these do not attain the environmental or social characteristics of the Fund.



To what minimum extent are sustainable investments with an environmental objective aligned with the EU Taxonomy?

0%

X No

|  |     | nancial product in<br>th the EU Taxonon | vest in fossil gas and/or nuclear energy related activities than $15^{159}$ ? | ıt |
|--|-----|---|---|----|
|  | Yes | :                                       |   |    |
|  |     | In fossil gas                           | In nuclear energy   |    |

<sup>&</sup>lt;sup>159</sup> Fossil gas and/or nuclear related activities will only comply with the EU Taxonomy where they contribute to limiting climate change ("climate change mitigation") and do not significantly harm any EU Taxonomy objective - see explanatory note in the left hand margin. The full criteria for fossil gas and nuclear energy economic activities that comply with the EU Taxonomy are laid down in Commission Delegated Regulation (EU) 2022/1214.

To comply with the EU Taxonomy, the criteria for fossil gas include limitations on emissions and switching to renewable power or low-carbon fuels by the end of 2035. For nuclear energy, the criteria include comprehensive safety and waste management rules.

Enabling activities directly enable other activities to make a substantial contribution to an environmental objective.

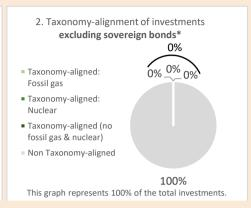
# Transitional activities are activities for which low-carbon alternatives are not yet available and among others have greenhouse gas emission levels corresponding to the best

performance.

are sustainable investments with an environmental objective that do not take into account the criteria for environmentally sustainable economic activities under the EU Taxonomy.

The two graphs below show in green the minimum percentage of investments that are aligned with the EU Taxonomy. As there is no appropriate methodology to determine the Taxonomy-alignment of sovereign bonds\*, the first graph shows the Taxonomy alignment in relation to all the investments of the financial product including sovereign bonds, while the second graph shows the Taxonomy alignment only in relation to the investments of the financial product other than sovereign bonds.





- \* For the purpose of these graphs, 'sovereign bonds' consist of all sovereign exposures
- What is the minimum share of investments in transitional and enabling activities?



What is the minimum share of sustainable investments with an environmental objective that are not aligned with the EU Taxonomy?

1%. The minimum commitment to sustainable investments is 20% which can be achieved by a range of permutations, for example 1% in sustainable investments with an environmental objective not aligned with the EU Taxonomy and 19% in socially sustainable investments or vice versa.



### What is the minimum share of socially sustainable investments?

1%. The minimum commitment to sustainable investments is 20% which can be achieved by a range of permutations, for example 1% in sustainable investments with an environmental objective not aligned with the EU Taxonomy and 19% in socially sustainable investments or vice versa.



What investments are included under "#2 Other", what is their purpose and are there any minimum environmental or social safeguards?

'#2 Other' includes cash and other liquidity instruments for which there are no minimum environmental or social safeguards.



Reference benchmarks are indexes to measure whether the financial product attains the environmental or social characteristics that they promote. Is a specific index designated as a reference benchmark to determine whether this financial product is aligned with the environmental and/or social characteristics that it promotes?

No.

How is the reference benchmark continuously aligned with each of the environmental or social characteristics promoted by the financial product?

N/A

How is the alignment of the investment strategy with the methodology of the index ensured on a continuous basis?

N/A

How does the designated index differ from a relevant broad market index?

N/A

Where can the methodology used for the calculation of the designated index be found?

N/A



Where can I find more product specific information online?

More product-specific information can be found on the website:

http://www.franklintempleton.ie/90545

# Fund Supplement for the FTGF ClearBridge Value Fund

This Supplement is dated 18 September 2023.

This Supplement contains information specific to the FTGF ClearBridge Value Fund (the "Fund"), a sub-fund of Franklin Templeton Global Funds plc. The Company is an umbrella fund with segregated liability between sub-funds. This Supplement forms part of and should be read in conjunction with the latest Base Prospectus.

Prospective investors should refer to the annex to this Supplement regarding the Fund's environmental and / or social characteristics.

**INVESTMENT OBJECTIVE AND POLICIES:** The Fund seeks to achieve long-term capital appreciation by investing principally in securities of US Issuers, which the Investment Manager believes are undervalued.

The Investment Manager follows a value discipline in selecting securities, and therefore seeks to purchase securities at large discounts to the Investment Manager's assessment of their intrinsic value. Intrinsic value, according to the Investment Manager, is the value of the issuer measured, to different extents depending on the type of company, on factors such as, but not limited to, the discounted value of its projected future free cash flows, the company's ability to earn returns on capital in excess of its cost of capital, private market values of similar companies, the value of its assets, and the costs to replicate the business. Qualitative factors, such as an assessment of the company's products, competitive positioning, strategy, industry economics and dynamics, regulatory frameworks and more, are also important. Securities may be undervalued due to uncertainty arising from the availability of accurate information, economic growth and change, changes in competitive conditions, technological change, changes in government policy or geo-political dynamics, and more. The Investment Manager takes a long-term approach to investing, generally characterised by long holding periods and low portfolio turnover. The Fund generally invests in companies with market capitalisations greater than US\$5 billion, but may invest in companies of any size.

**ENVIRONMENTAL, SOCIAL AND GOVERNANCE FACTORS:** The Investment Manager uses an established proprietary research and engagement process to determine a company's profile on environmental, social and governance ("ESG") issues. This includes generating an ESG rating, through its ESG ratings system, by assessing both quantitatively and qualitatively. This system has four rating levels: AAA, AA, A & B assigned to companies based on performance on key ESG issues (such as health & safety, gender diversity, climate risk, corporate governance risk, data security), including performance relative to the companies' industry peer set.

Companies that receive a "B" rating per the proprietary ESG rating system may be added to the Fund, though those companies will comprise a smaller percentage of the Fund relative to those rated "A" and above. Further, the Investment Manager will engage directly with those "B" rated companies brought into the Fund, on a regular basis, with the goal of improving on the material environmental and/or social attributes of those companies. This engagement will include the Investment Manager identifying areas for improvement by the relevant company, with progress monitored over time to ensure goals of both the relevant company and the Investment Manager are being met. If this engagement does not result in the necessary level of progress over a three-year time horizon, companies not meeting agreed expectations will be removed from the Fund. Further, companies that materially regress relative to stated goals, including over four consecutive quarters, will also be removed from the Fund.

How companies added to the Fund choose to allocate their capital will be an important area in the demonstration of ESG progress. Ensuring that new capital is being invested into good ESG practices is a key component of the engagement by the Investment Manager. Any new capital investment into poor ESG practices by a company subject to Investment Manager engagement, and/or a prolonged suspension of capital investment into improvement of ESG practices, will result in the relevant company being removed from the portfolio.

The Investment Manager applies a sustainability research process in considering ESG factors, including:

- Environmental factors such as a company's environmental practices, greenhouse gas emissions and energy efficiency initiatives.
- Social factors such as a company's approach to community relations, occupational safety and health, and reliability and pricing of services.
- Governance factors such as the governance structure of the company, management incentives, and our alignment (as a minority shareholder) with the management, board and other major shareholders of the company.

In addition, the Fund will not invest in:

- Companies that generate 10% or more of their turnover from the production and/or distribution
  of weapons and companies that generate any turnover from (a) banned weapons according to
  (i) The Convention of the Prohibition of the Use, Stockpiling, Production and Transfer of AntiPersonnel Mines and on their Destruction and (ii) The Convention on the Prohibition of Cluster
  Munitions and (b) weapons classed as either B- or C- weapons pursuant to the United Nations
  Biological Weapons Convention and the United Nations Chemical Weapons Convention
  respectively.
- Companies that generate 5% or more of their revenues from tobacco.

The Investment Manager applies its ESG process (as set out above) to 100% of the portfolio of the Fund in order to maintain a portfolio ESG rating higher than that of the Fund's investment universe. On a best effort basis, the Investment Manager proceeds with a formal review of alleged violations of UN Global Compact Principles <sup>160</sup>, international norms on human rights, labour rights, environment standards and anti-corruption statutes. The severity of the violation, response, frequency and nature of the involvement are considered when deciding appropriate action.

**TAXONOMY REGULATION:** The Fund promotes environmental characteristics and is classified as an Article 8 pursuant to the Sustainable Finance Disclosure Regulation ((EU) 2019/2088).

The investments underlying the Fund do not take into account the EU criteria for environmentally sustainable economic activities, including enabling or transitional activities, within the meaning of the Taxonomy Regulation at this time and, therefore, there may be zero investments whose economic activities qualify as environmentally sustainable economic activities under the Taxonomy Regulation. However, in line with its ESG methodology, the Fund may hold investments that seek to contribute to climate change mitigation and climate change adaptation.

Investors should note that the "do no significant harm" principle under Taxonomy Regulation applies only to those investments underlying the Fund that take into account the EU criteria for environmentally sustainable economic activities. The investments underlying the remaining portion of the Fund do not take into account the EU criteria for environmentally sustainable economic activities under the Taxonomy Regulation.

The Fund may invest up to 20% of its Net Asset Value in the securities of non-US Issuers. At least 51% of the Net Asset Value of the Fund will be invested in equity securities.

The Investment Manager typically sells a security when, in the Investment Manager's assessment, the security no longer appears to offer a long-term above average risk-adjusted rate of return, when a more compelling investment opportunity is found, or when the investment basis no longer applies.

The Fund may also invest in debt securities including government, corporate and short-term securities. These investments may be made both for temporary defensive purposes and, consistent with its investment objective, during periods when, or under circumstances where, the Investment Manager believes that the return on certain debt securities may equal or exceed the return on certain equity

-

<sup>&</sup>lt;sup>160</sup> The UN Global Compact is a corporate sustainability initiative and requires participating companies to produce an annual Communication on Progress ("COP") that details their work to embed the Ten Principles (the Ten Principles may be accessed using the following link: <a href="https://www.unglobalcompact.org/what-is-gc/mission/principles">https://www.unglobalcompact.org/what-is-gc/mission/principles</a>) into their strategies and operations, as well as efforts to support the societal priorities of labour, environment, human rights and anti-corruption. The COP is a visible expression of commitment to sustainability and stakeholders can view it on a participating company's profile page.

securities. The Investment Manager expects that under normal market conditions the Fund will invest no more than 25% of its total assets in long-term debt securities, that is, securities with a maturity greater than one year. Up to 10% of the Net Asset Value of the Fund may be invested in debt securities which are below Investment Grade or, if unrated by an NRSRO, deemed by the Investment Manager to be of comparable quality.

The Fund may invest in US government securities which include direct obligations of the US Treasury and obligations issued by US government agencies and instrumentalities, including securities that are supported by: (1) the full faith and credit of the United States (e.g., certificates of the GNMA); (2) the right of the issuer to borrow from the US Treasury (e.g., Federal Home Loan Bank securities); (3) the discretionary authority of the US Treasury to lend to the issuer (e.g. Fannie Mae ("FNMA") securities); and (4) solely the creditworthiness of the issuer (e.g., FHLMC securities). Neither the US government nor any of its agencies or instrumentalities guarantees the market value of the securities they issue. Therefore, the market value of such securities can be expected to fluctuate in response to changes in interest rates.

The Fund may also invest in zero coupon bonds that do not provide for cash interest payments but instead are issued at a significant discount from face value. Each year a holder of such bonds must accrue a portion of the discount as income. Because the Fund is required to pay out substantially all of its income each year, including income accrued on zero coupon bonds, the Fund may have to sell other holdings to raise cash necessary to make the payout. Because issuers of zero coupon bonds do not make periodic payments, their prices can be very volatile when market interest rates change.

The Fund may invest up to 5% of its Net Asset Value in units or shares of closed-ended investment companies that are traded on a Regulated Market. Such investments may involve the payment of substantial premiums above the net asset value of such issuers' portfolio securities and the total return on such investments will be reduced by the operating expenses and fees of such companies, including advisory fees. The Fund will invest in such funds when, in the Investment Manager's judgment, the potential benefits of such investment justify the payment of any applicable premium or sales charge. The Fund may also invest up to 5% of its Net Asset Value in units or shares of open-ended collective investment schemes within the meaning of Regulation 68(1)(e) of the UCITS Regulations that invest in any of the foregoing. The Fund may invest in certain types of derivatives, as described in the "Investment Techniques and Instruments and Financial Derivative Instruments" section of the Base Prospectus, but only for efficient portfolio management purposes.

Investors' attention is drawn to the section entitled "Further Information on the Securities in Which the Funds May Invest" in the Base Prospectus.

**BENCHMARK:** The Fund's benchmark index is the Russell 1000 Value Index (the "Benchmark"). The Fund is actively managed. The Investment Manager has discretion in selecting investments within the Fund's objective and investment policies. The Benchmark is used for performance comparison purposes. While many of the Fund's securities will be components of the Benchmark, the weightings of the holdings may differ materially from the weightings in the Benchmark. The Fund may also invest in securities that are not included in the Benchmark. The Fund's percentage exposures to sectors and industries may differ materially from those of the Benchmark.

FUND CATEGORY: Equity Fund.

**PROFILE OF A TYPICAL INVESTOR:** The Fund could be a suitable investment for investors who are looking to invest in a fund that is seeking long-term capital appreciation and who are willing to accept fluctuations (sometimes significant) in the Net Asset Value per Share of the Fund during the short term.

**PRIMARY RISKS:** The Fund's primary risks are:

- Equity Risks
- Concentration Risk
- Derivatives Risks
- Custody and Settlement Risks
- Sustainability Risk

**DERIVATIVE RISK MEASUREMENT METHODOLOGY:** Commitment approach.

**INVESTMENT MANAGER:** ClearBridge Investments, LLC.

BASE CURRENCY OF FUND: US Dollar.

#### KEY INFORMATION FOR BUYING, SELLING AND EXCHANGING SHARES: 161

Dealing Deadline: 4.00 pm in New York (Eastern Time) in the United States on the relevant

Dealing Day.

**Valuation Point:** 4.00 pm in New York (Eastern Time) in the United States.

**Settlement:** Three Business Days after the relevant Dealing Day for Share Subscriptions.

Three Business Days from receipt by the Administrator of correct redemption

documentation for Share redemptions.

**Business Day:** A day on which the New York Stock Exchange is open for normal business or

any such other day as the Directors may determine and notify in advance to

Shareholders.

**Share Class Types:** See Summary of Shares table on the following page.

**Fees & Expenses:** See Summary of Shares table on the following page.

\_

<sup>&</sup>lt;sup>161</sup> See the Base Prospectus for more detailed information.

#### **SUMMARY OF SHARES:**

|   | Class<br>A  | Class<br>B   | Class<br>C | Class<br>E | Class<br>F | Class<br>R | Class<br>T | Class<br>U | Class<br>X | Premier<br>Class | S<br>Class                               | LM<br>Class |
|---|---|--|------------|------------|------------|------------|------------|------------|------------|------------------|--|-------------|
| Accumulating Share Classes                                      | Yes   | Yes  | Yes        | Yes        | Yes        | Yes        | Yes        | Yes        | Yes        | Yes              | No                                       | Yes         |
| Distributing Share<br>Classes (other than<br>Plus (e) and Plus) | Yes   | Yes  | Yes        | Yes        | Yes        | Yes        | Yes        | Yes        | Yes        | Yes              | No                                       | Yes         |
| Frequency of<br>Dividend<br>Declarations                        | Daily, monthly, quarterly, semi-annually, annually  |  |            |            |            |            |            |            |            |                  |  |             |
| Distributing Plus (e)<br>Share Classes                          | Yes   | No   | No         | Yes              | No                                       | Yes         |
| Distributing Plus<br>Share Classes                              | Yes   | No   | No         | Yes              | No                                       | Yes         |
| Frequency of<br>Dividend<br>Declarations                        |   | Monthly  | , quarter  | y, semi-a  | nnually a  | nd annua   | lly.       |            |            | 1                |  |             |
| FEES & EXPI   | ENSES   |  |            |            |            |            |            |            |            |                  |  |             |
| Initial Sales Charge  | 5.00%   | None   | None       | 2.50%      | None       | None       | None       | None       | None       | None             | N/A                                      | None        |
| Contingent Deferred<br>Sales Charges                            | None  | 5.00%  | 1.00%      | None       | None       | None       | 3.00%      | None       | None       | None             | N/A                                      | None        |
| Annual Management<br>Fee  | 1.35%   | 1.85%  | 1.85%      | 2.10%      | 1.10%      | 0.85%      | 1.35%      | 0.525%     | 0.675%     | 0.675%           | N/A                                      | None        |
| Annual Shareholder<br>Services Fee                              | 0.35%   | 0.35%  | 0.35%      | 0.35%      | None       | 0.35%      | 0.35%      | None       | 0.35%      | None             | N/A                                      | None        |
| Annual Supplemental<br>Distribution Fee                         | None  | None   | None       | None       | None       | None       | 1.00%      | None       | None       | None             | None                                     | None        |
| Annual Administration and Depositary Fee                        | 0.15%   | 0.15%  | 0.15%      | 0.15%      | 0.15%      | 0.15%      | 0.15%      | 0.15%      | 0.15%      | 0.15%            | N/A                                      | 0.15%       |
| OTHER INFO  | RMATIO  | N  |            |            |            |            |            | •          |            |                  | t en |             |
| Currency<br>Denominations                                       |   | US Dollars (US\$); Euro (€); Pound Sterling (GBP); Singapore Dollars (SGD); Australian Dollars (AUD); Swiss Francs (CHF); Japanese Yen (JPY); Norwegian Kroner (NOK); Swedish Kronor (SEK); Hong Kong Dollars (HKD); Canadian Dollars (CAD); offshore Chinese renminbi (CNH); New Zealand Dollars (NZD); Korean Won (KRW); Polish Zloty (PLN); South African Rand (ZAR); Hungarian Forint (HUF); Czech Koruna (CZK).  Share classes in the currencies other than the Base Currency are available in unhedged or hedged versions. Some share class letter types are not available in every currency variation – see Schedule IX of the Base Prospectus for details. |            |            |            |            |            |            |            |                  |  |             |
| Minimum<br>Subscription<br>Amounts                              | Please refer to Schedule IX of the Base Prospectus.   |  |            |            |            |            |            |            |            |                  |  |             |
| Share Class<br>Eligibility &<br>Restrictions                    | Please refer to Schedule V of the Base Prospectus.  |  |            |            |            |            |            |            |            |                  |  |             |
| Initial Offer Period  | The initial offer period for each new and/or unlaunched Share Class shall begin at 9.00 am (Irish time) on 19 September 2023 and shall end at 4.00 pm (Irish time) on 18 March 2024 or such other date as the Directors may determine, in accordance with the requirements of the Central Bank. |  |            |            |            |            |            |            |            |                  |  |             |
| Initial Offer Price   | Please refer to the section of the Base Prospectus entitled "Administration of the Company – Minimum Subscription Amounts and Initial Offer Prices".  |  |            |            |            |            |            |            |            |                  |  |             |

Product name: FTGF ClearBridge Value Fund Legal entity identifier: 5493000ZGGIQZ97B7W66

### Environmental and/or social characteristics

Sustainable **investment** means an investment in an economic activity that contributes to an environmental or social objective, provided that the investment does not significantly harm any environmental or social objective and that the investee companies follow good governance practices.

system laid down in Regulation (EU) 2020/852, establishing a list of environmentally sustainable economic activities. That Regulation does not lay down a list of socially sustainable economic activities. Sustainable investments with an environmental objective might be aligned with the Taxonomy or not.

The **EU Taxonomy** is a classification

| Does this financial product have a sustance relevant, the percentage figure represents the minimal Yes   | ainable investment objective? [tick and fill in as um commitment to sustainable investments]  No  |
|--|---|
| It will make a minimum of sustainable investments with an environmental objective:%  in economic activities that qualify as environmentally sustainable under the EU Taxonomy  in economic activities that do not qualify as environmentally sustainable under the EU Taxonomy | It promotes Environmental/Social (E/S) characteristics and while it does not have as its objective a sustainable investment, it will have a minimum proportion of 5% of sustainable investments  with an environmental objective in economic activities that qualify as environmentally sustainable under the EU Taxonomy  X with an environmental objective in economic activities that do not qualify as environmentally sustainable under the EU Taxonomy  X with a social objective |
| It will make a minimum of sustainable investments with a social objective:%  | It promotes E/S characteristics, but will not make any sustainable investments  |

# What environmental and/or social characteristics are promoted by this financial product?

The environmental and/or social characteristics promoted by the Fund are:

- investment in companies with greenhouse gas (GHG) intensity and emissions reduction targets;
- engagement with companies to encourage them to align their business models, set emission reduction targets and disclose their climate change strategies; and
- key Environmental, Social and Governance (ESG) characteristics deemed material to the specific company and the industry in which the company operates which include, but are not limited to, health and safety, gender diversity and climate risk

"Promotion" of environmental and social characteristics forms two overlapping elements of the Fund's ESG approach: (i) integrating ESG analysis into fundamental research and portfolio construction; and (ii) using engagements with companies and proxy voting to manage risk and drive positive change. For this strategy, companies with a weaker ESG rating (i.e. companies rated "B" as per the Investment Manager's proprietary rating) are limited to 15% of the portfolio.

No reference benchmark has been designated for the purpose of attaining the environmental or social characteristics promoted by the Fund.



Sustainability indicators measure how the environmental or social characteristics promoted by the financial product are attained.

Principal adverse impacts are the most significant negative impacts of investment decisions on sustainability factors relating to environmental, social and employee matters, respect for human rights, anticorruption and antibribery matters.

#### What sustainability indicators are used to measure the attainment of each of the environmental or social characteristics promoted by this financial product?

The sustainability indicators used to measure the attainment of each of the environmental or social characteristics promoted by the Fund are:

- all Principal Advserse Impact (PAI) indicators which are material to the company being rated, specifically PAI #1 (GHG Emissions), PAI #2 (Carbon Footprint), PAI #3 (GHG Intensity), PAI #10 (Violations of UN Global Compact and OECD Guidelines), PAI #13 (Board Gender Diversity) and PAI #14 (Exposure to Controversial Weapons);
- the percentage of the portfolio rated B under the Investment Manager's proprietary ESG rating;
- proprietary methodologies to assess the progress of the Investment Manager's ESG engagement meetings; and
- the proportion of companies that have set, and have committed to set, science-based targets for greenhouse gas emissions reductions.

# What are the objectives of the sustainable investments that the financial product partially intends to make and how does the sustainable investment contribute to such objectives?

The sustainable investments made by the Fund are in equity securities issued by companies which contribute to one of the following:

- through their products and services, to any one or more of the environmental or social objectives of the UN Sustainable Development Goals (SDGs) and their underlying targets and indicators determined through the Investment Manager's assessment for contribution; or
- GHG intensity and emissions reduction targets across a firm's economic activities determined through a third party verified decarbonization target aligned to the Paris Agreement. Issuers are monitored for progress against targets through our engagement process.

In addition to contributing to one of the environmental or social objectives listed above, companies must go through a proprietary good governance evaluation and must pass the Do No Significant Harm (DNSH) criteria as further detailed below.

#### How do the sustainable investments that the financial product partially intends to make, not cause significant harm to any environmental or social sustainable investment objective?

The Investment Manager uses a combination of third party severe risk controversy scores, third party global norms based screening including UN Global Compact (UNGC) compliance, PAI\* consideration and other material environmental, social, and governance factors, which are embedded in the Investment Manager's fundamental research and proprietary ESG ratings process, which includes a good governance evaluation, to review if investments cause significant harm to any sustainable investment objective.

Additionally, the Investment Manager uses its engagement process to identify best in class securities.

\*The PAIs taken into consideration are dependent on the Investment Manager's proprietary ESG materiality assessment by sub-sector which is applied during its ESG rating process or on data availability.

— How have the indicators for adverse impacts on sustainability factors been taken into account?

All PAIs which are material to the company being rated are considered as part of the Investment Manager's ESG rating which is applied as part of the security selection process, as further detailed below.

The manner in which PAIs are considered and taken into account is set out in further detail below.

 How are the sustainable investments aligned with the OECD Guidelines for Multinational Enterprises and the UN Guiding Principles on Business and Human Rights? Details:

The Investment Manager supports the principles of the UNGC. Therefore, the Fund does not invest in companies that violate any of the ten principles in each of the four areas (human rights, labor, environment, and anti-corruption) of the UNGC.

The Investment Manager uses a third-party data provider to monitor compliance with UNGC principles. In instances where there are discrepancies or disagreements between the Investment Manager's research and the provider's assessment of a specific controversy, the Investment Manager, along with the compliance team and the sector or portfolio analyst will engage the company on the issue. If the Investment Manager reaches consensus that the company has taken the necessary steps to address the controversy, or has effectively remediated the issue, the Investment Manager must provide a detailed explanation for why the company can continue to be invested in.

To ensure sustainable investments are aligned with the OECD guidelines, the Investment Manager uses a third-party provider as a best effort to monitor compliance and potential violations.

The EU Taxonomy sets out a "do not significant harm" principle by which Taxonomy-aligned investments should not significantly harm EU Taxonomy objectives and is accompanied by specific EU criteria.

The "do no significant harm" principle applies only to those investments underlying the financial product that take into account the EU criteria for environmentally sustainable economic activities. The investments underlying the remaining portion of this financial product do not take into account the EU criteria for environmentally sustainable economic activities.

Any other sustainable investments must also not significantly harm any environmental or social objectives.



# Does this financial product consider principal adverse impacts on sustainability factors?

Yes.

All PAIs which are material to the company being rated are considered as part of the Investment Manager's ESG rating which is applied as part of the security selection process, specifically:

#### PAI #1 (GHG Emissions), PAI #2 (Carbon Footprint), PAI #3 (GHG Intensity) -

- The Investment Manager assesses the specific climate-related risks and opportunities faced by individual companies as part of its stock selection process, which integrates these considerations, among other environmental, social and governance considerations;
- While the Investment Manager assesses each sector on a specific set of criteria that is pertinent to its business operations, the assessment generally includes careful consideration of climaterelated factors such as: the regulatory/policy environment; the geographic location of assets and operations; the ability to pass on costs to customers; technology alternatives and advancements; changing customer preferences; commodity prices; future capital expenditure and R&D plans; long-term business strategy; overall quality of the management team; and other factors; and
- The Investment Manager uses MSCI Carbon Portfolio Analytics to assess exposure to companies with fossil fuel reserves. The Investment Manager conducts carbon intensity analysis on the firm's investments in aggregate to understand the carbon intensity of the firm's total assets relative to the global equity markets. The Investment Manager can also conduct analysis on carbon intensity at the portfolio level.

#### PAI #10 (Violation of UNGC / OECD Guidelines)

 Please refer to "How are the sustainable investments aligned with the OECD Guidelines for Multinational Enterprises and the UN Guiding Principles on Business and Human Rights?".

#### PAI #13 (Board gender diversity)

• The Investment Manager uses third-party data for board gender diversity monitoring. Further, the Investment Manager has a provision in its Proxy Voting Policy to vote against the nominating committee members and chair if the company does not have at least one female board director. The Investment Manager also has Diversity, Equality and Inclusion as a component of its ESG analysis and rating, as well as a firm-wide theme for company engagement.

#### PAI #14 (Exposure to controversial weapons)

The Fund does not invest in companies that generate any turnover from (a) banned weapons according to (i) The Convention of the Prohibition of the Use, Stockpiling, Production and Transfer of Anti-Personnel Mines and on their Destruction and (ii) The Convention on the Prohibition of Cluster Munitions and (b) weapons classed as either B- or C- weapons pursuant to the United Nations Biological Weapons Convention and the United Nations Chemical Weapons Convention respectively.



#### What investment strategy does this financial product follow?

The Fund seeks to achieve long-term capital appreciation by investing principally in securities of US issuers which the Investment Manager believes are undervalued. The Investment Manager follows a value discipline in selecting securities, and therefore seeks to purchase securities at large discounts to the Investment Manager's assessment of their intrinsic value. The Investment Manager takes a long-term approach to investing, generally characterised by long holding periods and low portfolio turnover. The Fund generally invests in companies with market capitalisations greater than US\$5 billion, but may invest in companies of any size.

In selecting securities for investment by the Fund, the Investment Manager uses an established proprietary research and engagement process to determine a company's profile on environmental, social and governance ("ESG") issues. This includes generating an ESG rating, through its proprietary ESG ratings system. This system has four rating levels: AAA, AA, A & B assigned to companies based on performance on key ESG issues (such as health & safety, gender diversity, climate risk, corporate governance risk, data security), including performance relative to the companies' industry peer set.

Companies that receive a "B" rating per the proprietary ESG rating system may be invested in by the Fund, though those companies will comprise a smaller percentage of the Fund relative to those rated "A" and above. Further, the Investment Manager will engage directly with those "B" rated companies invested in by the Fund, on a regular basis, with the goal of improving on the material environmental and/or social attributes of those companies. This engagement will include the Investment Manager identifying areas for improvement by the relevant company, with progress monitored over time to ensure goals of both the relevant company and the Investment Manager are being met. If this engagement does not result in the necessary level of progress over a three-year time horizon, companies not meeting agreed expectations will be removed from the Fund. Further, companies that materially regress relative to stated goals, including over four consecutive quarters, will also be removed from the Fund.

The Investment Manager applies a sustainability research process in considering ESG factors, including:

- Environmental factors such as a company's environmental practices, GHG emissions and energy efficiency initiatives;
- Social factors such as a company's approach to community relations, occupational safety and health, and reliability and pricing of services; and
- Governance factors such as the governance structure of the company, management incentives, and our alignment (as a minority shareholder) with the management, board and other major shareholders of the company.

The investment strategy guides investment decisions based on factors such as investment objectives and risk tolerance.

Good governance practices include sound management structures, employee relations, remuneration of staff and tax compliance.



Asset allocation describes the share of investments in specific assets.

On a best effort basis, the Investment Manager proceeds with a formal review of alleged violations of the UNGC, international norms on human rights, labour rights, environment standards and anti-corruption statutes. The severity of the violation, response, frequency and nature of the involvement are considered when deciding appropriate action. Further, the Investment Manager's compliance team maintains an list of UNGC violators of the MSCI universe and monitors the list on an ongoing basis.

What are the binding elements of the investment strategy used to select the investments to attain each of the environmental or social characteristics promoted by this financial product?

The Investment Manager applies the ESG process as set out above to at least 90% of the Fund's portfolio.

The Fund will not invest in:

- companies that generate 10% or more of their turnover from the production and/or distribution of weapons and companies that generate any turnover from (a) banned weapons according to (i) The Convention of the Prohibition of the Use, Stockpiling, Production and Transfer of Anti-Personnel Mines and on their Destruction and (ii) The Convention on the Prohibition of Cluster Munitions and (b) weapons classed as either B- or C- weapons pursuant to the United Nations Biological Weapons Convention and the United Nations Chemical Weapons Convention respectively; or
- o companies that generate 5% or more of their revenues from tobacco.

No more than 15% of the Fund's portfolio can be in B-rated companies per the Investment Manager's proprietary ESG rating system.

The Fund does not invest in companies that violate one or several of the ten principles under the four areas covered by UNGC (human rights, labour, environment and anti-corruption).

The Fund will maintain a proportion of sustainable investment above the minimum specified (5%).

The Investment Manager engages with companies that receive a "B" rating as per the Investment Manager's proprietary rating. If this engagement does not result in the necessary level of progress over a three-year time horizon, companies not meeting agreed expectations will be removed from the Fund.

What is the committed minimum rate to reduce the scope of the investments considered prior to the application of that investment strategy?

There is no committed minimum rate to reduce the scope of the investments considered prior to the application of the investment strategy.

What is the policy to assess good governance practices of the investee companies?

The Investment Manager has guidelines for assessing governance whereby the Investment Manager uses the ClearBridge ESG Ratings Manager, a proprietary platform for building and internally sharing ClearBridge ESG ratings and their rationales. Companies below a certain score within the ClearBridge's ESG rating's governance score, are deemed to have weak governance and paired with explanatory commentary. Such companies are likely subject to engagement on identified area(s) of weak governance.

The Fund will invest in companies with good governance, based on due diligence and analysis. The Investment Manager will leverage engagement to communicate best practices and continually seek improvement.

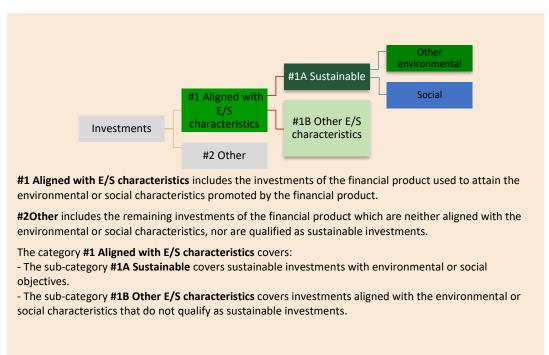
#### What is the asset allocation planned for this financial product?

The Investment Manager employs a binding proprietary ESG methodology which is applied to at least 90% of the Fund's portfolio. The remaining portion (<10%) of the portfolio is not aligned with the promoted characteristics and consists of liquid assets (ancillary liquid assets, bank deposits, money market instruments and money market funds).

Taxonomy-aligned activities are expressed as a share of:

- turnover reflecting the share of revenue from green activities of investee companies
- capital
  expenditure
  (CapEx) showing
  the green
  investments made
  by investee
  companies, e.g. for
  a transition to a
  green economy.
- operational expenditure (OpEx) reflecting green operational activities of investee companies.

Out of the Fund's portfolio segment which is aligned with the promoted environmental and/or social characteristics, the Fund undertakes a further commitment to invest a minimum of 5% of its portfolio to sustainable investments, with the portion of investments aligned with environmental and/or social characteristics.



How does the use of derivatives attain the environmental or social characteristics promoted by the financial product?

The Fund may invest in certain types of derivatives for investment purposes or efficient portfolio management purposes, but these do not attain the environmental or social characteristics of the Fund.



To what minimum extent are sustainable investments with an environmental objective aligned with the EU Taxonomy?

0%

|   |      | h the EU Taxono | st in rossii gas and/or nuclear energy related.<br><sup>162</sup> ? |
|---|------|-----------------|---|
|   | Yes: |                 |   |
|   |      | In fossil gas   | In nuclear energy   |
| X | No   |                 |   |

<sup>&</sup>lt;sup>162</sup> Fossil gas and/or nuclear related activities will only comply with the EU Taxonomy where they contribute to limiting climate change ("climate change mitigation") and do not significantly harm any EU Taxonomy objective - see explanatory note in the left hand margin. The full criteria for fossil gas and nuclear energy economic activities that comply with the EU Taxonomy are laid down in Commission Delegated Regulation (EU) 2022/1214.

To comply with the EU Taxonomy, the criteria for fossil gas include limitations on emissions and switching to renewable power or low-carbon fuels by the end of 2035. For nuclear energy, the criteria include comprehensive safety and waste management rules. **Enabling activities** directly enable


Enabling activities directly enable other activities to make a substantial contribution to an environmental objective.

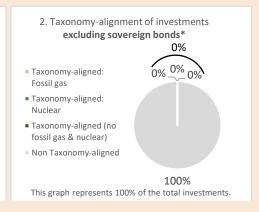
Transitional activities are activities for which low-carbon

activities are
activities for which
low-carbon
alternatives are not
yet available and
among others have
greenhouse gas
emission levels
corresponding to
the best
performance.

are sustainable investments with an environmental objective that do not take into account the criteria for environmentally sustainable economic activities under the EU Taxonomy.

The two graphs below show in green the minimum percentage of investments that are aligned with the EU Taxonomy. As there is no appropriate methodology to determine the Taxonomy-alignment of sovereign bonds\*, the first graph shows the Taxonomy alignment in relation to all the investments of the financial product including sovereign bonds, while the second graph shows the Taxonomy alignment only in relation to the investments of the financial product other than sovereign bonds.





- \* For the purpose of these graphs, 'sovereign bonds' consist of all sovereign exposures
- What is the minimum share of investments in transitional and enabling activities?



What is the minimum share of sustainable investments with an environmental objective that are not aligned with the EU Taxonomy?

1%. The minimum commitment to sustainable investments is 5% which can be achieved by a range of permutations, for example 1% in sustainable investments with an environmental objective not aligned with the EU Taxonomy and 4% in socially sustainable investments or vice versa.



#### What is the minimum share of socially sustainable investments?

1%. The minimum commitment to sustainable investments is 5% which can be achieved by a range of permutations, for example 1% in sustainable investments with an environmental objective not aligned with the EU Taxonomy and 4% in socially sustainable investments or vice versa.



What investments are included under "#2 Other", what is their purpose and are there any minimum environmental or social safeguards?

'#2 Other' includes cash and other liquidity instruments for which there are no minimum environmental or social safeguards.



Is a specific index designated as a reference benchmark to determine whether this financial product is aligned with the environmental and/or social characteristics that it promotes?

No.

Reference benchmarks are indexes to measure whether the financial product attains the environmental or social characteristics that they promote. How is the reference benchmark continuously aligned with each of the environmental or social characteristics promoted by the financial product?

N/A

How is the alignment of the investment strategy with the methodology of the index ensured on a continuous basis?

N/A

How does the designated index differ from a relevant broad market index?

N/A

Where can the methodology used for the calculation of the designated index be found?

N/A



Where can I find more product specific information online?

More product-specific information can be found on the website:

http://www.franklintempleton.ie/90142

### Fund Supplement for the Legg Mason Emerging Markets Select Equity Fund

This Supplement is dated 21 February 2023.

This Supplement contains information specific to the Legg Mason Emerging Markets Select Equity Fund (the "Fund"), a sub-fund of Franklin Templeton Global Funds plc. The Company is an umbrella fund with segregated liability between sub-funds. This Supplement forms part of and should be read in conjunction with the latest Base Prospectus.

This Fund is closed to new subscriptions (including conversions into the Fund) and is in the process of being terminated.

**INVESTMENT OBJECTIVE AND POLICIES:** The Fund seeks to achieve long-term capital appreciation.

The Fund invests at least 70% of its Net Asset Value in equity securities (including common stocks and preferred shares) of companies whose seat, registered office or principal activities are in Emerging Market Countries and that are listed or traded on Regulated Markets. The Investment Manager will invest across a range of industries within a diversified group of Emerging Market Countries and less developed countries without any limits on the market capitalisation of companies. The Investment Manager expects that the Fund will typically hold between 50 to 70 securities in its portfolio at any one time, though the Fund may hold fewer than 50 securities and more than 70 securities if deemed in the best interests of the Fund by the Investment Manager.

Up to 30% of the Fund's Net Asset Value may be invested in: equity securities issued by issuers located in countries other than Emerging Market Countries; debt securities issued or guaranteed by national governments, their agencies, instrumentalities and political sub-divisions that are rated at the time of purchase at least Investment Grade; corporate debt securities (including convertible and non-convertible securities) that are rated Investment Grade at the time of purchase such as freely transferable promissory notes, debentures, commercial paper, certificates of deposit, bankers acceptances issued by industrial, utility, financial, commercial banking or bank holding company organisations; and mortgage-backed or asset-backed securities. In the event that the rating of a debt security is downgraded after its purchase by the Fund, the Fund may continue to hold such security if the Investment Manager determines that doing so is in the best interests of the Fund and is consistent with the Fund's investment objective. A maximum of 10% of the Fund's Net Asset Value may be invested in units or shares of other collective investment schemes within the meaning of Regulation 68(1)(e) of the UCITS Regulations.

The Fund may have exposure to China "A" shares indirectly via investments in other collective investment schemes that invest primarily in China "A" shares, structured notes, participation notes, equity-linked notes and similar financial instruments where the underlying assets consists of securities issued by companies quoted on Regulated Markets in China, and/or the performance of which is linked to the performance of securities issued by companies quoted on Regulated Markets in China. Only participation notes and structured notes which are unleveraged, securitised and capable of free sale and transfer to other investors and which are purchased through recognised regulated dealers are deemed to be transferable securities which are traded on Regulated Markets. The Fund may also have exposure to Russian securities via direct investment in equity securities that are listed or traded on level 1 or level 2 of the RTS stock exchange or MICEX and indirectly by for example ADRs, GDRs and equity linked-notes. The aggregate exposure to Russian securities and China "A" shares will not exceed 40%. of the Fund's Net Asset Value.

Assets of the Fund may be denominated in currencies other than the Base Currency of the Fund. Therefore, the Fund may be exposed to currency risk due to fluctuations in the exchange rate between such other currencies and the US Dollar. The Investment Manager will not use financial derivative instruments and therefore will not try to mitigate this currency risk.

Due to the investment policies of the Fund, this Fund may have particularly volatile performance.

Investors should note that an investment in the Fund should not constitute a substantial proportion of an investment portfolio and may not be appropriate for all investors.

Investors' attention is drawn to the section entitled "Further Information on the Securities in Which the Funds May Invest" in the Base Prospectus.

FUND CATEGORY: Equity Fund.

**PROFILE OF A TYPICAL INVESTOR:** The Fund could be a suitable investment for investors who are looking to invest in a fund that is seeking long-term capital appreciation and who are willing to accept fluctuations (sometimes significant) in the Net Asset Value per Share of the Fund during the short term.

**DERIVATIVE RISK MEASUREMENT METHODOLOGY:** Commitment approach.

**BASE CURRENCY OF FUND: US Dollar** 

#### KEY INFORMATION FOR BUYING, SELLING AND EXCHANGING SHARES: 163

Dealing Deadline: 4.00 pm in New York (Eastern Time) in the United States on the relevant

Dealing Day.

Valuation Point: 4.00 pm in New York (Eastern Time) in the United States.

**Settlement:** Five Business Days after the relevant Dealing Day for Share subscriptions.

Five Business Days from receipt by the Administrator of correct redemption

documentation for Share redemptions.

**Business Day:** A day on which the New York Stock Exchange is open for normal business or

any such other day as the Directors may determine and notify in advance to

Shareholders.

**Share Class Types:** See Summary of Shares table on the following page.

**Fees & Expenses:** See Summary of Shares table on the following page.

\_

<sup>&</sup>lt;sup>163</sup> See the Base Prospectus for more detailed information.

#### **SUMMARY OF SHARES:**

| SHARE CLASS   | ES AVAILA   | ABLE   |            |            |            |            |            |                  |            |             |  |  |
|---|---|--|------------|------------|------------|------------|------------|------------------|------------|-------------|--|--|
|   | Class<br>A  | Class<br>B   | Class<br>C | Class<br>E | Class<br>F | Class<br>R | Class<br>X | Premier<br>Class | S<br>Class | LM<br>Class |  |  |
| Accumulating<br>Share Classes   | Yes   | No   | No         | No         | No         | No         | No         | Yes              | No         | Yes         |  |  |
| Distributing<br>Share Classes<br>(other than<br>Plus (e) and<br>Plus) | Yes   | No   | No         | No         | No         | No         | No         | Yes              | No         | Yes         |  |  |
| Frequency of Dividend Declarations                                    | Daily, mo   | Daily, monthly, quarterly, semi-annually and annually. |            |            |            |            |            |                  |            |             |  |  |
| Distributing<br>Plus (e) Share<br>lasses                              | Yes   | No   | No         | No         | No         | No         | No         | Yes              | No         | Yes         |  |  |
| Distributing<br>Plus Share<br>Classes                                 | Yes   | No   | No         | No         | No         | No         | No         | Yes              | No         | Yes         |  |  |
| Frequency of Dividend Declarations                                    | Monthly.  |  |            |            |            |            |            |                  |            |             |  |  |
| FEES & EXPEN  | SES   |  |            |            |            |            |            |                  |            |             |  |  |
| Initial Sales<br>Charge   | 5.00%   | N/A  | N/A        | N/A        | N/A        | N/A        | N/A        | None             | N/A        | None        |  |  |
| Contingent<br>Deferred<br>Sales Charges                               | None  | N/A  | N/A        | N/A        | N/A        | N/A        | N/A        | None             | N/A        | None        |  |  |
| Annual<br>Management<br>Fee   | 1.45%   | N/A  | N/A        | N/A        | N/A        | N/A        | N/A        | 0.95%            | N/A        | None        |  |  |
| Annual<br>Shareholder<br>Services Fee                                 | 0.35%   | N/A  | N/A        | N/A        | N/A        | N/A        | N/A        | None             | N/A        | None        |  |  |
| Annual<br>Administration<br>and<br>Depositary<br>Fee                  | 0.15%   | N/A  | N/A        | N/A        | N/A        | N/A        | N/A        | 0.15%            | N/A        | 0.15%       |  |  |
| OTHER INFORM  | MATION  |  |            |            |            |            |            |                  |            |             |  |  |
| Currency<br>Denominations   | US Dollars (US\$); Euro (€); Pound Sterling (GBP); Singapore Dollars (SGD); Australian Dollars (AUD); Swiss Francs (CHF); Japanese Yen (JPY); Norwegian Kroner (NOK); Swedish Kronor (SEK); Hong Kong Dollars (HKD): Canadian Dollars (CAD): offshore Chinese renminbi (CNH): New Zealand Dollars (NZD): Korean Won |  |            |            |            |            |            |                  |            |             |  |  |
| Minimum<br>Subscription<br>Amounts                                    | Please re   | Please refer to Schedule IX of the Base Prospectus.    |            |            |            |            |            |                  |            |             |  |  |
| Share Class<br>Eligibility &<br>Restrictions                          | Please re   | Please refer to Schedule V of the Base Prospectus.     |            |            |            |            |            |                  |            |             |  |  |

### Fund Supplement for the Legg Mason Japan Equity Fund

This Supplement is dated 21 February 2023.

This Supplement contains information specific to the Legg Mason Japan Equity Fund (the "Fund"), a sub-fund of Franklin Templeton Global Funds plc. The Company is an umbrella fund with segregated liability between sub-funds. This Supplement forms part of and should be read in conjunction with the latest Base Prospectus.

This Fund is closed to new subscriptions (including conversions into the Fund) and is in the process of being terminated.

**INVESTMENT OBJECTIVE AND POLICIES:** The Fund seeks to achieve long-term capital appreciation.

The Fund invests at least 70% of its Net Asset Value in equity securities that are listed or traded on a Regulated Market, issued by companies that have their seat or registered office in or that conduct the predominant portion of their activities in Japan ("Japanese Companies"), and considered by the Manager to have favourable growth prospects. The Investment Manager will invest without any market capitalisation limitations in equity securities of Japanese companies in a range of industries. While the Fund will invest at least 70% of its Net Asset Value in equity securities of Japanese Companies, the Manager may invest up to 30% of the Fund's Net Asset Value in equity securities of non-Japanese Companies; debt securities issued or guaranteed by national governments, their agencies, instrumentalities and political sub-divisions that are rated Investment Grade at the time of purchase; corporate debt securities (including convertible and non-convertible securities) that are rated Investment Grade at the time of purchase, such as freely transferable promissory notes, debentures, commercial paper, certificates of deposit, bankers acceptances issued by industrial, utility, financial commercial banking or bank holding company organisations; mortgage-backed or asset-backed securities; and warrants. A maximum of 10% of the Fund's Net Asset Value may be invested in units or shares of other collective investment schemes within the meaning of Regulation 68(1)(e) of the UCITS Regulations. A maximum of 10% of the Fund's Net Asset Value may be invested in transferable securities or money market instruments not listed or traded on a Regulated Market.

Up to 30% of the Net Asset Value of the Fund may be invested in investments denominated in currencies other than the Base Currency of the Fund. Therefore, the Fund may be exposed to currency risk due to fluctuations in the exchange rate between such other currencies and the Yen. The Fund's Manager may or may not try to mitigate this risk by using various hedging strategies through the use of financial derivative instruments.

Investors should note that an investment in the Fund should not constitute a substantial proportion of an investment portfolio and may not be appropriate for all investors.

Investors' attention is drawn to the section entitled "Further Information on the Securities in Which the Funds May Invest" in the Base Prospectus.

**FUND CATEGORY:** Equity Fund.

**PROFILE OF A TYPICAL INVESTOR:** The Fund could be a suitable investment for investors who are looking to invest in a fund that is seeking long-term capital appreciation and who are willing to accept fluctuations (sometimes significant) in the Net Asset Value per Share of the Fund during the short term.

**DERIVATIVE RISK MEASUREMENT METHODOLOGY:** Commitment approach.

BASE CURRENCY OF FUND: Japanese Yen.

#### KEY INFORMATION FOR BUYING, SELLING AND EXCHANGING SHARES: 164

Dealing Deadline: 4.00 pm in New York (Eastern Time) in the United States on the relevant

Dealing Day.

Valuation Point: 4.00 pm in New York (Eastern Time) in the United States.

**Settlement:** Three Business Days after the relevant Dealing Day for Share subscriptions.

Three Business Days from receipt by the Administrator of correct redemption

documentation for Share redemptions.

Business Day: A day on which retail banks in Dublin and Tokyo are open for normal banking

business or any such other day as the Directors may determine and notify in

advance to Shareholders.

**Share Class Types:** See Summary of Shares table on the following page.

**Fees & Expenses:** See Summary of Shares table on the following page.

<sup>164</sup> See the Base Prospectus for more detailed information.

#### **SUMMARY OF SHARES:**

| SHARE CLASSES AVAIL  | .ABLE  |   |            |            |            |            |            |                  |            |             |
|--|--|---|------------|------------|------------|------------|------------|------------------|------------|-------------|
|  | Class<br>A   | Class<br>B  | Class<br>C | Class<br>E | Class<br>F | Class<br>R | Class<br>X | Premier<br>Class | S<br>Class | LM<br>Class |
| Accumulating Share Classes   | Yes  | No  | No         | No         | No         | No         | No         | Yes              | No         | Yes         |
| Distributing Share<br>Classes<br>(other than Plus (e) and<br>Plus) | Yes  | No  | No         | No         | No         | No         | No         | Yes              | No         | Yes         |
| Frequency of Dividend Declarations                                 | Daily, monthly, quarterly, semi-annually and annually.   |   |            |            |            |            |            |                  |            |             |
| Distributing Plus (e)<br>Share Classes                             | Yes  | No  | No         | No         | No         | No         | No         | Yes              | No         | Yes         |
| Distributing Plus Share<br>Classes                                 | Yes  | No  | No         | No         | No         | No         | No         | Yes              | No         | Yes         |
| Frequency of Dividend Declarations                                 | Monthly  |   |            |            |            |            |            |                  |            |             |
| FEES & EXPENSES  |  |   |            |            |            |            |            |                  |            |             |
| Initial Sales Charge   | 5.00%  | N/A   | N/A        | N/A        | N/A        | N/A        | N/A        | None             | N/A        | None        |
| Contingent Deferred Sales Charges                                  | None   | N/A   | N/A        | N/A        | N/A        | N/A        | N/A        | None             | N/A        | None        |
| Annual Management<br>Fee   | 1.20%  | N/A   | N/A        | N/A        | N/A        | N/A        | N/A        | 0.70%            | N/A        | None        |
| Annual Shareholder<br>Services Fee                                 | 0.35%  | N/A   | N/A        | N/A        | N/A        | N/A        | N/A        | None             | N/A        | None        |
| Annual Administration and Depositary Fee                           | 0.15%  | N/A   | N/A        | N/A        | N/A        | N/A        | N/A        | 0.15%            | N/A        | 0.15%       |
| OTHER INFORMATION  |  |   |            |            |            |            |            |                  |            |             |
| Currency Denominations   | US Dollars (US\$); Euro (€); Pound Sterling (GBP); Singapore Dollars (SGD); Australian Dollars (AUD); Swiss Francs (CHF); Japanese Yen (JPY); Norwegian Kroner (NOK); Swedish Kronor (SEK); Hong Kong Dollars (HKD); Canadian Dollars (CAD); offshore Chinese renminbi (CNH); New Zealand Dollars (NZD); Korean Won (KRW); Polish Zloty (PLN).  Share classes in the currencies other than the Base Currency are available in unhedged or hedged versions. |   |            |            |            |            |            |                  |            |             |
| Minimum Subscription<br>Amounts                                    | Please r   | Please refer to Schedule IX of the Base Prospectus. |            |            |            |            |            |                  |            |             |
| Share Class Eligibility & Restrictions                             | Please r   | Please refer to Schedule V of the Base Prospectus.  |            |            |            |            |            |                  |            |             |

| GRANDFATHERED SHARE CLASSES                               |             |             |             |             |             |  |  |  |  |
|---|-------------|-------------|-------------|-------------|-------------|--|--|--|--|
|   | Class<br>GA | Class<br>GA | Class<br>GA | Class<br>GE | Class<br>GE |  |  |  |  |
| Accumulating Share Classes                                | Yes         | Yes         | Yes         | Yes         | Yes         |  |  |  |  |
| Distributing Share Classes (other than Plus (e) and Plus) | No          | No          | Yes         | No          | No          |  |  |  |  |
| Frequency of Dividend Declarations                        | Annual.     | Annual.     |             |             |             |  |  |  |  |
| Currency Denomination                                     | ¥           | US\$        | €           | ¥           | €           |  |  |  |  |
| FEES & EXPENSES   |             |             |             |             |             |  |  |  |  |
| Initial Sales Charge                                      | None        | None        | None        | None        | None        |  |  |  |  |
| Contingent Deferred Sales<br>Charges                      | None        | None        | None        | None        | None        |  |  |  |  |
| Annual Management Fee                                     | 1.42%       | 1.42%       | 1.42%       | 2.17%       | 2.17%       |  |  |  |  |
| Annual Shareholder Services<br>Fee                        | None        | None        | None        | None        | None        |  |  |  |  |
| Annual Administration and<br>Depositary Fee               | 0.15%       | 0.15%       | 0.15%       | 0.15%       | 0.15%       |  |  |  |  |

# Fund Supplement for the FTGF Martin Currie Asia Long-Term Unconstrained Fund

This Supplement is dated 28 April 2023.

This Supplement contains information specific to the FTGF Martin Currie Asia Long-Term Unconstrained Fund (the "Fund"), a sub-fund of Franklin Templeton Global Funds plc. The Company is an umbrella fund with segregated liability between sub-funds. This Supplement forms part of and should be read in conjunction with the latest Base Prospectus.

Prospective investors should refer to the annex to this Supplement regarding the Fund's environmental and / or social characteristics.

**INVESTMENT OBJECTIVE AND POLICIES:** Investors should note that an investment in the Fund should not constitute a substantial proportion of an investment portfolio and may not be appropriate for all investors.

The Fund's investment objective is to capture Asian gross domestic product ("GDP") growth (meaning to generate returns that are consistent with Asian GDP growth) and to provide an attractive risk/return profile in an historically volatile market using a long only equity strategy. The Fund is unconstrained in the sense that the Fund does not have a benchmark or reference index that constrains its investment approach. The Fund will invest at least 80% of its Net Asset Value in equities, whether directly or indirectly through equity-related securities or long positions in derivatives on equities and equity-related securities, that are (i) listed or traded on Regulated Markets (as set out in Schedule III of the Base Prospectus) located in mainland China, Hong Kong, India, Indonesia, Malaysia, Pakistan, Philippines, Singapore, South Korea, Taiwan and Thailand (collectively, the "Primary Countries") or (ii) listed or traded on Regulated Markets (as set out in Schedule III of the Base Prospectus) located in countries other than the Primary Countries but are issued by companies whose principal activities are conducted, or who derive the majority of their business profits from, the Primary Countries.

Asian economies have generally been growing at a faster pace than more developed markets. However, equity returns from Asia have failed to reflect that growth. The Investment Manager seeks to invest in businesses that are able to grow with the region and which can translate the growth into good returns for shareholders. The Investment Manager focus on companies with a franchise that the Investment Manager believes can grow value, as measured by the free cash flow available to shareholders and retained earnings. The Investment Manager seeks to buy securities of such companies at a valuation considered reasonable by the Investment Manager and to make a long-term capital commitment.

The Investment Manager looks for companies that offer sustainable growth, strong management and a strategic market position. The Investment Manager have developed a valuation method based on an assessment of the long-term fundamental value of a business's cash-generating ability. The Investment Manager has a due diligence approach that includes a forensic accounting review of a company's historical financials.

**ENVIRONMENTAL, SOCIAL AND GOVERNANCE FACTORS:** The Investment Manager assesses environmental, social and governance ("ESG") factors that could impact the ability of an issuer to generate future sustainable returns. These may include shareholder rights, accounting standards, remuneration, board structure, supply chain, data protection, pollution/hazardous waste policies, water usage, and climate change policies. These characteristics are assessed both quantitatively and qualitatively, through the Investment Manager's proprietary ESG ratings system and its direct research and engagement process.

Additional consideration of environmental and social characteristics of investments are achieved by looking at the investments at a portfolio level for possible positive or adverse exposures. These analyses may include a consideration of carbon footprint analysis, CarbonVAR and the extent to which

investee companies have reduction and efficiency targets in relation to climate change. Social characteristics are additionally analysed through various lenses, for example the lens of alignment with the UN Sustainable Development Goals<sup>165</sup> to help build an understanding of the business and the lens of compliance with the UN Global Compact 2000<sup>166</sup>.

The proprietary ESG ratings capture forward-looking analysis with companies assigned a risk rating on each of governance and sustainability (environmental and social) from 1 (low risk) to 5 (high risk) following consideration of environment, social affairs and corporate governance sustainability factors (as described in the section of the Prospectus entitled "Sustainability Risk").

Companies that have a sustainability risk rating of 4 or higher will not be included in the Fund.

In addition, the Fund will not invest in:

- Companies which generate more than 5% of revenue from tobacco production.
- Companies which generate more than 5% of revenue from direct involvement in extraction of fossil fuels.
- Companies generating revenue from mining of metals and minerals as defined by GICS subindustries Diversified Metals and Mining, Copper, Gold and Precious Metals and Minerals.
- Companies involved in the production, sale or distribution of dedicated and key components of antipersonnel mines and cluster munitions.
- Companies assessed as 'fail' under the UN Global Compact.

The Investment Manager applies its ESG process (as set out above) to 100% of the portfolio of the Fund.

The Fund will maintain a portfolio ESG rating higher than that of the Fund's investment universe. Where the Investment Manager identifies areas that do not meet expectations of best practice on material environmental or social issues, the Investment Manager will engage with companies to encourage improvement.

The Investment Manager's ESG analysis may influence key financial assumptions such as cost of capital, revenues or costs and thus the estimate of a company's intrinsic value. A poor governance, environmental or social track record for a company can indicate wider sustainability issues and could lessen the attractiveness of the investment.

The Investment Manager expects that the Fund's portfolio will typically consist of between 20 to 40 different issuers, though the Fund may hold less than 20 issuers (provided that the Fund remains sufficiently diversified in accordance with the UCITS Regulations set out in Schedule II of the Base Prospectus) or more than 40 issuers if deemed in the best interests of the Fund by the Investment Manager.

**TAXONOMY REGULATION:** The Fund promotes environmental characteristics and is classified as an Article 8 pursuant to the Sustainable Finance Disclosure Regulation ((EU) 2019/2088).

The investments underlying the Fund do not take into account the EU criteria for environmentally sustainable economic activities, including enabling or transitional activities, within the meaning of the Taxonomy Regulation at this time and, therefore, there may be zero investments whose economic activities qualify as environmentally sustainable economic activities under the Taxonomy Regulation. However, in line with its ESG methodology, the Fund may hold investments that seek to contribute to climate change mitigation and climate change adaptation.

\_

<sup>&</sup>lt;sup>165</sup> 17 sustainable development goals adopted by all United Nations Member States as part of the 2030 Agenda for Sustainable Development.

<sup>&</sup>lt;sup>166</sup> The UN Global Compact is a corporate sustainability initiative and requires participating companies to produce an annual Communication on Progress ("COP") that details their work to embed the Ten Principles into their strategies and operations, as well as efforts to support the societal priorities of labour, environment, human rights and anti-corruption. The COP is a visible expression of commitment to sustainability and stakeholders can view it on a company's profile page.

Investors should note that the "do no significant harm" principle under Taxonomy Regulation applies only to those investments underlying the Fund that take into account the EU criteria for environmentally sustainable economic activities. The investments underlying the remaining portion of the Fund do not take into account the EU criteria for environmentally sustainable economic activities under the Taxonomy Regulation.

The Fund may invest in Chinese equities (meaning equities issued by companies domiciled in or deriving the predominant portion of their revenue from China), including certain eligible China A-Shares via the Shanghai-Hong Kong Stock Connect and/or Shenzhen-Hong Kong Stock Connect (the "Stock Connects"). The Fund may also have exposure to China A-Shares indirectly via investments in structured notes, participation notes, and low exercise price warrants, where the underlying assets consists of securities issued by companies quoted on Regulated Markets in China, and/or the performance of which is linked to the performance of securities issued by companies quoted on Regulated Markets in China. Only participation notes and structured notes which are unleveraged, securitised and capable of free sale or transfer to other investors and which are purchased through recognised regulated dealers are deemed to be transferable securities which are traded on Regulated Markets. The maximum indirect investment in China A-Shares will be limited to 10% of the Fund's Net Asset Value. There is no limit on the maximum overall exposure to Chinese equities, including through the Stock Connects. See the section "Risk Factors – China Market Risks" in the Base Prospectus for a description of certain investment risks in connection with investing in China and through the Stock Connects.

The Fund may invest up to 20% of its Net Asset Value in aggregate in: Money Market Instruments; deposits; derivatives; and units or shares of other collective investment schemes within the meaning of Regulation 68(1)(e) of the UCITS Regulations provided that the Fund may invest no more than 10% of its Net Asset Value in units or shares of such other collective investment schemes, and investments in such schemes will be for the purposes of gaining exposure to the types of instruments described herein or otherwise to pursue the investment objective and policies of the Fund.

The Fund may invest in certain types of derivatives, as described in the "Investment Techniques and Instruments and Financial Derivative Instruments" section in the Base Prospectus, including low exercise price warrants, futures (equity and index), options on equity indices, and forward currency exchange contracts, for investment purposes and efficient portfolio management. The Fund may be leveraged to up to 100% of its Net Asset Value as a result of its use of derivatives. The Fund will not take any short positions.

Assets of the Fund may be denominated in currencies other than the Base Currency of the Fund. Therefore, the Fund may be exposed to currency risk due to fluctuations in the exchange rate between such currencies and the Base Currency. The Investment Manager may or may not try to mitigate this risk using various hedging strategies through the use of derivatives. More information concerning such currency hedging strategies and the risks associated therewith are set forth in the "Investment Techniques and Financial Derivative Instruments" and "Risk Factors" sections in the Base Prospectus.

Due to its investment policies, this Fund may have particularly volatile performance.

Investors' attention is drawn to the section entitled "Further Information on the Securities in Which the Funds May Invest" in the Base Prospectus.

**BENCHMARK:** The Fund's benchmark index is the MSCI AC Asia ex Japan (Net Dividends) Index (the "Benchmark"). The Fund is actively managed, and the Investment Manager is not constrained by the Benchmark. The Fund uses the Benchmark for performance comparison purposes. While most of the Fund's investments will be components of the Benchmark, the weightings of the Fund's holdings may differ materially from the weightings in the Benchmark. The Fund will also invest in securities that are not included in the Benchmark. The Fund's percentage exposures to sectors and industries may differ materially from those of the Benchmark. The term 'Net Dividends' in the Benchmark name means that the Benchmark returns reflect the reinvestment of dividends after the deduction of withholding taxes.

FUND CATEGORY: Equity Fund.

**PROFILE OF A TYPICAL INVESTOR:** The Fund could be a suitable investment for investors who are looking to invest in a fund that is seeking to capture Asian GDP (gross domestic product) growth and to provide an attractive risk/return profile in an historically volatile market using a long only equity strategy, and who are willing to accept fluctuations (sometimes significant) in the Net Asset Value per Share during the short term.

#### PRIMARY RISKS: The Fund's primary risks are:

- Equity Risks
- China Market Risks
- Risks of Emerging Markets
- Currency Risks
- Custody and Settlement Risks
- Risks of Micro, Small and Mid-Sized Company Stocks
- Sustainability Risk

**DERIVATIVE RISK MEASUREMENT METHODOLOGY:** Commitment approach.

**INVESTMENT MANAGER:** Martin Currie Investment Management Ltd.

SUB-INVESTMENT MANAGER: Templeton Asset Management Ltd

BASE CURRENCY OF FUND: US Dollar.

KEY INFORMATION FOR BUYING, SELLING AND EXCHANGING SHARES: 167

Dealing Deadline: 4.00 pm in New York (Eastern Time) in the United States on the relevant

Dealing Day.

**Valuation Point:** 4.00 pm in New York (Eastern Time) in the United States.

**Settlement:** Three Business Days after the relevant Dealing Day for Share subscriptions.

Three Business Days from receipt by the Administrator of correct redemption

documentation for Share redemptions.

Business Day: A day on which retail banks in Hong Kong and the New York Stock Exchange

are open for normal business or any such other day as the Directors may

determine and notify in advance to Shareholders.

**Share Class Types:** See Summary of Shares table on the following page.

Fees & Expenses: See Summary of Shares table on the following page.

<sup>&</sup>lt;sup>167</sup> See the Base Prospectus for more detailed information.

#### **SUMMARY OF SHARES:**

| SHARE CLASSES A   | VAILABL   | E                     |   |                         |                       |                      |                    |                     |            |                  |         |             |
|---|---|-----------------------|---|-------------------------|-----------------------|----------------------|--------------------|---------------------|------------|------------------|---------|-------------|
|   | Class A   | Class B               | Class C   | Class E                 | Class F               | Class M              | Class R            | Class T             | Class X    | Premier<br>Class | S Class | LM<br>Class |
| Accumulating<br>Share Classes                                   | Yes   | Yes                   | Yes   | Yes                     | Yes                   | Yes                  | Yes                | Yes                 | No         | Yes              | No      | Yes         |
| Distributing Share<br>Classes (other than<br>Plus (e) and Plus) | Yes   | Yes                   | Yes   | Yes                     | Yes                   | Yes                  | Yes                | Yes                 | No         | Yes              | No      | Yes         |
| Frequency of Dividend Declarations                              | Daily, monthly, quarterly, semi-annually, annually. |                       |   |                         |                       |                      |                    |                     |            |                  |         |             |
| Distributing Plus (e)<br>Share Classes                          | Yes   | No                    | No  | Yes                     | Yes                   | No                   | Yes                | Yes                 | No         | Yes              | No      | Yes         |
| Distributing Plus<br>Share Classes                              | Yes   | No                    | No  | Yes                     | Yes                   | No                   | Yes                | Yes                 | No         | Yes              | No      | Yes         |
| Frequency of Dividend Declarations                              | N   | ∕lonthly, q           | uarterly, s   | emi-annua               | ılly, annua           | lly.                 |                    |                     |            |                  |         |             |
| FEES & EXPENSES   | 3   |                       |   |                         |                       |                      |                    |                     |            |                  |         |             |
| Initial Sales Charge  | 5.00%   | None                  | None  | 2.50%                   | None                  | None                 | None               | None                | N/A        | None             | N/A     | None        |
| Contingent<br>Deferred Sales<br>Charges                         | None  | 5.00%                 | 1.00%   | None                    | None                  | None                 | None               | 3.00%               | N/A        | None             | N/A     | None        |
| Annual<br>Management Fee  | 1.50%   | 2.00%                 | 2.00%   | 2.25%                   | 1.25%                 | 1.00%                | 1.00%              | 1.50%               | N/A        | 0.75%            | N/A     | None        |
| Annual<br>Shareholder<br>Services Fee                           | 0.35%   | 0.35%                 | 0.35%   | 0.35%                   | None                  | 0.35%                | 0.35%              | 0.35%               | N/A        | None             | N/A     | None        |
| Annual<br>Supplemental<br>Distribution Fee                      | None  | None                  | None  | None                    | None                  | None                 | None               | 1.00%               | N/A        | None             | N/A     | None        |
| Annual<br>Administration and<br>Depositary Fee                  | 0.15%   | 0.15%                 | 0.15%   | 0.15%                   | 0.15%                 | 0.15%                | 0.15%              | 0.15%               | N/A        | 0.15%            | N/A     | 0.15%       |
| OTHER INFORMAT  | ION   |                       |   |                         |                       |                      |                    |                     |            |                  |         |             |
| Currency<br>Denominations                                       | Francs (<br>(HKD); (                                | CHF); Jap<br>Canadian | Euro (€);<br>panese Yo<br>Dollars (C<br>ty (PLN); F | en (JPY);<br>AD); offsh | Norwegia<br>ore Chine | n Kroner<br>se renmi | (NOK);<br>nbi (CNH | Swedish<br>); New Z | Kronor (   | SEK); Ho         | ng Kong | Dollars     |
| 20.0  | Some sl   |                       | he currend<br>letter typ<br>ails.                   |                         |                       |                      |                    |                     |            |                  |         |             |
| Minimum<br>Subscription<br>Amounts                              | Please r  | efer to Scl           | hedule IX   | of the Bas              | e Prospec             | tus.                 |                    |                     |            |                  |         |             |
| Share Class<br>Eligibility &<br>Restrictions                    | Please r  | efer to Scl           | hedule V c  | of the Base             | Prospect              | us.                  |                    |                     |            |                  |         |             |
| Initial Offer Period  | 22 Febru  | ary 2023              | eriod for e<br>and shall<br>determine               | end at 4.0              | 0 pm New              | York (Ea             | astern Tir         | ne) on 21           | I August 2 | 2023 or su       |         |             |
| Initial Offer Price   | Please<br>Subscrip                                  | refer to the          | ne section<br>unts and Ir                           | of the Enitial Offer    | Base Pros<br>Prices". | pectus e             | ntitled "A         | \dministra          | ation of t | he Comp          | any – M | inimum      |

**Product name:** FTGF Martin Currie Asia Long-Term Unconstrained Fund

Legal entity identifier: 549300E56Y0Z3ZFW4W35

#### Sustainable investment means an investment in an economic activity that contributes to an environmental or social objective, provided that the investment does not significantly harm any environmental or social objective and that the investee companies follow good governance

practices.

The **EU Taxonomy** is a classification system laid down in Regulation (EU) 2020/852, establishing a list of environmentally sustainable economic activities. That Regulation does not lay down a list of socially sustainable economic activities. Sustainable investments with an environmental objective might be aligned with the Taxonomy or not.

### Environmental and/or social characteristics

| Doe | s this i | financial product have a susta  | ainabl | e inv                 | estment objective?   |
|-----|----------|---|--------|-----------------------|--|
| ••  |          | Yes   | ••     | ×                     | No   |
|     | susta    | inable investments with an conmental objective:%  in economic activities that qualify as environmentally sustainable under the EU Taxonomy  in economic activities that do not qualify as environmentally sustainable under the EU Taxonomy | ı      | cha<br>its ok<br>have | romotes Environmental/Social (E/S) racteristics and while it does not have as ojective a sustainable investment, it will a minimum proportion of 50% of inable investments  with an environmental objective in economic activities that qualify as environmentally sustainable under the EU Taxonomy  with an environmental objective in economic activities that do not qualify as environmentally sustainable under the EU Taxonomy  with a social objective |
|     | susta    | make a minimum of inable investments with a objective:%   |        |                       | motes E/S characteristics, but will not e any sustainable investments  |

# What environmental and/or social characteristics are promoted by this financial product?

The environmental and/or social characteristics promoted by the Fund include exposure to companies:

- which are reducing and managing their carbon emissions;
- with limited to no exposure to the fossil fuel industry;
- with a focus on the efficient use of energy and water;
- which are limiting pollution and managing biodiversity risk;
- with good track-records on human rights and employee matters; and
- with no exposure to controversial weapons.

The environmental and/or social characteristics promoted by the Fund will be kept under review and may change from time to time.

No index has been designated as a reference benchmark for the purpose of attaining the environmental or social characteristics promoted by the Fund.



Sustainability indicators measure how the environmental or social characteristics promoted by the financial product are attained.

# What sustainability indicators are used to measure the attainment of each of the environmental or social characteristics promoted by this financial product?

The sustainability indicators used to measure the attainment of each environmental or social characteristic promoted by the Fund are a combination of internal and external sources, namely:

- the proportion of the Fund held in sustainable investments, as defined by the Investment Manager's proprietary framework based on United Nations Sustainable Development Goals (SDG)
- the Principal Adverse Impact (PAI) Indicators as set out in SFDR;
- internal risk ratings, including governance risk rating and sustainability risk rating carbon cost analysis and modern slavery risk factors;
- engagement topics and progress against set engagement objectives;
- external Data Metrics (e.g. MSCI) Carbon footprint and ESG scoring; and
- Proportion of companies that have set or have committed to set, science-based targets for greenhouse gas emissions reductions.

#### What are the objectives of the sustainable investments that the financial product partially intends to make and how does the sustainable investment contribute to such objectives?

The sustainable investments of the Fund comprise equity securities issued by companies which contribute, through their products or services, to the environmental or social objectives of a relevant subset of targets underlying the 17 SDGs. The SDGs provide the Investment Manager with a lens through which to analyse the sustainability attributes of companies in which the Fund invests. The 17 SDGs set the overall framework for determining the environmental or social objectives to which a company may contribute. However, the Investment Manager's analysis is focused on the extent to which companies are able to contribute to a subset of the underlying 169 specific targets that has been identified as most relevant to companies. The targets relevant to each company are determined by reference to the Investment Manager's proprietary taxonomy of qualifying economic activities for each target.

In addition to contributing to the environmental or social objectives of the relevant subset of targets underlying the SDGs, companies must also pass the Do No Significant Harm (DNSH) criteria, as further detailed below.

#### How do the sustainable investments that the financial product partially intends to make, not cause significant harm to any environmental or social sustainable investment objective?

In addition to identifying potential sustainable investments by mapping companies to a specific subset of targets of the SDGs as detailed above, potential investee companies are subject to the Investment Manager's assessment of the DNSH principle which is conducted in two ways:

- an assessment of compliance with global norms, based on the United Nations Global Compact (UNGC) principles, and controversies related to the other environmental aspects of the PAI indicators.
- an assessment of DNSH in relation to climate change-related factors highlighted by the PAI
  indicators, including areas such as business exposure to fossil fuel extraction and a high and
  unmanaged carbon footprint in a high-emitting industry.

When assessing climate change-related DNSH, the Investment Manager also considers the nature of a company's operations as well as the presence of controversies or signals from the PAI indicators. For each grouping of PAI indicators, the Investment Manager assesses the materiality of each PAI indicator and the presence of potential significant harm, which assessment is conducted using proprietary analysis. The findings from the DNSH assessment may influence the Governance and Sustainability risk ratings assigned by the Investment Manager, however the DNSH assessment is designed to operate as a parallel process to the risk ratings in order to meet the commitment to make 'sustainable investments' under SFDR. The key output of the DNSH assessment is to determine whether any

Principal adverse impacts are the most significant negative impacts of investment decisions on sustainability factors relating to environmental, social and employee matters, respect for human rights, anticorruption and antibribery matters.

evidence of significant harm exists that would exclude an investment from being considered a sustainable investment.

— How have the indicators for adverse impacts on sustainability factors been taken into account?

The Investment Manager takes into account all 14 PAI mandatory indicators and two additional indicators in its management of the Fund. The two additional indicators are:

- Environmental: Investments in companies without carbon emission reduction initiatives;
   and
- Social: Lack of a human rights policy.

The Investment Manager's analysis of companies takes these factors into account and where the Investment Manager identifies potential material adverse impacts, it will engage with the companies. Under the specific requirements of SFDR, the Investment Manager also reports on the PAI indicators using company sourced data or looks for proxies where these are not available.

For further information on how the Investment Manager's analysis of companies takes these factors into account, please refer to the section below titled "Does this financial product consider principal adverse impact on sustainability factors?"

 How are the sustainable investments aligned with the OECD Guidelines for Multinational Enterprises and the UN Guiding Principles on Business and Human Rights? Details:

Any potential sustainable investments that are identified are subject to the Investment Manager's broader ESG analysis that looks at management, culture, social and environmental risk. This analysis is framed around the OECD Guidelines for Multinational Enterprises and the Investment Manager has a specific additional focus on social exploitation risk framed around the UN Guiding Principles on Business and Human Rights.

The UNGC (on which the Fund has binding criteria) sets out 10 principles that set out minimum responsibilities in the areas of human rights, labour, environment and anti-corruption as derived from established conventions.

There is significant overlap between the principles of the UNGC and the OECD Guidelines that are effectively captured by the Investment Manager's UNGC screen. Material other multilateral instruments cited in the guidelines are also building blocks of the OECD guidelines, namely the ILO (International Labour Organisation) Fundamental Principles and the Universal Declaration of Human Rights. These effectively cover potential controversies related to the OECD's key pillars of human rights, labour, environment, anticorruption & consumer protection.

The EU Taxonomy sets out a "do not significant harm" principle by which Taxonomy-aligned investments should not significantly harm EU Taxonomy objectives and is accompanied by specific EU criteria.

The "do no significant harm" principle applies only to those investments underlying the financial product that take into account the EU criteria for environmentally sustainable economic activities. The investments underlying the remaining portion of this financial product do not take into account the EU criteria for environmentally sustainable economic activities.

Any other sustainable investments must also not significantly harm any environmental or social objectives.



# Does this financial product consider principal adverse impacts on sustainability factors?



Yes, sustainability factors can have an impact on the companies in which the Fund invests, and the Investment Manager also recognises that companies themselves can have an adverse impact on, for example, the environment, their employees or the communities in which they operate. These adverse impacts include, but are not limited to, the generation of greenhouse gas (GHG) emissions and other forms of pollution or potential violations of the UNGC. The Investment Manager's analysis of companies takes these factors into account and where it identifies potential material adverse impacts, the Investment Manager will engage with the companies concerned as set out in more detail in the Investment Manager's Stewardship and Engagement Policy). Under the specific requirements of SFDR, the Investment Manager also reports on the PAI indicators using company sourced data or proxies where these are not available.

Analysis of the PAIs is incorporated in the Investment Manager's due diligence on each company. The assessment of the 14 mandatory PAIs and two additional PAIs are grouped into six key areas for assessing materiality. Not all PAIs will be material for every company. The Investment Manager assesses whether any of the six areas are material for the investee company and where material, incorporates these areas into its risk ratings, investment thesis and, if relevant, planned engagement activity.

The six key groupings of the PAIs are as follows:

- Carbon Emissions and Management ((PAIs #1 (GHG emissions), #2 (Carbon footprint) & #3 (GHG intensity of investee companies) as well as optional PAI on companies without carbon emissions reduction initiatives);
- Exposure to companies in the fossil fuel industry (PAI #4 (Exposure to companies active in the fossil fuel sector));
- Energy & Water Efficiency (PAI's #5 (Share of non-renewable energy consumption and production) & #6 (Energy consumption intensity per high impact sector));
- Pollution & Biodiversity (PAI's #7 (Activities negatively affecting biodiversity-sensitive areas), #8 (Emissions to water) & #9 (Hazardous waste ratio));
- Human Rights and Employee Matters (PAI's #10-13 (Violations of UNGC and OECD Guidelines; Lack of processes and compliance mechanisms to monitor compliance with UNGC and OECD Guidelines; Unadjusted pay gap; and Board diversity); and
- Exposure to controversial weapons (PAI #14 (Exposure to controversial weapons).

In some instances, such as PAI #10 (Violations of UNGC and OECD Guidelines), the Fund has binding criteria and will not invest in companies that are assessed as 'fail' under the UNGC. In line with the Investment Manager's Controversial Weapons Policy the Fund will not hold companies with exposure to controversial weapons.

Information on PAIs on sustainability factors can be found in the Responsible Investment

Policy). An updated PAI statement for the Fund will be included in the annual report.



#### What investment strategy does this financial product follow?

The investment objective of the Fund is to capture Asian gross domestic product (GDP) growth (meaning to generate returns that are consistent with Asian GDP growth) and to provide an attractive risk/return profile in an historically volatile market using a long only equity strategy. The Fund is unconstrained in the sense that the Fund does not have a benchmark or reference index that constrains its investment approach.

In addition to the Investment Manager's security selection process as outlined in the supplement for the Fund, a series of assessments are made in relation to the Fund's holdings to fulfil elements of the Investment Manager's binding criteria, including the Governance and Sustainability risk ratings and commitments around a minimum percentage of 'sustainable investments' under SFDR. These are summarised below and discussed in more detail in the sections in relation to binding criteria, sustainable investments and sustainability indicators.

The investment strategy guides investment decisions based on factors such as investment objectives and risk tolerance. The Investment Manager assesses ESG factors that could impact the ability of a company to generate future sustainable returns. These may include shareholder rights, accounting standards, remuneration, board structure, supply chain, data protection, pollution/hazardous waste policies, water usage, and climate change policies. These characteristics are assessed both quantitatively and qualitatively, through the Investment Manager's proprietary ESG ratings system and its direct research and engagement process. The Investment Manager's proprietary Governance and Sustainability risk ratings act as a summary of the Investment Manager's views on key issues and insight from tools that the Investment Manager uses to make these determinations, which may include but is not limited to the PAIs, Carbon Cost Analysis and Modern Slavery Analysis.

The Investment Manager also assesses the proportion of the Fund that can be classified as a 'sustainable investment' under SFDR. The Investment Manager identifies potential sustainable investments by mapping companies to a specific subset of targets of the SDGs, focusing on the products and services that companies provide and the contributions that they make. Companies are subject to the Investment Manager's assessment of 'DNSH.

What are the binding elements of the investment strategy used to select the investments to attain each of the environmental or social characteristics promoted by this financial product?

Companies that have a sustainability or governance risk rating of 4 or higher, the rating scale ranging from 1 (low risk) to 5 (high risk), will not be included in the Fund.

*In addition, the Fund will not invest in:* 

- companies which generate more than 5% of revenue from tobacco production;
- companies which generate more than 5% of revenue from direct involvement in extraction of fossil fuels;
- companies generating revenue from mining of metals and minerals as defined by GICS subindustries Diversified Metals and Mining, Copper, Gold and Precious Metals and Mineral;.
- companies involved in the production, sale or distribution of dedicated and key components of antipersonnel mines and cluster munitions;
- companies assessed as 'fail' under the UNGC;
- The Fund will maintain a proportion of sustainable investments above the minimum specified herein (50%).

The Investment Manager applies its ESG assessment (as set out above) to 100% of the Fund (ex cash and liquidity instruments). The Fund will maintain a portfolio ESG rating higher than that of the Fund's investment universe being equities that are listed or traded on Regulated Markets located in mainland China, Hong Kong, India, Indonesia, Malaysia, Pakistan, Philippines, Singapore, South Korea, Taiwan and Thailand or listed or traded on Regulated Markets located in countries other than such countries but are issued by companies whose principal activities are conducted, or who derive the majority of their business profits from, such countries.

Where the Investment Manager identifies areas of material environmental or social issues that would cause a breach of the binding criteria set out herein, the Investment Manager will engage with companies to encourage improvement. Otherwise, the Investment Manager would divest. Under this procedure the divestment would have to take place within 60 days if the company remained in breach of the binding criteria.

What is the committed minimum rate to reduce the scope of the investments considered prior to the application of that investment strategy?

There is no committed minimum rate to reduce the scope of the investments considered prior to the application of the investment strategy.

Good governance practices include sound management structures, employee relations, remuneration of staff and tax compliance.



Asset allocation describes the share of investments in specific assets.

Taxonomy-aligned activities are expressed as a share of:

- turnover
   reflecting the
   share of revenue
   from green
   activities of
   investee
   companies
- capital expenditure (CapEx) showing the green investments made by investee companies, e.g. for a transition to a green economy.
- operational expenditure (OpEx) reflecting green operational activities of investee companies.

# What is the policy to assess good governance practices of the investee companies?

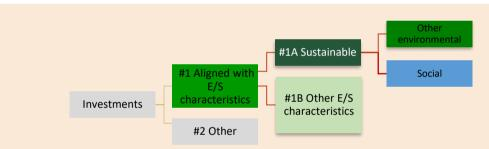
Corporate governance sits at the heart of the Investment Manager's analysis, as it believes this is a fundamental determinant of long-term performance and thus the sustainability of a business.

The Investment Manager's assessment of the quality of corporate governance takes into consideration the local context for the company concerned. The Investment Manager believes that good corporate governance of the companies in which the Fund invests is an essential part of creating shareholder value and delivering investment performance for the Fund's clients. Importantly, problems here tend to go hand in hand with issues on the environmental and social front, making it a very useful barometer for the broader sustainability of a business. For these reasons, the Investment Manager analyses each company and situation on its own merits, within a framework of its Global Corporate Governance Principles and regarding their local corporate governance requirements.

#### What is the asset allocation planned for this financial product?

The Investment Manager employs a binding proprietary ESG methodology which is applied to at least 90% of the Fund's portfolio. The remaining portion (<10%) of the portfolio is not aligned with the promoted characteristics and consists of liquid assets (ancillary liquid assets, bank deposits, money market instruments and money market funds)

Out of the Fund's portfolio segment which is aligned with the promoted environmental and/or social characteristics, the Fund undertakes a further commitment to invest a minimum of 50% of its portfolio to sustainable investments, with the portion of investments aligned with environmental and/or social characteristics.



**#1** Aligned with E/S characteristics includes the investments of the financial product used to attain the environmental or social characteristics promoted by the financial product.

**#20ther** includes the remaining investments of the financial product which are neither aligned with the environmental or social characteristics, nor are qualified as sustainable investments.

The category **#1 Aligned with E/S characteristics** covers:

- The sub-category **#1A Sustainable** covers sustainable investments with environmental or social objectives.
- The sub-category **#1B Other E/S characteristics** covers investments aligned with the environmental or social characteristics that do not qualify as sustainable investments.

#### How does the use of derivatives attain the environmental or social characteristics promoted by the financial product?

The Fund may invest in certain types of derivatives including low exercise price warrants, futures (equity and index) and forward currency exchange contracts, for investment purposes or efficient portfolio management purposes, but these do not attain the environmental or social characteristics of the Fund.

To comply with the EU Taxonomy, the criteria for fossil gas include limitations on emissions and switching to renewable power or low-carbon fuels by the end of 2035. For nuclear energy, the criteria include comprehensive safety and waste management rules. **Enabling activities** directly enable other activities to make a substantial contribution to an environmental objective. **Transitional** activities are activities for which low-carbon alternatives are not yet available and among others have greenhouse gas emission levels

are sustainable investments with an environmental objective that do not take into account the criteria for environmentally sustainable economic activities under the EU Taxonomy.

corresponding to

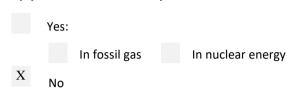
the best performance.




To what minimum extent are sustainable investments with an environmental objective aligned with the EU Taxonomy?

0%.

Does the financial product invest in fossil gas and/or nuclear energy related activities that comply with the EU Taxonomy<sup>168</sup>?



The two graphs below show in green the minimum percentage of investments that are aligned with the EU Taxonomy. As there is no appropriate methodology to determine the Taxonomy-alignment of sovereign bonds\*, the first graph shows the Taxonomy alignment in relation to all the investments of the financial product including sovereign bonds, while the second graph shows the Taxonomy alignment only in relation to the investments of the financial product other than sovereign bonds.



What is the minimum share of investments in transitional and enabling activities?



What is the minimum share of sustainable investments with an environmental objective that are not aligned with the EU Taxonomy?

0%. The Fund's minimum commitment to sustainable investments is 50% as outlined in this annex and this commitment can be achieved in a variety of ways. However, the Fund does not prioritise one aspect of sustainable investments over another and it does not commit to a minimum share of its sustainable investments being in environmentally sustainable investments. Rather, at any one time, the Fund may hold 50% of its net assets in sustainable investments with an environmental objective and 0% in socially sustainable investments or vice versa.



What is the minimum share of socially sustainable investments?

<sup>&</sup>lt;sup>168</sup> Fossil gas and/or nuclear related activities will only comply with the EU Taxonomy where they contribute to limiting climate change ("climate change mitigation") and do not significantly harm any EU Taxonomy objective - see explanatory note in the left hand margin. The full criteria for fossil gas and nuclear energy economic activities that comply with the EU Taxonomy are laid down in Commission Delegated Regulation (EU) 2022/1214.

Reference benchmarks are indexes to measure whether the financial product attains the environmental or social characteristics that they promote. 0%. The Fund's minimum commitment to sustainable investments is 50% as outlined in this annex and this commitment can be achieved in a variety of ways. However, the Fund does not prioritise one aspect of sustainable investments over another and it does not commit to a minimum share of its sustainable investments being in socially sustainable investments. Rather, at any one time, the Fund may hold 50% of its net assets in sustainable investments with an environmental objective and 0% in socially sustainable investments or vice versa.



What investments are included under "#2 Other", what is their purpose and are there any minimum environmental or social safeguards?

'#2 Other' includes cash or other liquidity instruments for which there are no minimum environmental or social safeguards.



Is a specific index designated as a reference benchmark to determine whether this financial product is aligned with the environmental and/or social characteristics that it promotes?

No.

How is the reference benchmark continuously aligned with each of the environmental or social characteristics promoted by the financial product?

N/A.

How is the alignment of the investment strategy with the methodology of the index ensured on a continuous basis?

N/A.

How does the designated index differ from a relevant broad market index?

N/A.

Where can the methodology used for the calculation of the designated index be found?

N/A.



Where can I find more product specific information online?

More product-specific information can be found on the website:

www.franklintempleton.ie/91438

# Fund Supplement for the FTGF Martin Currie Asia Pacific Urban Trends Income Fund

This Supplement is dated 28 April 2023.

This Supplement contains information specific to FTGF Martin Currie Asia Pacific Urban Trends Income Fund (the "Fund"), a sub-fund of Franklin Templeton Global Funds plc. The Company is an umbrella fund with segregated liability between sub-funds. This Supplement forms part of and should be read in conjunction with the latest Base Prospectus.

Prospective investors should refer to the annex to this Supplement regarding the Fund's environmental and / or social characteristics.

INVESTMENT OBJECTIVE AND POLICIES: Investors should note that an investment in the Fund should not constitute a substantial proportion of an investment portfolio and may not be appropriate for all investors.

The Fund's primary investment objective is to provide income. Long-term capital appreciation is a secondary objective.

The Fund will invest at least 80% of its Net Asset Value in equity securities and equity-related securities (including preferred shares, Australian trusts and stapled securities, REITs, depositary receipts and low exercise price warrants on equity securities) that are located in developed and/ or emerging market countries (i) listed or traded on Regulated Markets (as set out in Schedule III of the Base Prospectus) located in the Asia Pacific (ex Japan) region, which includes those countries represented in the MSCI Annual Market Classification Review or (ii) listed or traded on Regulated Markets (as set out in Schedule III of the Base Prospectus) located outside of the Asia Pacific (ex Japan) region but are issued by companies whose principal activities are conducted in countries represented in the MSCI Annual Market Classification Review. This geographic scope currently comprises approximately 1,200 large- and mid-capitalisation companies from 13 countries in the Asia Pacific (ex Japan) region. The MSCI Annual Market Classification Review currently includes four developed countries and nine emerging market countries, and so the Fund may have significant exposure to emerging market securities.

The Investment Manager's strategy focuses on issuers from three main sectors: (1) REITs, such as shopping centres, office buildings and industrial buildings; (2) infrastructure, such as toll roads, shipping ports, airports and railroads; and (3) utilities, such as gas and electricity grids and generators. The Investment Manager seeks to identify companies with:

- recurring income streams the Investment Manager seeks companies whose income is less reliant on the economic cycle than other companies and typically shows lower-than-average revenue volatility:
- <u>a large base of incurred capital expenditure</u> the Investment Manager prefers companies that have already made a significant capital outlay to companies that do not have operating assets and still need to make significant capital expenditures;
- an ability to grow without significant additional capital expenditure the Investment Manager prefers companies that can escalate revenue and have the capacity to take on new customers using their existing assets;
- an ability to raise prices without significantly losing business to a competitor the Investment
  Manager favours companies with good market shares and/or that operate in industries with
  high barriers to entry, such that customer demand will remain robust even if end prices increase;
  and
- <u>quality and stability of established assets</u> the Investment Manager believes that such assets are likely to lead to less volatility in the share price.

After identifying a potential investment, the Investment Manager carries out rigorous research in order to determine whether the security should be included in the Fund's portfolio. The Investment Manager assesses each potential investment for its dividend-paying attributes, assessing the company's free cash flow and ability to maintain payments to shareholders.

A 'fair value' is determined by the Investment Manager through forecasting the company's earnings, which is compared to the prevailing share price. An assessment of management quality and environmental, social and governance ("ESG") issues and balance-sheet strength further informs the size of the Fund's position in the security, with a higher quality stock typically taking a bigger position (provided that the Fund remains sufficiently diversified in accordance with the UCITS Regulations set out in Schedule II of the Base Prospectus).

The Investment Manager assesses management quality by considering factors such as: analysis of the track record, experience and independence of the company's board; whether the board and executives are aligned with shareholders and have appropriate incentives and remuneration; the competency of key executives; and whether management has a strategy and culture that the Investment Manager believes are conducive to income growth.

ENVIRONMENTAL, SOCIAL AND GOVERNANCE FACTORS: The Investment Manager assesses environmental, social and governance ("ESG") factors/ characteristics. These factors/characteristics are assessed both quantitatively and qualitatively, through their proprietary ESG rating system and its direct research and engagement process.

The Investment Manager assesses those ESG factors that could impact the ability of an issuer to generate future sustainable returns. These may include shareholder rights, accounting standards, remuneration, board structure, labour relations, supply chain, data protection, pollution/hazardous waste policies, water usage, and climate change policies.

Additional consideration of environmental and social characteristics of investments are achieved by looking at the investments at a portfolio level for possible positive or adverse exposures. These analyses may include a consideration of their carbon footprint analysis. CarbonVAR and the extent to which investee companies have reduction and efficiency targets in relation to climate change. Social characteristics are additionally analysed through various lenses, for example the lens of alignment with the UN Sustainable Development Goals ("SDGs")169 to help build an understanding of the business and the lens of compliance with the UN Global Compact 2000. 170

The proprietary ESG ratings capture this forward looking analysis with companies assigned a risk rating on each of governance and sustainability (environmental and social) from 1 (low risk) to 5 (high risk) following consideration of environment, social affairs and corporate governance and sustainability factors (as described in the section of the Prospectus entitled "Sustainability Risk").

Companies that have a sustainability risk rating of 5 will not be included in the Fund.

In addition, the Fund will not invest in:

- Companies which generate more than 5% of revenue from tobacco production.
- Companies which generate more than 5% of revenue from the production of weapons.
- Companies which are part of the GICS Industry classification of Oil, Gas and Consumable Fuels.
- Companies involved in the production, sale or distribution of dedicated and key components of anti-personnel mines and cluster munitions.
- Companies assessed as 'fail' under the UN Global Compact.

169 17 sustainable development goals adopted by all United Nations Member States as part of the 2030 Agenda for Sustainable Development.

<sup>&</sup>lt;sup>170</sup> The UN Global Compact is a corporate sustainability initiative and requires participating companies to produce an annual Communication on Progress ("COP") that details their work to embed the Ten Principles into their strategies and operations, as well as efforts to support the societal priorities of labour, environment, human rights and anti-corruption. The COP is a visible expression of commitment to sustainability and stakeholders can view it on a company's profile page.

The Investment Manager applies its ESG process (as set out above) to 100% of the portfolio of the Fund.

The Fund will maintain a portfolio ESG rating higher than that of the Fund's investment universe.

Where the Investment Manager identifies areas that do not meet expectations of best practice on material environmental or social issues, the Investment Manager will engage with companies to encourage improvement.

**TAXONOMY REGULATION:** The Fund promotes environmental characteristics and is classified as an Article 8 pursuant to the Sustainable Finance Disclosure Regulation ((EU) 2019/2088).

The investments underlying the Fund do not take into account the EU criteria for environmentally sustainable economic activities, including enabling or transitional activities, within the meaning of the Taxonomy Regulation at this time and, therefore, there may be zero investments whose economic activities qualify as environmentally sustainable economic activities under the Taxonomy Regulation. However, in line with its ESG methodology, the Fund may hold investments that seek to contribute to climate change mitigation and climate change adaptation.

Investors should note that the "do no significant harm" principle under Taxonomy Regulation applies only to those investments underlying the Fund that take into account the EU criteria for environmentally sustainable economic activities. The investments underlying the remaining portion of the Fund do not take into account the EU criteria for environmentally sustainable economic activities under the Taxonomy Regulation.

The Fund may from time to time invest in preferred shares when the Investment Manager believes such securities provide a compelling yield opportunity while keeping with the Fund's investment objective. The total amount invested in such assets will not exceed 20% of the Fund's Net Asset Value.

The Fund may invest a maximum of 50% of its Net Asset Value in aggregate in equity securities and equity-related securities (including preferred shares, Australian trusts and stapled securities, REITs and low exercise price warrants on equity securities) (i) listed or traded on Regulated Markets (as set out in Schedule III of the Base Prospectus) located in Australia or New Zealand or (ii) listed or traded on Regulated Markets (as set out in Schedule III of the Base Prospectus) located outside of Australia and New Zealand but are issued by companies whose principal activities are conducted in Australia or New Zealand.

The Fund may invest a maximum of 60% of its Net Asset Value in aggregate in REITs and property related securities (equity and equity related securities (including preferred shares, Australian trusts and stapled securities and low exercise price warrants on equity securities) of property companies as included in MSCI's Global Industry Classification Standard (GICS) Industry Group 6010 – Real Estate).

The Fund may invest up to 20% of its Net Asset Value in aggregate in: Money Market Instruments, deposits, derivatives and units or shares of other collective investment schemes within the meaning of Regulation 68(1)(e) of the UCITS Regulations, provided that the Fund may invest no more than 10% of its Net Asset Value in units or shares of such other collective investment schemes, and investments in such schemes will be for the purposes of gaining exposure to the types of instruments described herein or otherwise to pursue the investment objective and policies of the Fund.

The Fund may invest in certain types of derivatives, as described in the "Investment Techniques and Instruments and Financial Derivative Instruments" section in the Base Prospectus, including low exercise price warrants on equity securities, for investment purposes and efficient portfolio management purposes. The Fund may be leveraged to up to 100% of its Net Asset Value as a result of its use of derivatives. The Fund may take long positions in any of the assets described in these policies. The Fund will not take any short positions.

The Fund may invest in Chinese equities (meaning equities issued by companies domiciled in or deriving the predominant portion of their revenues from China), including certain eligible China A-Shares via the Shanghai-Hong Kong Stock Connect and/or Shenzhen-Hong Kong Stock Connect (the "Stock Connects"). The Fund's maximum overall exposure to Chinese equities, including through the

Stock Connects, is 75% of the Fund's Net Asset Value. See the section "Risk Factors – China Market Risks" in the Base Prospectus for a description of certain investment risks in connection with investing in China and through the Stock Connects.

Assets of the Fund may be denominated in currencies other than the Base Currency of the Fund. Therefore, the Fund may be exposed to currency risk due to fluctuations in the exchange rate between such currencies and the Base Currency. The IM will not attempt to mitigate this risk.

Due to its investment policies, this Fund may have particularly volatile performance.

Investors' attention is drawn to the section entitled "Further Information on the Securities in Which the Funds May Invest" in the Base Prospectus.

**BENCHMARK:** The Fund's benchmark is a composite index comprised of 50% MSCI AC Asia Pacific ex Japan REITS (Net Dividends) Index and 50% MSCI AC Asia Pacific ex Japan Utilities (Net Dividends) Index (the "Benchmark"). The Fund is actively managed, and the Investment Manager is not constrained by the Benchmark. The Investment Manager has discretion in selecting investments within the Fund's objective and investment policies. The Investment Manager seeks a dividend yield for the Fund's portfolio that is greater than the Benchmark dividend yield and seeks to grow this yield over time. The Fund uses the Benchmark for performance comparison purposes. There is no guarantee that this will be achieved.

While most of the Fund's investments will be within the Benchmark, the weightings of the Fund's holdings are determined in absolute terms and therefore may differ materially from the weightings in the Benchmark. The Fund will also invest in securities that are not included in the Benchmark. The Fund's percentage exposures to sectors and industries may differ materially from those of the Benchmark. The term 'Net Dividends' in the Benchmark name means that the Benchmark returns reflect the reinvestment of dividends after the deduction of withholding taxes.

FUND CATEGORY: Equity Fund.

**PROFILE OF A TYPICAL INVESTOR:** The Fund could be a suitable investment for investors who are looking to invest in a fund seeking to provide income, and who are willing to accept fluctuations (sometimes significant) in the Net Asset Value per Share of the Fund during the short term.

**PRIMARY RISKS:** The Fund's primary risks are:

- Equity Risks
- China Market Risks
- Risks of Emerging Markets
- Currency Risks
- Custody and Settlement Risks
- Risks of REITs
- Concentration Risk
- Risks of Australian Trusts
- Sustainability Risk

**DERIVATIVE RISK MEASUREMENT METHODOLOGY:** Commitment approach.

**INVESTMENT MANAGER:** Franklin Templeton Australia Limited (trading under the name "Martin Currie Australia").

BASE CURRENCY OF FUND: US Dollar.

#### KEY INFORMATION FOR BUYING, SELLING AND EXCHANGING SHARES: 171

Dealing Deadline: 4.00 pm in New York (Eastern Time) in the United States on the relevant

Dealing Day.

**Valuation Point:** 4.00 pm in New York (Eastern Time) in the United States.

**Settlement:** Three Business Days after the relevant Dealing Day for Share subscriptions.

Five Business Days from receipt by the Administrator of correct redemption

documentation for Share redemptions.

Business Day: A day on which both the retail banks in Hong Kong and Dublin, and the

Australian Stock Exchange, are open for normal business or any such other day as the Directors may determine and notify in advance to Shareholders.

**Share Class Types:** See Summary of Shares table on the following page.

**Fees & Expenses:** See Summary of Shares table on the following page.

<sup>171</sup> See the Base Prospectus for more detailed information.

\_

#### **SUMMARY OF SHARES:**

| SHARE CLASSSES AV   | AILABLE                                       |   |              |             |            |             |            |             |            |                             |            |             |
|---|---|---|--------------|-------------|------------|-------------|------------|-------------|------------|-----------------------------|------------|-------------|
|   | Class<br>A                                    | Class<br>B  | Class<br>C   | Class<br>D  | Class<br>E | Class<br>F  | Class<br>R | Class<br>T  | Class<br>X | Premier<br>Class            | S<br>Class | LM<br>Class |
| Accumulating Share Classes                                      | Yes   | Yes   | Yes          | Yes         | Yes        | Yes         | Yes        | Yes         | Yes        | Yes                         | Yes        | Yes         |
| Distributing Share<br>Classes (other than<br>Plus (e) and Plus) | Yes   | Yes   | Yes          | Yes         | Yes        | Yes         | Yes        | Yes         | Yes        | Yes                         | Yes        | Yes         |
| Frequency of Dividend Declarations                              | Daily, m                                      | onthly, qua   | arterly, ser | ni-annually | y and annı | ually.      |            |             |            |                             |            |             |
| Distributing Plus (e)<br>Share Classes                          | Yes   | No  | No           | Yes         | Yes        | Yes         | Yes        | Yes         | Yes        | Yes                         | Yes        | Yes         |
| Distributing Plus<br>Share Classes                              | Yes   | No  | No           | Yes         | Yes        | Yes         | Yes        | Yes         | Yes        | Yes                         | Yes        | Yes         |
| Frequency of Dividend Declarations                              | Monthly,                                      | quarterly,  | semi-ann     | ually and a | annually.  |             |            |             |            |                             |            |             |
| FEES & EXPENSES   |   |   |              |             |            |             |            |             |            | Ī                           |            |             |
| Initial Sales Charge  | 5.00%   | None  | None         | 5.00%       | 2.50%      | None        | None       | None        | None       | None                        | None       | None        |
| Contingent Deferred Sales Charges                               | None  | 5.00%   | 1.00%        | None        | None       | None        | None       | 3.00%       | None       | None                        | None       | None        |
| Annual Management<br>Fee  | 1.50%   | 2.00%   | 2.00%        | 1.10%       | 2.25%      | 1.25%       | 1.00%      | 1.50%       | 0.75%      | 0.75%                       | 0.44%      | None        |
| Annual Shareholder<br>Services Fee                              | 0.35%   | 0.35%   | 0.35%        | 0.35%       | 0.35%      | None        | 0.35%      | 0.35%       | 0.35%      | None                        | None       | None        |
| Annual Supplemental Distribution Fee                            | None  | None  | None         | None        | None       | None        | None       | 1.00%       | None       | None                        | None       | None        |
| Annual Administration and Depositary Fee                        | 0.15%   | 0.15%   | 0.15%        | 0.15%       | 0.15%      | 0.15%       | 0.15%      | 0.15%       | 0.15%      | 0.15%                       | 0.15%      | 0.15%       |
| OTHER INFORMATION   |   |   |              |             |            |             |            |             |            |                             |            |             |
| Currency<br>Denominations                                       | (CHF); J<br>Dollars (<br>Hungaria<br>Share cl | US Dollars (US\$); Euro (€); Pound Sterling (GBP); Singapore Dollars (SGD); Australian Dollars (AUD); Swiss Francs (CHF); Japanese Yen (JPY); Norwegian Kroner (NOK); Swedish Kronor (SEK); Hong Kong Dollars (HKD); Canadian Dollars (CAD); offshore Chinese renminbi (CNH); New Zealand Dollars (NZD); Korean Won (KRW); Polish Zloty (PLN); Hungarian Forint (HUF); Czech Koruna (CZK).  Share classes in the currencies other than the Base Currency are available in unhedged or hedged versions. Some share class letter types are not available in every currency variation – see Schedule IX of the Base Prospectus for details |              |             |            |             |            |             |            |                             |            |             |
| Minimum Subscription<br>Amounts                                 | Please r                                      | efer to Sch   | nedule IX    | of the Base | e Prospect | tus.        |            |             |            |                             |            |             |
| Share Class Eligibility & Restrictions                          | Please r                                      | efer to Sch   | nedule V d   | f the Base  | Prospect   | us.         |            |             |            |                             |            |             |
| Initial Offer Period  | and sha                                       | II end at   | 4.00 pm (    |             | ) on 21 A  | ugust 202   |            |             |            | ish time) on<br>Directors m |            |             |
| Initial Offer Price   |   | efer to the<br>and Initia   |              |             | e Prospec  | tus entitle | d "Adminis | stration of | the Comp   | any – Minir                 | num Sub    | scription   |

**Product name:** FTGF Martin Currie Asia Pacific Urban Trends Income Fund

Legal entity identifier: 549300REHT50ARB1IW32

# Sustainable investment means an investment in an economic activity that contributes to an environmental or social objective, provided that the investment does not significantly harm any environmental or social objective and that the investee companies follow good

governance practices.

The **EU Taxonomy** is a classification system laid down in Regulation (EU) 2020/852, establishing a list of environmentally sustainable economic activities. That Regulation does not lay down a list of socially sustainable economic activities. Sustainable investments with an environmental objective might be aligned with the Taxonomy or not.

## Environmental and/or social characteristics

| Doe | Does this financial product have a sustainable investment objective?   |    |                       |  |  |  |  |  |  |  |
|-----|--|----|-----------------------|--|--|--|--|--|--|--|
| ••  | Yes  | •• | ×                     | No   |  |  |  |  |  |  |
|     | It will make a minimum of sustainable investments with an environmental objective:%  in economic activities that qualify as environmentally sustainable under the EU Taxonomy  in economic activities that do not qualify as environmentally sustainable under the EU Taxonomy | ŀ  | cha<br>its ob<br>have | romotes Environmental/Social (E/S) racteristics and while it does not have as ojective a sustainable investment, it will a minimum proportion of 50% of inable investments  with an environmental objective in economic activities that qualify as environmentally sustainable under the EU Taxonomy  with an environmental objective in economic activities that do not qualify as environmentally sustainable under the EU Taxonomy  with a social objective |  |  |  |  |  |  |
|     | It will make a minimum of sustainable investments with a social objective:%  |    |                       | motes E/S characteristics, but will not any sustainable investments  |  |  |  |  |  |  |

# What environmental and/or social characteristics are promoted by this financial product?

The environmental and/or social characteristics promoted by the Fund include exposure to companies:

- which are reducing and managing their carbon emissions;
- with limited to no exposure to the fossil fuel industry;
- with a focus on the efficient use of energy and water;
- which are limiting pollution and managing biodiversity risk;
- with good track-records on human rights and employee matters; and
- with no exposure to controversial weapons.

The environmental and/or social characteristics promoted by the Fund will be kept under review and may change from time to time.

No index has been designated as a reference benchmark for the purpose of attaining the environmental or socal characteristics promoted by the Fund.



Sustainability indicators measure how the environmental or social characteristics promoted by the financial product are attained.

# What sustainability indicators are used to measure the attainment of each of the environmental or social characteristics promoted by this financial product?

The sustainability indicators used to measure the attainment of each environmental or social characteristic promoted by the Fund are a combination of internal and external sources, namely:

- the proportion of the Fund held in sustainable investments, as defined by the Investment Manager's proprietary framework based on United Nations Sustainable Development Goals (SDG):
- the Principal Adverse Impact (PAI) Indicators as set out in SFDR;
- internal risk ratings, including governance risk rating and sustainability risk rating;
- carbon cost analysis and modern slavery risk factors, engagement topics and progress against set engagement objectives;
- external Data Metrics (e.g. MSCI) Carbon footprint and ESG scoring; and
- Proportion of companies that have set or have committed to set, science-based targets for greenhouse gas emissions reductions.

# What are the objectives of the sustainable investments that the financial product partially intends to make and how does the sustainable investment contribute to such objectives?

The sustainable investments of the Fund comprise equity securities issued by companies which contribute, through their products or services, to the environmental or social objectives of a relevant subset of targets underlying the 17 SDGs. The SDGs provide the Investment Manager with a lens through which to analyse the sustainability attributes of companies in which the Fund invests. While the 17 SDGs set the overall framework for determining the environmental or social objectives to which a company may contribute, it is a subset of the underlying 169 specific targets that have been identified as most relevant to companies and so the Investment Manager's analysis is focused on the extent to which companies are able to contribute to the relevant targets. The targets relevant to each company are determined by reference to the Investment Manager's proprietary taxonomy of qualifying economic activities for each target.

In addition to contributing to the environmental or social objectives of a relevant subset of targets underlying the SDGs, companies must also pass the Do No Significant Harm (DNSH) criteria, as further detailed below.

#### How do the sustainable investments that the financial product partially intends to make, not cause significant harm to any environmental or social sustainable investment objective?

In addition to identifying potential sustainable investments by mapping companies to a specific subset of targets of the SDGs as detailed above, potential investee companies are subject to the Investment Manager's assessment of the DNSH principle which is conducted in two ways:

- an assessment of compliance with global norms based on the United Nations Global Compact (UNGC) principles and controversies related to the other environmental aspects of the PAI indicators.
- 2. an assessment of DNSH in relation to climate change-related factors highlighted by the PAI indicators, including areas such as business exposure to fossil fuel extraction and a high and unmanaged carbon footprint in a high-emitting industry.

When assessing climate change-related DNSH, the Investment Manager also considers the nature of a company's operations as well as the presence of controversies or signals from the PAI indicators. For each grouping of PAI indicators, the Investment Manager assesses the materiality of each PAI indicator and the presence of potential significant harm, which assessment is conducted using proprietary analysis. The findings from the DNSH assessment may influence the Governance and Sustainability risk ratings assigned by the Investment Manager, however the DNSH assessment is designed to operate as a parallel process to the risk ratings in order to meet the commitment to make 'sustainable investments' under SFDR. The key output of the DNSH assessment is to determine whether any evidence of significant harm exists that would exclude an investment from being considered a sustainable investment.

Principal adverse impacts are the most significant negative impacts of investment decisions on sustainability factors relating to environmental, social and employee matters, respect for human rights, anticorruption and antibribery matters.

How have the indicators for adverse impacts on sustainability factors been taken into account?

The Investment Manager takes into account all 14 PAI mandatory indicators and two additional indicators in its management of the Fund. The two additional indicators are:

- Environmental: Investments in companies without carbon emission reduction initiatives;
   and
- Social: Lack of a human rights policy.

The Investment Manager's analysis of companies takes these factors into account and where the Investment Manager identifies potential material adverse impacts, it will engage with the companies. Under the specific requirements of SFDR, the Investment Manager also reports on the PAI indicators using company sourced data or looks for proxies where these are not available.

For further information on how the Investment Manager's analysis of companies takes these factors into account, please refer to the section below titled "Does this financial product consider principal adverse impact on sustainability factors?"

How are the sustainable investments aligned with the OECD Guidelines for Multinational Enterprises and the UN Guiding Principles on Business and Human Rights? Details:

Any potential sustainable investments that are identified are subject to the Investment Manager's broader ESG analysis that looks at management, culture, social and environmental risk. This analysis is framed around the OECD Guidelines for Multinational Enterprises and the Investment Manager has a specific additional focus on social exploitation risk framed around the UN Guiding Principles on Business and Human Rights.

The UNGC (on which the Fund has binding criteria) sets out 10 principles that set out minimum responsibilities in the areas of human rights, labour, environment and anti-corruption as derived from established conventions.

There is significant overlap between the principles of the UNGC and the OECD Guidelines that are effectively captured by the Investment Manager's UNGC screen. Material other multilateral instruments cited in the guidelines are also building blocks of the OECD guidelines, namely the ILO (International Labour Organisation) Fundamental Principles and the Universal Declaration of Human Rights. These effectively cover potential controversies related to the OECD's key pillars of human rights, labour, environment, anticorruption & consumer protection.

The EU Taxonomy sets out a "do not significant harm" principle by which Taxonomy-aligned investments should not significantly harm EU Taxonomy objectives and is accompanied by specific EU criteria.

The "do no significant harm" principle applies only to those investments underlying the financial product that take into account the EU criteria for environmentally sustainable economic activities. The investments underlying the remaining portion of this financial product do not take into account the EU criteria for environmentally sustainable economic activities.

Any other sustainable investments must also not significantly harm any environmental or social objectives.



# Does this financial product consider principal adverse impacts on sustainability factors?

Χ

Yes. Sustainability factors can have an impact on the companies in which the Fund invests, and the Investment Manager also recognises that companies themselves can have an adverse impact on, for example, the environment, their employees or the communities in which they operate. These adverse impacts include, but are not limited to, the generation of greenhouse gas (GHG) emissions and other forms of pollution or potential violations of the UNGC. The Investment Manager's analysis of

companies takes these factors into account and where it identifies potential material adverse impacts, the Investment Manager will engage with the companies concerned as set out in more detail in the Investment Manager's Stewardship and Engagement Policy. Under the specific requirements of SFDR, the Investment Manager also reports on the PAI indicators using company sourced data or proxies where these are not available.

Analysis of the PAIs is incorporated in the Investment Manager's due diligence on each company. The assessment of the 14 mandatory PAIs and two additional PAIs are grouped into six key areas for assessing materiality. Not all PAIs will be material for every company. The Investment Manager assesses whether any of the six areas are material for the investee company and where material, incorporates these areas into its risk ratings, investment thesis and, if relevant, planned engagement activity.

The six key groupings of the PAIs are as follows:

- Carbon Emissions and Management (PAIs #1 (GHG emissions), #2 (Carbon footprint) & #3 (GHG
  intensity of investee companies) as well as optional PAI on companies without carbon emissions
  reduction initiatives);
- Exposure to companies in the fossil fuel industry (PAI #4 (Exposure to companies active in the fossil fuel sector));
- Energy & Water Efficiency (PAIs #5 (Share of non-renewable energy consumption and production) & #6 (Energy consumption intensity per high impact sector));
- Pollution & Biodiversity (PAIs #7 (Activities negatively affecting biodiversity-sensitive areas), #8
   (Emissions to water) & #9 (Hazardous waste ratio));
- Human Rights and Employee Matters (PAIs #10-13 (Violations of UNGC and OECD Guidelines; Lack of processes and compliance mechanisms to monitor compliance with UNGC and OECD Guidelines; Unadjusted pay gap; and Board diversity) as well as an additional PAI focussed on companies that lack a human rights policy); and
- Exposure to controversial weapons (PAI #14 (Exposure to controversial weapons)).

In some instances, such as PAI #10 (Violations of UNGC and OECD Guidelines), the Fund has binding criteria and will not invest in companies that are assessed as 'fail' under the UNGC. In line with the Investment Manager's Controversial Weapons Policy, the Fund will not hold companies with exposure to controversial weapons.

Information on PAIs on sustainability factors can be found in the Responsible Investment Policy. An updated PAI statement for the Fund will be included in the annual report.

#### What investment strategy does this financial product follow?

The Fund invests at least 80% of its net assets in equity securities and equity-related securities (including preferred shares, Australian trusts and stapled securities, REITs, depositary receipts and low exercise price warrants on equity securities) that are located in developed and/or emerging market countries: (i) listed or traded on Regulated Markets located in the Asia Pacific (ex Japan) region, which includes those countries represented in the MSCI Annual Market Classification Review, or (ii) listed or traded on Regulated Markets located outside of the Asia Pacific (ex-Japan) region but are issued by companies whose principal activities are conducted in countries represented in the MSCI Annual Market Classification Review.

The Investment Manager's strategy focuses on issuers from three main sectors:

- (1) REITs, such as shopping centres, office buildings and industrial buildings;
- (2) infrastructure, such as toll roads, shipping ports, airports and railroads; and
- (3) utilities, such as gas and electricity grids and generators.

The Investment Manager seeks to identify companies with (1) recurring income streams – the Investment Manager seeks companies whose income is less reliant on the economic cycle than other companies and typically shows lower-than-average revenue volatility, (2) a large base of incurred capital expenditure – the Investment Manager prefers companies that have already made a significant capital outlay to companies that do not have operating assets and still need to make significant capital expenditures, (3) an ability to grow without significant additional capital expenditure – the Investment Manager prefers companies that can

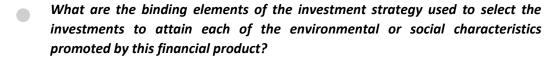


The investment strategy guides investment decisions based on factors such as investment objectives and risk tolerance. escalate revenue and have the capacity to take on new customers using their existing assets, (4) an ability to raise prices without significantly losing business to a competitor – the Investment Manager favours companies with good market shares and/or that operate in industries with high barriers to entry, such that customer demand will remain robust even if end prices increase and (5) quality and stability of established assets – the Investment Manager believes that such assets are likely to lead to less volatility in the share price.

A series of assessments are made in relation to the Fund's holdings to fulfil elements of the Investment Manager's binding criteria including the Governance and Sustainability risk ratings and commitments around a minimum percentage of 'sustainable investments' under SFDR. These are summarised below and discussed in more detail in the sections in relation to binding criteria, sustainable investments and sustainability indicators.

The Investment Manager assesses ESG factors that could impact the ability of a company to generate future sustainable returns. These may include shareholder rights, accounting standards, remuneration, board structure, supply chain, data protection, pollution/hazardous waste policies, water usage, and climate change policies. These characteristics are assessed both quantitatively and qualitatively, through the Investment Manager's proprietary ESG ratings system and its direct research and engagement process. The Investment Manager's proprietary Governance and Sustainability risk ratings act as a summary of the Investment Manager's views on key issues and insight from tools that the Investment Manager uses to make these determinations, which may include but is not limited to the PAIs, Carbon Cost Analysis and Modern Slavery Analysis.

The Investment Manager also assesses the proportion of the Fund that can be classified as a 'sustainable investment' under SFDR. The Investment Manager identifies potential sustainable investments by mapping companies to a specific subset of targets of the SDGs, focusing on the products and services that companies provide and the contributions that they make. Companies are subject to the Investment Manager's assessment of DNSH.



Companies that have a sustainability or governance risk rating of 4 or higher, the rating scale ranging from 1 (low risk) to 5 (high risk), will not be included in the Fund.

*In addition, the Fund will not invest in:* 

- companies which generate more than 5% of revenue from tobacco production;
- companies which generate more than 5% of revenue from the production of weapons;
- companies which are part of the GICS Industry classification of Oil, Gas and Consumable Fuels;
- companies involved in the production, sale or distribution of dedicated and key components of anti personnel mines and cluster munitions;
- companies assessed as 'fail' under the UNGC;

The Investment Manager applies its ESG assessment (as set out above) to 100% of the Fund (ex cash and liquidity instruments).

The Fund will maintain a portfolio ESG rating higher than that of the Fund's investment universe being equities located in developed and/ or emerging market countries where the country is represented in the MSCI AC Asia Pacific ex Japan Index.

Where the Investment Manager identifies areas of material environmental or social issues, that would cause a breach of the binding criteria set out herein, the Investment Manager will engage with companies to encourage improvement. Otherwise, the Investment Manager would divest and the process of divestment would have to take place within 60 day if the company remained in breach of the binding elements.

The Fund will maintain a proportion of sustainable investments above the minimum specified above (50%).

Good governance practices include sound management structures, employee relations, remuneration of staff and tax compliance.



Asset allocation describes the share of investments in specific assets.

Taxonomy-aligned activities are expressed as a share of:

- turnover reflecting the share of revenue from green activities of investee companies
- capital
   expenditure
   (CapEx) showing
   the green
   investments made
   by investee
   companies, e.g. for
   a transition to a
   green economy.
- operational
  expenditure
  (OpEx) reflecting
  green operational
  activities of
  investee
  companies.

What is the committed minimum rate to reduce the scope of the investments considered prior to the application of that investment strategy?

There is no committed minimum rate to reduce the scope of the investments considered prior to the application of the investment strategy.

What is the policy to assess good governance practices of the investee companies?

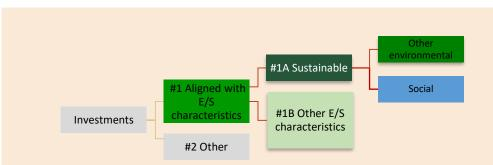
Corporate governance sits at the heart of the Investment Manager's analysis, as it believes this is a fundamental determinant of long-term performance and thus the sustainability of a business.

The Investment Manager's assessment of the quality of corporate governance takes into consideration the local context for the company concerned. The Investment Manager believes that good corporate governance of the companies in which the Fund invests is an essential part of creating shareholder value and delivering investment performance for the Fund's clients. Importantly, problems here tend to go hand in hand with issues on the environmental and social front, making it a very useful barometer for the broader sustainability of a business. For these reasons, the Investment Manager analyses each company and situation on its own merits, within a framework of its Global Corporate Governance Principles and regarding their local corporate governance requirements.

#### What is the asset allocation planned for this financial product?

The Investment Manager employs a binding proprietary ESG methodology which is applied to at least 90% of the Fund's portfolio. The remaining portion (<10%) of the portfolio is not aligned with the promoted characteristics and consists of liquid assets (ancillary liquid assets, bank deposits, money market instruments and money market funds).

Out of the Fund's portfolio segment which is aligned with the promoted environmental and/or social characteristics, the Fund undertakes a further commitment to invest a minimum of 50% of its portfolio to sustainable investments, with the portion of investments aligned with environmental and/or social characteristics.



**#1 Aligned with E/S characteristics** includes the investments of the financial product used to attain the environmental or social characteristics promoted by the financial product.

**#20ther** includes the remaining investments of the financial product which are neither aligned with the environmental or social characteristics, nor are qualified as sustainable investments.

The category **#1 Aligned with E/S characteristics** covers:

- The sub-category **#1A Sustainable** covers sustainable investments with environmental or social objectives.
- The sub-category **#1B Other E/S characteristics** covers investments aligned with the environmental or social characteristics that do not qualify as sustainable investments.

How does the use of derivatives attain the environmental or social characteristics promoted by the financial product?

The Fund may invest in certain types of derivatives including low exercise price warrants, futures (equity and index) and forward currency exchange contracts, for investment purposes or efficient portfolio management purposes, but these do not attain the environmental or social characteristics of the Fund.

To comply with the EU Taxonomy, the criteria for fossil gas include limitations on emissions and switching to renewable power or low-carbon fuels by the end of 2035. For nuclear energy, the criteria include comprehensive safety and waste management rules. **Enabling activities** directly enable other activities to make a substantial contribution to an

Transitional activities are activities for which low-carbon alternatives are not yet available and among others have greenhouse gas emission levels corresponding to the best performance.

environmental

objective.

are sustainable investments with an environmental objective that do not take into account the criteria for environmentally sustainable economic activities under the EU Taxonomy.




To what minimum extent are sustainable investments with an environmental objective aligned with the EU Taxonomy?

0%

Does the financial product invest in fossil gas and/or nuclear energy related activities that comply with the EU Taxonomy<sup>172</sup>?



The two graphs below show in green the minimum percentage of investments that are aligned with the EU Taxonomy. As there is no appropriate methodology to determine the Taxonomy-alignment of sovereign bonds\*, the first graph shows the Taxonomy alignment in relation to all the investments of the financial product including sovereign bonds, while the second graph shows the Taxonomy alignment only in relation to the investments of the financial product other than sovereign bonds.



What is the minimum share of investments in transitional and enabling activities?



What is the minimum share of sustainable investments with an environmental objective that are not aligned with the EU Taxonomy?

0%. The Fund's minimum commitment to sustainable investments is 50% as outlined in this annex and this commitment can be achieved in a variety of ways. However, the Fund does not prioritise one aspect of sustainable investments over another and it does not commit to a minimum share of its sustainable investments being in environmentally sustainable investments. Rather, at any one time, the Fund may hold 50% of its net assets in sustainable investments with an environmental objective and 0% in socially sustainable investments or vice versa.



#### What is the minimum share of socially sustainable investments?

<sup>&</sup>lt;sup>172</sup> Fossil gas and/or nuclear related activities will only comply with the EU Taxonomy where they contribute to limiting climate change ("climate change mitigation") and do not significantly harm any EU Taxonomy objective - see explanatory note in the left hand margin. The full criteria for fossil gas and nuclear energy economic activities that comply with the EU Taxonomy are laid down in Commission Delegated Regulation (EU) 2022/1214.

0%. The Fund's minimum commitment to sustainable investments is 50% as outlined in this annex and this commitment can be achieved in a variety of ways. However, the Fund does not prioritise one aspect of sustainable investments over another and it does not commit to a minimum share of its sustainable investments being in socially sustainable investments. Rather, at any one time, the Fund may hold 50% of its net assets in sustainable investments with an environmental objective and 0% in socially sustainable investments or vice versa.



# What investments are included under "#2 Other", what is their purpose and are there any minimum environmental or social safeguards?

'#2 Other' includes cash or other liquidity instruments for which there are no minimum environmental or social safeguards.



Reference benchmarks are indexes to measure whether the financial product attains the environmental or social characteristics that they promote. Is a specific index designated as a reference benchmark to determine whether this financial product is aligned with the environmental and/or social characteristics that it promotes?

No.

How is the reference benchmark continuously aligned with each of the environmental or social characteristics promoted by the financial product?

N/A

How is the alignment of the investment strategy with the methodology of the index ensured on a continuous basis?

N/A.

How does the designated index differ from a relevant broad market index?

N/A.

Where can the methodology used for the calculation of the designated index be found?

N/A.



Where can I find more product specific information online?

More product-specific information can be found on the website:

www.franklintempleton.ie/91470

#### Fund Supplement for the Legg Mason Martin Currie Asia Pacific Fund

This Supplement is dated 21 February 2023.

This Supplement contains information specific to the Legg Mason Martin Currie Asia Pacific Fund (the "Fund"), a sub-fund of Franklin Templeton Global Funds plc. The Company is an umbrella fund with segregated liability between sub-funds. This Supplement forms part of and should be read in conjunction with the latest Base Prospectus.

The Fund is closed to new subscriptions (including conversions into the Fund) and is in the process of being terminated.

INVESTMENT OBJECTIVE AND POLICIES: Investors should note that an investment in the Fund should not constitute a substantial proportion of an investment portfolio and may not be appropriate for all investors.

The Fund's investment objective is to produce long-term capital growth.

The Fund invests at least 80% of its Net Asset Value in equity securities (including warrants) that are (i) listed or traded on Regulated Markets (as set out in Schedule III of the Base Prospectus) located in the Asia Pacific region (excluding Japan) or (ii) listed or traded on Regulated Markets (as set out in Schedule III of the Base Prospectus) located outside of the Asia Pacific region but are issued by companies whose principal activities are conducted in, or who derive the majority of their business profits from, the Asia Pacific region.

The Investment Manager deems the term "Asia Pacific region" to include Australia, mainland China, Hong Kong, India, Indonesia, Malaysia, New Zealand, Philippines, Singapore, South Korea, Taiwan and Thailand.

The Investment Manager's investment process consists of four components: idea generation, fundamental analysis, peer-group review of stock ideas, and risk-aware portfolio construction. To generate investment ideas, the Investment Manager conducts its own research through direct contact with companies and review of published financial information. It identifies the key variable in any stock ideas and determines whether they are reflected in market prices. The Investment Manager subjects such ideas to fundamental analysis, which includes conducting further research, using financial modeling and analysis, and setting clear profit objectives. In the peer-group review phase, fully developed investment ideas are subject to peer review within the Investment Manager to assess the investment idea. The Investment Manager seeks to construct a portfolio of attractive businesses, typically with characteristics such as favourable prospects, sound balance sheets, healthy cash flow and good corporate governance, which are available at a discount to the Investment Manager's estimate of their intrinsic worth. The Investment Manager assesses those environmental, social and governance (ESG) factors that could impact the ability of an issuer to generate sustainable returns, which may include shareholder rights, accounting standards, remuneration, board structure, supply chain, data protection, pollution/hazardous waste policies, water usage, and climate change policies. The Investment Manager's ESG analysis may influence key financial assumptions such as cost of capital, revenues or costs and thus the estimate of a company's intrinsic value. A poor governance, environmental or social track record for a company can indicate wider sustainability issues and could lessen the attractiveness of the investment. The Investment Manager will also consider each security's impact on the risk profile of the portfolio.

The Investment Manager expects that the Fund's portfolio will typically consist of between 40 to 60 different issuers, though the Fund may hold less than 40 issuers or more than 60 issuers if deemed in the best interests of the Fund by the Investment Manager.

The Fund may invest no more than 10% of its Net Asset Value in units or shares of other collective investment schemes within the meaning of Regulation 68(1)(e) of the UCITS Regulations, and

investments in such schemes will be for the purposes of gaining exposure to the types of instruments described herein or otherwise to pursue the investment objective and policies of the Fund. The Fund may invest in certain types of derivatives, as described in the "Investment Techniques and Instruments and Financial Derivative Instruments" section in the Base Prospectus, including futures (equity and index), low exercise price warrants and forward currency exchange contracts, for investment purposes and efficient portfolio management purposes. The Fund may be leveraged to up to 100% of its Net Asset Value as a result of its use of derivatives. The Fund will not take any short positions.

The Fund may invest in Chinese equities (meaning equities issued by companies domiciled in or deriving the predominant portion of their revenue from China), including certain eligible China A-Shares via the Shanghai-Hong Kong Stock Connect and/or Shenzhen-Hong Kong Stock Connect (the "Stock Connects"). The Fund may also have exposure to China A-Shares indirectly via investments in structured notes, participation notes and low exercise price warrants, where the underlying assets consist of securities issued by companies quoted on Regulated Markets in China, and/or the performance of which is linked to the performance of securities issued by companies quoted on Regulated Markets in China. Only participation notes and structured notes which are unleveraged, securitised and capable of free sale or transfer to other investors and which are purchased through recognised regulated dealers are deemed to be transferable securities which are traded on Regulated Markets. The maximum exposure to Chinese equities, including through the Stock Connects, is the extent of Chinese equities' representation in the MSCI AC (All Country) Asia Pacific ex Japan Index, plus an additional 10%. For example, if 15% of the Index consists of Chinese equities, then the Fund may invest up to 25% of its Net Asset Value in such equities. See the section "Risk Factors - China" Market Risks" in the Base Prospectus for a description of certain investment risks in connection with investing in China and through the Stock Connects.

Assets of the Fund may be denominated in currencies other than the Base Currency of the Fund. Therefore, the Fund may be exposed to currency risk due to fluctuations in the exchange rate between such currencies and the Base Currency. The Investment Manager may or may not try to mitigate this risk using various hedging strategies through the use of derivatives. More information concerning such currency hedging strategies and the risks associated therewith are set forth in the "Investment Techniques and Financial Derivative Instruments" and "Risk Factors" sections in the Base Prospectus.

Due to its investment policies, this Fund may have particularly volatile performance.

Investors' attention is drawn to the section entitled "Further Information on the Securities in Which the Funds May Invest" in the Base Prospectus.

**FUND CATEGORY:** Equity Fund.

**PROFILE OF A TYPICAL INVESTOR:** The Fund could be a suitable investment for investors who are looking to invest in a fund that is seeking to produce long-term capital growth and who are willing to accept fluctuations (sometimes significant) in the Net Asset Value per Share during the short term.

**PRIMARY RISKS:** The Fund's primary risks are:

- Equity Risks
- China Market Risks
- Risks of Emerging Markets
- Currency Risks
- Custody and Settlement Risks
- Risks of Micro, Small and Mid-Sized Company Stocks

**DERIVATIVE RISK MEASUREMENT METHODOLOGY:** Commitment approach.

BASE CURRENCY OF FUND: US Dollar.

#### KEY INFORMATION FOR BUYING, SELLING AND EXCHANGING SHARES: 173

**Dealing Deadline:** 12.00 pm (noon) in London on the relevant Dealing Day.

**Valuation Point:** 12.00 pm (noon) in London.

**Settlement:** Three Business Days after the relevant Dealing Day for Share subscriptions.

Three Business Days from receipt by the Administrator of correct redemption

documentation for Share redemptions.

Business Day: A day on which the retail banks in Hong Kong and the New York Stock

Exchange are open for normal business or any such other day as the Directors

may determine and notify in advance to Shareholders.

**Share Class Types:** See Summary of Shares table below.

**Fees & Expenses:** See Summary of Shares table below.

<sup>173</sup> See the Base Prospectus for more detailed information.

697

#### **SUMMARY OF SHARES:**

| SHARE CLASSES AVAII  | LABLE                                       |  |             |                     |            |         |         |                  |         |          |
|--|---|--|-------------|---------------------|------------|---------|---------|------------------|---------|----------|
|  | Class A                                     | Class B  | Class C     | Class E             | Class F    | Class R | Class X | Premier<br>Class | S Class | LM Class |
| Accumulating Share Classes   | Yes   | Yes  | Yes         | Yes                 | Yes        | Yes     | Yes     | Yes              | Yes     | Yes      |
| Distributing Share<br>Classes<br>(other than Plus (e) and<br>Plus) | Yes   | Yes  | Yes         | Yes                 | Yes        | Yes     | Yes     | Yes              | Yes     | Yes      |
| Frequency of Dividend Declarations                                 | Daily, mor                                  | nthly, quai  | rterly, sen | ni-annuall <u>y</u> | y, annuall | y.      |         |                  |         |          |
| Distributing Plus (e)<br>Share Classes                             | Yes   | No   | No          | Yes                 | Yes        | Yes     | Yes     | Yes              | Yes     | Yes      |
| Distributing Plus Share Classes                                    | Yes   | No   | No          | Yes                 | Yes        | Yes     | Yes     | Yes              | Yes     | Yes      |
| Frequency of Dividend Declarations                                 | Monthly.                                    | Monthly.   |             |                     |            |         |         |                  |         |          |
| FEES & EXPENSES  |   |  |             |                     |            |         |         |                  |         |          |
| Initial Sales Charge   | 5.00%                                       | None   | None        | 2.50%               | None       | None    | None    | None             | None    | None     |
| Contingent Deferred<br>Sales Charges                               | None  | 5.00%  | 1.00%       | None                | None       | None    | None    | None             | None    | None     |
| Annual Management<br>Fee   | 1.50%                                       | 2.00%  | 2.00%       | 2.25%               | 1.25%      | 1.00%   | 0.75%   | 0.75%            | 0.65%   | None     |
| Annual Shareholder<br>Services Fee                                 | 0.35%                                       | 0.35%  | 0.35%       | 0.35%               | None       | 0.35%   | 0.35%   | None             | None    | None     |
| Annual Administration and Depositary Fee                           | 0.15%                                       | 0.15%  | 0.15%       | 0.15%               | 0.15%      | 0.15%   | 0.15%   | 0.15%            | 0.15%   | 0.15%    |
| OTHER INFORMATION  | Ī   |  |             |                     |            | •       | •       |                  |         |          |
| Currency<br>Denominations  | (AUD); S<br>(SEK); H<br>New Zea<br>Share cl | US Dollars (US\$); Euro (€); Pound Sterling (GBP); Singapore Dollars (SGD); Australian Dollars (AUD); Swiss Francs (CHF); Japanese Yen (JPY); Norwegian Kroner (NOK); Swedish Kronor (SEK); Hong Kong Dollars (HKD); Canadian Dollars (CAD); offshore Chinese renminbi (CNH); New Zealand Dollars (NZD); Korean Won (KRW); Polish Zloty (PLN).  Share classes in the currencies other than the Base Currency are available in unhedged or hedged versions. |             |                     |            |         |         |                  |         |          |
| Minimum Subscription<br>Amounts                                    | Please re                                   | efer to Scl  | nedule IX   | of the Ba           | se Prospe  | ectus.  |         |                  |         |          |
| Share Class Eligibility & Restrictions                             | Please re                                   | efer to Sch  | nedule V    | of the Bas          | e Prospe   | ctus.   |         |                  |         |          |

# Fund Supplement for the Legg Mason Martin Currie European Absolute Alpha Fund

This Supplement is dated 21 February 2023.

This Supplement contains information specific to the Legg Mason Martin Currie European Absolute Alpha Fund (the "Fund"), a sub-fund of Franklin Templeton Global Funds plc. The Company is an umbrella fund with segregated liability between sub-funds. This Supplement forms part of and should be read in conjunction with the latest Base Prospectus.

This Fund is closed to new subscriptions (including conversions into the Fund) and is in the process of being terminated.

**INVESTMENT OBJECTIVE AND POLICIES:** The Fund's investment objective is to achieve absolute return over the long term by employing a long/short equity strategy. Long exposure will be principally achieved by investing directly or indirectly (through derivatives or equity-related securities) in equities of companies operating within or servicing the European market. Short exposure will only be achieved by investing indirectly through derivatives. In the Fund name, "Absolute Alpha" refers to the Investment Manager's active investment management skill in seeking to achieve positive returns over the long term, which can have a significant bearing on whether the Fund meets its investment objective.

The Investment Manager focuses on fundamental analysis of securities. The Investment Manager seeks to identify valuation anomalies and take advantage of them through long or synthetic short positions as appropriate. The Investment Manager researches and screens securities issued by European companies, based on earnings, balance sheet strengths and weaknesses, valuations relative to historic trends, cash flow return on investment, and free cash flow to sales. After the initial screen, the Investment Manager analyses companies further, based on factors such as business strategy, barriers to entry, balance sheet monitoring and cash flow generation, as well as visits with company management. The Investment Manager then prices the identified opportunities, focusing on cash flow return on investment. In implementing its ideas, the Investment Manager employs technical analysis (including analysis of various stock price, volume and earnings charts and stock momentum indicators) to try to optimise when to buy and sell for investments.

The Investment Manager complements its stock-picking process with qualitative and quantitative assessments of the macro-economic conditions. In the Investment Manager's qualitative assessment, the Investment Manager has a "traffic light" system whereby its portfolio managers examine numerous factors that give insight into prevailing market conditions and sentiment, and assign a red, amber or green traffic light to each factor. Where the majority of factors are assigned a particular colour, this helps indicate the status of the market: a majority of red lights indicates a period of capital depreciation; a majority of amber lights indicates a period of neutral market performance; and a majority of green lights indicates a period of capital appreciation. The Investment Manager's quantitative assessment examines a series of quantitative indicators (including credit, economic and commodity indicators) to try to identify early signs of change in market sentiment, along with the direction, duration and strength of the change.

**ENVIRONMENTAL**, **SOCIAL AND GOVERNANCE FACTORS**: The Investment Manager assesses environmental, social and governance ("ESG") factors/characteristics. These factors/characteristics are assessed both quantitatively and qualitatively, through their proprietary ESG rating system and its direct research and engagement process.

The Investment Manager assesses those ESG factors that could impact the ability of an issuer to generate future sustainable returns. These may include shareholder rights, accounting standards, remuneration, board structure, labour relations, supply chain, data protection, pollution/hazardous waste policies, water usage, and climate change policies. These characteristics are assessed both quantitatively and qualitatively, through the Investment Manager's proprietary ESG ratings system and its direct research and engagement process.

Additional consideration of environmental and social characteristics of investments are achieved by looking at the investments at a portfolio level for possible positive or adverse exposures. These analyses may include a consideration of carbon footprint analysis, CarbonVAR and the extent to which investee companies have reduction and efficiency targets in relation to climate change. Social characteristics are additionally analysed through various lenses, for example the lens of alignment with the UN Sustainable Development Goals ("SDGs")<sup>174</sup> to help build an understanding of the business and the lens of compliance with the UN Global Compact 2000<sup>175</sup>.

The proprietary ESG ratings capture this forward-looking analysis with companies assigned a risk rating on each of governance and sustainability (environmental and social) from 1 (low risk) to 5 (high risk) following consideration of environment, social affairs and corporate governance sustainability factors (as described in the section of the Prospectus entitled "Sustainability Risk").

Companies that have a sustainability risk rating of 4 or higher will not be included in the Fund.

In addition, the long book of the Fund will not invest in:

- Companies which generate more than 5% of revenue from tobacco production.
- Companies which generate more than 5% of revenue from the production of weapons.
- Companies which generate more than 5% of revenue from direct involvement in extraction of fossil fuels.
- Companies generating revenue from mining of metals and minerals as defined by GICS subindustries Diversified Metals and Mining, Copper, Gold and Precious Metals and Minerals.
- Companies involved in the production, sale or distribution of dedicated and key components of antipersonnel mines and cluster munitions.
- Companies assessed as 'fail' under the UN Global Compact.

The Investment Manager applies its ESG process (as set out above) to 100% of the portfolio of the Fund.

The Fund will maintain a portfolio ESG rating higher than that of the Fund's investment universe.

Where the Investment Manager identifies areas that do not meet expectations of best practice on material environmental or social issues, the manager will engage with companies to encourage improvement.

The short book may include some of or all of the above, as the Investment Manager believes they will over time, reduce in value.

The Investment Manager's process for taking synthetic short positions mirrors its process for taking long positions. For example, when selecting a stock for synthetic shorting, the Investment Manager looks for negative changes in company data and business models; stocks where volumes are unusually high and shares appear to be towards the high end of their valuation range; and stocks with peaking profit margins at the operating level as an indicator of slowing earnings momentum.

The portfolio economic exposure will primarily be derived from equity securities and equity-related securities (and derivatives on such securities). The gross exposure (including long and short positions) to European equities and equity-related securities (including via derivatives) may be up to 200% of the Fund's Net Asset Value. The net exposure (long exposure minus short exposure) to European equities and equity-related securities (including via derivatives) is expected to range from -30% to 100% of the Fund's Net Asset Value. Subject to the above ranges on gross and net exposure, the gross short exposure of the Fund (via derivatives) may be up to 115% of the Fund's Net Asset Value.

-

<sup>&</sup>lt;sup>174</sup> 17 sustainable development goals adopted by all United Nations Member States as part of the 2030 Agenda for Sustainable Development.

<sup>&</sup>lt;sup>175</sup> The UN Global Compact is a corporate sustainability initiative and requires participating companies to produce an annual Communication on Progress ("COP") that details their work to embed the Ten Principles into their strategies and operations, as well as efforts to support the societal priorities of labour, environment, human rights and anti-corruption. The COP is a visible expression of commitment to sustainability and stakeholders can view it on a company's profile page.

The Fund may also hold a significant percentage of its Net Asset Value in deposits and Money Market Instruments, for the purposes of covering derivative positions or on a temporary basis if other compelling investment opportunities are not currently available. Such Money Market Instruments may be issued by issuers located anywhere in the world, provided that all Money Market Instruments will be rated Investment Grade at the time of purchase and that Money Market Instruments denominated in currencies other than Euro will comprise no more than 30% of the Fund's Net Asset Value. **Investors' attention is drawn to the difference between the nature of a deposit and the nature of an investment in the Fund. In particular, investors' attention is drawn to the risk that the principal invested in the Fund, in contrast to a deposit, may fluctuate. The Fund may invest up to 10% of its Net Asset Value in units or shares of other collective investment schemes within the meaning of Regulation 68(1) of the UCITS Regulations, in order to gain exposure to European equities.** 

The Fund may extensively invest (whether for investment purposes or the purposes of efficient portfolio management) in certain types of derivatives, as described in the "Investment Techniques and Instruments and Financial Derivative Instruments" section in the Base Prospectus, including swaps (basic total return), forward currency exchange contracts, options (equity and index), futures (equity and index) and low exercise price warrants. The market risk of the Fund will be measured using the value-at-risk ("VaR") methodology. The absolute VaR of the Fund will not exceed 8.5% of the Fund's Net Asset Value. Investors should note that VaR is a risk measurement tool that makes certain assumptions, which could prove wrong, and has inherent limitations. Funds using VaR may still have substantial losses. The calculation of the absolute VaR is carried out daily. For further information in relation to the VaR methodology and the associated parameters, please see the section "Investment Techniques and Instruments and Financial Derivatives Instruments" in the Base Prospectus. When deemed appropriate by the Investment Manager, the Fund may hold short positions, on individual or baskets of European equities or indices comprised of European equities. The Fund will not directly short securities but instead will hold any short positions through financial derivative instruments of the types described above.

The Fund will attempt to hedge all non-Euro positions to the Euro, so that the Fund is not exposed to any currencies other than the Euro. Please see the "Currency Transactions" section in the Base Prospectus for further information with respect to techniques and instruments which may be employed by the Fund. Due to changes in asset value and portfolio composition, the Fund may from time to time have exposure to currencies other than the Euro.

It is anticipated that under normal conditions, the Fund may be leveraged up to 300% of the Fund's Net Asset Value, with potentially a significant portion of such exposure being generated by short positions. Under exceptional conditions, the Fund may be leveraged up to 800% of the Fund's Net Asset Value. Exceptional circumstances may include periods where the Fund has recently received large subscriptions in currencies other than the Base Currency, thereby requiring the Fund to enter into forward currency exchange contracts. The Investment Manager will calculate leverage using the sum of the notionals of the derivatives held by the Fund.

The Fund may invest up to 10% of its Net Asset Value in securities issued by Russian issuers.

The Fund may have exposure to SFTs subject to the requirements of the Central Bank. The Fund's maximum exposure to total return swaps and SFTs, based on the notional value of such instruments, is 200% of its Net Asset Value. It is anticipated that the Fund will have exposure in the range of 20% to 90% of its Net Asset Value through total return swaps and SFTs.

Investors' attention is drawn to the section entitled "Further Information on the Securities in Which the Fund May Invest" in the Base Prospectus.

BENCHMARK: The Fund's benchmark index is the MSCI Europe (Local) (Net Dividends) Index (the "Benchmark"). The Fund is actively managed. The Investment Manager has discretion in selecting investments within the Fund's objective and investment policies. The Benchmark is used for performance comparison purposes. Some of the Fund's investments will be components of the Benchmark; the weightings of these Fund holdings may differ materially from the weightings in the Benchmark. The Investment Manager will also invest in securities that are not included in the Benchmark, and will take short positions on securities, which may or may not be components of the

Benchmark. The term 'Net Dividends' in the Benchmark name means that the Benchmark returns reflect the reinvestment of dividends after the deduction of withholding taxes.

**FUND CATEGORY:** Equity Fund.

**PROFILE OF A TYPICAL INVESTOR:** The Fund could be a suitable investment for investors who are looking to invest in a fund that is seeking achieve absolute return over the long term by employing a long/short equity strategy.

#### PRIMARY RISKS: The Fund's primary risks are:

- Equity Risks
- Derivatives Risks
- Currency Risks
- Custody and Settlement Risks
- Investments in Absolute Funds
- Risks of Micro, Small and Mid-Sized Company Stocks
- Sustainability Risk

**DERIVATIVE RISK MEASUREMENT METHODOLOGY:** Value-at-Risk. The Fund is subject to an absolute VaR limit of 8.5% of the Fund's Net Asset Value, based on a 10 business day holding period and a "one-tailed" 95% confidence interval.

**INVESTMENT MANAGER:** Martin Currie Investment Management Ltd.

BASE CURRENCY OF FUND: Euro.

#### KEY INFORMATION FOR BUYING, SELLING AND EXCHANGING SHARES: 176

Dealing Deadline: 4.00 pm in New York (Eastern Time) in the United States on the relevant

Dealing Day.

**Valuation Point:** 4.00 pm in New York (Eastern Time) in the United States.

**Settlement:** Three Business Days after the relevant Dealing Day for Share subscriptions.

Three Business Days from receipt by the Administrator of correct redemption

documentation for Share redemptions.

Business Day: A day on which the New York Stock Exchange is open for normal business or

any such other day as the Directors may determine and notify in advance to

Shareholders.

**Share Class Types:** See Summary of Shares table on the following page.

Fees & Expenses: See Summary of Shares table on the following page

 $<sup>^{\</sup>rm 176}$  See the Base Prospectus for more detailed information.

#### **SUMMARY OF SHARES:**

| SHARE CLASSES AVAILABLE   |  |  |  |  |  |  |                 |  |             |  |
|---|--|--|--|--|--|--|-----------------|--|-------------|--|
|   | Class A<br>(PF)  | Class E<br>(PF)  | Class F<br>(PF)  | Class J<br>(PF)  | Class M<br>(PF)  | Class R<br>(PF)  | Class X<br>(PF) | Premier<br>Class<br>(PF)                                   | LM<br>Class |  |
| Accumulating Share Classes                                      | Yes  | Yes  | Yes  | Yes  | Yes  | Yes  | No              | Yes  | Yes         |  |
| Distributing Share<br>Classes (other than<br>Plus (e) and Plus) | Yes  | Yes  | Yes  | Yes  | Yes  | Yes  | No              | Yes  | Yes         |  |
| Frequency of Dividend Declarations                              |  |  | rly, semi-an<br>ly and annu                                |  | annually (ex   | cept for Cla   | ss J Distrib    | uting Shares   | : monthly   |  |
| Distributing Plus (e)<br>Share Classes                          | Yes  | Yes  | Yes  | Yes  | No   | Yes  | No              | Yes  | Yes         |  |
| Distributing Plus<br>Share Classes                              | Yes  | Yes  | Yes  | No   | No   | Yes  | No              | Yes  | Yes         |  |
| Frequency of Dividend Declarations                              | Monthly (eannually).   | except for C   | Class J (PF)   | ) Distributing   | g Plus (e) S   | Shares: mon  | thly, quarte    | rly, semi-an   | nually and  |  |
| FEES & EXPENSES   |  |  |  |  |  |  |                 |  |             |  |
| Initial Sales Charge  | 5.00%  | 2.50%  | None   | None   | None   | None   | N/A             | None   | None        |  |
| Contingent Deferred<br>Sales Charges                            | None   | None   | None   | None   | None   | None   | N/A             | None   | None        |  |
| Annual Management<br>Fee  | 2.00%<br>plus perf.<br>fee if<br>payable<br>(see<br>below)   | 2.75%<br>plus perf.<br>fee if<br>payable<br>(see<br>below) | 1.75%<br>plus perf.<br>fee if<br>payable<br>(see<br>below) | 1.00%<br>plus perf.<br>fee if<br>payable<br>(see<br>below) | 1.50%<br>plus perf.<br>fee if<br>payable<br>(see<br>below) | 1.50%<br>plus perf.<br>fee if<br>payable<br>(see<br>below) | N/A             | 1.50%<br>plus perf.<br>fee if<br>payable<br>(see<br>below) | None        |  |
| Annual Shareholder<br>Services Fee                              | 0.35%  | 0.35%  | None   | None   | 0.35%  | 0.35%  | N/A             | None   | None        |  |
| Annual Administration and Depositary Fee                        | 0.15%  | 0.15%  | 0.15%  | 0.15%  | 0.15%  | 0.15%  | N/A             | 0.15%  | 0.15%       |  |
| OTHER INFORMATION   |  |  |  |  |  |  |                 |  |             |  |
| Currency<br>Denominations                                       | US Dollars (US\$); Euro (€); Pound Sterling (GBP); Singapore Dollars (SGD); Australian Dollars (AUD); Swiss Francs (CHF); Japanese Yen (JPY); Norwegian Kroner (NOK); Swedish Kronor (SEK); Hong Kong Dollars (HKD); Canadian Dollars (CAD); offshore Chinese renminbi (CNH); Brazilian Real (BRL); New Zealand Dollars (NZD); Korean Won (KRW); Polish Zloty (PLN); Hungarian Forint (HUF); Czech Koruna (CZK).  Class J is only available in JPY, US\$, GBP and €.  Share classes in the currencies other than the Base Currency are available in unhedged or hedged versions. |  |  |  |  |  |                 |  |             |  |
| Minimum Subscription<br>Amounts                                 | Please ref   | er to Schedu   | ule IX of the  | Base Prosp   | ectus.   |  |                 |  |             |  |
| Share Class Eligibility & Restrictions                          | Please ref   | er to Schedu   | ule V of the   | Base Prospe  | ectus.   |  |                 |  |             |  |
| Initial Offer Period  | 2 Decemb   | er 2022 and  | l shall end a  | t 4.00 pm N  |  | stern Time)  | on 2 June 2     | 9.00 am (Iris<br>023 or such<br>al Bank.                   |             |  |
| Initial Offer Price   |  | er to the se   |  |  |  | d "Administ  | ration of the   | Company -  | - Minimun   |  |

#### Performance Fee

For purposes of this section, the following capitalised term is defined as follows:

"High Water Mark" means with respect to each PF Share Class of the Fund:

the greater of:

- (i) the initial offer price per Share;
- (ii) the highest Net Asset Value per Share in effect immediately after the end of any previous Calculation Period; and
- (iii) if the PF Share Class launched via a merger of a share class in another fund managed by the Sub-Investment Manager, the high water mark for such share class on the date of the merger as calculated according to the relevant offering document for such other fund.

In addition to the management fees described above, the Investment Manager may be entitled to receive a fee (a "Performance Fee") depending on the performance of the PF Class Shares of the Fund.

For each PF Share Class, the Performance Fee will normally be calculated in respect of each period of twelve months ending on the last Dealing Day in each fiscal year (a "Calculation Period"). For each PF Share Class, the first Calculation Period will be the period commencing on the Business Day immediately following the Dealing Day on which the Net Asset Value is first calculated for the Share Class (the "First Dealing Day") and ending on the last Dealing Day of the fiscal year in which the First Dealing Day occurs (the "First Calculation Period").

For each Calculation Period for each PF Class Share, the Investment Manager shall be entitled to a Performance Fee equal to 20% of the amount, if any, by which the performance of the Net Asset Value per Share during that period exceeds the High Water Mark as at the end of the previous Calculation Period. For Distributing Share Classes, for purposes of measuring the performance of the Net Asset Value per Share during a Calculation Period, any distributions paid during the period shall be added back in to the Net Asset Value.

For each PF Share Class, once payable in respect of a Calculation Period, a Performance Fee will not be affected by any losses experienced by the Fund or the PF Share Class in any subsequent Calculation Period

Any Performance Fee will be accrued on each Dealing Day and will normally be paid within 21 days of the end of the relevant Calculation Period, after verification by the Depositary.

If the Investment Management Agreement is terminated before the last Dealing Day in any fiscal year, for each PF Share Class the Performance Fee in respect of the then-current Calculation Period will be calculated and paid as though the date of termination were the end of the Calculation Period.

In the event that a Shareholder redeems their PF Class Shares prior to the end of a Calculation Period, any accrued Performance Fee attributable to their Shares will crystallise and be paid to the Investment Manager.

The Fund does not operate equalisation accounts for Shareholders with respect to the performance fee accruals.

For more information on these and other fees and charges that are borne by the Fund and the Share Classes, please see the section of the Base Prospectus entitled "Fees and Expenses".

# Fund Supplement for the FTGF Martin Currie Improving Society Fund

This Supplement is dated is 12 June 2023.

This Supplement contains information specific to the FTGF Martin Currie Improving Society Fund (the "Fund"), a sub-fund of Franklin Templeton Global Funds plc. The Company is an umbrella fund with segregated liability between sub-funds. This Supplement forms part of and should be read in conjunction with the latest Base Prospectus.

Prospective investors should refer to the annex to this Supplement regarding the Fund's social objective.

Investors should note that an investment in the Fund should not constitute a substantial proportion of an investment portfolio and may not be appropriate for all investors.

#### **INVESTMENT OBJECTIVE AND POLICIES:**

The objective of the Fund is to deliver long-term capital growth and to contribute to the narrowing of the equality gap and fairness of social opportunity by investing in companies whose products and services contribute to fairness of social opportunity, contribute towards improving wellbeing and inclusion and/or support a just transition towards a sustainable economy.

The Fund is a Sustainable Fund, as per the requirements of Article 9 of the SFDR.

In order to achieve the objective, the Fund will invest in a concentrated, long only, long term portfolio of "Sustainable Investments" as defined under the SFDR. The Sustainable Investments will evidence a specific, significant and measurable impact in support of the investment objective. The Investment Manager achieves the investment objective by investing in companies that contribute to at least one of the following three categories (impact pillars) of the socially sustainable investment objective: improving wellbeing, improving inclusion and supporting a just transition, as further outlined in the annex below.

The Fund will invest at least 90% of its Net Asset Value in equities classified as Sustainable Investments under SFDR, whether directly or indirectly through equity-related securities that are listed or traded on Regulated Markets located anywhere in the world (including Emerging Market Countries), as set out in Schedule III of the Base Prospectus. The Fund is not confined to investing in any specific country or region. However, under normal circumstances, the Investment Manager does not expect exposure to Emerging Market Countries to exceed 30% of the Net Asset Value of the Fund. The fund will have a maximum allocation of 30% to any single sector at any one time.

The Investment Manager expects that the Fund's portfolio will typically consist of between 20 to 35 different issuers, though the Fund may hold less than 20 issuers (provided that the Fund remains sufficiently diversified in accordance with the UCITS Regulations set out in Schedule II of the Base Prospectus) or more than 35 issuers if deemed in the best interests of the Fund by the Investment Manager.

The Fund may invest in Chinese equities (meaning equities issued by companies domiciled in or deriving the predominant portion of their revenues from China), including certain eligible China A-Shares via the Shanghai-Hong Kong Stock Connect and/or Shenzhen-Hong Kong Stock Connect (the "Stock Connects"). The Fund may also have exposure to China A-Shares indirectly via investments in structured notes, participation notes where the underlying assets consists of securities issued by companies quoted on Regulated Markets in China, and/or the performance of which is linked to the performance of securities issued by companies quoted on Regulated Markets in China. Only participation notes and structured notes which are unleveraged, securitised and capable of free sale or transfer to other investors and which are purchased through recognised regulated dealers are deemed to be transferable securities which are traded on Regulated Markets. The maximum indirect investment

in China A-Shares will be limited to 10% of the Fund's Net Asset Value. Although, there is no limit on the maximum overall exposure to Chinese equities, including through the Stock Connects, under normal circumstances, the Investment Manager does not expect exposure to Chinese equities to exceed 10% of the Net Asset Value of the Fund. See the section "Risk Factors – China Market Risks" in the Base Prospectus for a description of certain investment risks in connection with investing in China and through the Stock Connects.

The Fund may invest up to 10% of its Net Asset Value in units or shares of other collective investment schemes within the meaning of Regulation 68(1)(e) of the UCITS Regulations. Investments in such schemes will be for the purposes of gaining exposure to the types of instruments described herein or otherwise to pursue the investment objective or policies of the Fund.

The Fund may use certain types of derivatives, including index futures and forward currency exchange contracts, for efficient portfolio management purposes. Any index futures will relate to equity indices meeting the eligibility requirements of the Central Bank. The Fund may be leveraged up to 100% of its Net Asset Value. Leverage, also referred to as global exposure, is calculated using the commitment approach. The Fund will not take short positions. Derivatives, in general, involve special risks and costs and may result in losses to the Fund.

More information concerning the Fund's use of derivatives, including currency hedging strategies, and the risks associated therewith are set forth in the "Investment Techniques and Financial Derivative Instruments" and "Risk Factors" sections in the Base Prospectus.

Investors' attention is drawn to the section entitled "Further Information on the Securities in Which the Funds May Invest" in the Base Prospectus.

#### **INVESTMENT PROCESS**

The Investment Manager's investment process for the Fund identifies companies whose products or services have a specific and measurable positive societal impact (as detailed in the disclosure under the heading "Impact Analysis" and "Assessing Impact"). The Fund has a long-term, low-turnover investment approach reflecting its fundamental high-conviction research approach and its focus on active engagement to accelerate impact with Fund holdings as further detailed in the following three step investment process:

#### 1) Universe Management

The first step is the application of the Fund's exclusion criteria to the entire available investment universe (MSCI All Country World Index Investable Market Index), as further described below in the section of the annex "What are the binding elements of the investment strategy used to select the investments to attain the sustainable investment objective?".

#### 2) Impact Analysis

The Investment Manager relies on the proprietary United Nations Sustainable Development Goals ("SDGs") framework to map a company's products and services to a subset of targets underlying the SDGs that have been identified as relevant to companies and also makes an initial assessment of the Do No Significant Harm (DNSH) criteria.

Each of the underlying targets within the subset are mapped to one of the Fund's three impact pillars, namely, Improving Wellbeing, Improving Inclusion and Supporting a Just Transition.

The investment process leverages the expertise of the Investment Manager to identify areas of the investment universe which have the greatest opportunity to generate positive societal impact and companies on a global basis which significantly contribute to at least one of the Fund's three impact pillars, as determined by the Investment Manager based on its judgment regarding the significance of the identified target activity to the company (determined using percentage revenue) or its judgment regarding the relevance and importance of the company's products to achieving the relevant target.

#### 3) Assessing Impact

The Investment Manager conducts detailed impact analysis that focuses on the intentionality, additionality and materiality of the impacts created by companies through their products and services. This framework provides a comprehensive, decision-useful tool for assessing the impact, both positive and negative, of companies, through five areas as set out in the annex below in the section "What investment strategy does this financial product follow".

Following an impact analysis as described above, the Investment Manager then carries out an in-depth analysis and valuation of the company, which includes evaluating the company's published financial reports, press releases and investor interaction (i.e. the Investment Manager's interaction with the company as part of the investment process), industry and competitor analysis and detailed financial modelling.

**BENCHMARK:** The Fund is actively managed, and the Investment Manager is not constrained by a Benchmark.

FUND CATEGORY: Equity Fund.

**PROFILE OF A TYPICAL INVESTOR:** The Fund could be a suitable investment for investors who are looking to invest in a fund with a social sustainable investment objective and that is seeking to produce long-term capital appreciation, and who are willing to accept fluctuations (sometimes significant) in the Net Asset Value per Share of the Fund during the short term.

#### **PRIMARY RISKS:** The Fund's primary risks are:

- Equity Risks
- Currency Risks
- Custody and Settlement Risks
- · Risks of Micro, Small and Mid-Sized Company Stocks
- Risks of Emerging Markets
- China Market Risks
- Concentration Risk
- Sustainability Risk
- ESG Risk

Given the investment strategy of the Fund and its risk profile, the likely impact of sustainability risks on the Fund's returns is expected to be low.

**DERIVATIVE RISK MEASUREMENT METHODOLOGY:** Commitment approach.

**INVESTMENT MANAGER:** Martin Currie Investment Management Ltd

BASE CURRENCY OF FUND: US Dollar.

#### KEY INFORMATION FOR BUYING, SELLING AND EXCHANGING SHARES: 177

Dealing Deadline: 4.00 pm in New York (Eastern Time) in the United States on the relevant

Dealing Day.

**Valuation Point:** 4.00 pm in New York (Eastern Time) in the United States.

**Settlement:** Three Business Days after the relevant Dealing Day for Share subscriptions.

Three Business Days from receipt by the Administrator of correct redemption

documentation for Share redemptions.

<sup>&</sup>lt;sup>177</sup> See the Base Prospectus for more detailed information.

**Business Day:** A day on which the New York Stock Exchange is open for normal business or

any such other day as the Directors may determine and notify in advance to

Shareholders.

**Share Class Types:** See Summary of Shares table on the following page.

Fees & Expenses: See Summary of Shares table on the following page.

#### **SUMMARY OF SHARES:**

|  | Class<br>A   | Class<br>B   | Class<br>C | Class<br>E | Class<br>F | Class<br>R | Class<br>T                           | Class<br>X | Premier<br>Class | S<br>Class | LM<br>Class |
|--|--|--|------------|------------|------------|------------|--------------------------------------|------------|------------------|------------|-------------|
| Accumulating<br>Share Classes                                      | Yes  | Yes  | Yes        | Yes        | Yes        | Yes        | Yes                                  | Yes        | Yes              | Yes        | Yes         |
| Distributing Share<br>Classes (other<br>than Plus (e) and<br>Plus) | Yes  | Yes  | Yes        | Yes        | Yes        | Yes        | Yes                                  | Yes        | Yes              | Yes        | Yes         |
| Frequency of<br>Dividend<br>Declarations                           | Daily, monthly, quarterly, semi-annually and annually.   |  |            |            |            |            |                                      |            |                  |            |             |
| Distributing Plus<br>(e) Share Classes                             | No   | No   | No         | No         | No         | No         | No                                   | No         | No               | No         | No          |
| Distributing Plus<br>Share Classes                                 | No   | No   | No         | No         | No         | No         | No                                   | No         | No               | No         | No          |
| FEES & EXPENSES  |  |  |            |            |            |            |                                      |            |                  |            |             |
| Initial Sales<br>Charge  | 5.00%  | None   | None       | 2.50%      | None       | None       | None                                 | None       | None             | None       | None        |
| Contingent<br>Deferred Sales<br>Charges                            | None   | 5.00%  | 1.00%      | None       | None       | None       | 3.00%                                | None       | None             | None       | None        |
| Annual<br>Management Fee   | 1.50%  | 2.00%  | 2.00%      | 2.25%      | 1.25%      | 1.00%      | 1.50%                                | 0.75%      | 0.75%            | 0.65%      | None        |
| Annual<br>Shareholder<br>Services Fee                              | 0.35%  | 0.35%  | 0.35%      | 0.35%      | None       | 0.35%      | 0.35%                                | 0.35%      | None             | None       | None        |
| Annual<br>Supplemental<br>Distribution Fee                         | None   | None   | None       | None       | None       | None       | 1.00%                                | None       | None             | None       | None        |
| Annual<br>Administration and<br>Depositary Fee                     | 0.15%  | 0.15%  | 0.15%      | 0.15%      | 0.15%      | 0.15%      | 0.15%                                | 0.15%      | 0.15%            | 0.15%      | 0.15%       |
| OTHER INFORMATI  | ION  |  |            |            |            |            | L                                    |            | L                |            |             |
| Currency<br>Denominations  | US Dollars (US\$); Euro (€); Pound Sterling (GBP); Singapore Dollars (SGD); Australian Dollars (AUD); Swiss Francs (CHF); Japanese Yen (JPY); Norwegian Kroner (NOK); Swedish Kronor (SEK); Hong Kong Dollars (HKD); Canadian Dollars (CAD); offshore Chinese renminbi (CNH); New Zealand Dollars (NZD); Korean Won (KRW); Polish Zloty (PLN); Hungarian Forint (HUF); Czech Koruna (CZK).  Share classes in the currencies other than the Base Currency are available in unhedged or hedged versions. Some share class letter types are not available in every currency variation – see Schedule IX of the Base Prospectus for details. |  |            |            |            |            |                                      |            |                  |            |             |
| Minimum<br>Subscription<br>Amounts                                 | Please re  | Please refer to Schedule IX of the Base Prospectus.  |            |            |            |            |                                      |            |                  |            |             |
| Share Class<br>Eligibility &<br>Restrictions                       | Please re  | Please refer to Schedule V of the Base Prospectus.   |            |            |            |            |                                      |            |                  |            |             |
| Initial Offer Period   | and shall  | end at 4.0   | 0 pm New   | York (Ea   | stern Time | ) on 12 De | lass shall be<br>cember 202<br>sank. |            |                  |            |             |
| Initial Offer Price  | Please re  | determine, in accordance with the requirements of the Central Bank.  Please refer to the section of the Base Prospectus entitled "Administration of the Company – Minimum Subscription |            |            |            |            |                                      |            |                  |            |             |

Product name: FTGF Martin Currie Improving Society Fund Legal entity identifier: 254900MZ0K8Z3QFWHN23.

#### Sustainable investment means an investment in an economic activity that contributes to an environmental or social objective, provided that the investment does not significantly harm any environmental or social objective and that the investee companies follow good governance

The EU Taxonomy is a classification system laid down in Regulation (EU) 2020/852, establishing a list of environmentally sustainable economic activities. That Regulation does not include a list of socially sustainable economic activities.

Sustainable

investments with an environmental objective might be aligned with the Taxonomy or not.

practices.

Sustainability indicators measure how the sustainable objectives of this financial product are attained.

### Sustainable investment objective

| Does this financial pr  | Ooes this financial product have a sustainable investment objective?   |                         |   |  |  |  |  |  |  |
|---|--|-------------------------|---|--|--|--|--|--|--|
| •• × Yes  |  |                         | No  |  |  |  |  |  |  |
| qualify as e<br>sustainable<br>Taxonomy<br>in econom<br>not qualify | stments with an  | chara<br>its ob<br>have | motes Environmental/Social (E/S) acteristics and while it does not have as jective a sustainable investment, it will a minimum proportion of% of inable investments  with an environmental objective in economic activities that qualify as environmentally sustainable under the EU Taxonomy  with an environmental objective in economic activities that do not qualify as environmentally sustainable under the EU Taxonomy  with a social objective |  |  |  |  |  |  |
| X It will make a mi sustainable inve social objective:              | stments with a   |                         | motes E/S characteristics, but will not any sustainable investments   |  |  |  |  |  |  |
|   | *The Fund commits a minimum of 70% of the porfolio to 'sustainable investments' with a social objective.  **The Fund does not commit to invest a minimum portion of the portfolio in 'sustainable investments' with an |                         |   |  |  |  |  |  |  |
| objective. However, the   |  | able investme           | nts' with an evironmental objective as part of the  |  |  |  |  |  |  |

#### What is the sustainable investment objective of this financial product?

The objective of the Fund is to deliver long-term capital growth and to contribute to the narrowing of the equality gap and fairness of social opportunity. It does this by investing in companies whose products and services: (i) contribute to fairness of social opportunity (ii) contribute towards improving wellbeing, inclusion and/or (iii) support a just transition towards a sustainable economy (each as further detailed in the below bullets):

- Improving Wellbeing: companies positively impacting human health and health outcomes by providing products and services which improve access to care, diagnosis of disease, innovative treatments for both mental and physical conditions, overall wellbeing, and ongoing support for health. This category also includes areas such as nutrition, clean water, and sanitation as they form the very basis of population-level equality of opportunity.
- Improving Inclusion: companies which contribute to the education, improve financial equality, and increase access of individuals to resources regardless of ethnic origin, gender identity, sexual orientation, disability status, and religion or creed in order to advance economic attainment across the population.
- Supporting a Just Transition: this category focuses on supporting populations in a fair and equitable manner as governments and economies move towards a more sustainable framework aimed at combatting climate change and fostering biodiversity. Companies in this category are involved in reskilling, supporting the advancement of the circular economy, and improving the everydayenvironment in which people live, which is impacted by factors such as the level of pollution, provision of safe and effective transport, access to quality housing, and resilience against natural disasters.

No index has been designated as a reference benchmark for the purpose of attaining the sustainable investment objective promoted by the Fund.

# What sustainability indicators are used to measure the attainment of the sustainable investment objective of this financial product?

The sustainability indicators used to measure the attainment of the sustainable investment objective by the Fund are the following:

- The proportion of the Fund represented by sustainable investments with a social objective.
- The proportion of the Fund represented by environmentally sustainable investments that support the Fund's social objective.
- The proportion of the Fund meeting, exceeding and lagging specific impact Key Performance Indicators (KPIs) that are set for each company. Note that the KPIs are not the same for each company, a non-exhaustive list of example KPI's is shown below:
  - 1) sales growth in diagnostic testing business segment (with preference for volume growth versus increases in pricing) for a medtech company
  - 2) number of new social housing units completed for a building company
  - 3) number of new user enrolments to an educational technology platform
  - 4) revenue growth from the segment focussed on small farms in an agricultural equipment maker
  - 5) loan growth in priority social lending sectors from an emerging market bank
- The proportion of the Fund with a structured engagement process in place:
  - o focused on where the Investmetn Manager is engaging on specific company KPIs,; and
  - o focused on improving sustainability related behaviour.

# How do sustainable investments not cause significant harm to any environmental or social sustainable investment objective?

The sustainable investments of the Fund comprise equity securities issued by companies which contribute, through their products or services, to the social or environmental objectives of a relevant subset of targets underlying the 17 Sustainable Development Goals (SDGs). The Fund does not commit to invest a minimum portion of the portfolio into environmentally sustainable objectives. However, the Fund may make sustainable investments with an environmental objective as part of the minimum 90% of the portfolio that will be invested in "sustainable investments" under SFDR. As noted in the

investment objective the fund commits to a minimum of 70% of the portfolio that will be invested in sustainable investments with a social objective.

The SDGs provide the Investment Manager with a lens through which to analyse the sustainability attributes of companies in which the Fund invests. While the 17 SDGs set the overall framework for determining the social or environmental objectives to which a company may contribute, it is a subset of the underlying 169 specific targets that have been identified as most relevant to companies and so the Investment Manager's analysis is focused on the extent to which companies are able to contribute to the relevant targets. Each of the underlying targets within the subset are mapped to one of the impact pillars defined above, namely, Improving Wellbeing, Improving Inclusion and Supporting a Just Transition. The pillar each company sits under is thus dictated by the most relevant target the company contributes to, as determined by the Investment Manager based on its judgment regarding the significance of the target activity to the company (determined using percentage revenue) or its judgment regarding the relevance and importance of the company's products to achieving the relevant target.

In addition to contributing to the environmental or social objectives of a relevant subset of targets underlying the SDGs, companies must also pass the Do No Significant Harm (DNSH) assessment as further detailed below. The Investment Manager's assessment of the DNSH principle is conducted in two ways:

- an assessment of compliance with global norms, based on the United Nations Global Compact (UNGC) principles, and controversies related to the other environmental aspects of the Principal Adverse Impact (PAI) indicators.
- 2. an assessment of DNSH in relation to climate change-related factors highlighted by the PAI indicators, including areas such as business exposure to fossil fuel extraction and a high and unmanaged carbon footprint in a high-emitting industry.

When assessing climate change-related DNSH, the Investment Manager also considers the nature of a company's operations as well as the presence of controversies or signals from the PAI indicators. For each grouping of PAI indicators, the Investment Manager assesses the materiality of each PAI indicator and the presence of potential significant harm, which assessment is conducted using proprietary analysis. The findings from the DNSH assessment may influence the Governance and Sustainability risk ratings assigned by the Investment Manager, however the DNSH assessment is designed to operate as a parallel process to the risk ratings in order to meet the commitment to make 'sustainable investments' under the Sustainable Finance Disclosure Regulation (SFDR). The key output of the DNSH assessment is to determine whether any evidence of significant harm exists that would exclude an investment from being considered a sustainable investment.

## —— How have the indicators for adverse impacts on sustainability factors been taken into account?

The Investment Manager takes into account all 14 PAI mandatory indicators and two additional indicators in its management of the Fund. The two additional indicators are:

- Environmental: Investments in companies without carbon emission reduction initiatives;
   and
- Social: Lack of a human rights policy.

The Investment Manager's analysis of companies takes these factors into account and where the Investment Manager identifies potential material adverse impacts, it will engage with the companies. Under the specific requirements of SFDR, the Investment Manager also reports on the PAI indicators using company sourced data or looks for proxies where these are not available.

For further information on how the Investment Manager's analysis of companies takes these factors into account, please refer to the section below titled "Does this financial product consider principal adverse impact on sustainability factors?".

Principal adverse impacts are the most significant negative impacts of investment decisions on sustainability factors relating to environmental, social and employee matters, respect for human rights, anticorruption and antibribery matters.

How are the sustainable investments aligned with the OECD Guidelines for Multinational Enterprises and the UN Guiding Principles on Business and Human Rights?

Any potential sustainable investments that are identified are subject to the Investment Manager's broader ESG analysis that looks at management, culture, social and environmental risk. This analysis is framed around the Organisation for Economic Co-operation and Development (OECD) Guidelines for Multinational Enterprises and the Investment Manager has a specific additional focus on social exploitation risk framed around the UN Guiding Principles on Business and Human Rights.

The UNGC (on which the Fund has binding criteria) sets out 10 principles that set out minimum responsibilities in the areas of human rights, labour, environment and anti-corruption as derived from established conventions.

There is a significant overlap between the principles of the UNGC and the OECD Guidelines that are effectively captured by the Investment Manager's UNGC screen. Material other multilateral instruments cited in the guidelines are also building blocks of the OECD guidelines, namely the ILO (International Labour Organisation) Fundamental Principles and the Universal Declaration of Human Rights. These effectively cover potential controversies related to the OECD's key pillars of human rights, labour, environment, anticorruption and consumer protection.



# Does this financial product consider principal adverse impacts on sustainability factors?

Yes Sustainability factors can have an impact on the companies in which the Fund invests, and the Investment Manager also recognises that companies themselves can have an adverse impact on, for example, the environment, their employees or the communities in which they operate. These adverse impacts include, but are not limited to, the generation of greenhouse gas (GHG) emissions and other forms of pollution or potential violations of the UNGC. The Investment Manager's analysis of companies takes these factors into account and where it identifies potential material adverse impacts, the Investment Manager engages with the companies concerned as set out in more details in the Investment Manager's Stewardship and Engagement Policy. Under the specific requirements of SFDR, the Investment Manager also reports on the PAI indicators using company sourced data or proxies where these are not available.

Analysis of the PAIs is incorporated in the Investment Manager's due diligence on each company. The assessment of the 14 mandatory PAIs and two additional PAIs are grouped into six key areas for assessing materiality. Not all PAIs will be material for every company. The Investment Manager assesses whether any of the six areas are material for the investee company and, where material, incorporates these areas into its risk ratings, investment thesis and, if relevant, planned engagement activity.

The six key groupings of the PAIs are as follows:

- Carbon Emissions and Management (PAIs #1 (GHG emissions), #2 (Carbon footprint) & #3
   (GHG intensity of investee companies) as well as optional PAI on companies without
   carbon emissions reduction initiatives);
- Exposure to companies in the fossil fuel industry (PAI #4 (Exposure to companies active in the fossil fuel sector));
- Energy Efficiency (PAIs #5 (Share of non-renewable energy consumption and production)
   & #6 (Energy consumption intensity per high impact sector));
- Pollution & Biodiversity (PAIs #7 (Activities negatively affecting biodiversity-sensitive areas), #8 (Emissions to water) & #9 (Hazardous waste ratio));
- Human Rights and Employee Matters (PAIs #10-13 (Violations of UNGC and OECD Guidelines; Lack of processes and compliance mechanisms to monitor compliance with UNGC and OECD Guidelines; Unadjusted pay gap; and Board diversity) as well as an additional PAI focused on companies that lack a human rights policy); and
- Exposure to controversial weapons (PAI #14 (Exposure to controversial weapons)).

In some instances, such as PAI #10 (Violations of UNGC and OECD Guidelines), the Fund has binding criteria and will not invest in companies that are assessed as 'fail' under the UNGC. In line with the Investment Manager's Controversial Weapons Policy, the Fund will not hold companies with exposure to controversial weapons.

Information on PAIs on sustainability factors can be found in the Investment Manager's Responsible Investment Policy. An updated PAI statement for the Fund will be included in the annual report.



#### What investment strategy does this financial product follow?

The objective of the Fund is to deliver long-term capital growth while contributing to fairness of social opportunity and the narrowing of the equality gap.

The investment process of the Fund is used to identify companies whose products or services have a specific and measurable positive societal impact. The Fund has a long-term, low-turnover investment approach reflecting its fundamental high-conviction research approach and its focus on active engagement to accelerate impact with Fund holdings as further detailed in the following investment process steps:

#### 1) <u>Universe Management</u>

The first step is the application of the Fund's exclusion criteria to the entire available investment universe (MSCI ACWI IMI), as further described below in the section "What are the binding elements of the investment strategy used to select the investments to attain the sustainable investment objective?".

#### 2) Impact Analysis

The Investment Manager utilises a proprietary SDG framework to map a company's products and services to a subset of targets underlying the SDGs that have been identified as relevant to corporates and also makes an initial assessment of the DNSH criteria.

Each of the underlying targets within the subset are mapped to one of the Fund's three impact pillars, namely, Improving Wellbeing, Improving Inclusion and Supporting a Just Transition.

The investment process leverages the expertise of the Investment Manager to identify areas of the market which have the greatest opportunity to generate positive impact and companies on a global basis which, following the Investment Manager's impact assessment described below, significantly contribute to at least one of the Fund's three impact pillars, as determined by the Investment Manager based on its judgment regarding the significance of the identified target activity to the company (determined using percentage

The investment strategy guides investment decisions based on factors such as investment objectives and risk tolerance. revenue) or its judgment regarding the relevance and importance of the company's products to achieving the relevant target.

#### 3) Assessing Impact

The Investment Manager conducts detailed impact analysis that focuses on the intentionality, additionality and materiality of the impacts created by companies through their products and services. This framework provides a comprehensive, decision-useful tool for assessing the impact, both positive and negative, of companies, through five areas:

- 1. **What:** Leveraging the product and service mapping from its proprietary SDG framework, the Investment Manager identifies the economic activity that generates impact, determines an appropriate output metric and identifies which of the three categories mentioned above the investment is contributing to. In this analysis the Investment Manager identifies: the impact area, the problem the company is solving and the mechanism for contributing to this.
- 2. **Who:** The Investment Manager then defines who is affected by each activity identified, including individual stakeholders such as end consumers or employees, or broader cohorts such as suppliers, communities, or the environment and also narrows down, if appropriate, where the stakeholder is based to ensure that positive impact is being directed to those who will benefit the most.
- 3. How much: The Investment Manager measures the real-world impact and identifies company specific impact KPIs linked to aspecific theory of change (i.e. the method that explains how a given intervention is expected to lead to a specific change, drawing on causal analysis based on evidence). Please refer to the non-exchaustive list of KPIs mentioned under thesection headed "What sustainability indicators are used to measure the attainment of the sustainable investment objective of this financial product?". The Investment Manager monitors trends against these company specific KPIs to assess whether a company is exceeding, meeting, or lagging its projected impact. Where data is not readily available the Investment Manager engages with the investee company to understand and estimate projected impact.
- 4. Contribution: The Investment Manager assesses the intentionality, additionality and materiality of the impact and assesses the short-, medium- and long-term impact on stakeholders.
- 5. **Risk:** The Risk analysis incorporates an assessment of DNSH including Principal Adverse Impact indicators and the Governance and Sustainability analysis. This helps to identify if companies are not meeting minimum thresholds on corporate behaviour on a range of sustainability issues and areas for initial or ongoing engagement. Once a risk is identified the Investment Manager looks for mitigators against this risk.

#### **Impact Conclusion**

The Investment Manager uses this analysis to inform impact conviction which the team rates on a 1-5 scale, with 1 being high conviction and 5 being low conviction. Once companies which meet impact requirements are identified, a full business analysis is undertaken to determine competitive position, financial strength, and ability to generate returns.

#### Governance and Sustainability rating

The Governance and Sustainability analysis is focused on understanding how the risks and opportunities created by the practices and behaviours of companies may influence their ability to generate sustainable returns. The proprietary Governance and the proprietary Sustainability risk ratings assign a risk rating to companies from 1 (low risk) to 5 (high risk) following consideration on environment, social affairs and corporate governance factors.

#### **Conviction**

Portfolio construction reflects the Investment Manager's conviction on two dimensions: conviction in the likely meaningful impact the company will have on its sustainable investment objective and conviction in the investment case & risk adjusted return opportunity. Based on an in-depth analysis, the Investment Manager expresses conviction on a scale of 1 (high conviction) to 5 (low conviction) for both dimensions.

#### **Engagement**

Engagement focuses on working with companies to identify ways to accelerate and scale up impact alongside the work that the Investment Manage continues to do with companies to improve corporate practices. For each investee company, engagement may consists of:

- Focusing on accelerating and scaling impact
- Improving corporate practices
- Setting out clear objectives for any engagement
- Tracking and reporting on progress of engagements

Each engagement will be tracked against its stage of completion. This is assessed on a scale from 1 representing initial contact on the engagement topic to 5 being the engagement topic being resolved. Where impact conviction has weakened the Investment Manager engages in the first instance to understand the factors surrounding the change. If materially weakened, the Investment Manager may consider an investment's position size within the Fund, and if there is a consensus reached that impact conviction has deteriorated significantly, the investment may be sold in favour of higher conviction ideas. Typically, the Investment Manager allows six months from the engagement occurrence to monitor improvement. If no improvement has been obseved, the divestment process is completed withing 60 days.

#### 4) Portfolio Construction

Portfolio construction reflects the Investment Manager's conviction from both an impact and return perspective.

## What are the binding elements of the investment strategy used to select the investments to attain the sustainable investment objective?

The Fund will invest at least 90% of the portfolio in 'sustainable investments' as defined under SFDR, considering that a maximum of 10% of the portfolio may be invested in instruments (i.e. cash and derivatives) not aligned with the sustainable investment objective.

In addition, the Fund commits a minimum of 70% of the porfolio to 'sustainable investments' with a social objective. The Fund does not commit to invest a minimum portion of the portfolio into environmentally sustainable objectives. However, the Fund may make sustainable investments with an evironmental objective as part of the minimum 90% of the portfolio that will be invested in "sustainable investments" under SFDR. The Fund will not invest in:

- Companies assessed as 'fail' under UN Global Compact Principles.
- Companies which generate more than 5% of revenue from tobacco production, distribution or wholesale trading.
- Companies which generate more than 5% of revenue from the production or distribution of conventional weapons.
- Companies which generate more than 5% of revenue from the production or distribution of fossil fuels.
- Companies which generate more than 5% revenue from coal-based power generation or the mining or distribution of thermal coal.
- Companies which produce or distribute controversial weapons (i.e., anti-personnel mines, nuclear weaponry biological & chemical weaponry and cluster munitions).
- Companies which generate more than 10% of revenue from nuclear power generation.
- Companies which generate more than 5% of revenue from the production of alcohol.

facilities, or licensing of gambling products. Companies which generate more than 5% of revenue from the production, distribution or retail of adult

Companies which generate more than 5% of revenue from ownership or operations of gambling

The Investment Manager applies its ESG process to 100% of the portfolio of the Fund (excluding a maximum 10% that may be investments in cash and liquidity instruments). Companies that have a sustainability or

governance rating of 4 or higher from the proprietary ESG risk assessment will not be included in the Fund.

The Fund will maintain a portfolio MSCI ESG rating higher than that of the Fund's investment universe (MSCI ACWI IMI).

In addition to industry related exclusions and those related to UNGC the Investment Manager does not invest in companies that are in the lowest 20% of ratings (0-10 scale) in the MSCI ACWI IMI index using MSCI's Industry Adjusted Score (IAS).

What is the policy to assess good governance practices of the investee companies?

Corporate governance sits at the heart of the Investment Manager's analysis, as it believes this is a Fundamental determinant of long-term performance and thus the sustainability of a business.

The Investment Manager's assessment of the quality of corporate governance takes into consideration the local context for the company concerned. The Investment Manager believes that good corporate governance of the companies in which the Fund invests is an essential part of creating shareholder value and delivering investment performance for the Fund's clients. Importantly, problems here tend to go hand in hand with issues on the environmental and social front, making it a very useful barometer for the broader sustainability of a business. For these reasons, the Investment Manager analyses each company and situation on its own merits, within a framework of its Global Corporate Governance Principles and regarding their local corporate governance requirements.

The Investment Manager's proprietary ESG risk assessment encompasses both Governance and Sustainability factors. The Governance factors focus on:

- Ownership & Governance Structure
- **Management & Diversity**
- Capital Allocation & Incentives
- Disclosure, Target Setting & Delivery
- **Externalities**


entertainment.



Asset allocation describes the share of investments in specific assets.

#### What is the asset allocation and the minimum share of sustainable investments?

The Investment Manager employs a binding proprietary ESG methodology which is applied to at least 90% of the portfolio, which constitutes the sustainable investment portion in the Fund's portfolio. The Fund has a commitment to a minimum of 70% sustainable investments with a social objective. The remaining portion (<10%) of the portfolio is not aligned with the sustainable investment objective of the Fund and it consists in cash and liquidity instruments.



How does the use of derivatives attain the sustainable investment objective?

The Fund does not use derivatives to attain the sustainable investment objective.

expressed as a share of:
- turnover

Taxonomy-aligned

activities are

- reflecting the share of revenue from green activities of investee companies
- expenditure
  (CapEx) showing
  the green
  investments made
  by investee
  companies, e.g. for
  a transition to a
  green economy.

operational expenditure (OpEx) reflecting green operational activities of investee companies.



To what minimum extent are sustainable investments with an environmental objective aligned with the EU Taxonomy?

The Fund does not invest in sustainable investments with an environmental objective aligned with the EU Taxonomy.

Does the financial product invest in fossil gas and/or nuclear energy related activities that comply with the EU Taxonomy<sup>178</sup>?

|   | Yes: |               |                   |
|---|------|---------------|-------------------|
|   |      | In fossil gas | In nuclear energy |
| X | No   |               |                   |

<sup>&</sup>lt;sup>178</sup> Fossil gas and/or nuclear related activities will only comply with the EU Taxonomy where they contribute to limiting climate change ("climate change mitigation") and do not significantly harm any EU Taxonomy objectives - see explanatory note in the left hand margin. The full criteria for fossil gas and nuclear energy economic activities that comply with the EU Taxonomy are laid down in Commission Delegated Regulation (EU) 2022/1214.

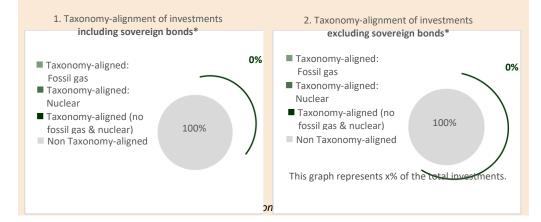
To comply with the EU Taxonomy, the criteria for fossil gas include limitations on emissions and switching to fully renewable power or low-carbon fuels by the end of 2035. For nuclear energy, the criteria include comprehensive safety and waste management rules.

Enabling activities directly enable other activities to make a substantial contribution to an environmental objective.

Transitional activities are activities for which low-carbon alternatives are not yet available and among others have greenhouse gas emission levels corresponding to the best performance.

are
sustainable
investments with an
environmental
objective that do
not take into
account the criteria
for environmentaly
sustainable
economic activities
under the EU
Taxonomy.

The two graphs below show in green the minimum percentage of investments that are aligned with the EU Taxonomy. As there is no appropriate methodology to determine the Taxonomy-alignment of sovereign bonds\*, the first graph shows the Taxonomy alignment in relation to all the investments of the financial product including sovereign bonds, while the second graph shows the Taxonomy alignment only in relation to the investments of the financial product other than sovereign bonds.



What is the minimum share of investments in transitional and enabling activities?

The Fund does not invest in transitional and enabling activities.



What is the minimum share of sustainable investments with an environmental objective that are not aligned with the EU Taxonomy?

0%.The Fund does not commit to invest a minimum portion of the portfolio into environmentally sustainable objectives. However, the Fund may make sustainable investments with an evironmental objective as part of the minimum 90% of the portfolio that will be invested in "sustainable investments" under SFDR.



What is the minimum share of sustainable investments with a social objective?

70%.



What investments are included under "#2 Not sustainable", what is their purpose and are there any minimum environmental or social safeguards?

"#2 Not Sustainable" includes cash and other liquidity. For liquid assets, the Investment Manager applies minimum environmental and social safeguards by verifying that the counterparties used for placement of deposits meet the EU Taxonomy Safeguards, as assessed by MSCI. The limited proportion of investments under "#2 Not sustainable" and the applicable minimum safeguards do not affect the delivery of the sustainable investment objectives of the Fund on continuous basis.



Is a specific index designated as a reference benchmark to meet the sustainable investment objective?

Ν

Reference benchmarks are indexes to measure whether the financial product attains the sustainable investment objective. How does the reference benchmark take into account sustainability factors in a way that is continuously aligned with the sustainable investment objective?

N/A

How is the alignment of the investment strategy with the methodology of the index ensured on a continuous basis?

N/A

How does the designated index differ from a relevant broad market index?

N/A

Where can the methodology used for the calculation of the designated index be found?

N/A



Where can I find more product specific information online?

More product-specific information can be found on the website:

www.franklintempleton.ie/36605

# Fund Supplement for the FTGF Martin Currie European Select Absolute Alpha Fund

This Supplement is dated 21 February 2023.

This Supplement contains information specific to the FTGF Martin Currie European Select Absolute Alpha Fund (the "Fund"), a sub-fund of Franklin Templeton Global Funds plc. The Company is an umbrella fund with segregated liability between sub-funds. This Supplement forms part of and should be read in conjunction with the latest Base Prospectus.

#### **INVESTMENT OBJECTIVE AND POLICIES:**

The Fund's investment objective is to achieve absolute return over the long term by employing a long/short equity strategy. Long exposure will be principally achieved by investing directly or indirectly (through financial derivative instruments or equity-related securities) in equities of companies operating within or servicing the European market. The Fund may invest extensively (whether for investment purposes or for efficient portfolio management) in derivatives. Short exposure will only be achieved by investing indirectly through derivatives on the Euro STOXX 50 and FTSE 100 indices (provided such indices continue to be eligible indices according to the requirements of the Central Bank) and other indices comprised of European equities which meet the requirements of the Central Bank. The Euro STOXX 50 is a stock index comprised of 50 large-capitalisation stocks in the Eurozone (comprised of EU Member States that have adopted the Euro as their currency). The FTSE 100 is comprised of the 100 companies listed on the London Stock Exchange with the highest market capitalisation. Both the Euro STOXX 50 and FTSE 100 indices are re-balanced on a quarterly basis.

In the Fund name, "Absolute Alpha" refers to the Investment Manager's active investment management skill in seeking to achieve positive returns over the long term, which can have a significant bearing on whether the Fund meets its investment objective.

In implementing its strategy for the Fund's long positions, which as noted above will be principally achieved by investing directly or indirectly (through derivatives or equity-related securities) in equities of companies operating within or servicing the European market, the Investment Manager focuses on fundamental analysis of securities. The Investment Manager seeks to identify valuation anomalies and take advantage of them through long positions. The Investment Manager researches and screens securities issued by European companies, based on earnings, balance sheet strengths and weaknesses, valuations relative to historic trends, cash flow return on investment, and free cash flow to sales. After the initial screen, the Investment Manager analyses companies further, based on factors such as business strategy, barriers to entry, balance sheet monitoring and cash flow generation, as well as visits with company management. The Investment Manager then prices the identified opportunities, focusing on cash flow return on investment. In implementing its ideas, the Investment Manager employs technical analysis (including analysis of various stock price, volume and earnings charts and stock momentum indicators) to try to optimise when to buy and sell for investments.

The Investment Manager complements its long-only stock-picking process (discussed above) with qualitative and quantitative assessments of the macro-economic conditions. In the Investment Manager's qualitative assessment, the Investment Manager has a "traffic light" system whereby its portfolio managers examine numerous factors that give insight into prevailing market conditions and sentiment, and assign a red, amber or green traffic light to each factor. Where the majority of factors are assigned a particular colour, this helps indicate the status of the market: a majority of red lights indicates a period of capital depreciation; a majority of amber lights indicates a period of neutral market performance; and a majority of green lights indicates a period of capital appreciation. The Investment Manager's quantitative assessment examines a series of indicators (including credit, economic and commodity indicators) to try to identify early signs of change in market sentiment, along with the direction, duration and strength of the change. This assessment of macro-economic conditions informs the net exposure of the Fund and the extent to which the Investment Manager actively manages the net exposure of the portfolio, in order to seek to hedge the Fund's long positions or to generate

additional returns, by taking short positions in financial derivative instruments on the Euro STOXX 50 and FTSE 100 indices, and other indices comprised of European equities which meet the requirements of the Central Bank.

More information about the Euro STOXX 50 and FTSE 100, and details of any other indices to which the Fund may gain exposure, shall be available upon request from the Investment Manager. Such indices will be re-balanced on a periodic basis, typically at least annually, but such re-balancing is not expected to have a material effect on the costs incurred by the Fund within this strategy. For any index, should the weighting of any particular index constituent exceed the investment restrictions permitted by the Central Bank, the Investment Manager will adopt as a priority objective the remedying of that situation, taking due account of the interests of Shareholders.

The portfolio economic exposure will primarily be derived from equity securities, equity-related securities and equity indices (and derivatives on such securities and indices). The gross exposure (including long and short positions) to European equities, equity-related securities and equity indices (including via derivatives) may be up to 200% of the Fund's Net Asset Value. The net exposure (long exposure minus short exposure) to European equities, equity-related securities and equity indices (including via derivatives) is expected to range from -30% to 100% of the Fund's Net Asset Value. Subject to the above ranges on gross and net exposure, the gross short exposure of the Fund (via derivatives) may be up to 115% of the Fund's Net Asset Value.

The Fund may also hold a significant percentage of its Net Asset Value in deposits and Money Market Instruments, for the purposes of covering financial derivative instrument positions or on a temporary basis if other compelling investment opportunities are not currently available. Such Money Market Instruments may be issued by issuers located anywhere in the world, provided that all Money Market Instruments will be rated Investment Grade at the time of purchase and that Money Market Instruments denominated in currencies other than Euro will typically comprise no more than 30% of the Fund's Net Asset Value.

Investors' attention is drawn to the difference between the nature of a deposit and the nature of an investment in the Fund. In particular, investors' attention is drawn to the risk that the principal invested in the Fund, in contrast to a deposit, may fluctuate.

The Fund may invest up to 10% of its Net Asset Value in units or shares of other collective investment schemes within the meaning of Regulation 68(1) of the UCITS Regulations, in order to gain exposure to European equities.

As detailed above, the Fund may invest extensively (whether for investment purposes or efficient portfolio management) in certain types of derivatives including swaps (basic total return), forward currency exchange contracts, options (equity and index), futures (equity and index) and low exercise price warrants, as described in the "Investment Techniques and Instruments and Financial Derivative Instruments" section in the Base Prospectus".

The market risk of the Fund will be measured using the value-at-risk ("VaR") methodology. The absolute VaR of the Fund will not exceed 8.5% of the Fund's Net Asset Value. Investors should note that VaR is a risk measurement tool that makes certain assumptions, which could prove wrong, and has inherent limitations. Funds using VaR may still have substantial losses.

The calculation of the absolute VaR is carried out daily. For further information in relation to the VaR methodology and the associated parameters, please see the section "Investment Techniques and Instruments and Financial Derivatives Instruments" in the Base Prospectus. When deemed appropriate by the Investment Manager, the Fund may hold short positions on indices comprised of European equities. The Fund will not directly short securities but instead will hold any short positions through financial derivative instruments on the Euro STOXX 50 and FTSE 100 indices, and other indices comprised of European equities which meet the requirements of the Central Bank.

The Fund expects to hedge all non-Euro positions to the Euro, so that the Fund is not exposed to any currencies other than the Euro. Please see the "Currency Transactions" section in the Base Prospectus for further information with respect to techniques and instruments which may be employed by the Fund.

Due to changes in asset value and portfolio composition, the Fund may from time to time have exposure to currencies other than the Euro.

It is anticipated that under normal conditions, the Fund may be leveraged up to 300% of the Fund's Net Asset Value, with potentially a significant portion of such exposure being generated by short positions. Under exceptional conditions, the Fund may be leveraged up to 800% of the Fund's Net Asset Value. Exceptional circumstances may include periods where the Fund has recently received large subscriptions in currencies other than the Base Currency, thereby requiring the Fund to enter into forward currency exchange contracts. The -Investment Manager will calculate leverage using the sum of the notionals of the derivatives held by the Fund.

The Fund may invest up to 10% of its Net Asset Value in securities issued by Russian issuers.

The Fund may have exposure to SFTs subject to the requirements of the Central Bank. The Fund's maximum exposure to total return swaps and SFTs, based on the notional value of such instruments, is 200% of its Net Asset Value. It is anticipated that the Fund will have exposure in the range of 10% to 40% of its Net Asset Value through total return swaps and SFT.

Investors' attention is drawn to the section entitled "Further Information on the Securities in Which the Fund May Invest" in the Base Prospectus.

**BENCHMARK:** The Fund's benchmark index is the MSCI Europe (Local) (Net Dividends) Index (the "Benchmark"). The Fund is actively managed. The Investment Manager has discretion in selecting investments within the Fund's objective and investment policies. The Benchmark is used for performance comparison purposes. Some of the Fund's investments will be components of the Benchmark; the weightings of these Fund holdings may differ materially from the weightings in the Benchmark. The Investment Manager will also invest in securities that are not included in the Benchmark. The term 'Net Dividends' in the Benchmark name means that the Benchmark returns reflect the reinvestment of dividends after the deduction of withholding taxes.

**FUND CATEGORY:** Equity Fund.

**PROFILE OF A TYPICAL INVESTOR:** The Fund could be a suitable investment for investors who are looking to invest in a fund that is seeking achieve absolute return over the long term by employing a long/short equity strategy.

**PRIMARY RISKS:** The Fund's primary risks are:

- Equity Risks
- Derivatives Risks
- Custody and Settlement Risks
- Risks of Micro, Small and Mid-Sized Company Stocks (excluding risks relating to micro-sized and small company stocks)
- Investments in Absolute Funds

**DERIVATIVE RISK MEASUREMENT METHODOLOGY:** Value-at-Risk. The Fund is subject to an absolute VaR limit of 8.5% of the Fund's Net Asset Value, based on a 10 business day holding period and a "one-tailed" 95% confidence interval.

**INVESTMENT MANAGER:** Martin Currie Investment Management Ltd.

BASE CURRENCY OF FUND: Euro.

#### KEY INFORMATION FOR BUYING, SELLING AND EXCHANGING SHARES: 179

Dealing Deadline: 4.00 pm in New York (Eastern Time) in the United States on the relevant

Dealing Day.

**Valuation Point:** 4.00 pm in New York (Eastern Time) in the United States.

**Settlement:** Three Business Days after the relevant Dealing Day for Share subscriptions.

Three Business Days from receipt by the Administrator of correct redemption

documentation for Share redemptions.

Business Day: A day on which the New York Stock Exchange is open for normal business or

any such other day as the Directors may determine and notify in advance to

Shareholders.

**Share Class Types:** See Summary of Shares table on the following page.

Fees & Expenses: See Summary of Shares table on the following page

 $^{\rm 179}$  See the Base Prospectus for more detailed information.

. .

#### **SUMMARY OF SHARES:**

|  | Class A<br>(PF)  | Class E<br>(PF)   | Class F<br>(PF)  | Class M<br>(PF)  | Class R<br>(PF)  | Class X<br>(PF) | Premier<br>Class<br>(PF)                                   | LM<br>Class |  |  |  |  |
|--|--|---|--|--|--|-----------------|--|-------------|--|--|--|--|
| Accumulating Share Classes                                       | Yes  | Yes   | Yes  | Yes  | Yes  | No              | Yes  | Yes         |  |  |  |  |
| Distributing Share<br>Classes<br>(other than Plus € and<br>Plus) | Yes  | Yes   | Yes  | Yes  | Yes  | No              | Yes  | Yes         |  |  |  |  |
| Frequency of Dividend Declarations                               | Daily, month   | Daily, monthly, quarterly, semi-annually and annually.  |  |  |  |                 |  |             |  |  |  |  |
| Distributing Plus (e)<br>Share Classes                           | Yes  | Yes   | Yes  | No   | Yes  | No              | Yes  | Yes         |  |  |  |  |
| Distributing Plus Share Classes                                  | Yes  | Yes   | Yes  | No   | Yes  | No              | Yes  | Yes         |  |  |  |  |
| Frequency of Dividend<br>Declaration                             |  |   |  |  |  |                 |  |             |  |  |  |  |
| FEES & EXPENSES  |  | T   | 1  | 1  | 1  | T               | 1  |             |  |  |  |  |
| Initial Sales Charge   | 5.00%  | 2.50%   | None   | None   | None   | N/A             | None   | None        |  |  |  |  |
| Contingent Deferred<br>Sales Charges                             | None   | None  | None   | None   | None   | N/A             | None   | None        |  |  |  |  |
| Annual Management<br>Fee   | 2.00%<br>plus perf.<br>fee if<br>payable<br>(see<br>below) | 2.75%<br>plus perf.<br>fee if<br>payable<br>(see<br>below)  | 1.75%<br>plus perf.<br>fee if<br>payable<br>(see<br>below) | 1.50%<br>plus perf.<br>fee if<br>payable<br>(see<br>below) | 1.50%<br>plus perf.<br>fee if<br>payable<br>(see<br>below) | N/A             | 1.50%<br>plus perf.<br>fee if<br>payable<br>(see<br>below) | None        |  |  |  |  |
| Annual Shareholder<br>Services Fee                               | 0.35%  | 0.35%   | None   | 0.35%  | 0.35%  | N/A             | None   | None        |  |  |  |  |
| Annual Administration and Depositary Fee                         | 0.15%  | 0.15%   | 0.15%  | 0.15%  | 0.15%  | N/A             | 0.15%  | 0.15%       |  |  |  |  |
| OTHER INFORMATION  |  |   |  |  |  |                 | _  |             |  |  |  |  |
| Currency Denominations   | Swiss Franc<br>Kong Dollars<br>(NZD); Kore                 | US Dollars (US\$); Euro (€); Pound Sterling (GBP); Singapore Dollars (SGD); Australian Dollars (AUD); Swiss Francs (CHF); Japanese Yen (JPY); Norwegian Kroner (NOK); Swedish Kronor (SEK); Hong Kong Dollars (HKD); Canadian Dollars (CAD); offshore Chinese renminbi (CNH); New Zealand Dollars (NZD); Korean Won (KRW); Polish Zloty (PLN); Hungarian Forint (HUF); Czech Koruna (CZK). Share classes in the currencies other than the Base Currency are available in unhedged or hedged to the correlated states. |  |  |  |                 |  |             |  |  |  |  |
| Minimum Subscription<br>Amounts                                  | Please refer   | to Schedule   | IX of the Bas  | se Prospectus  | S.   |                 |  |             |  |  |  |  |
| Share Class Eligibility & Restrictions                           | Please refer   | to Schedule   | V of the Bas   | e Prospectus   |  |                 |  |             |  |  |  |  |
| Initial Offer Period   | on 22 Febru  | The initial offer period for each new and/or unlaunched Share Class shall begin at 9.00 am (Irish time on 22 February 2023 and shall end at 4.00 pm New York (Eastern Time) on 21 August 2023 or sucl other date as the Directors may determine, in accordance with the requirements of the Central Bank.   |  |  |  |                 |  |             |  |  |  |  |

#### Performance Fee

For purposes of this section, the following capitalised term is defined as follows:

"High Water Mark" means with respect to each PF Share Class of the Fund:

the greater of:

- (i) the initial offer price per Share; and
- (ii) the highest Net Asset Value per Share in effect immediately after the end of any previous Calculation Period.

In addition to the management fees described above, the Investment Manager may be entitled to receive a fee (a "Performance Fee") depending on the performance of the PF Class Shares of the Fund.

For each PF Share Class, the Performance Fee will normally be calculated in respect of each period of twelve months ending on the last Dealing Day in each fiscal year (a "Calculation Period"). For each PF Share Class, the first Calculation Period will be the period commencing on the Business Day immediately following the Dealing Day on which the Net Asset Value is first calculated for the Share Class (the "First Dealing Day") and ending on the last Dealing Day of the fiscal year in which the First Dealing Day occurs (the "First Calculation Period").

For each Calculation Period for each PF Class Share, the Investment Manager shall be entitled to a Performance Fee equal to 20% of the amount, if any, by which the performance of the Net Asset Value per Share during that period exceeds the High Water Mark as at the end of the previous Calculation Period. For Distributing Share Classes, for purposes of measuring the performance of the Net Asset Value per Share during a Calculation Period, any distributions paid during the period shall be added back in to the Net Asset Value.

For each PF Share Class, once payable in respect of a Calculation Period, a Performance Fee will not be affected by any losses experienced by the Fund or the PF Share Class in any subsequent Calculation Period.

Any Performance Fee will be accrued on each Dealing Day and will normally be paid within 21 days of the end of the relevant Calculation Period, after verification by the Depositary.

If the Investment Management Agreement is terminated before the last Dealing Day in any fiscal year, for each PF Share Class the Performance Fee in respect of the then-current Calculation Period will be calculated and paid as though the date of termination were the end of the Calculation Period.

In the event that a Shareholder redeems their PF Class Shares prior to the end of a Calculation Period, any accrued Performance Fee attributable to their Shares will crystallise and be paid to the Investment Manager.

The Fund does not operate equalisation accounts for Shareholders with respect to the performance fee accruals.

For more information on these and other fees and charges that are borne by the Fund and the Share Classes, please see the section of the Base Prospectus entitled "Fees and Expenses".

## Fund Supplement for the FTGF Martin Currie Global Emerging Markets Fund

This Supplement is dated 28 April 2023.

This Supplement contains information specific to the FTGF Martin Currie Global Emerging Markets Fund (the "Fund"), a sub-fund of Franklin Templeton Global Funds plc. The Company is an umbrella fund with segregated liability between sub-funds. This Supplement forms part of and should be read in conjunction with the latest Base Prospectus.

Prospective investors should refer to the annex to this Supplement regarding the Fund's environmental and / or social characteristics.

INVESTMENT OBJECTIVE AND POLICIES: Investors should note that an investment in the Fund should not constitute a substantial proportion of an investment portfolio and may not be appropriate for all investors.

The Fund's investment objective is to produce long-term capital growth.

The Fund invests at least 80% of its Net Asset Value in equity securities (including warrants) that are listed or traded on a Regulated Market (as set out in Schedule III of the Base Prospectus), where the issuer of the equity is domiciled in or derives the predominant portion of their revenue from a country that is included in the MSCI Emerging Markets Index, or the Regulated Market on which the equity is listed or traded, is located in a country that is included in the MSCI Emerging Markets Index. The MSCI Emerging Markets Index includes large- and mid-capitalisation companies across over 20 emerging markets countries and re-balances semi-annually. The Fund's investments in equities may be made directly or indirectly through equity-related securities (including ADRs or GDRs) or long positions in derivatives on equities and equity-related securities. Investments in ADRs and GDRs will not exceed 15% of the Fund's Net Asset Value.

The Investment Manager seeks to invest in companies that can generate economic value in excess of the market's existing expectations. The Investment Manager adopts a long-term view when making this assessment, believing that a three- to five-year investment horizon best captures such opportunities.

To assist the Investment Manager's investment decisions, its emerging markets team organises its analytical activities into industry sector groupings (namely industrials, financials, technology, telecoms, consumer, healthcare, utilities, materials and energy) and follows an investment process consisting of four components: idea generation, fundamental analysis, peer-group review of research findings, and risk-aware portfolio construction.

To generate investment ideas, the Investment Manager seeks to identify companies whose cash flow and return profiles are not adequately reflected in their share prices. The process reflects the portfolio management team's understanding of the investment characteristics of each industry, with a focus on financial operating performance, business sustainability, governance and valuation. In its fundamental analysis, the Investment Manager assesses companies' operating performance to understand the factors that have historically driven cash flow and those that have generated capital returns and how each of them is expected to evolve in the future. To do this, the Investment Manager conducts a financial analysis, a qualitative assessment of the business, factoring in the Investment Manager's conclusions on macroeconomic, regulatory and political risks affecting the company. Peer group review allows the merits of each prospective investment to be discussed within the Investment Manager context of the wider emerging market opportunity set.

**ENVIRONMENTAL, SOCIAL AND GOVERNANCE FACTORS:** The Investment Manager assesses environmental, social and governance ("ESG") factors/ characteristics. These factors/characteristics are assessed both quantitatively and qualitatively, through their proprietary ESG rating system and its direct research and engagement process.

The Investment Manger assesses those ESG factors that could impact the ability of an issuer to generate future sustainable returns. These may include shareholder rights, accounting standards, remuneration, board structure, labour relations, supply chain, data protection, pollution/hazardous waste policies, water usage, and climate change policies. These characteristics are assessed both quantitatively and qualitatively, through the Investment Manager's proprietary ESG ratings system and its direct research and engagement process. Additional consideration of environmental and social characteristics of investments are achieved by looking at the investments at a portfolio level for possible positive or adverse exposures. These analyses may include a consideration of carbon footprint analysis, CarbonVAR and the extent to which investee companies have reduction and efficiency targets in relation to climate change. Social characteristics are additionally analysed through various lenses, for example the lens of alignment with the UN Sustainable Development Goals ("SDGs")<sup>180</sup> to help build an understanding of the business and the lens of compliance with the UN Global Compact 2000<sup>181</sup>.

The proprietary ESG ratings capture this forward-looking analysis with companies assigned a risk rating on each of governance and sustainability (environmental and social) from 1 (low risk) to 5 (high risk) following consideration of environment, social affairs and corporate governance sustainability factors (as described in the section of the Prospectus entitled "Sustainability Risk").

Companies that have a sustainability or governance risk rating of 4 or higher will not be included in the Fund.

In addition, the Fund will not invest in:

- Companies which generate more than 5% of revenue from tobacco production, distribution or wholesale trading.
- Companies which generate more than 5% of revenue from the production or distribution of weapons.
- Companies which generate more than 5% of revenue from coal based power generation or the mining or distribution of thermal coal.
- Companies involved in the production, sale or distribution of dedicated and key components of controversial weapons<sup>182</sup> (i.e., antipersonnel mines, biological & chemical weaponry and cluster munitions).
- Companies assessed as 'fail' under the UN Global Compact.

The Investment Manager applies its ESG process (as set out above) to 100% of the portfolio of the Fund.

The Fund will maintain a portfolio ESG rating higher than that of the Fund's investment universe.

Where the Investment Manager identifies areas that do not meet expectations of best practice on material environmental or social issues, the manager will engage with companies to encourage improvement. On a best effort basis, the Investment Manager proceeds with a formal review of alleged violations of UN Global Compact Principles, international norms on human rights, labour rights, environment standards and anti-corruption statutes. The severity of the violation, response, frequency and nature of the involvement are considered when deciding appropriate action.

**TAXONOMY REGULATION:** The Fund promotes environmental characteristics and is classified as an Article 8 pursuant to the Sustainable Finance Disclosure Regulation ((EU) 2019/2088).

<sup>181</sup> The UN Global Compact is a corporate sustainability initiative and requires participating companies to produce an annual Communication on Progress ("COP") that details their work to embed the Ten Principles into their strategies and operations, as well as efforts to support the societal priorities of labour, environment, human rights and anti-corruption. The COP is a visible expression of commitment to sustainability and stakeholders can view it on a company's profile page.

<sup>&</sup>lt;sup>180</sup> 17 sustainable development goals adopted by all United Nations Member States as part of the 2030 Agenda for Sustainable Development

<sup>&</sup>lt;sup>182</sup> (a) Weapons according to (i) The Convention of the Prohibition of the Use, Stockpiling, Production and Transfer of Anti-Personnel Mines and on their Destruction and (ii) The Convention on the Prohibition of Cluster Munitions and (b) weapons classed as either B- or C- weapons pursuant to the United Nations Biological Weapons Convention and the United Nations Chemical Weapons Convention respectively.

The investments underlying the Fund do not take into account the EU criteria for environmentally sustainable economic activities, including enabling or transitional activities, within the meaning of the Taxonomy Regulation at this time and, therefore, there may be zero investments whose economic activities qualify as environmentally sustainable economic activities under the Taxonomy Regulation. However, in line with its ESG methodology, the Fund may hold investments that seek to contribute to climate change mitigation and climate change adaptation.

Investors should note that the "do no significant harm" principle under Taxonomy Regulation applies only to those investments underlying the Fund that take into account the EU criteria for environmentally sustainable economic activities. The investments underlying the remaining portion of the Fund do not take into account the EU criteria for environmentally sustainable economic activities under the Taxonomy Regulation.

The Investment Manager expects that the Fund's portfolio will typically consist of between 40 to 60 different issuers, represented across a range of countries and industry sectors. The portfolio may, however, include less than 40 issuers or more than 60 issuers. Although it is not intended for the Fund to focus on any one particular emerging market country or industry sector, the Fund may be concentrated from time to time in certain emerging market countries or industry sectors if deemed in the best interests of the Fund by the Investment Manager.

The Fund may invest up to 20% of its Net Asset Value in aggregate in: Money Market Instruments, deposits and units or shares of other collective investment schemes within the meaning of Regulation 68(1)(e) of the UCITS Regulations, provided that the Fund may invest no more than 10% of its Net Asset Value in units or shares of such other collective investment schemes, and investments in such schemes will be for the purposes of gaining exposure to the types of instruments described herein or otherwise to pursue the investment objective and policies of the Fund.

The Fund may invest in certain types of derivatives, as described in the "Investment Techniques and Instruments and Financial Derivative Instruments" section in the Base Prospectus, including low exercise price warrants, futures (equity and index) and forward currency exchange contracts, for investment purposes or efficient portfolio management purposes. The Fund may be leveraged to up to 100% of its Net Asset Value as a result of its use of derivatives. The Fund may take long positions in any of the assets described in these policies. The Fund will not take any short positions.

Index futures will be on equity indices relating to single countries. Such indices will be re-balanced on a periodic basis, typically at least annually, but such re-balancing is not expected to have a material effect on the costs incurred by the Fund within this strategy. For any index, should the weighting of any particular index constituent exceed the investment restrictions permitted by the Central Bank, the Investment Manager will adopt as a priority objective the remedying of that situation, taking due account of the interests of Shareholders. More information about the equity indices to which the Fund may gain exposure, shall be available upon request from the Investment Manager.

The Fund may invest in Chinese equities (meaning equities issued by companies domiciled in or deriving the predominant portion of their revenue from China), including certain eligible China A-Shares via the Shanghai-Hong Kong Stock Connect and/or Shenzhen-Hong Kong Stock Connect (the "Stock Connects"). The Fund may also have exposure to China A-shares indirectly via investments in structured notes, participation notes, and low exercise price warrants, where the underlying assets consists of securities issued by companies quoted on Regulated Markets in China, and/or the performance of which is linked to the performance of securities issued by companies quoted on Regulated Markets in China. Only participation notes and structured notes which are unleveraged, securitised and capable of free sale or transfer to other investors and which are purchased through recognised regulated dealers are deemed to be transferable securities which are traded on Regulated Markets. The maximum indirect investment in China A-Shares will be limited to 10% of the Fund's Net Asset Value. The maximum exposure to Chinese equities, including through the Stock Connects, is the extent of Chinese equities' representation in the MSCI Emerging Markets Index, plus an additional 10%. For example, if 25% of the Index consists of Chinese equities, then the Fund may invest up to 35% of its Net Asset Value in such equities. See the section "Risk Factors - China Market Risks" in the Base Prospectus for a description of certain investment risks in connection with investing in China and through the Stock Connects.

Assets of the Fund may be denominated in currencies other than the Base Currency of the Fund. Therefore, the Fund may be exposed to currency risk due to fluctuations in the exchange rate between such currencies and the Base Currency. The Investment Manager will not attempt to mitigate this risk. The Fund may invest up to 10% of its Net Asset Value in securities issued by Russian issuers.

Due to its investment policies, this Fund may have particularly volatile performance.

Investors' attention is drawn to the section entitled "Further Information on the Securities in Which the Funds May Invest" in the Base Prospectus.

**BENCHMARK:** The Fund's benchmark index is the MSCI Emerging Markets (Net Dividends) Index (the "Benchmark"). The Fund is actively managed. The Investment Manager seeks to have the Fund outperform the Benchmark over rolling 3-year periods. There is no guarantee that this will be achieved. The Benchmark is also relevant in defining the geographic scope of at least 80% of the Fund's investments, and in determining the Fund's maximum exposure to Chinese equities, as disclosed under "Investment Policy" above. While many of the Fund's investments will be components of the Benchmark, the weightings of the Fund's holdings may differ materially from the weightings in the Benchmark. The Investment Manager will also invest in securities that are not included in the Benchmark. The Fund's percentage exposures to sectors and industries may differ materially from those of the Benchmark. The term 'Net Dividends' in the Benchmark name means that the Benchmark returns reflect the reinvestment of dividends after the deduction of withholding taxes.

**FUND CATEGORY:** Equity Fund.

**PROFILE OF A TYPICAL INVESTOR:** The Fund could be a suitable investment for investors who are looking to invest in a fund that is seeking long-term capital growth, and who are willing to accept fluctuations (sometimes significant) in the Net Asset Value per Share of the Fund during the short term.

**PRIMARY RISKS:** The Fund's primary risks are:

- Equity Risks
- Risks of Emerging Markets
- Risks of Micro, Small and Mid-Sized Company Stocks
- Currency Risks
- Derivatives Risks
- Custody and Settlement Risks
- Concentration Risk
- China Market Risks
- Sustainability Risk

**DERIVATIVE RISK MEASUREMENT METHODOLOGY:** Commitment approach.

**INVESTMENT MANAGER:** Martin Currie Investment Management Ltd.

BASE CURRENCY OF FUND: US Dollar.

**KEY INFORMATION FOR BUYING, SELLING AND EXCHANGING SHARES:** 183

**Dealing Deadline:** 4.00 pm in New York (Eastern Time) in the United States on the relevant

Dealing Day.

**Valuation Point:** 4.00 pm in New York (Eastern Time) in the United States.

**Settlement:** Three Business Days after the relevant Dealing Day for Share subscriptions.

Three Business Days from receipt by the Administrator of correct redemption

documentation for Share redemptions.

-

<sup>&</sup>lt;sup>183</sup> See the Base Prospectus for more detailed information.

**Business Day:** A day on which the New York Stock Exchange is open for normal business or

any such other day as the Directors may determine and notify in advance to

Shareholders.

**Share Class Types:** See Summary of Shares table on the following page.

Fees & Expenses: See Summary of Shares table on the following page.

#### **SUMMARY OF SHARES:**

|   | 0   | 01  | 01         | 0          | 01         | 0.          |            | ~          | <u> </u>   |                              |            |             |
|---|---|---|------------|------------|------------|-------------|------------|------------|------------|------------------------------|------------|-------------|
|   | Class<br>A                                      | Class<br>B  | Class<br>C | Class<br>E | Class<br>F | Class<br>J  | Class<br>R | Class<br>T | Class<br>X | Premier<br>Class             | S<br>Class | LM<br>Class |
| Accumulating Share Classes                                      | Yes   | Yes   | Yes        | Yes        | Yes        | Yes         | Yes        | Yes        | Yes        | Yes                          | Yes        | Yes         |
| Distributing Share Classes<br>(other than Plus (e) and<br>Plus) | Yes   | Yes   | Yes        | Yes        | Yes        | Yes         | Yes        | Yes        | Yes        | Yes                          | Yes        | Yes         |
| Frequency of Dividend Declarations                              |   | Daily, monthly, quarterly, semi-annually and annually (except for Class J Distributing Shares: monthly, quarterly, semi-annually and annually).   |            |            |            |             |            |            |            |                              |            |             |
| Distributing Plus (e) Share Classes                             | Yes   | No  | No         | Yes        | Yes        | Yes         | Yes        | Yes        | Yes        | Yes                          | Yes        | Yes         |
| Distributing Plus Share<br>Classes                              | Yes   | No  | No         | Yes        | Yes        | No          | Yes        | Yes        | Yes        | Yes                          | Yes        | Yes         |
| Frequency of Dividend Declarations                              | Monthly, quarterly, semi-annually and annually. |   |            |            |            |             |            |            |            |                              |            |             |
| FEES & EXPENSES   |   |   |            |            |            |             |            |            |            |                              |            |             |
| Initial Sales Charge  | 5.00%   | None  | None       | 2.50%      | None       | None        | None       | None       | None       | None                         | None       | None        |
| Contingent Deferred Sales<br>Charges                            | None  | 5.00%   | 1.00%      | None       | None       | None        | None       | 3.00%      | None       | None                         | None       | None        |
| Annual Management Fee   | 1.50%   | 2.00%   | 2.00%      | 2.25%      | 1.25%      | 0.65%       | 1.00%      | 1.50%      | 0.75%      | 0.75%                        | 0.65%      | None        |
| Annual Shareholder<br>Services Fee                              | 0.35%   | 0.35%   | 0.35%      | 0.35%      | None       | None        | 0.35%      | 0.35%      | 0.35%      | None                         | None       | None        |
| Annual Supplemental Distribution Fee                            | None  | None  | None       | None       | None       | None        | None       | 1.00%      | None       | None                         | None       | None        |
| Annual Administration and Depositary Fee                        | 0.15%   | 0.15%   | 0.15%      | 0.15%      | 0.15%      | 0.15%       | 0.15%      | 0.15%      | 0.15%      | 0.15%                        | 0.15%      | 0.15%       |
| OTHER INFORMATION   |   |   |            |            |            |             |            |            |            |                              |            |             |
| Currency Denominations  | (CHF); c<br>Dollars<br>(PLN); H<br>Share c      | US Dollars (US\$); Euro (€); Pound Sterling (GBP); Singapore Dollars (SGD); Australian Dollars (AUD); Swiss Francs (CHF); Japanese Yen (JPY); Norwegian Kroner (NOK); Swedish Kronor (SEK); Hong Kong Dollars (HKD); Canadian Dollars (CAD); offshore Chinese renminbi (CNH); New Zealand Dollars (NZD); Korean Won (KRW); Polish Zloty (PLN); Hungarian Forint (HUF); Czech Koruna (CZK).  Share classes in the currencies other than the Base Currency are available in unhedged or hedged versions. Some share class letter types are not available in every currency variation – see Schedule IX of the Base Prospectus for details |            |            |            |             |            |            |            |                              |            |             |
| Minimum Subscription<br>Amounts                                 | Please r  | efer to Sc  | hedule IX  | of the Bas | se Prospe  | ctus.       |            |            |            |                              |            |             |
| Share Class Eligibility & Restrictions                          | Please r  | efer to Sc  | hedule V   | of the Bas | e Prospec  | tus.        |            |            |            |                              |            |             |
| Initial Offer Period  | and sha   |   | 4.00 pm N  | New York   | (Eastern   | Time) on    | 21 Augus   | st 2023 or |            | Irish time) or<br>er date as |            |             |
| Initial Offer Price   |   | refer to the  |            |            | e Prospec  | tus entitle | ed "Admini | stration o | f the Com  | pany – Mini                  | mum Sub    | scription   |

Product name: FTGF Martin Currie Global Emerging Markets Fund

Legal entity identifier: 549300Y8TPNIB3NAMF62

### Environmental and/or social characteristics

Sustainable **investment** means an investment in an economic activity that contributes to an environmental or social objective, provided that the investment does not significantly harm any environmental or social objective and that the investee companies follow good governance practices.

The **EU Taxonomy** is a classification system laid down in Regulation (EU) 2020/852, establishing a list of environmentally sustainable economic activities. That Regulation does not lay down a list of socially sustainable economic activities. Sustainable investments with an environmental objective might be aligned with the Taxonomy or not.

| Does | Does this financial product have a sustainable investment objective?  |  |  |  |  |  |  |  |  |  |  |
|------|---|--|--|--|--|--|--|--|--|--|--|
| ••   | Yes   | • No   |  |  |  |  |  |  |  |  |  |
| S    | in economic activities that qualify as environmental under the EU Taxonomy  in economic activities that qualify as environmentally sustainable under the EU Taxonomy  in economic activities that do not qualify as environmentally sustainable under the EU Taxonomy | It promotes Environmental/Social (E/S) characteristics and while it does not have as its objective a sustainable investment, it will have a minimum proportion of 50% of sustainable investments  with an environmental objective in economic activities that qualify as environmentally sustainable under the EU Taxonomy  with an environmental objective in economic activities that do not qualify as environmentally sustainable under the EU Taxonomy  with a social objective |  |  |  |  |  |  |  |  |  |
| S    | t will make a minimum of sustainable investments with a social objective:%  | It promotes E/S characteristics, but will not make any sustainable investments   |  |  |  |  |  |  |  |  |  |

### What environmental and/or social characteristics are promoted by this financial product?

The environmental and/or social characteristics promoted by the Fund include exposure to companies:

- which are reducing and managing their carbon emissions;
- with limited to no exposure to the fossil fuel industry;
- with a focus on the efficient use of energy and water;
- which are limiting pollution and managing biodiversity risk;
- with good track-records on human rights and employee matters; and
- with no exposure to controversial weapons.

The environmental and/or social characteristics promoted by the Fund will be kept under review and may change from time to time.

No index has been designated as a reference benchmark for the purpose of attaining the environmental or social characteristics promoted by the Fund.



Sustainability indicators measure how the environmental or social characteristics promoted by the financial product are attained.

### What sustainability indicators are used to measure the attainment of each of the environmental or social characteristics promoted by this financial product?

The sustainability indicators used to measure the attainment of each environmental or social characteristic promoted by the Fund are a combination of internal and external sources, namely:

- the proportion of the Fund held in sustainable investments, as defined by the Investment Manager's proprietary framework based on United Nations Sustainable Development Goals (SDG);
- the Principal Adverse Impact (PAI) Indicators as set out in SFDR;
- internal risk ratings, including governance risk rating and sustainability risk rating, carbon cost analysis and modern slavery risk factors;
- engagement topics and progress against set engagement objectives;
- external Data Metrics (e.g. MSCI) Carbon footprint and ESG scoring; and
- Proportion of companies that have set or have committed to set, science-based targets for areenhouse gas emissions reductions.

# What are the objectives of the sustainable investments that the financial product partially intends to make and how does the sustainable investment contribute to such objectives?

The sustainable investments of the Fund comprise equity securities issued by companies which contribute, through their products or services, to the environmental or social objectives of a relevant subset of targets underlying the 17 SDGs.

The SDGs provide the Investment Manager with a lens through which to analyse the sustainability attributes of companies in which the Fund invests. While the 17 SDGs set the overall framework for determining the environmental or social objectives to which a company may contribute, it is a subset of the underlying 169 specific targets that have been identified as most relevant to companies and so the Investment Manager's analysis is focused on the extent to which companies are able to contribute to the relevant targets. The targets relevant to each company are determined by reference to the Investment Manager's proprietary taxonomy of qualifying economic activities for each target.

In addition to contributing to the environmental or social objectives of a relevant subset of targets underlying the SDGs, companies must also pass the Do No Significant Harm (DNSH) criteria, as further detailed below.

#### How do the sustainable investments that the financial product partially intends to make, not cause significant harm to any environmental or social sustainable investment objective?

In addition to identifying potential sustainable investments by mapping companies to a specific subset of targets of the SDGs as detailed above, potential investee companies are subject to the Investment Manager's assessment of the DNSH principle which is conducted in two ways:

- an assessment of compliance with global norms based on the United Nations Global Compact (UNGC) principles, and controversies related to the other environmental aspects of the PAI indicators.
- an assessment of DNSH in relation to climate change-related factors highlighted by the PAI
  indicators, including areas such as business exposure to fossil fuel extraction and a high and
  unmanaged carbon footprint in a high-emitting industry.

When assessing climate change-related DNSH, the Investment Manager also considers the nature of a company's operations as well as the presence of controversies or signals from the PAI indicators. For each grouping of PAI indicators, the Investment Manager assesses the materiality of each PAI indicator and the presence of potential significant harm, which assessment is conducted using proprietary analysis. The findings from the DNSH assessment may influence the Governance and Sustainability risk ratings assigned by the Investment Manager, however the DNSH assessment is designed to operate as a parallel process to the risk ratings in order to meet the commitment to make 'sustainable investments' under SFDR. The key output of the DNSH assessment is to determine whether any

Principal adverse impacts are the most significant negative impacts of investment decisions on sustainability factors relating to environmental, social and employee matters, respect for human rights, anticorruption and antibribery matters.

evidence of significant harm exists that would exclude an investment from being considered a sustainable investment.

How have the indicators for adverse impacts on sustainability factors been taken into account?

The Investment Manager takes into account all 14 PAI mandatory indicators and two additional indicators in its management of the Fund. The two additional indicators are:

- Environmental: Investments in companies without carbon emission reduction initiatives;
   and
- Social: Lack of a human rights policy.

The Investment Manager's analysis of companies takes these factors into account and where the Investment Manager identifies potential material adverse impacts, it will engage with the companies. Under the specific requirements of SFDR, the Investment Manager also reports on the PAI indicators using company sourced data or looks for proxies where these are not available.

For further information on how the Investment Manager's analysis of companies takes these factors into account, please refer to the section below titled "Does this financial product consider principal adverse impact on sustainability factors?"

How are the sustainable investments aligned with the OECD Guidelines for Multinational Enterprises and the UN Guiding Principles on Business and Human Rights? Details:

Any potential sustainable investments that are identified are subject to the Investment Manager's broader ESG analysis that looks at management, culture, social and environmental risk. This analysis is framed around the OECD Guidelines for Multinational Enterprises and the Investment Manager has a specific additional focus on social exploitation risk framed around the UN Guiding Principles on Business and Human Rights.

The UNGC (on which the Fund has binding criteria) sets out 10 principles that set out minimum responsibilities in the areas of human rights, labour, environment and anti-corruption as derived from established conventions.

There is significant overlap between the principles of the UNGC and the OECD Guidelines that are effectively captured by the Investment Manager's UNGC screen. Material other multilateral instruments cited in the guidelines are also building blocks of the OECD guidelines, namely the ILO (International Labour Organisation) Fundamental Principles and the Universal Declaration of Human Rights. These effectively cover potential controversies related to the OECD's key pillars of human rights, labour, environment, anticorruption & consumer protection.

The EU Taxonomy sets out a "do not significant harm" principle by which Taxonomy-aligned investments should not significantly harm EU Taxonomy objectives and is accompanied by specific EU criteria.

The "do no significant harm" principle applies only to those investments underlying the financial product that take into account the EU criteria for environmentally sustainable economic activities. The investments underlying the remaining portion of this financial product do not take into account the EU criteria for environmentally sustainable economic activities.

Any other sustainable investments must also not significantly harm any environmental or social objectives.



### Does this financial product consider principal adverse impacts on sustainability factors?



Yes, sustainability factors can have an impact on the companies in which the Fund invests, and the Investment Manager also recognises that companies themselves can have an adverse impact on, for example, the environment, their employees or the communities in which they operate. These adverse impacts include, but are not limited to, the generation of greenhouse gas (GHG) emissions and other forms of pollution or potential violations of the UNGC. The Investment Manager's analysis of companies takes these factors into account and where it identifies potential material adverse impacts, the Investment Manager will engage with the companies concerned as set out in more detail in the Investment Manager's Stewardship and Engagement Policy . Under the specific requirements of SFDR, the Investment Manager also reports on the PAI indicators using company sourced data or proxies where these are not available.

Analysis of the PAIs is incorporated in the Investment Manager's due diligence on each company. The assessment of the 14 mandatory PAIs and two additional PAIs are grouped into six key areas for assessing materiality. Not all PAIs will be material for every company. The Investment Manager assesses whether any of the six areas are material for the investee company and, where material, incorporates these areas into its risk ratings, investment thesis and, if relevant, planned engagement activity.

The six key groupings of the PAIs are as follows:

- Carbon Emissions and Management: (PAIs #1 (GHG emissions), #2 (Carbon footprint) & #3
   (GHG intensity of investee companies) as well as optional PAI on companies without carbon
   emissions reduction initiatives);
- Exposure to companies in the fossil fuel industry: (PAI #4 (Exposure to companies active in the fossil fuel sector));
- Energy & Water Efficiency (PAIs #5 (Share of non-renewable energy consumption and production) & #6 (Energy consumption intensity per high impact sector));
- Pollution & Biodiversity (PAIs #7 (Activities negatively affecting biodiversity-sensitive areas),
   #8 (Emissions to water) & #9 (Hazardous waste ratio));
- Human Rights and Employee Matters (PAIs #10-13 (Violations of UNGC and OECD Guidelines; Lack of processes and compliance mechanisms to monitor compliance with UNGC and OEcCD Guidelines; Unadjusted pay gap; and Board diversity) as well as an additional PAI focussed on companies that lack a human rights policy); and
- Exposure to controversial weapons (PAI #14 (Exposure to controversial weapons)).

In some instances, such as PAI #10 (Violations of UNGC and OECD Guidelines), the Fund has binding criteria and will not invest in companies that are assessed as 'fail' under the UNGC. In line with the Investment Manager's Controversial Weapons Policy , the Fund will not hold companies with exposure to controversial weapons.

Information on PAIs on sustainability factors can be found in the Responsible Investment Policy . An updated PAI statement for the Fund will be included in the annual report.



#### What investment strategy does this financial product follow?

The Fund invests at least 80% of its net assets in equity securities (including warrants) that are listed or traded on a Regulated Market, where the issuer of the equity is domiciled in or derives the predominant portion of their revenue from a country that is included in the MSCI Emerging Markets Index, or the Regulated Market on which the equity is listed or traded, is located in a country that is included in the MSCI Emerging Markets Index. The MSCI Emerging Markets Index includes large- and mid-capitalisation companies across over 20 emerging markets countries and re-balances semi-annually. The Fund's investments in equities may be made directly or indirectly through equity-related securities (including ADRs or GDRs not exceeding 15% of the NAV) or long positions in derivatives on equities and equity-related securities.

The investment strategy guides investment decisions based on factors such as investment objectives and risk tolerance. The Investment Manager seeks to invest in companies that can generate economic value in excess of the market's existing expectations. The Investment Manager adopts a long-term view when making this assessment, believing that a three- to five-year investment horizon best captures such opportunities.

In addition to the Investment Manager's security selection process as outlined in the supplement for the Fund, a series of assessments are made in relation to the Fund's holdings to fulfil elements of the Investment Manager's binding criteria, including the Governance and Sustainability risk ratings and commitments around a minimum percentage of 'sustainable investments' under SFDR. These are summarised below and discussed in more detail in the sections in relation to binding criteria, sustainable investments and sustainability indicators.

The Investment Manager assesses ESG factors that could impact the ability of a company to generate future sustainable returns. These may include shareholder rights, accounting standards, remuneration, board structure, supply chain, data protection, pollution/hazardous waste policies, water usage, and climate change policies. These characteristics are assessed both quantitatively and qualitatively, through the Investment Manager's proprietary ESG ratings system and its direct research and engagement process. The Investment Manager's proprietary Governance and Sustainability risk ratings act as a summary of the Investment Manager's views on key issues and insight from tools that the Investment Manager uses to make these determinations, which may include but is not limited to the PAIs, Carbon Cost Analysis and Modern Slavery Analysis.

The Investment Manager also assesses the proportion of the Fund that can be classified as a 'sustainable investment' under SFDR. The Investment Manager identifies potential sustainable investments by mapping companies to a specific subset of targets of the SDGs, focusing on the products and services that companies provide and the contributions that they make. Companies are subject to the Investment Manager's assessment of DNSH.

What are the binding elements of the investment strategy used to select the investments to attain each of the environmental or social characteristics promoted by this financial product?

Companies that have a sustainability or governance risk rating of 4 or higher, the rating scale ranging from 1 (low risk) to 5 (high risk), will not be included in the Fund.

In addition, the Fund will not invest in:

- companies which generate more than 5% of revenue from tobacco production, distribution or wholesale trading;
- companies which generate more than 5% of revenue from the production or distribution of weapons;
- companies generating more than 5% revenue from coal based power generation or the mining or distribution of thermal coal;
- companies involved in the production, sale or distribution of dedicated and key components of controversial weapons (i.e., antipersonnel mines, biological & chemical weaponry and cluster munitions);
- companies assessed as 'fail' under the UNGC;
- The Fund will maintain a proportion of sustainable investments above the minimum specified herein (50%).

The Investment Manager applies its ESG assessment (as set out above) to 100% of the Fund (ex-cash and liquidity instruments). The Fund will maintain a portfolio ESG rating higher than that of the Fund's investment that of the Fund's investment universe being equity constituents of the MSCI Emerging Markets Index, equities traded on a Regulated Market located in an Emerging Market Index country, or equities with significant business links to an Emerging Market Index country traded on a Regulated Market.

Where the Investment Manager identifies areas of material environmental or social issues that would cause a breach of the binding criteria set out herein, the Investment Manager will engage with companies to encourage improvement. Otherwise, the Investment Manager would divest. Under this

procedure the divestment would have to take place within 60 days if the company remained in breach of the binding criteria.

What is the committed minimum rate to reduce the scope of the investments considered prior to the application of that investment strategy?

There is no committed minimum rate to reduce the scope of the investments considered prior to the application of the investment strategy.

What is the policy to assess good governance practices of the investee companies?

Corporate governance sits at the heart of the Investment Manager's analysis, as it believes this is a fundamental determinant of long-term performance and thus the sustainability of a business.

The Investment Manager's assessment of the quality of corporate governance takes into consideration the local context for the company concerned. The Investment Manager believes that good corporate governance of the companies in which the Fund invests is an essential part of creating shareholder value and delivering investment performance for the Fund's clients. Importantly, problems here tend to go hand in hand with issues on the environmental and social front, making it a very useful barometer for the broader sustainability of a business. For these reasons, the Investment Manager analyses each company and situation on its own merits, within a framework of its Global Corporate Governance Principles and regarding their local corporate governance requirements.



Asset allocation describes the

**Good governance** practices include

sound management

employee relations,

remuneration of

structures.

staff and tax

compliance.

share of investments in specific assets.

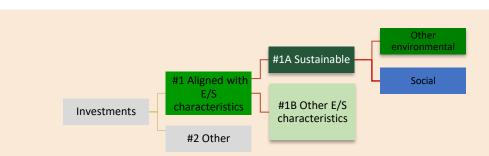
Taxonomy-aligned activities are expressed as a share of:

- turnover reflecting the share of revenue from green activities of investee companies
- expenditure
  (CapEx) showing
  the green
  investments made
  by investee
  companies, e.g. for
  a transition to a
  green economy.
- operational expenditure (OpEx) reflecting green operational activities of investee companies.

#### What is the asset allocation planned for this financial product?

The Investment Manager employs a binding proprietary ESG methodology which is applied to at least 90% of the Fund's portfolio. The remaining portion (<10%) of the portfolio is not aligned with the promoted characteristics and consists of liquid assets (ancillary liquid assets, bank deposits, money market instruments and money market funds).

Out of the Fund's portfolio segment which is aligned with the promoted environmental and/or social characteristics, the Fund undertakes a further commitment to invest a minimum of 50% of its portfolio to sustainable investments, with the portion of investments aligned with environmental and/or social characteristics.



**#1 Aligned with E/S characteristics** includes the investments of the financial product used to attain the environmental or social characteristics promoted by the financial product.

**#20ther** includes the remaining investments of the financial product which are neither aligned with the environmental or social characteristics, nor are qualified as sustainable investments.

The category #1 Aligned with E/S characteristics covers:

- The sub-category **#1A Sustainable** covers sustainable investments with environmental or social objectives.
- The sub-category **#1B Other E/S characteristics** covers investments aligned with the environmental or social characteristics that do not qualify as sustainable investments.

How does the use of derivatives attain the environmental or social characteristics promoted by the financial product?

The Fund may invest in certain types of derivatives including low exercise price warrants, futures (equity and index) and forward currency exchange contracts, for investment purposes or efficient portfolio management purposes, but these do not attain the environmental or social characteristics of the Fund.




To what minimum extent are sustainable investments with an environmental objective aligned with the EU Taxonomy?

0%.

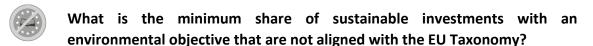
Does the financial product invest in fossil gas and/or nuclear energy related activities that comply with the EU Taxonomy<sup>184</sup>?



The two graphs below show in green the minimum percentage of investments that are aligned with the EU Taxonomy. As there is no appropriate methodology to determine the Taxonomy-alignment of sovereign bonds\*, the first graph shows the Taxonomy alignment in relation to all the investments of the financial product including sovereign bonds, while the second graph shows the Taxonomy alignment only in relation to the investments of the financial product other than sovereign bonds.



What is the minimum share of investments in transitional and enabling activities?



0%. The Fund's minimum commitment to sustainable investments is 50% as outlined in this annex and this commitment can be achieved in a variety of ways. However, the Fund does not prioritise one aspect of sustainable investments over another and it does not commit to a minimum share of its sustainable

To comply with the EU Taxonomy, the criteria for fossil gas include limitations on emissions and switching to renewable power or low-carbon fuels by the end of 2035. For nuclear energy, the criteria include comprehensive safety and waste management rules. **Enabling activities** 

directly enable other activities to make a substantial contribution to an environmental objective.

Transitional activities are activities for which low-carbon alternatives are not yet available and among others have greenhouse gas emission levels corresponding to the best performance.

are sustainable investments with an environmental objective that do not take into account the criteria for environmentally sustainable economic activities under the EU Taxonomy.

<sup>184</sup> Fossil gas and/or nuclear related activities will only comply with the EU Taxonomy where they contribute to limiting climate change ("climate change mitigation") and do not significantly harm any EU Taxonomy objective - see explanatory note in the left hand margin. The full criteria for fossil gas and nuclear energy economic activities that comply with the EU Taxonomy are laid down in Commission Delegated Regulation (EU) 2022/1214.

investments being in environmentally sustainable investments. Rather, at any one time, the Fund may hold 50% of its net assets in sustainable investments with an environmental objective and 0% in socially sustainable investments or vice versa.



Reference

the financial

social

**benchmarks** are indexes to

measure whether

product attains the

characteristics that

they promote.

environmental or

#### What is the minimum share of socially sustainable investments?

0%. The Fund's minimum commitment to sustainable investments is 50% as outlined in this annex and this commitment can be achieved in a variety of ways. However, the Fund does not prioritise one aspect of sustainable investments over another and it does not commit to a minimum share of its sustainable investments being in socially sustainable investments. Rather, at any one time, the Fund may hold 50% of its net assets in sustainable investments with an environmental objective and 0% in socially sustainable investments or vice versa.



What investments are included under "#2 Other", what is their purpose and are there any minimum environmental or social safeguards?

'#2 Other' includes cash or other liquidity instruments for which there are no minimum environmental or social safeguards.



Is a specific index designated as a reference benchmark to determine whether this financial product is aligned with the environmental and/or social characteristics that it promotes?

No.

How is the reference benchmark continuously aligned with each of the environmental or social characteristics promoted by the financial product?

N/A.

How is the alignment of the investment strategy with the methodology of the index ensured on a continuous basis?

N/A.

How does the designated index differ from a relevant broad market index?

N/A.

Where can the methodology used for the calculation of the designated index be found?

N/A.



Where can I find more product specific information online?

More product-specific information can be found on the website:

www.franklintempleton.ie/91733

# Fund Supplement for the FTGF Martin Currie Global Long-Term Unconstrained Fund

This Supplement is dated 28 April 2023.

This Supplement contains information specific to the FTGF Martin Currie Global Long-Term Unconstrained Fund (the "Fund"), a sub-fund of Franklin Templeton Global Funds plc. The Company is an umbrella fund with segregated liability between sub-funds. This Supplement forms part of and should be read in conjunction with the latest Base Prospectus.

Prospective investors should refer to the annex to this Supplement regarding the Fund's environmental and / or social characteristics.

#### **INVESTMENT OBJECTIVE AND POLICIES:**

Investors should note that an investment in the Fund should not constitute a substantial proportion of an investment portfolio and may not be appropriate for all investors.

The Fund's investment objective is to produce long-term capital appreciation.

The Fund is unconstrained in the sense that the Fund does not have a benchmark index to which the Fund's portfolio is managed, though the MSCI All Country World Index may be used as the reference index to which the Fund's performance can be compared. This index is comprised of approximately 2,700 large- and mid-capitalisation companies from over forty countries, including Emerging Market Countries.

The Fund will invest at least 80% of its Net Asset Value in equities, whether directly or indirectly through equity-related securities or long positions in derivatives on equities and equity-related securities that are listed or traded on Regulated Markets located anywhere in the world (including Emerging Market Countries), as set out in Schedule III of the Base Prospectus.

The investment process employed by the Investment Manager seeks to identify securities issued by companies that historically have demonstrated consistent, long-term value creation. The Investment Manager is primarily interested in companies: (1) that it believes have the potential to generate and/or sustain a high return on invested capital in excess of their weighted average cost of capital; (2) where goodwill is not a dominant asset on the balance sheet; and (3) where the free float is in excess of \$3bn. The weighted average cost of capital is a calculation of a company's average's cost of financing its assets, in which each category of capital is proportionately weighted. Goodwill is an intangible asset representing the portion of the business value that cannot be attributed to other income-producing business assets. The free float consists of the value of the shares in a company that are not held by (i) shareholders that are directly affiliated with the company or its management or (ii) a shareholder owning more than 50% of the company's outstanding shares.

If a stock idea passes initial scrutiny, the Investment Manager then carries out an in-depth analysis and valuation of the company, which includes evaluating the company's published financial reports, press releases and investor interaction, industry and competitor analysis and detailed financial modelling.

**ENVIRONMENTAL, SOCIAL AND GOVERNANCE FACTORS:** The Investment Manager assesses environmental, social and governance ("ESG") factors that could impact the ability of an issuer to generate future sustainable returns. These may include shareholder rights, accounting standards, remuneration, board structure, labour relations, supply chain, data protection, pollution/hazardous waste policies, water usage, and climate change policies. These characteristics are assessed both quantitatively and qualitatively, through the Investment Manager's proprietary ESG ratings system and its direct research and engagement process.

Additional consideration of environmental and social characteristics of investments are achieved by looking at the investments at a portfolio level for possible positive or adverse exposures. These analyses may include a consideration of carbon footprint analysis, CarbonVAR and the extent to which

investee companies have reduction and efficiency targets in relation to climate change. Social characteristics are additionally analysed through various lenses, for example the lens of alignment with the UN Sustainable Development Goals ("SDGs")<sup>185</sup> to help build an understanding of the business and the lens of compliance with the UN Global Compact 2000<sup>186</sup>.

The proprietary ESG ratings capture this forward-looking analysis with companies assigned a risk rating on each of governance and sustainability (environmental and social) from 1 (low risk) to 5 (high risk) following consideration of Environment, Social affairs and Corporate Governance sustainability factors (as described in the section of the Prospectus entitled "Sustainability Risk").

Companies that have a sustainability or governance risk rating of 4 or higher will not be included in the Fund.

In addition, the Fund will not invest in:

- Companies which generate more than 5% of revenue from tobacco production, distribution or wholesale trading.
- Companies which generate revenue from the production or distribution of controversial weapons<sup>187</sup> (i.e., antipersonnel mines, nuclear weaponry, biological & chemical weaponry and cluster munitions).
- Companies which generate more than 5% of revenue from the production or distribution of conventional weapons.
- Companies which generate more than 5% of revenue from production or distribution of fossil fuels
- Companies generating more than 5% revenue from coal based power generation or the mining or distribution of thermal coal
- Companies generating revenue from mining of metals and minerals as defined by GICS subindustries Diversified Metals and Mining, Copper, Gold and Precious Metals and Minerals.
- Companies that generate 15% or more of their revenues from nuclear power generation.
- Companies assessed as 'fail' under the UN Global Compact.

The Investment Manager applies its ESG process (as set out above) to 100% of the portfolio of the Fund.

The Fund will maintain a portfolio ESG rating higher than that of the Fund's investment universe.

Where Investment Manager identifies areas that do not meet expectations of best practice on material environmental or social issues, the manager will engage with companies to encourage improvement. On a best effort basis, the Investment Manager proceeds with a formal review of alleged violations of UN Global Compact Principles, international norms on human rights, labour rights, environment standards and anti-corruption statutes. The severity of the violation, response, frequency and nature of the involvement are considered when deciding appropriate action.

**TAXONOMY REGULATION:** The Fund promotes environmental characteristics and is classified as an Article 8 pursuant to the Sustainable Finance Disclosure Regulation ((EU) 2019/2088).

The investments underlying the Fund do not take into account the EU criteria for environmentally sustainable economic activities, including enabling or transitional activities, within the meaning of the Taxonomy Regulation at this time and, therefore, there may be zero investments whose economic activities qualify as environmentally sustainable economic activities under the Taxonomy Regulation.

 $<sup>^{185}</sup>$  17 sustainable development goals adopted by all United Nations Member States as part of the 2030 Agenda for Sustainable Development.

<sup>&</sup>lt;sup>186</sup> The UN Global Compact is a corporate sustainability initiative and requires participating companies to produce an annual Communication on Progress ("COP") that details their work to embed the Ten Principles into their strategies and operations, as well as efforts to support the societal priorities of labour, environment, human rights and anti-corruption. The COP is a visible expression of commitment to sustainability and stakeholders can view it on a company's profile page.

<sup>&</sup>lt;sup>187</sup> (a) Weapons according to (i) The Convention of the Prohibition of the Use, Stockpiling, Production and Transfer of Anti-Personnel Mines and on their Destruction and (ii) The Convention on the Prohibition of Cluster Munitions and (b) weapons classed as either B- or C- weapons pursuant to the United Nations Biological Weapons Convention and the United Nations Chemical Weapons Convention respectively.

However, in line with its ESG methodology, the Fund may hold investments that seek to contribute to climate change mitigation and climate change adaptation.

Investors should note that the "do no significant harm" principle under Taxonomy Regulation applies only to those investments underlying the Fund that take into account the EU criteria for environmentally sustainable economic activities. The investments underlying the remaining portion of the Fund do not take into account the EU criteria for environmentally sustainable economic activities under the Taxonomy Regulation.

The Investment Manager expects that the Fund's portfolio will typically consist of between 20 to 40 different issuers, though the Fund may hold less than 20 issuers (provided that the Fund remains sufficiently diversified in accordance with the UCITS Regulations set out in Schedule II of the Base Prospectus) or more than 40 issuers if deemed in the best interests of the Fund by the Investment Manager.

The Fund may invest in Chinese equities (meaning equities issued by companies domiciled in or deriving the predominant portion of their revenues from China), including certain eligible China A-Shares via the Shanghai-Hong Kong Stock Connect and/or Shenzhen-Hong Kong Stock Connect (the "Stock Connects"). The Fund may also have exposure to China A-Shares indirectly via investments in structured notes, participation notes, and low exercise price warrants, where the underlying assets consists of securities issued by companies quoted on Regulated Markets in China, and/or the performance of which is linked to the performance of securities issued by companies quoted on Regulated Markets in China. Only participation notes and structured notes which are unleveraged, securitised and capable of free sale or transfer to other investors and which are purchased through recognised regulated dealers are deemed to be transferable securities which are traded on Regulated Markets. The maximum indirect investment in China A-Shares will be limited to 10% of the Fund's Net Asset Value. There is no limit on the maximum overall exposure to Chinese equities, including through the Stock Connects. See the section "Risk Factors – China Market Risks" in the Base Prospectus for a description of certain investment risks in connection with investing in China and through the Stock Connects.

The Fund may invest up to 10% of its Net Asset Value in securities issued by Russian issuers.

The Fund may invest up to 20% of its Net Asset Value in aggregate in: Money Market Instruments; deposits; and units or shares of other collective investment schemes within the meaning of Regulation 68(1)(e) of the UCITS Regulations provided that the Fund may invest no more than 10% of its Net Asset Value in units or shares of such other collective investment schemes, and investments in such schemes will be for the purposes of gaining exposure to the types of instruments described herein or otherwise to pursue the investment objective and policies of the Fund.

The Fund may invest in certain types of derivatives, as described in the "Investment Techniques and Instruments and Financial Derivative Instruments" section in the Base Prospectus, including low exercise price warrants, and futures (equity and index) and forward currency exchange contracts, for investment purposes and/or efficient portfolio management. The Fund may be leveraged to up to 100% of its Net Asset Value as a result of its use of derivatives. The Fund may take long positions in any of the assets described in these policies. The Fund will not take any short positions.

Index futures will be on equity indices relating to single countries. Such indices will be re-balanced on a periodic basis, typically at least annually, but such re-balancing is not expected to have a material effect on the costs incurred by the Fund within this strategy. For any index, should the weighting of any particular index constituent exceed the investment restrictions permitted by the Central Bank, the Investment Manager will adopt as a priority objective the remedying of that situation, taking due account of the interests of Shareholders. More information about the equity indices to which the Fund may gain exposure, shall be available upon request from the Investment Manager.

Assets of the Fund may be denominated in currencies other than the Base Currency of the Fund. Therefore, the Fund may be exposed to currency risk due to fluctuations in the exchange rate between such currencies and the Base Currency. The Investment Manager will not attempt to mitigate this risk.

Due to its investment policies, this Fund may have particularly volatile performance.

Investors' attention is drawn to the section entitled "Further Information on the Securities in Which the Funds May Invest" in the Base Prospectus.

**BENCHMARK:** The Fund's benchmark index is the MSCI All Country World (Net Dividends) Index (the "Benchmark"). The Fund is actively managed, and the Investment Manager is not constrained by the Benchmark. The Fund uses the Benchmark for performance comparison purposes. While many of the Fund's investments will be components of the Benchmark, the weightings of the Fund's holdings may differ materially from the weightings in the Benchmark. The Fund will also invest in securities that are not included in the Benchmark. The Fund's percentage exposures to sectors and industries may differ materially from those of the Benchmark. The term 'Net Dividends' in the Benchmark name means that the Benchmark returns reflect the reinvestment of dividends after the deduction of withholding taxes.

FUND CATEGORY: Equity Fund.

**PROFILE OF A TYPICAL INVESTOR:** The Fund could be a suitable investment for investors who are looking to invest in a fund that is seeking to produce long-term capital appreciation, and who are willing to accept fluctuations (sometimes significant) in the Net Asset Value per Share of the Fund during the short term.

#### **PRIMARY RISKS:** The Fund's primary risks are:

- Equity Risks
- Currency Risks
- Custody and Settlement Risks
- Risks of Micro, Small and Mid-Sized Company Stocks (excluding risks relating to micro-sized and small company stocks)
- · Risks of Emerging Markets
- Concentration Risk
- Sustainability Risk

#### **DERIVATIVE RISK MEASUREMENT METHODOLOGY:** Commitment approach.

**INVESTMENT MANAGER:** Martin Currie Investment Management Ltd

BASE CURRENCY OF FUND: US Dollar.

#### KEY INFORMATION FOR BUYING, SELLING AND EXCHANGING SHARES: 188

Dealing Deadline: 4.00 pm in New York (Eastern Time) in the United States on the relevant

Dealing Day.

**Valuation Point:** 4.00 pm in New York (Eastern Time) in the United States.

**Settlement:** Three Business Days after the relevant Dealing Day for Share subscriptions.

Three Business Days from receipt by the Administrator of correct redemption

documentation for Share redemptions.

**Business Day:** A day on which the New York Stock Exchange is open for normal business or

any such other day as the Directors may determine and notify in advance to

Shareholders.

**Share Class Types:** See Summary of Shares table on the following page.

Fees & Expenses: See Summary of Shares table on the following page.

<sup>&</sup>lt;sup>188</sup> See the Base Prospectus for more detailed information.

#### **SUMMARY OF SHARES:**

|  | Class   | Class       | Class        | Class      | Class      | Class      | Class                          | Class                        | Premier   | S                         | LM                     |  |  |  |  |  |  |  |  |
|--|---|-------------|--------------|------------|------------|------------|--------------------------------|------------------------------|---|---------------------------|------------------------|--|--|--|--|--|--|--|--|
|  | A   | В           | С            | E          | F          | R          | T                              | X                            | Class   | Class                     | Class                  |  |  |  |  |  |  |  |  |
| Accumulating<br>Share Classes                                      | Yes   | Yes         | Yes          | Yes        | Yes        | Yes        | Yes                            | Yes                          | Yes   | Yes                       | Yes                    |  |  |  |  |  |  |  |  |
| Distributing Share<br>Classes<br>(other than Plus (e)<br>and Plus) | Yes   | Yes         | Yes          | Yes        | Yes        | Yes        | Yes                            | Yes                          | Yes   | Yes                       | Yes                    |  |  |  |  |  |  |  |  |
| Frequency of Dividend Declarations                                 | Daily, monthly, quarterly, semi-annually and annually.  |             |              |            |            |            |                                |                              |   |                           |                        |  |  |  |  |  |  |  |  |
| Distributing Plus<br>(e) Share Classes                             | No  | No          | No           | No         | No         | No         | No                             | No                           | No  | No                        | No                     |  |  |  |  |  |  |  |  |
| Distributing Plus<br>Share Classes                                 | No  | No          | No           | No         | No         | No         | No                             | No                           | No  | No                        | No                     |  |  |  |  |  |  |  |  |
| FEES & EXPENSES  |   |             |              |            |            |            |                                |                              |   |                           |                        |  |  |  |  |  |  |  |  |
| Initial Sales<br>Charge  | 5.00%   | None        | None         | 2.50%      | None       | None       | None                           | None                         | None  | None                      | None                   |  |  |  |  |  |  |  |  |
| Contingent Deferred Sales Charges                                  | None  | 5.00%       | 1.00%        | None       | None       | None       | 3.00%                          | None                         | None  | None                      | None                   |  |  |  |  |  |  |  |  |
| Annual<br>Management Fee   | 1.50%   | 2.00%       | 2.00%        | 2.25%      | 1.25%      | 1.00%      | 1.50%                          | 0.75%                        | 0.75%   | 0.65%                     | None                   |  |  |  |  |  |  |  |  |
| Annual<br>Shareholder<br>Services Fee                              | 0.35%   | 0.35%       | 0.35%        | 0.35%      | None       | 0.35%      | 0.35%                          | 0.35%                        | None  | None                      | None                   |  |  |  |  |  |  |  |  |
| Annual<br>Supplemental<br>Distribution Fee                         | None  | None        | None         | None       | None       | None       | 1.00%                          | None                         | None  | None                      | None                   |  |  |  |  |  |  |  |  |
| Annual<br>Administration and<br>Depositary Fee                     | 0.15%   | 0.15%       | 0.15%        | 0.15%      | 0.15%      | 0.15%      | 0.15%                          | 0.15%                        | 0.15%   | 0.15%                     | 0.15%                  |  |  |  |  |  |  |  |  |
| OTHER INFORMATI  | ON  |             |              |            |            |            |                                |                              |   |                           |                        |  |  |  |  |  |  |  |  |
| Currency<br>Denominations  | US Dollars (US\$); Euro (€); Pound Sterling (GBP); Singapore Dollars (SGD); Australian Dollars (AUD); Swiss Francs (CHF); Japanese Yen (JPY); Norwegian Kroner (NOK); Swedish Kronor (SEK); Hong Kong Dollars (HKD); Canadian Dollars (CAD); offshore Chinese renminbi (CNH); New Zealand Dollars (NZD); Korean Won (KRW); Polish Zloty (PLN) Hungarian Forint (HUF); Czech Koruna (CZK).  Share classes in the currencies other than the Base Currency are available in unhedged or hedged versions. Some share class letter types are not available in every currency variation – see Schedule IX of the Base Prospectus for details. |             |              |            |            |            |                                |                              |   |                           |                        |  |  |  |  |  |  |  |  |
| Minimum<br>Subscription<br>Amounts                                 | Please re   | fer to Sche | dule IX of t | he Base P  | rospectus. |            |                                |                              |   |                           |                        |  |  |  |  |  |  |  |  |
| Share Class<br>Eligibility &<br>Restrictions                       | Please re   | fer to Sche | dule V of th | ne Base Pr | ospectus.  |            |                                |                              |   |                           |                        |  |  |  |  |  |  |  |  |
| Initial Offer Period   | and shall   | end at 4.00 | pm New Y     | ork (Easte | n Time) or | 121 August | ss shall begir<br>2023 or sucl | n at 9.00 am<br>h other date | (Irish time) o  | on 22 Febru<br>tors may d | uary 2023<br>etermine, |  |  |  |  |  |  |  |  |
| Initial Offer Price  | Please re   |             | section of   | the Base F |            |            | dministratior                  | n of the Cor                 | in accordance with the requirements of the Central Bank.  Please refer to the section of the Base Prospectus entitled "Administration of the Company – Minimum Subscription |                           |                        |  |  |  |  |  |  |  |  |

**Product name:** FTGF Martin Currie Global Long-Term Unconstrained Fund

Legal entity identifier: 5493007B7CQP4E08O434

### Environmental and/or social characteristics

Sustainable **investment** means an investment in an economic activity that contributes to an environmental or social objective, provided that the investment does not significantly harm any environmental or social objective and that the investee companies follow good governance practices.

The **EU Taxonomy** is a classification system laid down in Regulation (EU) 2020/852, establishing a list of environmentally sustainable economic activities. That Regulation does not lay down a list of socially sustainable economic activities. Sustainable investments with an environmental objective might be aligned with the Taxonomy or not.

| Does this financial product have a sustainable investment objective? |  |  |  |  |  |  |  |  |  |  |
|--|--|--|--|--|--|--|--|--|--|--|
| •  | Yes  | • No   |  |  |  |  |  |  |  |  |
|  | It will make a minimum of sustainable investments with an environmental objective:%  in economic activities that qualify as environmentally sustainable under the EU Taxonomy  in economic activities that do not qualify as environmentally sustainable under the EU Taxonomy | It promotes Environmental/Social (E/S) characteristics and while it does not have as its objective a sustainable investment, it will have a minimum proportion of 50% of sustainable investments  with an environmental objective in economic activities that qualify as environmentally sustainable under the EU Taxonomy  with an environmental objective in economic activities that do not qualify as environmentally sustainable under the EU Taxonomy  with a social objective |  |  |  |  |  |  |  |  |
|  | It will make a minimum of sustainable investments with a social objective:%  | It promotes E/S characteristics, but will not make any sustainable investments   |  |  |  |  |  |  |  |  |

### What environmental and/or social characteristics are promoted by this financial product?

The environmental and/or social characteristics promoted by the Fund include exposure to companies:

- which are reducing and managing their carbon emissions;
- with limited to no exposure to the fossil fuel industry;
- with a focus on the efficient use of energy and water;
- which are limiting pollution and managing biodiversity risk;
- with good track-records on human rights and employee matters; and
- with no exposure to controversial weapons.

The environmental and/or social characteristics promoted by the Fund will be kept under review and may change from time to time.

No index has been designated as a reference benchmark for the purpose of attaining the environmental or social characteristics promoted by the Fund.



Sustainability indicators measure how the environmental or social characteristics promoted by the financial product are attained.

### What sustainability indicators are used to measure the attainment of each of the environmental or social characteristics promoted by this financial product?

The sustainability indicators used to measure the attainment of each environmental or social characteristic promoted by the Fund are a combination of internal and external sources, namely:

- the proportion of the Fund held in sustainable investments, as defined by the Investment Manager's proprietary framework based on United Nations Sustainable Development Goals (SDG);
- the Principal Adverse Impact (PAI) Indicators as set out in SFDR;
- internal risk ratings, including governance risk rating and sustainability risk rating, carbon cost analysis and modern slavery risk factors;
- engagement topics and progress against set engagement objectives;
- external Data Metrics (e.g. MSCI) Carbon footprint and ESG scoring; and
- Proportion of companies that have set or have committed to set, science-based targets for greenhouse gas emissions reductions.

#### What are the objectives of the sustainable investments that the financial product partially intends to make and how does the sustainable investment contribute to such objectives?

The sustainable investments of the Fund comprise equity securities issued by companies which contribute, through their products or services, to the environmental or social objectives of a relevant subset of targets underlying the 17 SDGs.

The SDGs provide the Investment Manager with a lens through which to analyse the sustainability attributes of companies in which the Fund invests. While the 17 SDGs set the overall framework for determining the environmental or social objectives to which a company may contribute, it is a subset of the underlying 169 specific targets that have been identified as most relevant to companies and so the Investment Manager's analysis is focused on the extent to which companies are able to contribute to the relevant targets. The targets relevant to each company are determined by reference to the Investment Manager's proprietary taxonomy of qualifying economic activities for each target.

In addition to contributing to the environmental or social objectives of a relevant subset of targets underlying the SDGs, companies must also pass the Do No Significant Harm (DNSH) criteria, as further detailed below.

#### How do the sustainable investments that the financial product partially intends to make, not cause significant harm to any environmental or social sustainable investment objective?

In addition to identifying potential sustainable investments by mapping companies to a specific subset of targets of the SDGs as detailed above, potential investee companies are subject to the Investment Manager's assessment of the DNSH principle which is conducted in two ways:

- an assessment of compliance with global norms, based on the United Nations Global Compact (UNGC) principles, and controversies related to the other environmental aspects of the PAI indicators.
- an assessment of DNSH in relation to climate change-related factors highlighted by the PAI
  indicators, including areas such as business exposure to fossil fuel extraction and a high and
  unmanaged carbon footprint in a high-emitting industry.

When assessing climate change-related DNSH, the Investment Manager also considers the nature of a company's operations as well as the presence of controversies or signals from the PAI indicators. For each grouping of PAI indicators, the Investment Manager assesses the materiality of each PAI indicator and the presence of potential significant harm, which assessment is conducted using proprietary analysis. The findings from the DNSH assessment may influence the Governance and Sustainability risk ratings assigned by the Investment Manager, however the DNSH assessment is designed to operate as a parallel process to the risk ratings in order to meet the commitment to make 'sustainable investments' under SFDR. The key output of the DNSH assessment is to determine whether any

Principal adverse impacts are the most significant negative impacts of investment decisions on sustainability factors relating to environmental, social and employee matters, respect for human rights, anticorruption and antibribery matters.

evidence of significant harm exists that would exclude an investment from being considered a sustainable investment.

How have the indicators for adverse impacts on sustainability factors been taken into account?

The Investment Manager takes into account all 14 PAI mandatory indicators and two additional indicators in its management of the Fund. The two additional indicators are:

- Environmental: Investments in companies without carbon emission reduction initiatives;
   and
- Social: Lack of a human rights policy.

The Investment Manager's analysis of companies takes these factors into account and where the Investment Manager identifies potential material adverse impacts, it will engage with the companies. Under the specific requirements of SFDR, the Investment Manager also reports on the PAI indicators using company sourced data or looks for proxies where these are not available.

For further information on how the Investment Manager's analysis of companies takes these factors into account, please refer to the section below titled "Does this financial product consider principal adverse impact on sustainability factors?".

How are the sustainable investments aligned with the OECD Guidelines for Multinational Enterprises and the UN Guiding Principles on Business and Human Rights? Details:

Any potential sustainable investments that are identified are subject to the Investment Manager's broader ESG analysis that looks at management, culture, social and environmental risk. This analysis is framed around the OECD Guidelines for Multinational Enterprises and the Investment Manager has a specific additional focus on social exploitation risk framed around the UN Guiding Principles on Business and Human Rights.

The UNGC (on which the Fund has binding criteria) sets out 10 principles that set out minimum responsibilities in the areas of human rights, labour, environment and anti-corruption as derived from established conventions.

There is significant overlap between the principles of the UNGC and the OECD Guidelines that are effectively captured by the Investment Manager's UNGC screen. Material other multilateral instruments cited in the guidelines are also building blocks of the OECD guidelines, namely the ILO (International Labour Organisation) Fundamental Principles and the Universal Declaration of Human Rights. These effectively cover potential controversies related to the OECD's key pillars of human rights, labour, environment, anticorruption & consumer protection.

The EU Taxonomy sets out a "do not significant harm" principle by which Taxonomy-aligned investments should not significantly harm EU Taxonomy objectives and is accompanied by specific EU criteria.

The "do no significant harm" principle applies only to those investments underlying the financial product that take into account the EU criteria for environmentally sustainable economic activities. The investments underlying the remaining portion of this financial product do not take into account the EU criteria for environmentally sustainable economic activities.

Any other sustainable investments must also not significantly harm any environmental or social objectives.



### Does this financial product consider principal adverse impacts on sustainability factors?



Yes. Sustainability factors can have an impact on the companies in which the Fund invests, and the Investment Manager also recognises that companies themselves can have an adverse impact on, for example, the environment, their employees or the communities in which they operate. These adverse impacts include, but are not limited to, the generation of greenhouse gas (GHG) emissions and other forms of pollution or potential violations of the UNGC. The Investment Manager's analysis of companies takes these factors into account and where it identifies potential material adverse impacts, the Investment Manager will engage with the companies concerned as set out in more detail in the Investment Manager's Stewardship and Engagement Policy. Under the specific requirements of SFDR, the Investment Manager also reports on the PAI indicators using company sourced data or proxies where these are not available.

Analysis of the PAIs is incorporated in the Investment Manager's due diligence on each company. The assessment of the 14 mandatory PAIs and two additional PAIs are grouped into six key areas for assessing materiality. Not all PAIs will be material for every company. The Investment Manager assesses whether any of the six areas are material for the investee company and, where material, incorporates these areas into its risk ratings, investment thesis and, if relevant, planned engagement activity.

The six key groupings of the PAIs are as follows:

- Carbon Emissions and Management (PAIs #1 (GHG emissions), #2 (Carbon footprint) & #3
  (GHG intensity of investee companies as well as optional PAI on companies without carbon
  emissions reduction initiatives);
- Exposure to companies in the fossil fuel industry (PAI #4 (Exposure to companies active in the fossil fuel sector));
- Energy & Water Efficiency (PAI #5 (Share of non-renewable energy consumption and production) & #6 (Energy consumption intensity per high impact sector));
- Pollution & Biodiversity (PAIs #7 (Activities negatively affecting biodiversity-sensitive areas),
   #8 (Emissions to water) & #9 (Hazardous waste ratio));
- Human Rights and Employee Matters (PAIs #10-13 (Violations of UNGC and OECD Guidelines; Lack of processes and compliance mechanisms to monitor compliance with UNGC and OECD Guidelines; Unadjusted pay gap; and Board diversity) as well as an additional PAI focussed on companies that lack a human rights policy); and
- Exposure to controversial weapons (PAI #14 (Exposure to controversial weapons).

In some instances, such as PAI #10 (Violations of UNGC and OECD Guidelines), the Fund has binding criteria and will not invest in companies that are assessed as 'fail' under the UNGC. In line with the Investment Manager's Controversial Weapons Policy the Fund will not hold companies with exposure to controversial weapons.

Information on PAIs on sustainability factors can be found on in the Responsible Investment Policy\_.

An updated PAI statement for the Fund will be included in the annual report.



#### What investment strategy does this financial product follow?

The Fund invests at least 80% of its net assets in equities, whether directly or indirectly through equity-related securities or long positions in derivatives on equities and equity-related securities that are listed or traded on Regulated Markets located anywhere in the world (in markets covered by the ACWI IMI index, which includes Emerging Markets). The investment process employed by the Investment Manager seeks to identify securities issued by companies that historically have demonstrated consistent, long-term value creation.

The Fund will invest in companies: (1) that it believes have the potential to generate and/or sustain a high return on invested capital in excess of their weighted average cost of capital; (2) where goodwill is not a dominant asset on the balance sheet; and (3) where the free float is in excess of \$3bn. The weighted average cost of capital is a calculation of a company's average's cost of financing its assets, in which each category of capital is proportionately weighted. Goodwill is an intangible asset representing the portion of the business

The investment strategy guides investment decisions based on factors such as investment objectives and risk tolerance. value that cannot be attributed to other income-producing business assets. The free float consists of the value of the shares in a company that are not held by (i) shareholders that are directly affiliated with the company or its management or (ii) a shareholder owning more than 50% of the company's outstanding shares.

In addition to the Investment Manager's security selection process as outlined in the supplement for the Fund, a series of assessments are made in relation to the Fund's holdings to fulfil elements of the Investment Manager's binding criteria, including the Governance and Sustainability risk ratings and commitments around a minimum percentage of 'sustainable investments' under SFDR. These are summarised below and discussed in more detail in the sections in relation to binding criteria, sustainable investments and sustainability indicators.

The Investment Manager assesses ESG factors that could impact the ability of a company to generate future sustainable returns. These may include shareholder rights, accounting standards, remuneration, board structure, supply chain, data protection, pollution/hazardous waste policies, water usage, and climate change policies. These characteristics are assessed both quantitatively and qualitatively, through the Investment Manager's proprietary ESG ratings system and its direct research and engagement process. The Investment Manager's proprietary Governance and Sustainability risk ratings act as a summary of the Investment Manager's views on key issues and insight from tools that the Investment Manager uses to make these determinations, which may include but is not limited to the PAIs, Carbon Cost Analysis and Modern Slavery Analysis.

The Investment Manager also assesses the proportion of the Fund that can be classified as a 'sustainable investment' under SFDR. The Investment Manager identifies potential sustainable investments by mapping companies to a specific subset of targets of the SDGs, focusing on the products and services that companies provide and the contributions that they make. Companies are subject to the Investment Manager's assessment of 'DNSH.

What are the binding elements of the investment strategy used to select the investments to attain each of the environmental or social characteristics promoted by this financial product?

Companies that have a sustainability or governance risk rating of 4 or higher, the rating scale ranging from 1 (low risk) to 5 (high risk), will not be included in the Fund.

In addition, the Fund will not invest in:

- companies which generate more than 5% of revenue from tobacco production, distribution or wholesale trading;
- companies which generate revenue from the production or distribution of controversial weapons (i.e., antipersonnel mines, nuclear weaponry, biological & chemical weaponry and cluster munitions):
- companies which generate more than 5% of revenue from the production or distribution of conventional weapons;
- companies which generate more than 5% of revenue from production of fossil fuels;
- companies generating more than 5% revenue from coal based power generation or the mining or distribution of thermal coal;
- companies generating revenue from mining of metals and minerals as defined by GICS subindustries Diversified Metals and Mining, Copper, Gold and Precious Metals and Minerals;
- companies that generate 15% or more of their revenues from nuclear power generation; and
- companies assessed as 'fail' under the UNGC.

The Fund will maintain a proportion of sustainable investments above the minimum specified herein (50%).

The Investment Manager applies its ESG assessment (as set out above) to 100% of the portfolio of the Fund. The Fund will maintain a portfolio ESG rating higher than that of the Fund's investment universe being equities that are listed or traded on Regulated Markets located anywhere in the world (in markets covered by the ACWI IMI index, which includes Emerging Markets).

Where the Investment Manager identifies areas of material environmental or social issues that would cause a breach of the binding criteria set out herein, the Investment Manager will engage with companies to encourage improvement. Otherwise, the Investment Manager would divest. Under this procedure the divestment would have to take place within 60 days if the company remained in breach of the binding criteria.

What is the committed minimum rate to reduce the scope of the investments considered prior to the application of that investment strategy?

There is no committed minimum rate to reduce the scope of the investments considered prior to the application of the investment strategy.

What is the policy to assess good governance practices of the investee companies?

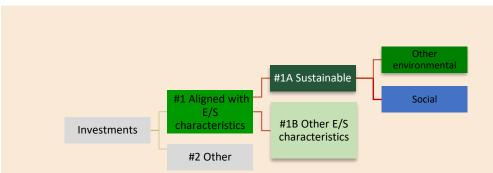
Corporate governance sits at the heart of the Investment Manager's analysis, as it believes this is a fundamental determinant of long-term performance and thus the sustainability of a business.

The Investment Manager's assessment of the quality of corporate governance takes into consideration the local context for the company concerned. The Investment Manager believes that good corporate governance of the companies in which the Fund invests is an essential part of creating shareholder value and delivering investment performance for the Fund's clients. Importantly, problems here tend to go hand in hand with issues on the environmental and social front, making it a very useful barometer for the broader sustainability of a business. For these reasons, the Investment Manager analyses each company and situation on its own merits, within a framework of its Global Corporate Governance Principles and regarding their local corporate governance requirements.

What is the asset allocation planned for this financial product?

The Investment Manager employs a binding proprietary ESG methodology which is applied to at least 90% of the Fund's portfolio. The remaining portion (<10%) of the portfolio is not aligned with the promoted characteristics and consists of liquid assets (ancillary liquid assets, bank deposits, money market instruments and money market funds).

Out of the Fund's portfolio segment which is aligned with the promoted environmental and/or social characteristics, the Fund undertakes a further commitment to invest a minimum of 50% of its portfolio to sustainable investments, with the portion of investments aligned with environmental and/or social characteristics.



**#1 Aligned with E/S characteristics** includes the investments of the financial product used to attain the environmental or social characteristics promoted by the financial product.

**#20ther** includes the remaining investments of the financial product which are neither aligned with the environmental or social characteristics, nor are qualified as sustainable investments.

The category **#1 Aligned with E/S characteristics** covers:

- The sub-category **#1A Sustainable** covers sustainable investments with environmental or social objectives.
- The sub-category **#1B Other E/S characteristics** covers investments aligned with the environmental or social characteristics that do not qualify as sustainable investments.

Good governance practices include sound management structures, employee relations, remuneration of staff and tax compliance.



Asset allocation describes the share of investments in specific assets.

Taxonomy-aligned activities are expressed as a share of:

- turnover reflecting the share of revenue from green activities of investee companies
- capital
   expenditure
   (CapEx) showing
   the green
   investments made
   by investee
   companies, e.g. for
   a transition to a
   green economy.
- operational
  expenditure
  (OpEx) reflecting
  green operational
  activities of
  investee
  companies.

How does the use of derivatives attain the environmental or social characteristics promoted by the financial product?

The Fund may invest in certain types of derivatives including low exercise price warrants, futures (equity and index) and forward currency exchange contracts, for investment purposes or efficient portfolio management purposes, but these do not attain the environmental or social characteristics of the Fund.



To comply with the

EU Taxonomy, the criteria for **fossil** 

gas include limitations on

emissions and

or low-carbon

include

rules.

fuels by the end of 2035. For **nuclear** 

energy, the criteria

comprehensive

management

directly enable other activities to

safety and waste

**Enabling activities** 

make a substantial

contribution to an environmental

activities for which

alternatives are not yet available and

among others have greenhouse gas emission levels

corresponding to

the best performance.

objective.

**Transitional** 

activities are

low-carbon

switching to renewable power

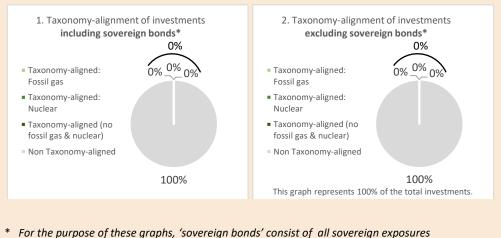
To what minimum extent are sustainable investments with an environmental objective aligned with the EU Taxonomy?

0%.

Does the financial product invest in fossil gas and/or nuclear energy related activities that comply with the EU Taxonomy<sup>189</sup>?



The two graphs below show in green the minimum percentage of investments that are aligned with the EU Taxonomy. As there is no appropriate methodology to determine the Taxonomy-alignment of sovereign bonds\*, the first graph shows the Taxonomy alignment in relation to all the investments of the financial product including sovereign bonds, while the second graph shows the Taxonomy alignment only in relation to the investments of the financial product other than sovereign bonds.



What is the minimum share of investments in transitional and enabling activities?



What is the minimum share of sustainable investments with an environmental objective that are not aligned with the EU Taxonomy?

0%. The Fund's minimum commitment to sustainable investments is 50% as outlined in this annex and this commitment can be achieved in a variety of ways. However, the Fund does not prioritise one aspect of sustainable investments over another and it does not commit to a minimum share of its sustainable investments being in environmentally sustainable investments. Rather, at any one time, the Fund may hold

are
sustainable
investments with an
environmental
objective that do
not take into
account the criteria
for environmentally
sustainable
economic activities
under the EU
Taxonomy.

<sup>&</sup>lt;sup>189</sup> Fossil gas and/or nuclear related activities will only comply with the EU Taxonomy where they contribute to limiting climate change ("climate change mitigation") and do not significantly harm any EU Taxonomy objective - see explanatory note in the left hand margin. The full criteria for fossil gas and nuclear energy economic activities that comply with the EU Taxonomy are laid down in Commission Delegated Regulation (EU) 2022/1214.

50% of its net assets in sustainable investments with an environmental objective and 0% in socially sustainable investments or vice versa.



#### What is the minimum share of socially sustainable investments?

0%. The Fund's minimum commitment to sustainable investments is 50% as outlined in this annex and this commitment can be achieved in a variety of ways. However, the Fund does not prioritise one aspect of sustainable investments over another and it does not commit to a minimum share of its sustainable investments being in socially sustainable investments. Rather, at any one time, the Fund may hold 50% of its net assets in sustainable investments with an environmental objective and 0% in socially sustainable investments or vice versa.



Reference

indexes to

the financial product attains the environmental or

social

benchmarks are

measure whether

characteristics that they promote.

What investments are included under "#2 Other", what is their purpose and are there any minimum environmental or social safeguards?

'#2 Other' includes cash or other liquidity instruments for which there are no minimum environmental or social safeguards.



Is a specific index designated as a reference benchmark to determine whether this financial product is aligned with the environmental and/or social characteristics that it promotes?

No.

How is the reference benchmark continuously aligned with each of the environmental or social characteristics promoted by the financial product?

N/A.

How is the alignment of the investment strategy with the methodology of the index ensured on a continuous basis?

N/A.

How does the designated index differ from a relevant broad market index?

N/A.

Where can the methodology used for the calculation of the designated index be found?

N/A.



Where can I find more product specific information online?

More product-specific information can be found on the website:

www.franklintempleton.ie/91469

#### Fund Supplement for the Legg Mason Martin Currie Global Resources Fund

This Supplement is dated 21 February 2023.

This Fund Supplement contains information specific to the Legg Mason Martin Currie Global Resources Fund (the "Fund"), a sub-fund of Franklin Templeton Global Funds plc. The Company is an umbrella fund with segregated liability between sub-funds. This Supplement forms part of and should be read in conjunction with the latest Base Prospectus.

This Fund is closed to new subscriptions (including conversions into the Fund) and is in the process of being terminated.

INVESTMENT OBJECTIVE AND POLICIES: Investors should note that an investment in the Fund should not constitute a substantial proportion of an investment portfolio and may not be appropriate for all investors.

The Fund's investment objective is to produce long-term capital growth.

The Fund invests at least 80% of its Net Asset Value in equity securities that are listed or traded on Regulated Markets located anywhere in the world as set out in Schedule III of the Base Prospectus (including Emerging Market Countries), and are issued by companies that are predominantly engaged in the energy, basic materials, industrials and/or utilities sectors.

The Manager expects that the Fund's portfolio will typically consist of between 30 to 50 different issuers, though the Fund may hold less than 30 issuers or more than 50 issuers if deemed in the best interests of the Fund by the Investment Manager.

The Fund may invest up to 20% of its Net Asset Value in aggregate in Money Market Instruments, deposits, financial derivative instruments, and units or shares of other collective investment schemes within the meaning of Regulation 68(1)(e), provided that the Fund may invest no more than 10% of its Net Asset Value in units or shares of such other collective investment schemes, and investments in such schemes will be for the purposes of gaining exposure to the types of instruments described herein or otherwise to pursue the investment objective and policies of the Fund. The Fund may invest in certain types of financial derivative instruments, as described in the "Investment Techniques and Instruments and Financial Derivative Instruments" section in the Base Prospectus, including futures (equity and index), low exercise price warrants and forward currency exchange contracts, for investment purposes and efficient portfolio management purposes. The Fund may be leveraged to up to 100% of its Net Asset Value as a result of its use of financial derivative instruments.

Assets of the Fund may be denominated in currencies other than the Base Currency of the Fund. Therefore, the Fund may be exposed to currency risk due to fluctuations in the exchange rate between such currencies and the Base Currency. The Manager may or may not try to mitigate this risk using various hedging strategies through the use of financial derivative instruments. More information concerning such currency hedging strategies and the risks associated therewith are set forth in the "Investment Techniques and Financial Derivative Instruments" and "Risk Factors" sections in the Base Prospectus.

The Fund may invest up to 10% of its Net Asset Value in securities issued by Russian issuers.

Due to its investment policies, this Fund may have particularly volatile performance.

Investors' attention is drawn to the section entitled "Further Information on the Securities in Which the Funds May Invest" in the Base Prospectus.

**FUND CATEGORY:** Equity Fund.

**PROFILE OF A TYPICAL INVESTOR:** The Fund could be a suitable investment for investors who are looking to invest in a fund that is seeking to produce long-term capital growth and who are willing to accept fluctuations (sometimes significant) in the Net Asset Value per Share during the short term.

#### **PRIMARY RISKS:** The Fund's primary risks are:

- Equity Risks
- Risks of Micro, Small and Mid-Sized Company Stocks
- Currency Risks
- Derivatives Risks

**DERIVATIVE RISK MEASUREMENT METHODOLOGY:** Commitment approach.

BASE CURRENCY OF FUND: US Dollar.

KEY INFORMATION FOR BUYING, SELLING AND EXCHANGING SHARES: 190

**Dealing Deadline:** 12.00 pm (noon) in London on the relevant Dealing Day.

**Valuation Point:** 12.00 pm (noon) in London.

**Settlement:** Three Business Days after the relevant Dealing Day for Share subscriptions.

Three Business Days from receipt by the Administrator of correct redemption

documentation for Share redemptions.

**Business Day:** A day on which the New York Stock Exchange is open for normal business or

any such other day as the Directors may determine and notify in advance to

Shareholders.

**Share Class Types:** See Summary of Shares table on the following page.

**Fees & Expenses:** See Summary of Shares table on the following page.

\_

<sup>&</sup>lt;sup>190</sup> See the Base Prospectus for more detailed information.

#### **SUMMARY OF SHARES:**

| SHARE CLASSES AVAILABL                                    | E                               |  |           |            |           |         |         |                  |         |             |  |
|---|---------------------------------|--|-----------|------------|-----------|---------|---------|------------------|---------|-------------|--|
|   | Class A                         | Class B  | Class C   | Class E    | Class F   | Class R | Class X | Premier<br>Class | S Class | LM<br>Class |  |
| Accumulating Share Classes                                | Yes                             | Yes  | Yes       | Yes        | Yes       | Yes     | Yes     | Yes              | No      | Yes         |  |
| Distributing Share Classes (other than Plus (e) and Plus) | Yes                             | Yes  | Yes       | Yes        | Yes       | Yes     | Yes     | Yes              | No      | Yes         |  |
| Frequency of Dividend Declarations                        | Daily, mo                       | aily, monthly, quarterly, semi-annually and annually.  |           |            |           |         |         |                  |         |             |  |
| Distributing Plus (e) Share<br>Classes                    | Yes                             | No   | No        | Yes        | Yes       | Yes     | Yes     | Yes              | No      | Yes         |  |
| Distributing Plus Share<br>Classes                        | Yes                             | No   | No        | Yes        | Yes       | Yes     | Yes     | Yes              | No      | Yes         |  |
| Frequency of Dividend Declarations                        | Monthly.                        | Monthly.   |           |            |           |         |         |                  |         |             |  |
| FEES & EXPENSES   |                                 |  |           |            |           |         |         |                  |         |             |  |
| Initial Sales Charge                                      | 5.00%                           | None   | None      | 2.50%      | None      | None    | None    | None             | N/A     | None        |  |
| Contingent Deferred Sales<br>Charges                      | None                            | 5.00%  | 1.00%     | None       | None      | None    | None    | None             | N/A     | None        |  |
| Annual Management Fee                                     | 1.50%                           | 2.00%  | 2.00%     | 2.25%      | 1.25%     | 1.00%   | 0.75%   | 0.75%            | N/A     | None        |  |
| Annual Shareholder Services<br>Fee                        | 0.35%                           | 0.35%  | 0.35%     | 0.35%      | None      | 0.35%   | 0.35%   | None             | N/A     | None        |  |
| Annual Administration and Depositary Fee                  | 0.15%                           | 0.15%  | 0.15%     | 0.15%      | 0.15%     | 0.15%   | 0.15%   | 0.15%            | N/A     | 0.15%       |  |
| OTHER INFORMATION   |                                 |  |           |            |           |         |         |                  |         |             |  |
| Currency Denominations                                    | (AUD); S<br>(SEK); H<br>New Zea | US Dollars (US\$); Euro (€); Pound Sterling (GBP); Singapore Dollars (SGD); Australian Dollars (AUD); Swiss Francs (CHF); Japanese Yen (JPY); Norwegian Kroner (NOK); Swedish Kronor (SEK); Hong Kong Dollars (HKD); Canadian Dollars (CAD); offshore Chinese renminbi (CNH); New Zealand Dollars (NZD); Korean Won (KRW); Polish Zloty (PLN).  Share classes in the currencies other than the Base Currency are available in unhedged or hedged versions. |           |            |           |         |         |                  |         |             |  |
| Minimum Subscription<br>Amounts                           | Please r                        | efer to Sch  | nedule IX | of the Bas | e Prospec | tus.    |         |                  |         |             |  |
| Share Class Eligibility & Restrictions                    | Please r                        | Please refer to Schedule V of the Base Prospectus.   |           |            |           |         |         |                  |         |             |  |

# Fund Supplement for the Legg Mason Martin Currie Greater China Fund

This Supplement is dated 21 February 2023.

This Supplement contains information specific to the Legg Mason Martin Currie Greater China Fund (the "Fund"), a sub-fund of Franklin Templeton Global Funds plc. The Company is an umbrella fund with segregated liability between sub-funds. This Supplement forms part of and should be read in conjunction with the latest Base Prospectus.

The Fund is closed to new subscriptions (including conversions into the Fund) and is in the process of being terminated.

INVESTMENT OBJECTIVE AND POLICIES: Investors should note that an investment in the Fund should not constitute a substantial proportion of an investment portfolio and may not be appropriate for all investors.

The Fund's investment objective is to produce long-term capital growth.

The Fund invests at least 80% of its Net Asset Value in equity securities (including warrants) that are listed or traded on Regulated Markets as set out in Schedule III of the Base Prospectus, and are issued by companies domiciled in or deriving the predominant portion of their revenues from the People's Republic of China ("China"), Hong Kong or Taiwan.

The Fund may invest in Chinese equities (meaning equities issued by companies domiciled in or deriving the predominant portion of their revenue from China), including certain eligible China A-Shares via the Shanghai-Hong Kong Stock Connect and/or Shenzhen-Hong Kong Stock Connect (the "Stock Connects"). The Fund may also have exposure to China A-Shares indirectly via investments in ADRs, warrants, collective investment schemes, structured notes, participation notes and low exercise price warrants, where the underlying assets consist of securities issued by companies quoted on Regulated Markets in China, and/or the performance of which is linked to the performance of securities issued by companies quoted on Regulated Markets in China. Only participation notes and structured notes which are unleveraged, securitised and capable of free sale or transfer to other investors and which are purchased through recognised regulated dealers are deemed to be transferable securities which are traded on Regulated Markets. The maximum exposure to Chinese equities, including through the Stock Connects, is the extent of Chinese equities' representation in the MSCI Golden Dragon Index, plus an additional 15%. For example, if 60% of the index consists of Chinese equities, then the Fund may invest up to 75% of its Net Asset Value in such equities. Exposure to Chinese securities carries particular risks, which described under "China Market Risks" in the "Risk Factors" section of the Base Prospectus.

The Investment Manager's investment process consists of idea generation, fundamental analysis, and risk-aware portfolio construction. The Investment Manager's research universe consists of all equity in China, Hong Kong and Taiwan, and Chinese companies listed overseas. To generate investment ideas, the Investment Manager conducts its own research through direct contact with companies and review of published financial information. It assesses companies based on its assessment of the long-term fundamental value of the business's cash-generating ability, as well as the business's historical performance. The Investment Manager subjects such ideas to fundamental analysis, which includes conducting further research, uses financial modeling and analysis, and setting clear profit objectives. The Investment Manager seeks to construct a portfolio of attractive businesses with favourable prospects, sound balance sheets, healthy cash flow and good corporate governance, which are available at a discount to the Investment Manager's estimate of their intrinsic worth and following an assessment of their impact on the risk profile of the portfolio. The Investment Manager assesses those environmental, social and governance (ESG) factors that could impact the ability of an issuer to generate sustainable returns, which may include shareholder rights, accounting standards, remuneration, board structure, supply chain, data protection, pollution/hazardous waste policies, water usage, and climate change policies. The Investment Manager's ESG analysis may influence key financial assumptions such as cost of capital, revenues or costs and thus the estimate of a company's

intrinsic value. A poor governance, environmental or social track record for a company can indicate wider sustainability issues and could lessen the attractiveness of the investment.

The Investment Manager expects that the Fund's portfolio will typically consist of between 30 to 50 different issuers, though the Fund may hold less than 30 issuers or more than 50 issuers if deemed in the best interests of the Fund by the Investment Manager.

The Fund may invest in aggregate up to 30% of its Net Asset Value in warrants (including low exercise price warrants), ADRs, and exchange-traded funds. The Fund may invest no more than 10% of its Net Asset Value in units or shares of other collective investment schemes within the meaning of Regulation 68(1)(e) Regulation. Investments in warrants, ADRs, exchange-traded funds and other collective investment schemes will be for the purposes of gaining exposure to the types of instruments described herein or otherwise to pursue the investment objective and policies of the Fund.

The Fund may invest in certain types of derivatives, as described in the "Investment Techniques and Instruments and Financial Derivative Instruments" section in the Base Prospectus, including futures (equity and index), low exercise price warrants and forward currency exchange contracts, for investment purposes and efficient portfolio management purposes. The Fund may be leveraged to up to 100% of its Net Asset Value as a result of its use of derivatives. The Fund will not take any short positions.

Assets of the Fund may be denominated in currencies other than the Base Currency of the Fund. Therefore, the Fund may be exposed to currency risk due to fluctuations in the exchange rate between such currencies and the Base Currency. The Investment Manager may or may not try to mitigate this risk using various hedging strategies through the use of derivatives. More information concerning such currency hedging strategies and the risks associated therewith are set forth in the "Investment Techniques and Financial Derivative Instruments" and "Risk Factors" sections in the Base Prospectus.

Due to its investment policies, this Fund may have particularly volatile performance.

Investors' attention is drawn to the section entitled "Further Information on the Securities in Which the Funds May Invest" in the Base Prospectus.

FUND CATEGORY: Equity Fund.

**PROFILE OF A TYPICAL INVESTOR:** The Fund could be a suitable investment for investors who are looking to invest in a fund that is seeking to produce long-term capital growth and who are willing to accept fluctuations (sometimes significant) in the Net Asset Value per Share during the short term.

**PRIMARY RISKS:** The Fund's primary risks are:

- Equity Risks
- China Market Risks
- Risks of Emerging Markets
- Currency Risks
- Custody and Settlement Risks
- Risks of Micro, Small and Mid-Sized Company Stocks

**DERIVATIVE RISK MEASUREMENT METHODOLOGY:** Commitment approach.

BASE CURRENCY OF FUND: US Dollar.

### KEY INFORMATION FOR BUYING, SELLING AND EXCHANGING SHARES: 191

**Dealing Deadline:** 12.00 pm (noon) in London on the relevant Dealing Day.

Valuation Point: 12.00 pm (noon) in London.

**Settlement:** Three Business Days after the relevant Dealing Day for Share subscriptions.

Three Business Days from receipt by the Administrator of correct redemption

documentation for Share redemptions.

Business Day: A day on which retails banks in Hong Kong and the New York Stock Exchange

are open for normal business or any such other day as the Directors may

determine and notify in advance to Shareholders.

**Share Class Types:** See Summary of Shares table below.

**Fees & Expenses:** See Summary of Shares table below.

<sup>191</sup> See the Base Prospectus for more detailed information.

759

| SHARE CLASSES AVAILA                                      | BLE   |   |            |             |           |         |         |                  |         |             |
|---|---|---|------------|-------------|-----------|---------|---------|------------------|---------|-------------|
|   | Class A                                     | Class B   | Class C    | Class E     | Class F   | Class R | Class X | Premier<br>Class | S Class | LM<br>Class |
| Accumulating Share Classes                                | Yes   | Yes   | Yes        | Yes         | Yes       | Yes     | Yes     | Yes              | Yes     | Yes         |
| Distributing Share Classes (other than Plus (e) and Plus) | Yes   | Yes   | Yes        | Yes         | Yes       | Yes     | Yes     | Yes              | Yes     | Yes         |
| Frequency of Dividend Declarations                        | Daily, mo                                   | nthly, quar   | terly, sem | i-annually  | and annu  | ally.   |         |                  |         |             |
| Distributing Plus (e) Share Classes                       | Yes   | No  | No         | Yes         | Yes       | Yes     | Yes     | Yes              | Yes     | Yes         |
| Distributing Plus Share<br>Classes                        | Yes   | No  | No         | Yes         | Yes       | Yes     | Yes     | Yes              | Yes     | Yes         |
| Frequency of Dividend Declarations                        | Monthly.                                    |   |            |             |           |         |         |                  |         |             |
| FEES & EXPENSES   |   |   |            |             |           |         |         |                  |         |             |
| Initial Sales Charge                                      | 5.00%                                       | None  | None       | 2.50%       | None      | None    | None    | None             | None    | None        |
| Contingent Deferred Sales<br>Charges                      | None  | 5.00%   | 1.00%      | None        | None      | None    | None    | None             | None    | None        |
| Annual Management Fee                                     | 1.50%                                       | 2.00%   | 2.00%      | 2.25%       | 1.25%     | 1.00%   | 0.75%   | 0.75%            | 0.65%   | None        |
| Annual Shareholder<br>Services Fee                        | 0.35%                                       | 0.35%   | 0.35%      | 0.35%       | None      | 0.35%   | 0.35%   | None             | None    | None        |
| Annual Administration and Depositary Fee                  | 0.15%                                       | 0.15%   | 0.15%      | 0.15%       | 0.15%     | 0.15%   | 0.15%   | 0.15%            | 0.15%   | 0.15%       |
| OTHER INFORMATION   |   |   |            |             |           |         |         |                  |         |             |
| Currency Denominations                                    | (AUD); S<br>(SEK); H<br>New Zes<br>Share of | S Dollars (US\$); Euro (€); Pound Sterling (GBP); Singapore Dollars (SGD); Australian Dollars AUD); Swiss Francs (CHF); Japanese Yen (JPY); Norwegian Kroner (NOK); Swedish Kronor (SEK); Hong Kong Dollars (HKD); Canadian Dollars (CAD); offshore Chinese renminbi (CNH); lew Zealand Dollars (NZD); Korean Won (KRW); Polish Zloty (PLN). hare classes in the currencies other than the Base Currency are available in unhedged or edged versions. |            |             |           |         |         |                  |         |             |
| Minimum Subscription<br>Amounts                           | Please r                                    | efer to Scl   | hedule IX  | of the Bas  | e Prospec | ctus    |         |                  |         |             |
| Share Class Eligibility & Restrictions                    | Please r                                    | efer to Scl   | hedule V d | of the Base | e Prospec | tus.    |         |                  |         |             |

# Fund Supplement for the Legg Mason QS Emerging Markets Equity Fund

This Supplement is dated 21 February 2023.

This Supplement contains information specific to the Legg Mason QS Emerging Markets Equity Fund (the "Fund"), a sub-fund of Franklin Templeton Global Funds plc. The Company is an umbrella fund with segregated liability between sub-funds. This Supplement forms part of and should be read in conjunction with the latest Base Prospectus.

This Fund is closed to new subscriptions (including conversions into the Fund) and is in the process of being terminated.

**INVESTMENT OBJECTIVE AND POLICIES:** The Fund's investment objective is to provide long-term capital appreciation.

The Fund invests at all times at least 80% of its Net Asset Value in equity securities (including common stocks and preferred shares) of companies whose seat, registered office or principal activities are in Emerging Market Countries and that are listed or traded on Regulated Markets, subject to applicable limitations established by such countries on investments by foreign investors. Up to 20% of the Fund's Net Asset Value may be invested in equity securities of companies domiciled in or having their principal place of business in Developed Countries; debt securities issued or guaranteed by national governments, their agencies, instrumentalities, and political sub-divisions that are rated Investment Grade at the time of purchase and that are listed or traded on Regulated Markets; corporate debt securities that are rated Investment Grade at the time of purchase and that are listed or traded on Regulated Markets, including freely transferable promissory notes, debentures, commercial paper, certificates of deposits, and bankers acceptances issued by industrial, utility, finance, commercial banking or bank holding company organisations; other open-ended collective investment schemes within the meaning of Regulation 68(1)(e) of the UCITS Regulations and warrants. However, no more than 5% of the Fund's Net Asset Value will be invested in warrants and no more than 10% of the Fund's Net Asset Value may be invested in units or shares of other collective investment schemes within the meaning of Regulation 68(1)(e) of the UCITS Regulations. The Fund may invest in certain types of derivatives, as described in the "Investment Techniques and Instruments and Financial Derivative Instruments" section of the Base Prospectus, but only for efficient portfolio management purposes. A maximum of 10% of the Fund's Net Asset Value may be invested in equity-linked or structured notes that are transferable securities, whose underlying exposure may be to equity securities.

The Fund may invest in certain eligible China A-Shares via the Shanghai-Hong Kong Stock Connect and/or Shenzhen-Hong Kong Stock Connect (the "Stock Connects"). Exposure to China A-Shares through the Stock Connects will not be more than 15% of the Fund's Net Asset Value. See the section "Risk Factors – China Market Risks" in the Base Prospectus for a description of certain investment risks in connection with investing in China and through the Stock Connects.

Subject to the above limitations, the Investment Manager may invest a significant portion of the Fund's portfolio in one or a few countries, either broadly or in particular geographic regions. In addition, with specific exceptions, the Fund's investments generally will be diversified broadly among industries, although the Investment Manager may invest a substantial portion of the Fund's assets in companies operating in the same commercial sector. **Investors should note that an investment in the Fund should not constitute a substantial proportion of an investment portfolio and may not be appropriate for all investors.** 

Investors' attention is drawn to the section entitled "Further Information on the Securities in Which the Funds May Invest" in the Base Prospectus.

**BENCHMARK:** The Fund's benchmark index is the MSCI Emerging Markets Index (Net Dividends) (the "Benchmark"). The Fund is actively managed, and the Investment Manager is not constrained by the Benchmark. While most of the Fund's investments will be components of the Benchmark, the percentage exposures to securities, industries, sectors and countries may differ materially from those

of the Benchmark. The term 'Net Dividends' in the Benchmark name means that the Benchmark returns reflect the reinvestment of dividends after the deduction of withholding taxes.

FUND CATEGORY: Equity Fund.

**PROFILE OF A TYPICAL INVESTOR:** The Fund could be a suitable investment for investors who are looking to invest in a fund that is seeking long-term capital appreciation and who are willing to accept fluctuations (sometimes significant) in the Net Asset Value per Share of the Fund during the short term.

### **PRIMARY RISKS:** The Fund's primary risks are:

- Equity Risks
- China Market Risks
- Risks of Emerging Markets
- Risks of Micro, Small and Mid-Sized Companies
- Currency Risks
- Derivative Risks
- Custody and Settlement Risks

**NON-INTEGRATION OF SUSTAINABILITY RISKS:** The Investment Manager does not integrate sustainability risks (as described in the section of the Base Prospectus entitled "Integration of Sustainability Risks") in its investment decision making-process as the investment decisions of the Investment Manager in relation to the Fund are driven by limited quantitative factors which do not allow the Investment Manager to integrate non-quantitative factors such as sustainability risks in the investment decisions. The Manager has adopted the policy of the Investment Manager regarding the non-integration of sustainability risks in the investment process in relation to this Fund.

**DERIVATIVE RISK MEASUREMENT METHODOLOGY:** Commitment approach.

**INVESTMENT MANAGER:** Franklin Advisers, Inc.

BASE CURRENCY OF FUND: US Dollar.

**KEY INFORMATION FOR BUYING, SELLING AND EXCHANGING SHARES: 192** 

Dealing Deadline: 4.00 pm in New York (Eastern Time) in the United States on the relevant

Dealing Day.

Valuation Point: 4.00 pm in New York (Eastern Time) in the United States.

**Settlement:** Three Business Days after the relevant Dealing Day for Share subscriptions.

Three Business Days from receipt by the Administrator of correct redemption

documentation for Share redemptions.

Business Day: A day on which the New York Stock Exchange is open for normal business or

any such other day as the Directors may determine and notify in advance to

Shareholders.

**Share Class Types:** See Summary of Shares table on the following page.

**Fees & Expenses:** See Summary of Shares table on the following page.

 $<sup>^{\</sup>rm 192}$  See the Base Prospectus for more detailed information.

|  | Class                            | Class  | Class  | Class  | Class   | Class  | Class   | Class  | Premier   | S   | LM                                   |
|--|----------------------------------|--|--|--|---|--|---|--|---|---|--------------------------------------|
|  | A                                | В  | С  | E  | F   | R  | T   | X  | Class   | Class                                       | Class                                |
| Accumulating Share Classes   | Yes                              | Yes  | Yes  | Yes  | Yes   | Yes  | Yes   | Yes  | Yes   | Yes   | Yes                                  |
| Distributing Share<br>Classes<br>(other than Plus (e)<br>and Plus) | Yes                              | Yes  | Yes  | Yes  | Yes   | Yes  | Yes   | Yes  | Yes   | Yes   | Yes                                  |
| Frequency of Dividend Declarations                                 | Daily, m                         | onthly, qu   | uarterly, s  | emi-annua  | ally and a  | nnually.   |   |  |   |   |                                      |
| Distributing Plus (e)<br>Share Classes                             | Yes                              | No   | No   | Yes  | Yes   | Yes  | Yes   | Yes  | Yes   | Yes   | Yes                                  |
| Distributing Plus<br>Share Classes                                 | Yes                              | No   | No   | Yes  | Yes   | Yes  | Yes   | Yes  | Yes   | Yes   | Yes                                  |
| Frequency of Dividend Declarations                                 | Monthly                          | quarterly  | , semi-anı   | nually and   | l annually  |  |   |  |   |   |                                      |
|  |                                  |  |  | FEES   | & EXPEN   | ISES   |   |  |   |   |                                      |
| Initial Sales Charge   | 5.00%                            | None   | None   | 2.50%  | None  | None   | None  | None   | None  | None  | None                                 |
| Contingent Deferred Sales Charges                                  | None                             | 5.00%  | 1.00%  | None   | None  | None   | 3.00%   | None   | None  | None  | None                                 |
| Annual Management<br>Fee   | 1.00%                            | 1.50%  | 1.50%  | 1.75%  | 0.75%   | 0.65%  | 1.00%   | 0.50%  | 0.50%   | 0.40%                                       | None                                 |
| Annual Shareholder<br>Services Fee                                 | 0.35%                            | 0.35%  | 0.35%  | 0.35%  | None  | 0.35%  | 0.35%   | 0.35%  | None  | None  | None                                 |
| Annual Supplemental Distribution Fee                               | None                             | None   | None   | None   | None  | None   | 1.00%   | None   | None  | None  | None                                 |
| Annual Administration and Depositary Fee                           | 0.15%                            | 0.15%  | 0.15%  | 0.15%  | 0.15%   | 0.15%  | 0.15%   | 0.15%  | 0.15%   | 0.15%                                       | 0.15%                                |
| OTHER INFORMATION  |                                  | -  |  | -  |   |  |   |  |   |   |                                      |
| Currency<br>Denominations  | Francs Canadia Polish 2 Share of | (CHF); Jaj<br>an Dollars<br>Zloty (PLN<br>classes in | canese Ye<br>(CAD); of<br>); South A<br>the currer<br>as letter ty | n (JPY); N<br>ffshore Ch<br>frican Ran<br>ncies othe | lorwegian<br>linese ren<br>d (ZAR); h<br>r than the | Kroner (No<br>minbi (CN<br>Hungarian<br>Base Cur | OK); Swed<br>H); New Z<br>Forint (HU<br>rency are | lish Kronor<br>Zealand Do<br>IF); Czech<br>available | i; Australian I<br>(SEK); Hong<br>ollars (NZD);<br>Koruna (CZk<br>in unhedged<br>n – see Sche | Kong Dolla<br>Korean Wo<br>().<br>or hedged | ers (HKD);<br>on (KRW);<br>versions. |
| Minimum Subscription<br>Amounts                                    | ·                                |  | chedule I  | X of the B   | ase Pros  | pectus.  |   |  |   |   |                                      |
| Share Class Eligibility & Restrictions                             | Please                           | refer to S   | chedule \  | of the Ba  | ase Prosp   | ectus.   |   |  |   |   |                                      |
| Initial Offer Period   | 2 Dece                           | mber 202   | 2 and sha  | ıll end at 4   | 1.00 pm N   | ew York (  | Eastern T   | ime) on 2  | begin at 9.0<br>June 2023 c<br>entral Bank.   | or such othe                                |                                      |
| Initial Offer Price  |                                  |  | the sectio   |  |   |  | ntitled "Ad                                       | dministrati  | on of the Co  | ompany –                                    | Minimum                              |

# Fund Supplement for the FTGF Franklin MV Asia Pacific Ex Japan Equity Growth and Income Fund

This Supplement is dated 21 February 2023.

This Supplement contains information specific to the FTGF Franklin MV Asia Pacific Ex Japan Equity Growth and Income Fund (the "Fund"), a sub-fund of Franklin Templeton Global Funds plc. The Company is an umbrella fund with segregated liability between sub-funds. This Supplement forms part of and should be read in conjunction with the latest Base Prospectus.

**INVESTMENT OBJECTIVE AND POLICIES:** The Fund's investment objective is to provide long-term capital appreciation.

The Fund invests at least two-thirds of its Net Asset Value in equity securities listed or traded on Regulated Markets of companies domiciled in or are conducting a predominant portion of their economic activities in one or more of the following countries, subject to applicable limitations established by such countries on investments by foreign investors: China, Hong Kong, Indonesia, Malaysia, the Philippines, Singapore, South Korea, Taiwan, India, Thailand, Australia and New Zealand. In addition, the Fund may, from time to time, also invest in equity securities of companies domiciled in Pakistan and Sri Lanka. The Investment Manager seeks to manage the volatility of the Fund by favouring securities that (a) it has identified, through its proprietary security risk assessment process, as having less risk in aggregate relative to the overall risk of the relevant equity market and (b) have demonstrated attractive dividends, high dividend growth, and the cash flow to support such dividends. In assessing investments that provide a high level of income, the Investment Manager will consider company dividend yield levels with a view to having a portfolio with a dividend yield equal to the dividend yield of the MSCI AC Asia Pacific Ex Japan Index (Net Dividends) (the "Benchmark"), plus 1.5%. There is no guarantee that this will be achieved. Whilst the Fund focuses on investments which are intended to provide a high level of income, it is not necessary for each individual security comprising the Fund's portfolio of investments to have a dividend yield in excess of the target dividend yield for the Fund, which is the yield of the Benchmark plus 1.5%. The Investment Manager is not constrained by the Benchmark in the selection of securities. The Investment Manager may take additional, nonquantitative factors into account when selecting portfolio securities, including the Investment Manager's macroeconomic outlook.

The Fund may also invest in debt securities issued or guaranteed by national governments, their agencies, instrumentalities, and political sub-divisions that are rated Investment Grade at the time of purchase and that are listed or traded on Regulated Markets; corporate debt securities that are rated Investment Grade at the time of purchase and that are listed or traded on Regulated Markets, including freely transferable promissory notes, debentures, commercial paper, certificates of deposits, and bankers acceptances issued by industrial, utility, finance, commercial banking or bank holding company organisations; warrants and preferred stocks. However, no more than 5% of the Fund's Net Asset Value will be invested in warrants.

Derivatives used by the Fund may include options, futures and options on futures, warrants and forward currency exchange contracts. Derivatives may be used only for efficient portfolio management purposes. The Fund may have leverage of up to 100% of its Net Asset Value (as calculated using the commitment approach). The Fund may have long positions (including derivatives) of up to 200% of its Net Asset Value (as calculated using the commitment approach). The Fund may take long positions in any of the assets described in these policies (including derivatives on indices comprised of such assets, provided the indices meet the eligibility requirements of the Central Bank). The Fund may take short positions in futures and forward currency exchange contracts but only to hedge currency exposure. Derivatives, in general, involve special risks and costs and may result in losses to the Fund. For a fuller description of the risks involved, please see the section entitled "Risk Factors" in the Base Prospectus.

A maximum of 10% of the Fund's Net Asset Value may be invested in units or shares of other collective investment schemes within the meaning of Regulation 68(1)(e) of the UCITS Regulations. A maximum

of 10% of the Fund's Net Asset Value may be invested in equity-linked or structured notes that are transferable securities, whose underlying exposure may be to equity securities.

The Investment Manager may invest a significant portion of the Fund's portfolio in one or a few countries, either broadly or in particular geographic regions. In addition, with specific exceptions, the Fund's investments generally will be diversified broadly among industries, although the Investment Manager may invest a substantial portion of the Fund's assets in companies operating in the same commercial sector. Investors should note that an investment in the Fund should not constitute a substantial proportion of an investment portfolio and may not be appropriate for all investors.

The Fund may invest in certain eligible China A-Shares via the Shanghai-Hong Kong Stock Connect and/or Shenzhen-Hong Kong Stock Connect (the "Stock Connects"). Exposure to China A-Shares through the Stock Connects will not be more than 15% of the Fund's Net Asset Value. See the section "Risk Factors – China Market Risks" in the Base Prospectus for a description of certain investment risks in connection with investing in China and through the Stock Connects.

Investors' attention is drawn to the section entitled "Further Information on the Securities in Which the Funds May Invest" in the Base Prospectus.

**BENCHMARK:** As disclosed above, the Benchmark is the MSCI AC Asia Pacific ex Japan Index (Net Dividends). The Fund is actively managed. While many of the Fund's investments will be components of the Benchmark, the weightings of the Fund's holdings may differ materially from the weightings in the Benchmark. The Fund may also invest in securities that are not included in the Benchmark. The Fund's percentage exposures to sectors and industries may differ materially from those of the Benchmark. The Benchmark is relevant in determining the target dividend rate for the Fund's portfolio, as discussed above.

FUND CATEGORY: Equity Fund.

**PROFILE OF A TYPICAL INVESTOR:** The Fund could be a suitable investment for investors who are looking to invest in a fund that is seeking long-term capital appreciation and who are willing to accept fluctuations (sometimes significant) in the Net Asset Value per Share of the Fund during the short term.

**PRIMARY RISKS:** The Fund's primary risks are:

- Equity Risks
- Concentration Risk
- Risks of Emerging Markets
- Risks of Micro, Small and Mid-Sized Companies
- Currency Risks
- · Custody and Settlement Risks

**NON-INTEGRATION OF SUSTAINABILITY RISKS:** The Investment Manager does not integrate sustainability risks (as described in the section of the Base Prospectus entitled "Integration of Sustainability Risks") in its investment decision making-process as the investment decisions of the Investment Manager in relation to the Fund are driven by limited quantitative factors which do not allow the Investment Manager to integrate non-quantitative factors such as sustainability risks in the investment decisions. The Manager has adopted the policy of the Investment Manager regarding the non-integration of sustainability risks in the investment process in relation to this Fund.

**DERIVATIVE RISK MEASUREMENT METHODOLOGY:** Commitment approach.

**INVESTMENT MANAGER:** Franklin Advisers, Inc.

BASE CURRENCY OF FUND: US Dollar.

KEY INFORMATION FOR BUYING, SELLING AND EXCHANGING SHARES: 193

<sup>&</sup>lt;sup>193</sup> See the Base Prospectus for more detailed information.

Dealing Deadline: 4.00 pm in New York (Eastern Time) in the United States on the relevant

Dealing Day.

Valuation Point: 4.00 pm in New York (Eastern Time) in the United States.

**Settlement:** Three Business Days after the relevant Dealing Day for Share subscriptions.

Three Business Days from receipt by the Administrator of correct redemption

documentation for Share redemptions.

Business Day: A day on which the New York Stock Exchange is open for normal business or

any such other day as the Directors may determine and notify in advance to

Shareholders.

**Share Class Types:** See Summary of Shares table on the following page.

**Fees & Expenses:** See Summary of Shares table on the following page.

| SHARE CLASSES AVAILA   | ABLE  |   |   |   |  |   |                                   |   |   |                                       |  |
|--|---|---|---|---|--|---|-----------------------------------|---|---|---------------------------------------|--|
|  | Class<br>A  | Class<br>B  | Class<br>C  | Class<br>E  | Class<br>F                                 | Class<br>R                                      | Class<br>T                        | Class<br>X  | Premier Class   | S<br>Class                            | LM<br>Class                              |
| Accumulating Share Classes   | Yes   | Yes   | Yes   | Yes   | Yes  | Yes   | Yes                               | Yes   | Yes   | Yes                                   | Yes                                      |
| Distributing Share<br>Classes<br>(other than Plus (e) and<br>Plus) | Yes   | Yes   | Yes   | Yes   | Yes  | Yes   | Yes                               | Yes   | Yes   | Yes                                   | Yes                                      |
| Frequency of Dividend Declarations                                 | Daily, m  | nonthly, q  | uarterly, s                                       | semi-annı   | ıally, ann                                 | ually.  |                                   |   |   |                                       |  |
| Distributing Plus (e)<br>Share Classes                             | Yes   | No  | No  | Yes   | Yes  | Yes   | Yes                               | Yes   | Yes   | Yes                                   | Yes                                      |
| Distributing Plus Share<br>Classes                                 | Yes   | No  | No  | Yes   | Yes  | Yes   | Yes                               | Yes   | Yes   | Yes                                   | Yes                                      |
| Frequency of Dividend Declarations                                 | Monthly   | , quarterl  | y, semi-a   | nnually a   | nd annua                                   | ly.   |                                   | l   | l   | •                                     |  |
| FEES & EXPENSES  |   |   |   |   |  |   |                                   |   |   |                                       |  |
| Initial Sales Charge   | 5.00%   | None  | None  | 2.50%   | None                                       | None  | None                              | None  | None  | None                                  | None                                     |
| Contingent Deferred Sales Charges                                  | None  | 5.00%   | 1.00%   | None  | None                                       | None  | 3.00%                             | None  | None  | None                                  | None                                     |
| Annual Management Fee  | 1.35%   | 1.85%   | 1.85%   | 2.10%   | 1.10%                                      | 0.85%   | 1.35%                             | 0.675%  | 0.675%  | 0.50%                                 | None                                     |
| Annual Shareholder<br>Services Fee                                 | 0.35%   | 0.35%   | 0.35%   | 0.35%   | None                                       | 0.35%   | 0.35%                             | 0.35%   | None  | None                                  | None                                     |
| Annual Supplemental Distribution Fee                               | None  | None  | None  | None  | None                                       | None  | 1.00%                             | None  | None  | None                                  | None                                     |
| Annual Administration and Depositary Fee                           | 0.15%   | 0.15%   | 0.15%   | 0.15%   | 0.15%                                      | 0.15%   | 0.15%                             | 0.15%   | 0.15%   | 0.15%                                 | 0.15%                                    |
| OTHER INFORMATION  |   |   |   |   |  |   |                                   | •   | -   |                                       |  |
| Currency Denominations   | Swiss F<br>Dollars<br>Korean<br>Koruna<br>Share oversions | rancs (CI<br>(HKD); C<br>Won (KI<br>(CZK).<br>classes in<br>s. Some s | HF); Japa<br>anadian I<br>RW); Poli<br>n the curr | nese Yen<br>Dollars (C<br>sh Zloty<br>encies of<br>ss letter ty | (JPY); NAD); offsl<br>(PLN); Somether than | orwegian<br>nore Chin<br>buth Afric<br>the Base | Kroner (No<br>ese renminan Rand ( | OK); Swed<br>nbi (CNH);<br>(ZAR); Hui<br>are availa | D); Australiand ish Kronor ( New Zealangarian Formable in unhor variation – | SEK); Hood Dollars int (HUF) edged or | ng Kong<br>s (NZD);<br>; Czech<br>hedged |
| Minimum Subscription<br>Amounts                                    | Please  | refer to S  | chedule I   | X of the E  | Base Pros                                  | pectus.   |                                   |   |   |                                       |  |
| Share Class Eligibility & Restrictions                             | Please  | refer to S  | chedule \   | of the B  | ase Pros                                   | ectus.  |                                   |   |   |                                       |  |
| Initial Offer Period   | 22 Febi   | uary 202  | 3 and sha   | all end at  | 4.00 pm                                    | New York  | (Eastern                          | Time) on 2  | egin at 9.00<br>21 August 2<br>of the Centr                                 | 023 or su                             |  |
| Initial Offer Price  | Please<br>Subscri   | refer to the  | ne sectior  | n of the B  | ase Pros<br>fer Prices                     | pectus er                                       | ntitled "Adr                      | ninistration  | of the Con  | npany – N                             | /linimum                                 |

| GRANDFATHERED SHARE C                                     | LASSES   |          |          |          |  |  |  |  |
|---|--|----------|----------|----------|--|--|--|--|
|   | Class GA   | Class GA | Class GE | Class GE |  |  |  |  |
| Accumulating Share Classes                                | Yes  | Yes      | Yes      | Yes      |  |  |  |  |
| Distributing Share Classes (other than Plus (e) and Plus) | No   | Yes      | No       | No       |  |  |  |  |
| Frequency of Dividend Declarations                        | Annual.  |          |          |          |  |  |  |  |
| Currency Denomination                                     | US\$   | €        | US\$     | €        |  |  |  |  |
| FEES & EXPENSES   |  |          |          |          |  |  |  |  |
| Initial Sales Charge                                      | None   | None     | None     | None     |  |  |  |  |
| Contingent Deferred Sales<br>Charges                      | None   | None     | None     | None     |  |  |  |  |
| Annual Management Fee                                     | 1.62%  | 1.62%    | 2.37%    | 2.37%    |  |  |  |  |
| Annual Shareholder Services Fee                           | None   | None     | None     | None     |  |  |  |  |
| Annual Administration and Depositary Fee                  | 0.15%  | 0.15%    | 0.15%    | 0.15%    |  |  |  |  |
| OTHER INFORMATION   |  |          |          |          |  |  |  |  |
| Share Class Eligibility & Restrictions                    | The Grandfathered Share Classes may be made available fo subsequent subscriptions by existing Shareholders in the Share Class in the sole discretion of the Directors. |          |          |          |  |  |  |  |

# Fund Supplement for the Franklin MV European Equity Growth and Income Fund

This Supplement is dated 21 February 2023.

This Supplement contains information specific to the Franklin MV European Equity Growth and Income Fund (the "Fund"), a sub-fund of Franklin Templeton Global Funds plc. The Company is an umbrella fund with segregated liability between sub-funds. This Supplement forms part of and should be read in conjunction with the latest Base Prospectus.

This Fund is closed to new subscriptions (including conversions into the Fund) and is in the process of being terminated.

**INVESTMENT OBJECTIVE AND POLICIES:** The Fund seeks to provide long-term capital appreciation.

The Fund invests at all times at least two-thirds of its Net Asset Value in equity securities of companies that are listed or traded on Regulated Markets and that are domiciled in or are conducting a predominant portion of their economic activities in Europe, including but not limited to Austria, Belgium, Denmark, Finland, France, Germany, Greece, Hungary, Ireland, Italy, The Netherlands, Norway, Poland, Portugal, Spain, Sweden, Switzerland, and the United Kingdom, subject to applicable limitations on investments by foreigners. The Fund will invest up to 20% of its Net Asset Value in equity securities of companies domiciled in or having their principal activities in emerging markets in Europe. In accordance with the Fund's investment objective, a significant portion of the Fund's assets may be invested in one or a few countries, either broadly or in particular geographic regions. In addition, with specific exceptions from time to time, the Fund's investments will generally be diversified broadly among industries, although the Fund is permitted to invest a substantial portion of its assets in companies operating in the same commercial sector. The Fund may invest in issuers of any market capitalisation.

The Investment Manager seeks to achieve the Fund's investment objective by investing primarily in securities of companies believed to afford attractive opportunities for long-term capital appreciation. Under normal market conditions, the Fund will invest primarily in common stocks and securities convertible into or exchangeable for common stocks. The Investment Manager seeks to manage the volatility of the Fund by favouring securities that (a) it has identified, through its proprietary security risk assessment process, as having less risk in aggregate relative to the overall risk of the European equity market and (b) have demonstrated attractive dividends, high dividend growth, and the cash flow to support such dividends. In assessing investments that provide a high level of income, the Investment Manager will consider company dividend yield levels with a view to having a portfolio with a dividend yield equal to the dividend yield of the MSCI Europe Index (Net Dividends) (the "Benchmark"), plus 1%. There is no guarantee that this will be achieved. Whilst the Fund focuses on investments which are intended to provide a high level of income, it is not necessary for each individual security comprising the Fund's portfolio of investments to have a dividend yield in excess of the target dividend yield for the Fund, which is the yield of the Benchmark plus 1%. The Investment Manager is not constrained by the Benchmark in the selection of securities. The Investment Manager may take additional, non-quantitative factors into account when selecting portfolio securities, including the Investment Manager's macroeconomic outlook.

The Fund may also invest in debt securities issued or guaranteed by national governments, their agencies, instrumentalities, and political sub-divisions that are rated Investment Grade at the time of purchase and that are listed or traded on Regulated Markets; corporate debt securities that are rated Investment Grade at the time of purchase and that are listed or traded on Regulated Markets, including freely transferable promissory notes, debentures, commercial paper, certificates of deposits, and bankers acceptances issued by industrial, utility, finance, commercial banking or bank holding company organisations; mortgage-backed and asset-backed securities; other open-ended collective investment schemes within the meaning of Regulation 68(1)(e) of the UCITS Regulations, warrants, preferred stocks and equity-related securities. However, no more than 5% of the Fund's Net Asset Value will be

invested in warrants. A maximum of 10% of the Fund's Net Asset Value may be invested in units or shares of other collective investment schemes within the meaning of Regulation 68(1)(e) of the UCITS Regulations. In addition, the Fund may invest in securities of companies in the form of Depositary Receipts that are listed or traded on Regulated Markets in Europe and the United States. Depositary Receipts are typically issued by banks, which represent the deposit with those banks of securities of non-US Issuers. The Fund may invest in certain types of derivatives, as described in the "Investment Techniques and Instruments and Financial Derivative Instruments" section of the Base Prospectus, but only for efficient portfolio management purposes.

Investors' attention is drawn to the section entitled "Further Information on the Securities in Which the Funds May Invest" in the Base Prospectus.

**BENCHMARK:** As disclosed above, the Benchmark is the MSCI Europe Index (Net Dividends). The Fund is actively managed. While many of the Fund's investments will be components of the Benchmark, the weightings of the Fund's holdings may differ materially from the weightings in the Benchmark. The Fund may also invest in securities that are not included in the Benchmark. The Fund's percentage exposures to sectors and industries may differ materially from those of the Benchmark. The Benchmark is relevant in determining the target dividend rate for the Fund's portfolio, as discussed above. The term 'Net Dividends' in the Benchmark name means that the Benchmark returns reflect the reinvestment of dividends after the deduction of withholding taxes.

**FUND CATEGORY:** Equity Fund.

**PROFILE OF A TYPICAL INVESTOR:** The Fund could be a suitable investment for investors who are looking to invest in a fund that is seeking long-term capital appreciation and who are willing to accept fluctuations (sometimes significant) in the Net Asset Value per Share of the Fund during the short term.

**PRIMARY RISKS:** The Fund's primary risks are:

- Equity Risks
- Concentration Risk
- Risks of Emerging Markets
- Currency Risks
- Custody and Settlement Risks

**NON-INTEGRATION OF SUSTAINABILITY RISKS:** The Investment Manager does not integrate sustainability risks (as described in the section of the Base Prospectus entitled "Integration of Sustainability Risks") in its investment decision making-process as the investment decisions of the Investment Manager in relation to the Fund are driven by limited quantitative factors which do not allow the Investment Manager to integrate non-quantitative factors such as sustainability risks in the investment decisions. The Manager has adopted the policy of the Investment Manager regarding the non-integration of sustainability risks in the investment process in relation to this Fund.

**DERIVATIVE RISK MEASUREMENT METHODOLOGY:** Commitment approach.

**INVESTMENT MANAGER:** Franklin Advisers, Inc.

**BASE CURRENCY OF FUND: Euro** 

KEY INFORMATION FOR BUYING, SELLING AND EXCHANGING SHARES: 194

**Dealing Deadline:** 4.00 pm in New York (Eastern Time) in the United States on the relevant

Dealing Day.

**Valuation Point:** 4.00 pm in New York (Eastern Time) in the United States.

<sup>&</sup>lt;sup>194</sup> See the Base Prospectus for more detailed information.

Settlement: Three Business Days after the relevant Dealing Day for Share subscriptions.

Three Business Days from receipt by the Administrator of correct redemption

documentation for Share redemptions.

A day on which retail banks in London are open for normal banking business or any such other day as the Directors may determine and notify in advance to **Business Day:** 

Shareholders.

**Share Class Types:** See Summary of Shares table on the following page.

Fees & Expenses: See Summary of Shares table on the following page.

| SHARE CLASSES AVAILA  | ABLE  |  |  |  |  |  |   |   |   |  |                                       |
|---|---|--|--|--|--|--|---|---|---|--|---------------------------------------|
|   | Class<br>A                                      | Class<br>B                                       | Class<br>C   | Class<br>E   | Class<br>F                                     | Class<br>R                                       | Class T   | Class X   | Premier<br>Class  | S<br>Class                                       | LM<br>Class                           |
| Accumulating Share Classes                                      | Yes   | Yes  | Yes  | Yes  | Yes  | Yes  | Yes   | Yes   | Yes   | Yes  | Yes                                   |
| Distributing Share<br>Classes (other than Plus<br>(e) and Plus) | Yes   | Yes  | Yes  | Yes  | Yes  | Yes  | Yes   | Yes   | Yes   | Yes  | Yes                                   |
| Frequency of Dividend Declarations                              | Daily, m  | onthly, qu                                       | uarterly, se   | emi-annua  | ally and ar                                    | nnually.   |   |   |   |  |                                       |
| Distributing Plus (e)<br>Share Classes                          | Yes   | No   | No   | Yes  | Yes  | Yes  | Yes   | Yes   | Yes   | Yes  | Yes                                   |
| Distributing Plus Share Classes                                 | Yes   | No   | No   | Yes  | Yes  | Yes  | Yes   | Yes   | Yes   | Yes  | Yes                                   |
| Frequency of Dividend Declarations                              | Monthly   | , quarterly                                      | /, semi-an   | nually and   | d annually                                     | ·-   | •   | l   | •   |  | ·                                     |
| FEES & EXPENSES   | •   |  |  |  |  |  |   |   |   |  |                                       |
| Initial Sales Charge  | 5.00%   | None   | None   | 2.50%  | None   | None   | None  | None  | None  | None   | None                                  |
| Contingent Deferred Sales Charges                               | None  | 5.00%  | 1.00%  | None   | None   | None   | 3.00%   | None  | None  | None   | None                                  |
| Annual Management Fee   | 1.35%   | 1.85%  | 1.85%  | 2.10%  | 1.10%  | 0.85%  | 1.35%   | 0.675%  | 0.675%  | 0.50%  | None                                  |
| Annual Shareholder<br>Services Fee                              | 0.35%   | 0.35%  | 0.35%  | 0.35%  | None   | 0.35%  | 0.35%   | 0.35%   | None  | None   | None                                  |
| Annual Supplemental Distribution Fee                            | None  | None   | None   | None   | None   | None   | 1.00%   | None  | None  | None   | None                                  |
| Annual Administration and Depositary Fee                        | 0.15%   | 0.15%  | 0.15%  | 0.15%  | 0.15%  | 0.15%  | 0.15%   | 0.15%   | 0.15%   | 0.15%  | 0.15%                                 |
| OTHER INFORMATION   |   |  |  |  |  |  |   |   |   |  |                                       |
| Currency Denominations  | Francs<br>(HKD); (<br>(KRW);<br>Share constants | (CHF); Ja<br>Canadian<br>Polish Zlo<br>lasses in | panese Y<br>Dollars (Coty (PLN);<br>the currents letter type | en (JPY);<br>CAD); offsl<br>South Afr<br>icies other | Norwegia<br>nore Chin<br>ican Rand<br>than the | an Kroner<br>ese renmi<br>d (ZAR); H<br>Base Cur | r (NOK); Sv<br>inbi (CNH);<br>Hungarian F<br>rrency are a | vedish Kror<br>New Zealar<br>orint (HUF)<br>vailable in u | ustralian Do<br>nor (SEK); H<br>nd Dollars (N<br>; Czech Kor<br>unhedged or<br>see Schedi | long Kong<br>IZD); Korg<br>una (CZK)<br>hedged v | Dollars<br>ean Won<br>).<br>versions. |
| Minimum Subscription<br>Amounts                                 | Please i  | refer to So                                      | chedule IX   | of the Ba  | se Prosp                                       | ectus.   |   |   |   |  |                                       |
| Share Class Eligibility & Restrictions                          | Please i  | refer to So                                      | chedule V  | of the Ba  | se Prospe                                      | ectus.   |   |   |   |  |                                       |
| Initial Offer Period  | 2 Decer   | nber 2022  | 2 and shal   | l end at 4   | .00 pm N                                       | ew York (  | Eastern Tin   |   | gin at 9.00<br>ne 2023 or s<br>al Bank.   |  |                                       |
| Initial Offer Price   |   |  | he section<br>ounts and                                      |  |  | spectus e  | ntitled "Adr  | ninistration  | of the Con  | npany – N  | Minimum                               |

| GRANDFATHERED SHAF   | RE CLASSES     |   |             |          |          |          |          |  |  |  |  |
|--|----------------|---|-------------|----------|----------|----------|----------|--|--|--|--|
|  | Class A<br>(G) | Class B (G)   | Class L (G) | Class GA | Class GA | Class GE | Class GP |  |  |  |  |
| Accumulating Share<br>Classes                                      | Yes            | Yes   | Yes         | Yes      | Yes      | Yes      | Yes      |  |  |  |  |
| Distributing Share<br>Classes<br>(other than Plus (e) and<br>Plus) | No             | No  | No          | Yes      | No       | No       | No       |  |  |  |  |
| Frequency of Dividend Declarations                                 | Annual.        |   |             |          |          |          |          |  |  |  |  |
| Currency Denomination  | US\$           | US\$  | US\$        | €        | US\$     | US\$     | US\$     |  |  |  |  |
| FEES & EXPENSES  |                |   |             |          |          |          |          |  |  |  |  |
| Initial Sales Charge   | None           | None  | None        | None     | None     | None     | None     |  |  |  |  |
| Contingent Deferred<br>Sales Charges                               | None           | 5.00%   | 1.00%       | None     | None     | None     | None     |  |  |  |  |
| Annual Management<br>Fee   | 1.35%          | 1.85%   | 1.85%       | 1.42%    | 1.42%    | 2.17%    | 0.85%    |  |  |  |  |
| Annual Shareholder<br>Services Fee                                 | None           | None  | None        | None     | None     | None     | None     |  |  |  |  |
| Annual Administration and Depositary Fee                           | 0.15%          | 0.15%   | 0.15%       | 0.15%    | 0.15%    | 0.15%    | 0.15%    |  |  |  |  |
| OTHER INFORMATION  |                |   |             |          |          |          |          |  |  |  |  |
| Share Class Eligibility & Restrictions                             | and Class Gl   | Shares of Class GA Euro Accumulating, Class GA Euro Distributing (A), Class GA US\$ Accumulating and Class GE US\$ Accumulating may be made available for subsequent subscriptions by existing Chareholders in the Share Class in the sole discretion of the Directors. |             |          |          |          |          |  |  |  |  |

## Fund Supplement for the Franklin MV Global Equity Growth and Income Fund

This Supplement is dated 21 February 2023.

This Supplement contains information specific to the Franklin MV Global Equity Growth and Income Fund (the "Fund"), a sub-fund of Franklin Templeton Global Funds plc. The Company is an umbrella fund with segregated liability between sub-funds. This Supplement forms part of and should be read in conjunction with the latest Base Prospectus.

This Fund is closed to new subscriptions (including conversions into the Fund) and is in the process of being terminated.

**INVESTMENT OBJECTIVE AND POLICIES:** The Fund's investment objective is to generate long-term capital appreciation.

The Fund invests at all times at least 70% of its Net Asset Value in equity securities (including common stocks and preferred shares) of companies domiciled in, and listed or traded on any Regulated Market in any country of the world. In seeking to achieve the Fund's investment objective, the Investment Manager will invest primarily in companies that are domiciled and listed in Developed Countries and it will seek to invest in companies domiciled in Developed Countries and Emerging Market Countries, across a diversified range of industries. While there are no capitalisation restrictions, the Fund will seek to invest primarily in large capitalisation companies. The Investment Manager seeks to manage the volatility of the Fund by favouring securities that (a) it has identified, through its proprietary security risk assessment process, as having less risk in aggregate relative to the overall risk of the relevant equity market and (b) have demonstrated attractive dividends, high dividend growth, and the cash flow to support such dividends. In assessing investments that provide a high level of income, the Investment Manager will consider company dividend yield levels with a view to having a portfolio with a dividend yield equal to the dividend yield of the MSCI AC World Index (Net Dividends) (the "Benchmark"), plus 2%-3%. There is no guarantee that this will be achieved. The Investment Manager may take additional, non-quantitative factors into account when selecting portfolio securities, including the Investment Manager's macroeconomic outlook.

Up to 30% of the Fund's Net Asset Value may be invested in the following type of securities that are listed or traded on a Regulated Market: debt securities issued or guaranteed by national governments, their agencies, instrumentalities and political sub-divisions that are rated at the time of purchase at least Investment Grade; corporate debt securities (including convertible and non-convertible securities) that are rated Investment Grade at the time of purchase such as freely transferable promissory notes, debentures, commercial paper, certificates of deposit, bankers acceptances issued by industrial, utility, financial, commercial banking or bank holding company organisations; mortgage-backed or asset-backed securities; warrants, and shares or units of other collective investment schemes. If the rating of a debt security is downgraded after its purchase by the Fund, the Fund may continue to hold such security if the Investment Manager determines that doing so is in the best interests of the Fund and is consistent with the Fund's investment objective. A maximum of 10% of the Fund's Net Asset Value may be invested in units or shares of other collective investment schemes within the meaning of Regulation 68(1)(e) of the UCITS Regulations. A maximum of 10% of the Fund's Net Asset Value may be invested in shares, notes or instruments that are transferable securities or money market instruments but are not listed or traded on a Regulated Market.

Derivatives used by the Fund may include options, futures and options on futures, swaps, total return swaps, and forward currency exchange contracts including non-deliverable forward contracts. Derivatives may be used only for efficient portfolio management purposes. The Fund will not directly short securities but instead may hold short positions exclusively through derivatives. The Fund may be leveraged to up to 100% of its Net Asset Value (as calculated using the commitment approach) as a result of its use of derivatives. The Fund may have long positions (including derivatives) of up to 200% of its Net Asset Value (as calculated using the commitment approach). The Fund may take long positions in any of the assets described in these policies (including derivatives on indices comprised of assets, provided the indices meet the eligibility requirements of the Central Bank). The Fund may take

short positions in futures and forward currency exchange contracts but only to hedge currency exposure. Derivatives, in general, involve special risks and costs and may result in losses to the Fund. For a fuller description of the risks involved, please see the section entitled "Risk Factors" in the Base Prospectus.

The Fund may invest in certain eligible China A-Shares via the Shanghai-Hong Kong Stock Connect and/or Shenzhen-Hong Kong Stock Connect (the "Stock Connects"). Exposure to China A-Shares through the Stock Connects will not be more than 15% of the Fund's Net Asset Value. The Fund may also have exposure to China A-Shares indirectly via investments in other collective investment schemes that invest primarily in China A-Shares, structured notes, participation notes and equity-linked notes where the underlying assets consists of securities issued by companies quoted on Regulated Markets in China, and/or the performance of which is linked to the performance of securities issued by companies quoted on Regulated Markets in China. Only participation notes and structured notes which are unleveraged, securitised and capable of free sale and transfer to other investors and which are purchased through recognised regulated dealers are deemed to be transferable securities which are traded on Regulated Markets. See the section "Risk Factors — China Market Risks" in the Base Prospectus for a description of certain investment risks in connection with investing in China and through the Stock Connects. The aggregate exposure to Russian securities (which will be via direct investment in equity securities that are listed or traded on the Moscow Central Exchange or derivatives) and China A-Shares will not exceed 20% of the Fund's Net Asset Value.

The Fund's maximum exposure to total return swaps, based on the notional value of such instruments, is 20% of its Net Asset Value, though the Fund is not currently expected to invest in such instruments.

Assets of the Fund may be denominated in currencies other than the Base Currency of the Fund. Therefore, the Fund may be exposed to currency risk due to fluctuations in the exchange rate between such other currencies and the US Dollar. The Investment Manager may or may not try to mitigate this risk by using various hedging strategies through the use of derivatives. More information concerning such currency hedging strategies and the risks associated therewith are set forth in the "Investment Techniques and Instruments and Financial Derivative Instruments" and "Risk Factors" sections of the Base Prospectus.

Investors should note that an investment in the Fund should not constitute a substantial proportion of an investment portfolio and may not be appropriate for all investors.

Investors' attention is drawn to the section entitled "Further Information on the Securities in Which the Funds May Invest" in the Base Prospectus.

**BENCHMARK:** As disclosed above, the Benchmark is the MSCI AC World Index (Net Dividends). The Fund is actively managed. While many of the Fund's investments will be components of the Benchmark, the weightings of the Fund's holdings may differ materially from the weightings in the Benchmark. The Fund may also invest in securities that are not included in the Benchmark. The Fund's percentage exposures to sectors and industries may differ materially from those of the Benchmark. The Benchmark is relevant in determining the target dividend rate for the Fund's portfolio, as discussed above. The term 'Net Dividends' in the Benchmark name means that the Benchmark returns reflect the reinvestment of dividends after the deduction of withholding taxes.

FUND CATEGORY: Equity Fund.

**PROFILE OF A TYPICAL INVESTOR:** The Fund could be a suitable investment for investors who are looking to invest in a fund that is seeking long-term capital appreciation and who are willing to accept fluctuations (sometimes significant) in the Net Asset Value per Share of the Fund during the short term.

**PRIMARY RISKS:** The Fund's primary risks are:

- Equity Risks
- Risks of Emerging Markets
- Currency Risks
- Custody and Settlement Risks
- China Market Risks

**NON-INTEGRATION OF SUSTAINABILITY RISKS:** The Investment Manager does not integrate sustainability risks (as described in the section of the Base Prospectus entitled "Integration of Sustainability Risks") in its investment decision making-process as the investment decisions of the Investment Manager in relation to the Fund are driven by limited quantitative factors which do not allow the Investment Manager to integrate non-quantitative factors such as sustainability risks in the investment decisions. The Manager has adopted the policy of the Investment Manager regarding the non-integration of sustainability risks in the investment process in relation to this Fund.

**DERIVATIVE RISK MEASUREMENT METHODOLOGY:** Commitment approach.

**INVESTMENT MANAGER:** Franklin Advisers, Inc.

BASE CURRENCY OF FUND: US Dollar.

KEY INFORMATION FOR BUYING, SELLING AND EXCHANGING SHARES: 195

Dealing Deadline: 4.00 pm in New York (Eastern Time) in the United States on the relevant

Dealing Day.

Valuation Point: 4.00 pm in New York (Eastern Time) in the United States.

**Settlement:** Three Business Days after the relevant Dealing Day for Share subscriptions.

Three Business Days from receipt by the Administrator of correct redemption

documentation for Share redemptions.

**Business Day:** A day on which the New York Stock Exchange is open for normal business or

any such other day as the Directors may determine and notify in advance to

Shareholders.

**Share Class Types:** See Summary of Shares table on the following page.

**Fees & Expenses:** See Summary of Shares table on the following page.

\_

<sup>&</sup>lt;sup>195</sup> See the Base Prospectus for more detailed information.

| SHARE CLASSES AVAIL  | ABLE                             |   |  |   |   |   |   |   |  |                                   |                               |
|--|----------------------------------|---|--|---|---|---|---|---|--|-----------------------------------|-------------------------------|
|  | Class<br>A                       | Class<br>B  | Class<br>C   | Class<br>E  | Class<br>F  | Class<br>R                                      | Class T   | Class X   | Premier<br>Class   | S<br>Class                        | LM<br>Class                   |
| Accumulating Share Classes   | Yes                              | Yes   | Yes  | Yes   | Yes   | Yes   | Yes   | Yes   | Yes  | Yes                               | Yes                           |
| Distributing Share<br>Classes<br>(other than Plus (e) and<br>Plus) | Yes                              | Yes   | Yes  | Yes   | Yes   | Yes   | Yes   | Yes   | Yes  | Yes                               | Yes                           |
| Frequency of Dividend Declarations                                 | Daily, m                         | onthly, qu  | arterly, se  | emi-annua   | illy and an   | nually.   |   |   |  |                                   |                               |
| Distributing Plus (e)<br>Share Classes                             | Yes                              | No  | No   | Yes   | Yes   | Yes   | Yes   | Yes   | Yes  | Yes                               | Yes                           |
| Distributing Plus Share<br>Classes                                 | Yes                              | No  | No   | Yes   | Yes   | Yes   | Yes   | Yes   | Yes  | Yes                               | Yes                           |
| Frequency of Dividend Declarations                                 | Monthly                          | , quarterly                                       | , semi-an  | nually and  | d annually  |   |   |   |  |                                   |                               |
| FEES & EXPENSES  |                                  |   |  |   |   |   |   |   |  |                                   |                               |
| Initial Sales Charge   | 5.00%                            | None  | None   | 2.50%   | None  | None  | None  | None  | None   | None                              | None                          |
| Contingent Deferred<br>Sales Charges                               | None                             | 5.00%   | 1.00%  | None  | None  | None  | 3.00%   | None  | None   | None                              | None                          |
| Annual Management Fee  | 1.35%                            | 1.85%   | 1.85%  | 2.10%   | 1.10%   | 0.85%   | 1.35%   | 0.675%  | 0.675%   | 0.50%                             | None                          |
| Annual Shareholder<br>Services Fee                                 | 0.35%                            | 0.35%   | 0.35%  | 0.35%   | None  | 0.35%   | 0.35%   | 0.35%   | None   | None                              | None                          |
| Annual Supplemental Distribution Fee                               | None                             | None  | None   | None  | None  | None  | 1.00%   | None  | None   | None                              | None                          |
| Annual Administration and Depositary Fee                           | 0.15%                            | 0.15%   | 0.15%  | 0.15%   | 0.15%   | 0.15%   | 0.15%   | 0.15%   | 0.15%  | 0.15%                             | 0.15%                         |
| OTHER INFORMATION  |                                  |   |  |   |   |   |   |   |  |                                   |                               |
| Currency Denominations   | Francs (HKD); (KRW); Share class | (CHF); Ja<br>Canadian<br>Polish Zlo<br>asses in t | panese Y<br>Dollars (C<br>ity (PLN);<br>the currents letter type | en (JPY);<br>AD); offsl<br>Hungaria<br>cies other | Norwegia<br>nore Chine<br>n Forint (F<br>r than the | an Kroner<br>ese renmi<br>IUF); Cze<br>Base Cur | (NOK); Sw<br>nbi (CNH); l<br>ch Koruna (<br>rency are a | redish Kron<br>New Zealan<br>CZK).<br>vailable in u | istralian Dol<br>or (SEK); H<br>d Dollars (N<br>nhedged or<br>see Schedu | ong Kong<br>ZD); Kore<br>hedged v | Dollars<br>an Won<br>ersions. |
| Minimum Subscription<br>Amounts                                    | Please r                         | efer to So  | hedule IX  | of the Ba   | se Prospe   | ectus.  |   |   |  |                                   |                               |
| Share Class Eligibility & Restrictions                             | Please r                         | efer to So  | hedule V   | of the Bas  | se Prospe   | ctus.   |   |   |  |                                   |                               |
| Initial Offer Period   | 2 Decen                          | nber 2022   | and shal   | l end at 4  | .00 pm Ne   | ew York (I                                      | Eastern Tim   |   | gin at 9.00 a<br>le 2023 or s<br>l Bank.                                 |                                   |                               |
| Initial Offer Price  |                                  |   | he section<br>unts and l   |   |   | spectus e                                       | ntitled "Adn  | ninistration  | of the Com   | pany – N                          | /linimum                      |

| GRANDFATHERED SHARE                                       | CLASSES      |                 |  |                |
|---|--------------|-----------------|--|----------------|
|   | Class GA     | Class GA        | Class GE   | Class GE       |
| Accumulating Share Classes                                | Yes          | Yes             | Yes  | Yes            |
| Distributing Share Classes (other than Plus (e) and Plus) | No           | Yes             | No   | No             |
| Frequency of Dividend<br>Declarations                     | Annual       |                 |  |                |
| Currency Denomination                                     | US\$         | €               | US\$   | €              |
| FEES & EXPENSES   |              |                 |  |                |
| Initial Sales Charge                                      | None         | None            | None   | None           |
| Contingent Deferred Sales<br>Charges                      | None         | None            | None   | None           |
| Annual Management Fee                                     | 1.42%        | 1.42%           | 2.17%  | 2.17%          |
| Annual Shareholder<br>Services Fee                        | None         | None            | None   | None           |
| Annual Administration and Depositary Fee                  | 0.15%        | 0.15%           | 0.15%  | 0.15%          |
| OTHER INFORMATION   |              |                 |  |                |
| Share Class Eligibility & Restrictions                    | subsequent s | ubscriptions by | sses may be madexisting Share tion of the Direct | holders in the |

# Fund Supplement for the FTGF Royce US Small Cap Opportunity Fund

This Supplement is dated 16 November 2023.

This Supplement contains information specific to the FTGF Royce US Small Cap Opportunity Fund (the "Fund"), a sub-fund of Franklin Templeton Global Funds plc. The Company is an umbrella fund with segregated liability between sub-funds. This Supplement forms part of and should be read in conjunction with the latest Base Prospectus.

**INVESTMENT OBJECTIVE AND POLICIES:** The Fund seeks to achieve long-term capital appreciation.

The Fund invests at least 70% of its Net Asset Value in a diversified portfolio of equity securities issued by small-cap and micro-cap US Companies (i.e., US Companies with stock market capitalisations not greater than that of the largest company (based on market capitalisation) in the Russell 2000 Index at the time of its most recent reconstitution) that are listed or traded on Regulated Markets in the United States.

The Investment Manager invests the Fund's assets in these companies in an attempt to take advantage of what it believes are opportunistic situations for undervalued securities. Such opportunistic situations may include turnarounds, emerging growth companies with interrupted earnings patterns, companies with unrecognised asset values or undervalued growth companies. A maximum of 10% of the Fund's Net Asset Value may be invested in units or shares of other collective investment schemes within the meaning of Regulation 68(1)(e) of the UCITS Regulations.

The Investment Manager uses a value method in managing the Fund's assets. In selecting securities for the Fund, the Investment Manager evaluates the company's balance sheet, the level of its cash flows and various measures of the company's profitability. The Investment Manager then uses these factors to assess the company's current worth, basing this assessment on either what it believes a knowledgeable buyer might pay to acquire the entire company or what it thinks the value of the company should be in the stock market. This analysis takes a number of factors into consideration, including the company's future growth prospects and current financial condition. The Investment Manager invests in securities of companies that are trading significantly below its estimate of the company's current worth. By using this risk-averse value approach, the Investment Manager evaluates the prospects for the market price of the securities to increase toward its estimate of their current worth, which would result in capital appreciation for Fund shareholders.

Investors' attention is drawn to the section entitled "Further Information on the Securities in Which the Funds May Invest" in the Base Prospectus.

**BENCHMARK:** The Fund's benchmark index is the Russell 2000 Value Index. The Fund is actively managed, and the Investment Manager is not constrained by the Benchmark. The Fund uses the Benchmark for performance comparison purposes only. While many of the Fund's investments will be components of the Benchmark, the weightings of the Fund's holdings may differ materially from the weightings in the Benchmark. The Fund will also invest in securities that are not included in the Benchmark. The Fund's percentage exposures to sectors and industries may differ materially from those of the Benchmark. There are no risk constraints related to the Benchmark that limit the management of the Fund.

FUND CATEGORY: Equity Fund.

**PROFILE OF A TYPICAL INVESTOR:** The Fund could be a suitable investment for investors who are looking to invest in a fund that is seeking long-term capital appreciation and who are willing to accept fluctuations (sometimes significant) in the Net Asset Value per Share of the Fund during the short term.

**PRIMARY RISKS:** The Fund's primary risks are:

Equity Risks

Concentration Risk

- Risks of Micro, Small and Mid-Sized Companies
- Market Risk

· Custody and Settlement Risks

**INVESTMENT MANAGER:** Royce & Associates, LP.

BASE CURRENCY OF FUND: US Dollar.

#### KEY INFORMATION FOR BUYING, SELLING AND EXCHANGING SHARES: 196

Dealing Deadline: 4.00 pm in New York (Eastern Time) in the United States on the relevant

Dealing Day.

Valuation Point: 4.00 pm in New York (Eastern Time) in the United States.

**Settlement:** Three Business Days after the relevant Dealing Day for Share subscriptions.

Three Business Days from receipt by the Administrator of correct redemption

documentation for Share redemptions.

Business Day: A day on which the New York Stock Exchange is open for normal business or

any such other day as the Directors may determine and notify in advance to

Shareholders.

**Share Class Types:** See Summary of Shares table on the following page.

Fees & Expenses: See Summary of Shares table on the following page.

\_

<sup>&</sup>lt;sup>196</sup> See the Base Prospectus for more detailed information.

| SHARE CLASS  | ES AVAII   | LABLE   |  |  |                                     |  |   |  |   |   |                                      |  |
|--|------------|---|--|--|-------------------------------------|--|---|--|---|---|--------------------------------------|--|
|  | Class<br>A | Class<br>B  | Class<br>C   | Class<br>E   | Class<br>F                          | Class<br>R   | Class<br>T  | Class<br>U   | Class<br>X  | Premier<br>Class  | S<br>Class                           | LM<br>Class                                    |
| Accumulating Share Classes   | Yes        | Yes   | Yes  | Yes  | Yes                                 | Yes  | Yes   | Yes  | Yes   | Yes   | No                                   | Yes  |
| Distributing Share<br>Classes<br>(other than Plus (e) and<br>Plus) | Yes        | Yes   | Yes  | Yes  | Yes                                 | Yes  | Yes   | Yes  | Yes   | Yes   | No                                   | Yes  |
| Frequency of Dividend Declarations                                 |            | Daily, m  | nonthly, qu  | uarterly, se   | emi-annua                           | illy and an  | nually.   |  |   |   |                                      |  |
| Distributing Plus (e)<br>Share Classes                             | Yes        | No  | No   | Yes  | Yes                                 | Yes  | Yes   | Yes  | Yes   | Yes   | No                                   | Yes  |
| Distributing Plus Share<br>Classes                                 | Yes        | No  | No   | Yes  | Yes                                 | Yes  | Yes   | Yes  | Yes   | Yes   | No                                   | Yes  |
| Frequency of Dividend Declarations                                 |            | Monthly   | quarterly  | , semi-anr   | nually and                          | annually.  |   |  |   |   |                                      |  |
| FEES & EXPEN   | ISES       | ı   |  | ı  | ı                                   | ı  | ı   | ı  | ı   |   | ı                                    |  |
| Initial Sales Charge   | 5.00%      | None  | None   | 2.50%  | None                                | None   | None  | None   | None  | None  | N/A                                  | None   |
| Contingent Deferred<br>Sales Charges                               | None       | 5.00%   | 1.00%  | None   | None                                | None   | 3.00%   | None   | None  | None  | N/A                                  | None   |
| Annual Management<br>Fee   | 1.50%      | 2.00%   | 2.00%  | 2.25%  | 1.25%                               | 1.00%  | 1.50%   | 0.60%  | 0.75%   | 0.75%   | N/A                                  | None   |
| Annual Shareholder<br>Services Fee                                 | 0.35%      | 0.35%   | 0.35%  | 0.35%  | None                                | 0.35%  | 0.35%   | None   | 0.35%   | None  | N/A                                  | None   |
| Annual Supplemental Distribution Fee                               | None       | None  | None   | None   | None                                | None   | 1.00%   | None   | None  | None  | N/A                                  | None   |
| Annual Administration and Depositary Fee                           | 0.15%      | 0.15%   | 0.15%  | 0.15%  | 0.15%                               | 0.15%  | 0.15%   | 0.15%  | 0.15%   | 0.15%   | N/A                                  | 0.15%  |
| OTHER INFOR  | MATION     |   |  |  |                                     |  |   |  |   |   |                                      |  |
| Currency<br>Denominations  |            | Francs (<br>(HKD);<br>Dollars (<br>Czech K<br>Share cl<br>Some sl | CHF); Jar<br>Canadian<br>NZD); Ko<br>oruna (CZ<br>asses in t | panese Ye<br>Dollars (I<br>rean Won<br>ZK).<br>he currence<br>letter typ | en (JPY);<br>CAD); offs<br>(KRW); P | Norwegian<br>shore Chi<br>Polish Zloty<br>than the B | n Kroner (<br>nese renr<br>/ (PLN); S<br>sase Curre | NOK); Sw<br>minbi (CN<br>south Afric<br>ency are a | redish Kro<br>H); Brazili<br>an Rand (<br>vailable in | Australian Do<br>nor (SEK); I<br>ian Real (BI<br>ZAR); Hunga<br>unhedged o<br>- see Sched | Hong Kong<br>RL); New<br>arian Forir | g Dollars<br>Zealand<br>nt (HUF);<br>versions. |
| Minimum Subscription<br>Amounts                                    | Please r   | efer to Sc  | hedule IX  | of the Bas   | se Prospe                           | ctus.  |   |  |   |   |                                      |  |
| Share Class Eligibility & Restrictions                             | Please r   | efer to Sc  | hedule V   | of the Bas   | e Prospec                           | etus.  |   |  |   |   |                                      |  |
| Initial Offer Period   | 17 Nove    | mber 202  | 3 and sha  |  | .00 pm (Ir                          | ish time) c  | n 17 May  | / 2024 or s  |   | sh time) on<br>date as the  | Directors                            | may  |
| Initial Offer Price  |            | efer to the<br>s and Initia                                       |  |  | Prospect                            | tus entitled   | d "Adminis  | stration of  | the Comp  | any – Minim   | um Subsc                             | ription  |

# Fund Supplement for the FTGF Royce US Smaller Companies Fund

This Supplement is dated 21 February 2023.

This Supplement contains information specific to the FTGF Royce US Smaller Companies Fund (the "Fund"), a sub-fund of Franklin Templeton Global Funds plc. The Company is an umbrella fund with segregated liability between sub-funds. This Supplement forms part of and should be read in conjunction with the latest Base Prospectus.

**INVESTMENT OBJECTIVE AND POLICIES:** The Fund seeks to achieve long-term capital appreciation.

The Fund invests at least two-thirds of its Net Asset Value in equity securities issued by US Companies that are listed or traded on Regulated Markets as set out in Schedule III of the Base Prospectus with stock market capitalisations, measured at the time of investment, not greater than that of the largest company (based on market capitalisation) in the Russell 2000 Index at the time of its most recent reconstitution. Up to one-third of the Fund's Net Asset Value may be invested in (i) equity securities (including common stock, preferred shares and convertible securities) of companies that are listed or traded on Regulated Markets with stock market capitalisations exceeding, measured at the time of investment, that of the largest company (based on market capitalisation) in the Russell 2000 Index at the time of its most recent reconstitution, (ii) debt securities issued or guaranteed by national governments and their agencies, instrumentalities and political sub-divisions, (iii) corporate debt securities of issuers located in or whose securities are listed or traded on Regulated Markets, including freely transferable promissory notes, debentures, bonds (including zero coupon bonds), convertible and non-convertible notes, commercial paper, certificates of deposits, and bankers acceptances issued by industrial, utility, finance, commercial banking or bank holding company organisations, and (iv) cash for efficient portfolio management purposes. No more than 10% of the Fund's Net Asset Value. measured at the time of investment, will be invested in securities of issuers that are listed or traded on Regulated Markets outside of the United States. Furthermore, no more than 5% of the Fund's Net Asset Value may be invested in debt securities rated below Investment Grade at the time of purchase. See Schedule IV of the Base Prospectus for more information on the ratings of the various NRSROs. A maximum of 10% of the Fund's Net Asset Value may be invested in units or shares of other collective investment schemes within the meaning of Regulation 68(1)(e) of the UCITS Regulations.

The Investment Manager primarily invests the Fund's assets in a portfolio of companies with market capitalisations, measured at the time of investment, not greater than that of the largest company (based on market capitalisation) in the Russell 2000 Index at the time of its most recent reconstitution. The Investment Manager uses a value method in managing the Fund's assets. In selecting securities for the Fund, the Investment Manager evaluates the company's balance sheet, the level of its cash flows and various measures of the company's profitability. The Investment Manager then uses these factors to assess the company's current worth, basing this assessment on either what it believes a knowledgeable buyer might pay to acquire the entire company or what it thinks the value of the company should be in the stock market. This analysis takes a number of factors into consideration, including the company's future growth prospects and current financial condition. The Investment Manager invests in securities of companies that are trading significantly below its estimate of the company's current worth. By using this risk-averse, value approach, the Investment Manager evaluates the prospects for the market price of the securities to increase toward its estimate of their current worth, which would result in capital appreciation for Fund shareholders.

Investors' attention is drawn to the section entitled "Further Information on the Securities in Which the Funds May Invest" in the Base Prospectus.

**BENCHMARK:** The Fund's benchmark index is the Russell 2000 Index (the "Benchmark"). The Fund is actively managed, and the Investment Manager is not constrained by the Benchmark. The Fund uses the Benchmark for performance comparison purposes and for the purpose of defining the market capitalisation of companies whose securities are eligible for investment by the Fund. While many of the Fund's investments will be components of the Benchmark, the weightings of the Fund's holdings may

differ materially from the weightings in the Benchmark. The Fund will also invest in securities that are not included in the Benchmark. The Fund's percentage exposures to sectors and industries may differ materially from those of the Benchmark. There are no risk constraints related to the Benchmark that limit the management of the Fund.

FUND CATEGORY: Equity Fund.

**PROFILE OF A TYPICAL INVESTOR:** The Fund could be a suitable investment for investors who are looking to invest in a fund that is seeking long-term capital appreciation and who are willing to accept fluctuations (sometimes significant) in the Net Asset Value per Share of the Fund during the short term.

### PRIMARY RISKS: The Fund's primary risks are:

- · Equity Risks
- · Concentration Risk
- · Risks of Micro, Small and Mid-Sized Companies
- Market Risk

· Custody and Settlement Risks

**INVESTMENT MANAGER:** Royce & Associates, LP.

BASE CURRENCY OF FUND: US Dollar.

### **KEY INFORMATION FOR BUYING, SELLING AND EXCHANGING SHARES:** 197

Dealing Deadline: 4.00 pm in New York (Eastern Time) in the United States on the relevant

Dealing Day.

Valuation Point: 4.00 pm in New York (Eastern Time) in the United States.

**Settlement:** Three Business Days after the relevant Dealing Day for Share subscriptions.

Three Business Days from receipt by the Administrator of correct redemption

documentation for Share redemptions.

Business Day: A day on which the New York Stock Exchange is open for normal business or

any such other day as the Directors may determine and notify in advance to

Shareholders.

**Share Class Types:** See Summary of Shares table on the following page.

Fees & Expenses: See Summary of Shares table on the following page.

<sup>&</sup>lt;sup>197</sup> See the Base Prospectus for more detailed information.

|  | Class   | Class   | Class  | Class   | Class                                   | Class  | Class   | Class   | Premier  | S   | LM                                       |
|--|---|---|--|---|---|--|---|---|--|---|--|
|  | A   | В   | C  | E   | F                                       | R  | T   | X   | Class  | Class   | Class                                    |
| Accumulating Share Classes   | Yes   | Yes   | Yes  | Yes   | Yes                                     | Yes  | Yes   | Yes   | Yes  | No  | Yes                                      |
| Distributing Share<br>Classes<br>(other than Plus (e) and<br>Plus) | Yes   | Yes   | Yes  | Yes   | Yes                                     | Yes  | Yes   | Yes   | Yes  | No  | Yes                                      |
| Frequency of Dividend Declarations                                 | Daily, m  | onthly, qu  | arterly, se  | mi-annual                                       | ly and anı                              | nually.  |   |   |  |   |  |
| Distributing Plus (e)<br>Share Classes                             | Yes   | No  | No   | Yes   | Yes                                     | Yes  | Yes   | Yes   | Yes  | No  | Yes                                      |
| Distributing Plus Share<br>Classes                                 | Yes   | No  | No   | Yes   | Yes                                     | Yes  | Yes   | Yes   | Yes  | No  | Yes                                      |
| Frequency of Dividend Declarations                                 | Monthly   | , quarterly                                       | , semi-anı   | nually and                                      | annually.                               |  |   |   |  |   |  |
| FEES & EXPENSES  |   |   |  |   |   |  |   |   |  |   |  |
| Initial Sales Charge   | 5.00%   | None  | None   | 2.50%   | None                                    | None   | None  | None  | None   | N/A   | None                                     |
| Contingent Deferred Sales Charges                                  | None  | 5.00%   | 1.00%  | None  | None                                    | None   | 3.00%   | None  | None   | N/A   | None                                     |
| Annual Management<br>Fee   | 1.50%   | 2.00%   | 2.00%  | 2.25%   | 1.25%                                   | 1.00%  | 1.50%   | 0.75%   | 0.75%  | N/A   | None                                     |
| Annual Shareholder<br>Services Fee                                 | 0.35%   | 0.35%   | 0.35%  | 0.35%   | None                                    | 0.35%  | 0.35%   | 0.35%   | None   | N/A   | None                                     |
| Annual Supplemental Distribution Fee                               | None  | None  | None   | None  | None                                    | None   | 1.00%   | None  | None   | N/A   | None                                     |
| Annual Administration and Depositary Fee                           | 0.15%   | 0.15%   | 0.15%  | 0.15%   | 0.15%                                   | 0.15%  | 0.15%   | 0.15%   | 0.15%  | N/A   | 0.15%                                    |
| OTHER INFORMATION  |   | <u> </u>  |  |   |   |  |   |   |  | 1   |  |
| Currency<br>Denominations  | Francs (<br>(HKD); (<br>(KRW);<br>Share cl<br>Some sl | (CHF); Ja<br>Canadian<br>Polish Zlo<br>asses in t | panese Ye<br>Dollars (Caty (PLN);<br>he currence<br>letter typ | en (JPY);<br>AD); offsh<br>South Africies other | Norwegial ore Chine can Rand than the E | n Kroner (<br>se renmin<br>(ZAR); Hu<br>sase Curre | NOK); Sw<br>bi (CNH); l<br>ungarian F<br>ency are a | vedish Kro<br>New Zeala<br>Forint (HUF<br>vailable in | Australian Do<br>nor (SEK); I<br>and Dollars (I<br>F); Czech Ko<br>unhedged o<br>- see Sched | Hong Kong<br>NZD); Kor<br>oruna (CZh<br>or hedged v | g Dollars<br>ean Won<br><).<br>versions. |
| Minimum Subscription<br>Amounts                                    | Please r  | efer to Sc  | hedule IX  | of the Bas                                      | se Prospe                               | ctus.  |   |   |  |   |  |
| Share Class Eligibility & Restrictions                             | Please r  | efer to Sc  | hedule V   | of the Bas                                      | e Prospec                               | tus.   |   |   |  |   |  |
| Initial Offer Period   | 22 Febru  | uary 2023   | and shall  | end at 4.0                                      | 00 pm Nev                               | v York (Ea   | astern Tim  | ie) on 21 A   | egin at 9.00<br>August 2023<br>Central Bank.   | or such o   |  |
| Initial Offer Price  |   | refer to th                                       |  |   |   | ectus ent  | titled "Adn   | ninistratior  | n of the Cor   | mpany – I   | Minimum                                  |

| GRANDFATHERED SHARE CL                                    | ASSES                            |                    |
|---|----------------------------------|--------------------|
|   | Class A (G)                      | Class L (G)        |
| Accumulating Share Classes                                | Yes                              | Yes                |
| Distributing Share Classes (other than Plus (e) and Plus) | No                               | No                 |
| Currency Denomination                                     | US\$                             | US\$               |
| FEES & EXPENSES   |                                  |                    |
| Initial Sales Charge                                      | None                             | None               |
| Contingent Deferred Sales<br>Charges <sup>1</sup>         | None                             | 1.00%              |
| Annual Management Fee                                     | 1.25%                            | 1.75%              |
| Annual Shareholder Services<br>Fee                        | None                             | None               |
| Annual Administration and Depositary Fee                  | 0.15%                            | 0.15%              |
| OTHER INFORMATION   |                                  |                    |
| Share Class Eligibility & Restrictions                    | Please refer to Schedule V of th | e Base Prospectus. |

# Fund Supplement for the Legg Mason US Equity Fund

This Supplement is dated 21 February 2023.

This Supplement contains information specific to the Legg Mason US Equity Fund (the "Fund"), a sub-fund of Franklin Templeton Global Funds plc. The Company is an umbrella fund with segregated liability between sub-funds. This Supplement forms part of and should be read in conjunction with the latest Base Prospectus.

This Fund is closed to new subscriptions (including conversions into the Fund) and is in the process of being terminated.

**INVESTMENT OBJECTIVE AND POLICIES:** The Fund's investment objective is to achieve long-term capital appreciation.

The Fund invests principally in the equity securities of companies the Manager views as being undervalued by the public market on the basis of its proprietary investment analysis. The Fund invests primarily in issuers listed or traded on Regulated Markets in North America. Utilizing a high conviction, long-term, bottom-up investment approach, the Manager invests opportunistically in a wide range of companies, with an emphasis on areas of core domain expertise, including technology, financials, telecommunications, gaming, media, real estate and healthcare. The Fund may invest in companies of any size market capitalisation. Depending on market conditions and opportunities, the Manager may invest substantial portions of the Fund's assets in companies operating in the same commercial sector or industry wherein it identifies attractive opportunities for capital appreciation. As a result of its bottom-up investment approach, the Fund's returns are unlikely to correlate closely with any particular equity market index over time.

The Manager's determination of intrinsic value focuses primarily on its proprietary analysis of the size, growth and sustainability of the company's discretionary cash flow. The Manager believes that discretionary cash flow is a superior gauge of a company's long-term capacity to grow its business and return value to shareholders. Discretionary cash flow can also be used by companies to accomplish a number of goals that may increase shareholder value such as repurchasing stock, paying down debt, paying dividends to shareholders, or making strategic acquisitions. The Manager also engages in a rigorous qualitative analysis of factors that may affect shareholder value such as the competency and motivation of management; the company's strategic position with respect to other market participants; the company's product line and customer base; and industry dynamics and regulatory environment.

At least 70% of the Fund's Net Asset Value will be invested in equity securities of US Companies that are listed or traded on Regulated Markets listed on Schedule III of the Base Prospectus. The Fund will invest no more than 5% of its Net Asset Value in warrants. The Fund may also invest in debt securities of government issuers and corporate debt securities (such as freely transferable promissory notes, bonds or debentures) provided such debt securities are rated Investment Grade at the time of purchase, are denominated in US dollars and are traded or listed on Regulated Markets in North America. A maximum of 10% of the Fund's Net Asset Value may be invested in units or shares of other collective investment schemes within the meaning of Regulation 68(1)(e) of the UCITS Regulations. The Fund may invest in certain types of derivatives as described in the "Investment Techniques and Instruments and Financial Derivative Instruments" section of the Base Prospectus, but only for efficient portfolio management purposes.

Investors' attention is drawn to the section entitled "Further Information on the Securities in Which the Funds May Invest" in the Base Prospectus.

FUND CATEGORY: Equity Fund.

**PROFILE OF A TYPICAL INVESTOR:** The Fund could be a suitable investment for investors who are looking to invest in a fund that is seeking long-term capital appreciation and who are willing to accept fluctuations (sometimes significant) in the Net Asset Value per Share of the Fund during the short term.

BASE CURRENCY OF FUND: US Dollar.

### **KEY INFORMATION FOR BUYING, SELLING AND EXCHANGING SHARES: 198**

Dealing Deadline: 4.00 pm in New York (Eastern Time) in the United States on the relevant

Dealing Day.

**Valuation Point:** 4.00 pm in New York (Eastern Time) in the United States.

**Settlement:** Three Business Days after the relevant Dealing Day for Share subscriptions.

Three Business Days from receipt by the Administrator of correct redemption

documentation for Share redemptions.

**Business Day:** A day on which the New York Stock Exchange is open for normal business or

any such other day as the Directors may determine and notify in advance to

Shareholders.

**Share Class Types:** See Summary of Shares table on the following page.

**Fees & Expenses:** See Summary of Shares table on the following page.

\_

<sup>&</sup>lt;sup>198</sup> See the Base Prospectus for more detailed information.

| SHARE CLASSES AVAII  | LABLE                        |  |             |            |            |            |            |                  |            |             |  |  |
|--|------------------------------|--|-------------|------------|------------|------------|------------|------------------|------------|-------------|--|--|
|  | Class<br>A                   | Class<br>B   | Class<br>C  | Class<br>E | Class<br>F | Class<br>R | Class<br>X | Premier<br>Class | S<br>Class | LM<br>Class |  |  |
| Accumulating Share Classes   | Yes                          | Yes  | Yes         | Yes        | Yes        | Yes        | Yes        | Yes              | No         | Yes         |  |  |
| Distributing Share<br>Classes<br>(other than Plus (e) and<br>Plus) | Yes                          | Yes  | Yes         | Yes        | Yes        | Yes        | Yes        | Yes              | No         | Yes         |  |  |
| Frequency of Dividend Declarations                                 | Daily, m                     | onthly, qu   | arterly, se | mi-annual  | ly and ani | nually.    |            |                  |            |             |  |  |
| Distributing Plus (e)<br>Share Classes                             | Yes                          | No   | No          | Yes        | Yes        | Yes        | Yes        | Yes              | No         | Yes         |  |  |
| Distributing Plus Share<br>Classes                                 | Yes                          | No   | No          | Yes        | Yes        | Yes        | Yes        | Yes              | No         | Yes         |  |  |
| Frequency of Dividend Declarations                                 | Monthly                      | onthly.  |             |            |            |            |            |                  |            |             |  |  |
| FEES & EXPENSES  |                              |  |             |            |            |            |            |                  |            |             |  |  |
| Initial Sales Charge   | 5.00%                        | None   | None        | 2.50%      | None       | None       | None       | None             | N/A        | None        |  |  |
| Contingent Deferred Sales Charges                                  | None                         | 5.00%  | 1.00%       | None       | None       | None       | None       | None             | N/A        | None        |  |  |
| Annual Management<br>Fee   | 1.50%                        | 2.00%  | 2.00%       | 2.25%      | 1.25%      | 1.00%      | 0.75%      | 0.75%            | N/A        | None        |  |  |
| Annual Shareholder<br>Services Fee                                 | 0.35%                        | 0.35%  | 0.35%       | 0.35%      | None       | 0.35%      | 0.35%      | None             | N/A        | None        |  |  |
| Annual Administration and Depositary Fee                           | 0.15%                        | 0.15%  | 0.15%       | 0.15%      | 0.15%      | 0.15%      | 0.15%      | 0.15%            | N/A        | 0.15%       |  |  |
| OTHER INFORMATION  |                              |  |             |            |            |            |            |                  |            |             |  |  |
| Currency<br>Denominations  | (AUD); (SEK); F<br>Dollars ( | US Dollars (US\$); Euro (€); Pound Sterling (GBP); Singapore Dollars (SGD); Australian Dollars (AUD); Swiss Francs (CHF); Japanese Yen (JPY); Norwegian Kroner (NOK); Swedish Kronor (SEK); Hong Kong Dollars (HKD); Canadian Dollars (CAD); offshore renminbi (CNH); New Zealand Dollars (NZD); Korean Won (KRW); Polish Zloty (PLN).  Share classes in the currencies other than the Base Currency are available in unhedged or hedged |             |            |            |            |            |                  |            |             |  |  |
| Minimum Subscription<br>Amounts                                    | Please r                     | efer to Sc   | hedule IX   | of the Bas | se Prospe  | ctus.      |            |                  |            |             |  |  |
| Share Class Eligibility & Restrictions                             | Please r                     | efer to Sc   | hedule V    | of the Bas | e Prospec  | ctus.      |            |                  |            |             |  |  |

# Fund Supplement for the FTGF Royce Global Small Cap Premier Fund

This Supplement is dated 21 February 2023.

This Supplement contains information specific to the FTGF Royce Global Small Cap Premier Fund (the "Fund"), a sub-fund of Franklin Templeton Global Funds plc. The Company is an umbrella fund with segregated liability between sub-funds. This Supplement forms part of and should be read in conjunction with the latest Base Prospectus.

An investment in the Fund should not constitute a substantial proportion of an investment portfolio and may not be appropriate for all investors.

#### **INVESTMENT OBJECTIVE AND POLICIES:** The Fund seeks long-term capital appreciation.

The Fund invests at least 80% of its Net Asset Value in small cap companies headquartered in countries worldwide that are listed or traded on Regulated Markets. The Investment Manager considers small cap companies to be those with stock market capitalisations not greater than that of the largest company in the MSCI ACWI Small-Cap Index (the "Benchmark") at the time of its most recent reconstitution.

The Investment Manager utilizes an investment strategy which focuses on companies which, in its opinion, will have competitive advantages and persistently high returns on invested capital which it believes will increase the value of these companies over time. In addition, the Investment Manager looks for companies which it considers to have an attractive financial profile, including companies with: (i) conservative balance sheets; (ii) prudent capital allocation; and (iii) attractive reinvestment opportunities. In implementing this strategy, the Investment Manager makes its investment decisions based upon a bottom-up analysis of individual companies rather than top-down macroeconomic forecasts or sector allocation methodologies. The Investment Manager initially selects securities from the investment universe using a select list of metrics appropriate to the strategy of the Fund, which metrics may include, without limitation, high returns on invested capital and low debt. The Investment Manager then evaluates the relevant companies based on fundamental research on specific parameters relevant to the strategy of the Fund and integrates research from the relevant portfolio managers and analysts, as well as third-party research. The Investment Manager typically seeks to employ a long-term holding period of at least two years for the securities in which it invests.

The Fund may invest in companies headquartered worldwide, including within the United States, other developed countries and emerging markets. The Fund will invest a maximum of 60% of the Fund's Net Asset Value in companies headquartered in the United States. Under normal market circumstances, the Fund will invest at least 40% of its Net Asset Value in companies headquartered in at least three different countries outside of the United States. As a result, a substantial portion of the Fund's assets may be invested in companies that are headquartered in a single country or in a limited number of countries. While the Fund anticipates that its investments will generally be in companies that are headquartered in developed countries, the Fund may also invest up to 30% of its Net Asset Value in companies that are headquartered in Emerging Market Countries.

The Fund may invest in equities (including ADRs), REITs, and non-US ETFs that are listed on an exchange and/or traded on regulated OTC markets and cash/cash equivalents, including money market instruments (i.e. commercial paper of a US or foreign company, short-term foreign government securities, certificates of deposit, bankers' acceptances, time deposits of domestic and foreign banks, and short-term obligations issued or guaranteed by the US government or its agencies. These obligations may be US dollar-denominated or denominated in a foreign currency.) and short-term fixed income securities. REITs will comprise a maximum of 20% of the Fund's Net Asset Value. Further, a maximum of 10% of the Fund's Net Asset Value may be invested in units or shares of other collective investment schemes within the meaning of Regulation 68(1)(e) of the UCITS Regulations.

Investors' attention is drawn to the section entitled "Further Information on the Securities in Which the Funds May Invest" in the Base Prospectus.

The Fund is not classified as an Article 8 or Article 9 fund pursuant to SFDR, however, disclosure in accordance with the requirements of Article 6 of SFDR in relation to the integration of sustainability risks is set out in the Prospectus.

**BENCHMARK:** The Benchmark is the MSCI ACWI Small Cap Index. The Fund is actively managed, and the Investment Manager is not constrained by the Benchmark. The Fund uses the Benchmark for performance comparison purposes only. While many of the Fund's investments will be components of the Benchmark, the weightings of the Fund's holdings may differ materially from the weightings in the Benchmark. The Fund will also invest in securities that are not included in the Benchmark. The Fund's percentage exposures to sectors and industries may differ materially from those of the Benchmark. There are no risk constraints related to the Benchmark that limit the management of the Fund.

FUND CATEGORY: Equity Fund.

**PROFILE OF A TYPICAL INVESTOR:** The Fund could be a suitable investment for investors who are looking to invest in a fund that is seeking long-term capital appreciation and who are willing to accept fluctuations (sometimes significant) in the Net Asset Value per Share of the Fund during the short term.

#### **PRIMARY RISKS:** The Fund's primary risks are:

- Equity Risks
- Concentration Risk
- Risks of Micro, Small and Mid-Sized Companies
- Custody and Settlement Risks
- Risks of Emerging Markets
- Market Risk
- Currency Risk

**INVESTMENT MANAGER:** Royce Investment Partners<sup>199</sup>

BASE CURRENCY OF FUND: US Dollar.

#### KEY INFORMATION FOR BUYING, SELLING AND EXCHANGING SHARES:200

Dealing Deadline: 4.00 pm in New York (Eastern Time) in the United States on the relevant

Dealing Day.

Valuation Point: 4.00 pm in New York (Eastern Time) in the United States.

**Settlement:** Three Business Days after the relevant Dealing Day for Share subscriptions.

Three Business Days from receipt by the Administrator of correct redemption

documentation for Share redemptions.

Business Day: A day on which the New York Stock Exchange is open for normal business or

any such other day as the Directors may determine and notify in advance to

Shareholders.

**Share Class Types:** See Summary of Shares table on the following page.

**Fees & Expenses:** See Summary of Shares table on the following page.

<sup>&</sup>lt;sup>199</sup> Royce & Associates LP is a Delaware limited partnership that primarily conducts its business under the name Royce Investment Partners.

<sup>&</sup>lt;sup>200</sup> See the Base Prospectus for more detailed information.

| SHARE CLASSES AVAI   | RE CLASSES AVAILABLE  |            |            |            |            |            |            |            |                  |            |             |  |
|--|---|------------|------------|------------|------------|------------|------------|------------|------------------|------------|-------------|--|
|  | Class<br>A  | Class<br>B | Class<br>C | Class<br>E | Class<br>F | Class<br>R | Class<br>T | Class<br>X | Premier<br>Class | S<br>Class | LM<br>Class |  |
| Accumulating Share Classes   | Yes   | Yes        | Yes        | Yes        | Yes        | Yes        | Yes        | Yes        | Yes              | Yes        | Yes         |  |
| Distributing Share<br>Classes<br>(other than Plus (e) and<br>Plus) | Yes   | Yes        | Yes        | Yes        | Yes        | Yes        | Yes        | Yes        | Yes              | Yes        | Yes         |  |
| Frequency of Dividend Declarations                                 | Daily, monthly, quarterly, semi-annually and annually.  |            |            |            |            |            |            |            |                  |            |             |  |
| Distributing Plus (e)<br>Share Classes                             | Yes   | No         | No         | Yes        | Yes        | Yes        | Yes        | Yes        | Yes              | Yes        | Yes         |  |
| Distributing Plus Share<br>Classes                                 | Yes   | No         | No         | Yes        | Yes        | Yes        | Yes        | Yes        | Yes              | Yes        | Yes         |  |
| Frequency of Dividend Declarations                                 | Monthly, quarterly, semi-annually and annually.   |            |            |            |            |            |            |            |                  |            |             |  |
| FEES & EXPENSES  |   |            |            |            |            |            |            |            |                  |            |             |  |
| Initial Sales Charge   | 5.00%   | None       | None       | 2.50%      | None       | None       | None       | None       | None             | None       | None        |  |
| Contingent Deferred Sales Charges                                  | None  | 5.00%      | 1.00%      | None       | None       | None       | 3.00%      | None       | None             | None       | None        |  |
| Annual Management<br>Fee   | 1.50%   | 2.00%      | 2.00%      | 2.25%      | 1.25%      | 1.00%      | 1.50%      | 0.75%      | 0.75%            | 0.55%      | None        |  |
| Annual Shareholder<br>Services Fee                                 | 0.35%   | 0.35%      | 0.35%      | 0.35%      | None       | 0.35%      | 0.35%      | 0.35%      | None             | None       | None        |  |
| Annual Supplemental Distribution Fee                               | None  | None       | None       | None       | None       | None       | 1.00%      | None       | None             | None       | None        |  |
| Annual Administration and Depositary Fee                           | 0.15%   | 0.15%      | 0.15%      | 0.15%      | 0.15%      | 0.15%      | 0.15%      | 0.15%      | 0.15%            | 0.15%      | 0.15%       |  |
| OTHER INFORMATION  |   |            |            |            |            |            |            |            |                  |            |             |  |
| Currency<br>Denominations  | US Dollars (US\$); Euro (€); Pound Sterling (GBP); Singapore Dollars (SGD); Australian Dollars (AUD); Swiss Francs (CHF); Japanese Yen (JPY); Norwegian Kroner (NOK); Swedish Kronor (SEK); Hong Kong Dollars (HKD); Canadian Dollars (CAD); offshore Chinese renminbi (CNH); Brazilian Real (BRL); New Zealand Dollars (NZD); Korean Won (KRW); Polish Zloty (PLN); South African Rand (ZAR).; Hungarian Forint (HUF) Czech Koruna (CZK).  Share classes in the currencies other than the Base Currency are available in unhedged or hedged versions Some share class letter types are not available in every currency variation – see Schedule IX of the Base Prospectus for details. |            |            |            |            |            |            |            |                  |            |             |  |
| Minimum Subscription<br>Amounts                                    | Please refer to Schedule IX of the Base Prospectus.   |            |            |            |            |            |            |            |                  |            |             |  |
| Share Class Eligibility & Restrictions                             | Please refer to Schedule V of the Base Prospectus.  |            |            |            |            |            |            |            |                  |            |             |  |
| Initial Offer Period   | The initial offer period for each new and/or unlaunched Share Class shall begin at 9.00 am (Irish time) or 22 February 2023 and shall end at 4.00 pm (Irish time) on 21 August 2023 or such other date as the Directors may determine, in accordance with the requirements of the Central Bank.   |            |            |            |            |            |            |            |                  |            |             |  |
| Initial Offer Price  | Please refer to the section of the Base Prospectus entitled "Administration of the Company – Minimur Subscription Amounts and Initial Offer Prices."  |            |            |            |            |            |            |            |                  |            |             |  |

# Fund Supplement for the FTGF ClearBridge Global Sustainability Improvers Fund

This Supplement is dated 18 September 2023.

This Supplement contains information specific to the FTGF ClearBridge Global Sustainability Improvers Fund (the "Fund"), a sub-fund of Franklin Templeton Global Funds plc. The Company is an umbrella fund with segregated liability between sub-funds. This Supplement forms part of and should be read in conjunction with the latest Base Prospectus.

Prospective investors should refer to the annex to this Supplement regarding the Fund's environmental and / or social characteristics.

Investors should note that an investment in the Fund should not constitute a substantial proportion of an investment portfolio and may not be appropriate for all investors.

**INVESTMENT OBJECTIVE AND POLICIES:** The Fund's investment objective is to provide long-term capital appreciation.

As further detailed under the heading "Environmental, Social and Governance Factors", the Fund will be invested principally in equity securities of global companies, which the Investment Manager believes are undervalued, and are improving on environmental, social and governance ("ESG") measures through transforming their own products and services or enabling other entities to advance ESG objectives.

The Fund invests at least 80% of its Net Asset Value in equity securities that are listed or traded on Regulated Markets located anywhere in the world as set out in Schedule III.

Up to 25% of the Fund's Net Asset Value may be invested in equity securities of issuers located in Emerging Market Countries (including China). The Fund may invest in certain eligible China A-Shares via the Shanghai-Hong Kong Stock Connect and/or Shenzhen-Hong Kong Stock Connect (the "Stock Connects").

A maximum of 10% of the Fund's Net Asset Value may be invested in units or shares of other collective investment schemes within the meaning of Regulation 68(1)(e) of the UCITS Regulations, and such investments will be for the purposes of gaining exposure to the types of instruments described herein or otherwise to pursue the investment objective and policies of the Fund. No more than 5% of the Fund's Net Asset Value will be invested in warrants, including in circumstances where the equity security underlying the warrant and/or the warrant itself is viewed as undervalued by the Investment Manager or in circumstances where the Fund may receive a warrant as a distribution in respect of an equity security. To manage capital flows, the Fund may hold cash, cash equivalents or invest in Money Market Instruments.

The Fund may also invest in certain types of derivatives, as described in the section entitled "Investment Techniques and Instruments and Financial Derivative Instruments" in the Base Prospectus, for investment and efficient portfolio management purposes. The Fund may invest in options, futures and forward currency exchange contracts including non-deliverable forward contracts. The Fund may be leveraged as a result of investment in derivatives. However, the Fund may not be leveraged in excess of 50% of its Net Asset Value (as calculated using the commitment approach).

Assets of the Fund may be denominated in currencies other than the Base Currency of the Fund. Therefore, the Fund may be exposed to currency risk due to fluctuations in the exchange rate between such other currencies and the US Dollar and the Investment Manager will determine whether or not to hedge the currency exposure of the Fund based on multiple factors, including, but not limited to, market conditions, the cost of hedging, and the risks associated with the underlying investments. Accordingly, the Investment Manager may try to mitigate this risk by using various hedging strategies through the use of derivatives. More information concerning such currency hedging strategies and the risks

associated therewith are set forth in the sections entitled "Investment Techniques and Instruments and Financial Derivative Instruments" and "Risk Factors" in the Base Prospectus.

The Investment Manager employs a value-oriented strategy that seeks to identify companies whose securities are trading below their normal valuation and expectations. The Fund invests primarily in common stocks and preferred shares that, in the Investment Manager's opinion, appear to offer above average growth potential and trade at a significant discount to the Investment Manager's assessment of their intrinsic value. Intrinsic value, according to the Investment Manager, is the value of the company measured, to different extents depending on the type of company, on factors such as, but not limited to, the discounted value of its projected future free cash flows, the company's ability to earn returns on capital in excess of its cost of capital, private market values of similar companies and the costs to replicate the business. The Fund may invest in companies of any size. In making its investments, it is not intended that the Fund will concentrate on any particular industries or geographical areas.

The Investment Manager expects that the Fund's portfolio will typically consist of between 30 to 40 different issuers, though the Fund may hold less than 30 issuers (provided that the Fund remains sufficiently diversified in accordance with the UCITS Regulations set out in Schedule II of the Base Prospectus) or more than 40 issuers if deemed in the best interests of the Fund by the Investment Manager.

Investors' attention is drawn to the section entitled "Further Information on the Securities in Which the Funds May Invest" in the Base Prospectus.

**ENVIRONMENTAL, SOCIAL AND GOVERNANCE FACTORS:** The Fund will be invested principally in equity securities of global companies, which the Investment Manager believes are undervalued, and are improving on ESG measures through transforming their own products and services or enabling other entities to advance ESG objectives. Accordingly, the Fund is classified as an Article 8 financial product pursuant to the Sustainable Finance Disclosure Regulation ((EU) 2019/2088) ("SFDR") on the basis that Fund promotes a range of environmental and social characteristics that the Investment Manager considers to be material to the Fund, taking into account the industries in which the company operates, including but not limited to the following characteristics: Climate change mitigation, Climate change adaptation; Water; Biodiversity; Health & safety; Gender diversity; Financial inclusion; Food security; and Clean water.

The Investment Manager takes a concentrated approach and follows a value discipline in selecting securities, and therefore seeks to purchase securities at large discounts to the Investment Manager's assessment of their intrinsic value. The Investment Manager takes a long-term approach to investing, generally characterised by long holding periods and low portfolio turnover.

A minimum of 90% of the Fund's net assets are tracked and monitored for environmental and social factor deterioration or improvements.

The Investment Manager uses an established proprietary research and engagement process to determine a company's profile on ESG issues. This includes generating an ESG rating, through its ESG ratings system, by assessing both quantitatively and qualitatively. This system has four rating levels: AAA, AA, A & B, assigned to companies based on performance on key ESG issues (such as health & safety, gender diversity, climate risk, corporate governance risk, data security), including performance relative to the companies' industry peer set. No more than 10% of the Net Asset Value of the Fund can be invested in companies rated as B by the Investment Manager.

This proprietary research seeks to identify any material weaknesses in a company's ESG characteristics and assesses the potential for improvement. The Fund will use KPIs to measure companies' progress in addressing identified ESG weaknesses. The Investment Manager will divest from a position if progress is not measured by the relevant KPIs, reflected in company policies/decisions, or disclosed during engagements over a period of three years. Further, companies that materially regress relative to stated goals, will be removed from the Fund.

The Investment Manager engages with portfolio companies on ESG matters to improve the Investment Manager's understanding of a business and its potential for long-term success. The Investment Manager can also achieve positive results when its engagements with companies contribute to their

improved performance on ESG issues. Engagement on ESG issues is mandatory for portfolio companies with a proprietary ESG rating of "B". If this engagement does not result in the necessary level of progress over a three-year time horizon, companies not meeting agreed expectations will be removed from the Fund.

In addition, the Fund will not invest in companies that generate 10% or more of their turnover from the production and/or distribution of weapons and companies that generate any turnover from (a) banned weapons according to (i) The Convention of the Prohibition of the Use, Stockpiling, Production and Transfer of Anti-Personnel Mines and on their Destruction and (ii) The Convention on the Prohibition of Cluster Munitions and (b) weapons classed as either B- or C- weapons pursuant to the United Nations Biological Weapons Convention and the United Nations Chemical Weapons Convention respectively.

The Fund has no exposure to companies that are involved in the direct provision of the following products and services: (i) tobacco; (ii) pornography; and (iii) gambling but may invest in companies that indirectly generate 5% or less of their revenues from such products and services. i.e., such as through direct supplier relationships with companies that are involved in the direct provision of the relevant products and services.

The Investment Manager's fundamental research integrates industry and company-specific ESG analysis and engages with company management regarding the extent to which they promote best practices on ESG issues.

The Investment Manager proceeds with a formal review of alleged violations of UN Global Compact Principles<sup>201</sup>, international norms on human rights, labour rights, environment standards and anti-corruption statutes, which are identified on a best-efforts basis. The severity of the violation, response, frequency and nature of the involvement are considered when deciding appropriate action. Actions may include internal ESG rating downgrade, targeted engagement seeking progress on the issue cited, or divestment.

**TAXONOMY REGULATION:** The Fund promotes environmental characteristics and is classified as an Article 8 financial product pursuant to SFDR.

The investments underlying the Fund do not take into account the EU criteria for environmentally sustainable economic activities, including enabling or transitional activities, within the meaning of the Taxonomy Regulation at this time and, therefore, there may be zero investments whose economic activities qualify as environmentally sustainable economic activities under the Taxonomy Regulation. However, in line with its ESG methodology, the Fund may hold investments that seek to contribute to climate change mitigation and climate change adaptation.

Investors should note that the "do no significant harm" principle under Taxonomy Regulation applies only to those investments underlying the Fund that take into account the EU criteria for environmentally sustainable economic activities. The investments underlying the remaining portion of the Fund do not take into account the EU criteria for environmentally sustainable economic activities under the Taxonomy Regulation.

**BENCHMARK:** The Fund's benchmark index is the MSCI World Value Index (the "Benchmark"). The Fund is actively managed. The Investment Manager has discretion in selecting investments within the Fund's objective and investment policies. The Benchmark is used for performance comparison purposes. While many of the Fund's securities will be components of the Benchmark, the weightings of the holdings may differ materially from the weightings in the Benchmark. The Fund may also invest in securities that are not included in the Benchmark. The Fund's percentage exposures to sectors and industries may differ materially from those of the Benchmark.

sustainability and stakeholders can view it on a participating company's profile page.

<sup>&</sup>lt;sup>201</sup> The UN Global Compact is a corporate sustainability initiative and requires participating companies to produce an annual Communication on Progress ("COP") that details their work to embed the Ten Principles (the Ten Principles may be accessed using the following link: https://www.unglobalcompact.org/what-is-gc/mission/principles) into their strategies and operations, as well as efforts to support the societal priorities of labour, environment, human rights and anti-corruption. The COP is a visible expression of commitment to

FUND CATEGORY: Equity Fund.

**PROFILE OF A TYPICAL INVESTOR:** The Fund could be a suitable investment for investors who are looking to invest in a fund that is seeking long-term capital appreciation and who are willing to accept fluctuations (sometimes significant) in the Net Asset Value per Share of the Fund during the short term.

### PRIMARY RISKS: The Fund's primary risks are:

- Equity Risks
- Concentration Risk
- · Custody and Settlement Risks
- Currency Risks
- Risks of Emerging Markets
- Sustainability Risk
- Derivatives Risk
- China Market Risk
- Details of the risks listed above are set out in the "Risk Factors" section of the Base Prospectus.

**DERIVATIVE RISK MEASUREMENT METHODOLOGY:** Commitment approach.

**INVESTMENT MANAGER:** ClearBridge Investments, LLC.

BASE CURRENCY OF FUND: US Dollar.

**KEY INFORMATION FOR BUYING, SELLING AND EXCHANGING SHARES:**<sup>202</sup>

Dealing Deadline: 4.00 pm in New York (Eastern Time) in the United States on the relevant

Dealing Day.

Valuation Point: 4.00 pm in New York (Eastern Time) in the United States.

**Settlement:** Three Business Days after the relevant Dealing Day for Share subscriptions.

Three Business Days from receipt by the Administrator of correct redemption

documentation for Share redemptions.

Business Day: A day on which the New York Stock Exchange is open for normal business or

any such other day as the Directors may determine and notify in advance to

Shareholders.

**Share Class Types:** See Summary of Shares table on the following page.

**Fees & Expenses:** See Summary of Shares table on the following page.

<sup>&</sup>lt;sup>202</sup> See the Base Prospectus for more detailed information.

### **SUMMARY OF SHARES:**

| SHARE CLASSES AVAI   | LABLE  |   |                          |              |            |            |             |              |  |            |             |
|--|--|---|--------------------------|--------------|------------|------------|-------------|--------------|--|------------|-------------|
|  | Class<br>A   | Class<br>B                                      | Class<br>C               | Class<br>E   | Class<br>F | Class<br>R | Class<br>T  | Class        | Premier<br>Class                           | S<br>Class | LM<br>Class |
| Accumulating Share Classes   | Yes  | Yes   | Yes                      | Yes          | Yes        | Yes        | Yes         | Yes          | Yes  | No         | Yes         |
| Distributing Share<br>Classes<br>(other than Plus (e) and<br>Plus) | Yes  | Yes   | Yes                      | Yes          | Yes        | Yes        | Yes         | Yes          | Yes  | No         | Yes         |
| Frequency of Dividend Declarations                                 | Daily, monthly, quarterly, semi-annually and annually.   |   |                          |              |            |            |             |              |  |            |             |
| Distributing Plus (e)<br>Share Classes                             | Yes  | No  | No                       | Yes          | Yes        | Yes        | Yes         | Yes          | Yes  | No         | Yes         |
| Distributing Plus Share<br>Classes                                 | Yes  | No  | No                       | Yes          | Yes        | Yes        | Yes         | Yes          | Yes  | No         | Yes         |
| Frequency of Dividend Declarations                                 | Monthly  | Monthly, quarterly, semi-annually and annually. |                          |              |            |            |             |              |  |            |             |
| FEES & EXPENSES  |  |   |                          |              |            |            |             |              |  |            |             |
| Initial Sales Charge   | 5.00%  | None  | None                     | 2.50%        | None       | None       | None        | None         | None                                       | None       | None        |
| Contingent Deferred Sales Charges                                  | None   | 5.00%   | 1.00%                    | None         | None       | None       | 3.00%       | None         | None                                       | None       | None        |
| Annual Management<br>Fee   | 1.30%  | 1.80%   | 1.80%                    | 2.05%        | 1.05%      | 0.80%      | 1.30%       | 0.65%        | 0.65%                                      | 0.30%      | None        |
| Annual Shareholder<br>Services Fee                                 | 0.35%  | 0.35%   | 0.35%                    | 0.35%        | None       | 0.35%      | 0.35%       | 0.35%        | None                                       | None       | None        |
| Annual Supplemental Distribution Fee                               | None   | None  | None                     | None         | None       | None       | 1.00%       | None         | None                                       | None       | None        |
| Annual Administration and Depositary Fee                           | 0.15%  | 0.15%   | 0.15%                    | 0.15%        | 0.15%      | 0.15%      | 0.15%       | 0.15%        | 0.15%                                      | 0.15%      | 0.15%       |
| OTHER INFORMATION  |  |   |                          |              |            |            |             |              |  |            |             |
| Currency<br>Denominations  | US Dollars (US\$); Euro (€); Pound Sterling (GBP); Singapore Dollars (SGD); Australian Dollars (AUD); Swiss Francs (CHF); Japanese Yen (JPY); Norwegian Kroner (NOK); Swedish Kronor (SEK); Hong Kong Dollars (HKD); Canadian Dollars (CAD); offshore Chinese renminbi (CNH); New Zealand Dollars (NZD); Korean Won (KRW); Polish Zloty (PLN); Hungarian Forint (HUF); Czech Koruna (CZK).  Share classes in the currencies other than the Base Currency are available in unhedged or hedged versions. Some share class letter types are not available in every currency variation – see Schedule IX of the Base Prospectus for details. |   |                          |              |            |            |             |              |  |            |             |
| Minimum Subscription<br>Amounts                                    | Please r   | efer to Sc                                      | hedule IX                | of the Bas   | se Prospe  | ctus.      |             |              |  |            |             |
| Share Class Eligibility & Restrictions                             | Please r   | efer to Sc                                      | hedule V                 | of the Bas   | e Prospec  | tus.       |             |              |  |            |             |
| Initial Offer Period   | 19 Septe   | ember 202                                       | 23 and sha               | all end at 4 | .00 pm Ne  | ew York (E | Eastern Tii | me) on 18    | egin at 9.00<br>March 2024<br>entral Bank. | or such o  |             |
| Initial Offer Price  |  |   | ne section<br>unts and l |              |            | ectus ent  | titled "Adn | ninistration | n of the Cor                               | mpany – I  | Minimum     |

Sustainable investment means an investment in an economic activity that contributes to an environmental or social objective, provided that the investment does not significantly harm any environmental or social objective and that the investee companies follow good governance practices.

The **EU Taxonomy** is a classification system laid down in Regulation (EU) 2020/852, establishing a list of environmentally sustainable economic activities. That Regulation does not include a list of socially sustainable economic activities. Sustainable investments with an environmental objective might be aligned with the Taxonomy or not.

**Product name:** FTGF ClearBridge Global Sustainability Improvers Fund

Legal entity identifier: 254900JA2MNQ8SPZ8938

## Environmental and/or social characteristics

| Doe | s this financial product have a sus  | tainable investment objective?   |
|-----|--|--|
| ••  | Yes  | • No   |
|     | It will make a minimum of sustainable investments with an environmental objective:%  in economic activities that qualify as environmentally sustainable under the EU Taxonomy  in economic activities that do not qualify as environmentally sustainable under the EU Taxonomy | x It promotes Environmental/Social (E/S) characteristics and while it does not have as its objective a sustainable investment, it will have a minimum proportion of 10% of sustainable investments  with an environmental objective in economic activities that qualify as environmentally sustainable under the EU Taxonomy  x with an environmental objective in economic activities that do not qualify as environmentally sustainable under the EU Taxonomy  x with a social objective |
|     | It will make a minimum of sustainable investments with a social objective:%  | It promotes E/S characteristics, but will not make any sustainable investments   |

## What environmental and/or social characteristics are promoted by this financial product?

The Fund promotes a range of environmental and social characteristics that the Investment Manager considers to be material to the specific company and the industry in which the company operates, including but not limited to:

### Environmental:

- Climate change mitigation
- Climate change adaptation
- Water
- Biodiversity

### Social:

- Health & safety
- Gender diversity
- Financial inclusion
- Food security
- Clean water

No reference benchmark has been designated for the purpose of attaining the environmental or social characteristics promoted by the Fund.

Sustainability indicators measure how the environmental or social characteristics promoted by the financial product are attained.

Principal adverse impacts are the most significant negative impacts of investment decisions on sustainability factors relating to environmental, social and employee matters, respect for human rights, anticorruption and antibribery matters.

What sustainability indicators are used to measure the attainment of each of the environmental or social characteristics promoted by this financial product?

The sustainability indicators used to measure the attainment of each of the environmental or social characteristics promoted by the Fund are:

- All Principal Adverse Impact (PAI) indicators which are material to the company being rated, specifically, PAI #1 (GHG Emissions), PAI #2 (Carbon Footprint), PAI #3 (GHG Intensity), PAI #6 (Water Usage and Recycling), PAI #10 (Violations of UN Global Compact and OECD Guidelines), PAI #13 (Board Gender Diversity) and PAI #14 (Exposure to Controversial Weapons);
- Potfolio exposure to companies that have set, and have committed to set, science-based targets for greenhouse gas emissions reductions.
- The proportion of the Fund held in sustainable investments as defined under the Investment Manager's proprietary sustainable investments methodology which includes alignment with the United Nations Sustainable Development Goals ("SDGs") and consideration of Do No Significant Harm (DNSH).
- What are the objectives of the sustainable investments that the financial product partially intends to make and how does the sustainable investment contribute to such objectives?

The sustainable investments made by the Fund are in equity securities issued by companies contributing to one or more of the following:

- through their products and services, to any one or more of the environmental or social objectives
  of the SDGs and their underlying targets and indicators determined through the Investment
  Manager's assessment for contribution and/or
- GHG intensity and emissions reduction targets across a firm's economic activities determined through a third party verified decarbonization target aligned to the Paris Agreement. Issuers are monitored for progress against targets through our engagement process.

In addition to contributing to one of the environmental or social objectives listed above, companies must go through a proprietary good governance evaluation and must pass the DNSH criteria as further detailed below.

How do the sustainable investments that the financial product partially intends to make, not cause significant harm to any environmental or social sustainable investment objective?

The Investment Manager uses a combination of

- third-party severe risk controversy scores
- third-party global norms-based screening including UN Global Compact (UNGC) compliance
- PAI consideration\*

\*The PAIs taken into consideration are dependent on the Investment Manager's proprietary ESG materiality assessment by sub-sector which is applied during its ESG rating process or on data availability.

How have the indicators for adverse impacts on sustainability factors been taken into account?

PAIs which are material to the company being rated are considered as part of the Investment Manager's ESG rating, which is applied as part of the security selection process, as further detailed below.

PAIs are also considered in the context of identifying sustainable investments or where improvements in sustainability profile are needed.

— How are the sustainable investments aligned with the OECD Guidelines for Multinational Enterprises and the UN Guiding Principles on Business and Human Rights? Details:

The Investment Manager supports the principles of the UNGC. Therefore, the Fund does not invest in companies that have been indentified by the Investment Manager, on a best efforts basis, as companies that violate any of the ten principles in each of the four areas (human rights, labor, environment, and anti-corruption) of the UNGC.

The Investment Manager uses a third-party data provider to monitor compliance with UNGC principles. In instances where there are discrepancies or disagreements between the Investment Manager's research and the provider's assessment of a specific controversy, the Investment Manager, along with the compliance team and the sector or portfolio analyst, will engage the company on the issue. If the Investment Manager reaches consensus that the company has taken the necessary steps to address the controversy, or has effectively remediated the issue, the Investment Manager must provide a detailed explanation for why the company can continue to be invested in.

To ensure sustainable investments are aligned with the OECD guidelines, the Investment Manager uses a third-party provider to monitor compliance and potential violations.

The EU Taxonomy sets out a "do not significant harm" principle by which Taxonomy-aligned investments should not significantly harm EU Taxonomy objectives and is accompanied by specific Union criteria.

The "do no significant harm" principle applies only to those investments underlying the financial product that take into account the Union criteria for environmentally sustainable economic activities. The investments underlying the remaining portion of this financial product do not take into account the Union criteria for environmentally sustainable economic activities.

Any other sustainable investments must also not significantly harm any environmental or social objectives.



## Does this financial product consider principal adverse impacts on sustainability factors?

X Yes, all principal adverse impacts ("PAIs") which are material to the, investee, company being rated are considered as part of the Investment Manager's ESG rating which is applied as part of the security selection process, specifically:

### PAI #1 (GHG Emissions), PAI #2 (Carbon Footprint), PAI #3 (GHG Intensity)

- The Investment Manager assesses the specific climate-related risks and opportunities faced by individual companies as part of its stock selection process, which integrates these considerations, among other environmental, social and governance considerations;
- While the Investment Manager assesses each sector on a specific set of criteria that is
  pertinent to its business operations, the assessment generally includes careful
  consideration of climate-related factors such as: the regulatory/policy environment; the
  geographic location of assets and operations; the ability to pass on costs to customers;

technology alternatives and advancements; changing customer preferences; commodity prices; future capital expenditure and R&D plans; long-term business strategy; overall quality of the management team; and other factors; and

• The Investment Manager uses MSCI Carbon Portfolio Analytics to assess exposure to companies with fossil fuel reserves. The Investment Manager conducts carbon intensity analysis on the firm's investments in aggregate to understand the carbon intensity of the firm's total assets relative to the global equity markets. The Investment Manager can also conduct analysis on carbon intensity at the portfolio level.

### PAI #10 (Violation of UNGC / OECD Guidelines)

 Please refer to "How are the sustainable investments aligned with the OECD Guidelines for Multinational Enterprises and the UN Guiding Principles on Business and Human Rights?".

### PAI #13 (Board gender diversity)

• The Investment Manager uses third-party data for board gender diversity monitoring. Further, the Investment Manager has a provision in its Proxy Voting Policy to vote against the nominating committee members and chair if the company does not have at least one female board director. The Investment Manager also has Diversity, Equality and Inclusion as a component of its ESG analysis and rating, as well as a firm-wide theme for company engagement.

### PAI #14 (Exposure to controversial weapons)

• The Fund does not invest in companies that generate any of their turnover from the production and/or distribution of controversial weapons (i.e., antipersonnel mines, nuclear weaponry, biological & chemical weaponry, and cluster munitions).





### What investment strategy does this financial product follow?

The Fund's investment objective is to generate long-term capital appreciation. The Fund will be invested principally in equity securities of global companies, which the Investment Manager believes are undervalued, and are improving on environmental, social and governance ("ESG") measures through transforming their own products and services or enabling other entities to advance ESG objectives.

The Fund invests at least 80% of its Net Asset Value in equity securities that are listed or traded on Regulated Markets located anywhere in the world.

Up to 25% of the Fund's Net Asset Value may be invested in equity securities of issuers located in Emerging Market Countries (including China).

A maximum of 10% of the Fund's Net Asset Value may be invested in units or shares of other collective investment schemes within the meaning of Regulation 68(1)(e) of the UCITS Regulations, and such investments will be for the purposes of gaining exposure to the types of instruments described herein or otherwise to pursue the investment objective and policies of the Fund. No more than 5% of the Fund's Net Asset Value will be invested in warrants, including in circumstances where the equity security underlying the warrant and/or the warrant itself is viewed as undervalued by the Investment Manager or in circumstances where the Fund may receive a warrant as a distribution in respect of an equity security.. To manage capital flows, the Fund may hold cash, cash equivalents or invest in Money Market Instruments.

The Fund may also invest in certain types of derivatives, as described in the section entitled "Investment Techniques and Instruments and Financial Derivative Instruments" in the Base Prospectus, for investment and efficient portfolio management purposes. The Fund may invest in options, futures and forward

The investment strategy guides investment decisions based on factors such as investment objectives and risk tolerance. currency exchange contracts including non-deliverable forward contracts. The Fund may be leveraged to up to 50% of its Net Asset Value as a result of its use of derivatives.

A minimum of 90% of the Fund's net assets are tracked and monitored for environmental and social factor deterioration or improvements.

The Investment Manager takes a concentrated approach and follows a value discipline in selecting securities, and therefore seeks to purchase securities at large discounts to the Investment Manager's assessment of their intrinsic value. The Investment Manager takes a long-term approach to investing, generally characterised by long holding periods and low portfolio turnover.

A minimum of 90% of the Fund's net assets are tracked and monitored for environmental and social factor deterioration or improvements.

In selecting securities for investment by the Fund, the Investment Manager uses a proprietary research and engagement process to determine a company's profile on ESG issues. This includes generating an ESG rating, based on industry relative performance on key ESG issues such as health & safety, gender diversity, climate risk, corporate governance risk, data security. There are four rating levels: AAA, AA, A & B.

This proprietary research identifies any material weakness in a company's ESG characteristics and assesses the potential for improvement. The Fund will use KPIs to measure companies' progress in addressing identified ESG weaknesses. The Investment Manager will divest from a position if progress is not measured by the relevant KPIs, reflected in company policies/decisions, or disclosed during engagements over a period of three years. Further, companies that materially regress relative to stated goals, will be removed from the Fund. The Investment Manager considers regression to be material when it is significant enough to make the stated goals unachievable for the Company during the targeted time frame.

The Investment Manager engages with portfolio companies on ESG matters to improve the Investment Manager's understanding of a business and its potential for long-term success. The Investment Manager can also achieve positive impact when its engagements with companies contribute to their improved performance on ESG issues. Engagement on ESG issues is mandatory for portfolio companies with a proprietary ESG rating of "B". If this engagement does not result in the necessary level of progress, defined as improvement of pre-established KPIs or progress towards publicly stated target, over a three-year time horizon, companies not meeting agreed expectations will be removed from the Fund.

The Investment Manager applies a sustainability research process in considering ESG factors, including:

- Environmental factors such as a company's environmental practices, GHG emissions and energy efficiency initiatives;
- Social factors such as a company's approach to community relations, occupational safety and health, and reliability and pricing of services; and
- Governance factors such as the governance structure of the company, management incentives, and
  our alignment (as a minority shareholder) with the management, board and other major
  shareholders of the company.

The Investment Manager proceeds with a formal review of alleged violations of the UNGC, international norms on human rights, labour rights, environment standards and anti-corruption statutes, which are identified on a best efforts basis. The severity of the violation, response, frequency and nature of the involvement are considered when deciding appropriate actions. Actions may include internal ESG rating downgrade, targeted engagement seeking progress on the issue cited, or divestment. Further, the Investment Manager's compliance team maintains a list of UNGC violators of the MSCI universe and monitors the list on an ongoing basis.

What are the binding elements of the investment strategy used to select the investments to attain each of the environmental or social characteristics promoted by this financial product?

### The Fund will not invest in:

- companies that generate 10% or more of their turnover from the production and/or distribution of conventional weapons and companies that generate any turnover from (a) banned weapons according to (i) The Convention of the Prohibition of the Use, Stockpiling, Production and Transfer of Anti-Personnel Mines and on their Destruction and (ii) The Convention on the Prohibition of Cluster Munitions and (b) weapons classed as either B- or C- weapons pursuant to the United Nations Biological Weapons Convention and the United Nations Chemical Weapons Convention respectively; or
- companies that are involved in the following products and services, but may invest in companies that indirectly generate 5% or less of their revenues from such products and services.:
- o tobacco
- pornography
- gambling

### Additionally:

- No more than 10% of the Fund's portfolio can be in B-rated companies per the Investment Manager's proprietary ESG rating system.
- The Investment Manager will engage on ESG issues with all portfolio companies with a
  proprietary ESG rating of "B". If this engagement does not result in the necessary level of
  progress over a three-year time horizon, companies not meeting agreed expectations will
  be removed from the Fund.
- The Fund does not invest in companies that violate one or several of the ten principles under the four areas covered by UNGC (human rights, labour, environment and anticorruption).
- The Fund will maintain a proportion of sustainable investment above the minimum specified (10%).
- The Investment Manager applies its ESG process to 100% of the Fund's equity security holdings, excluding cash holdings. Accordingly, a minimum of 90% of the Fund's net assets are tracked and monitored for environmental and social factor deterioration or improvements.
- What is the committed minimum rate to reduce the scope of the investments considered prior to the application of that investment strategy?

There is no committed minimum rate to reduce the scope of the investments considered prior to the application of the investment strategy

What is the policy to assess good governance practices of the investee companies?

The Investment Manager includes the evaluation of governance practices in its proprietary ESG ratings system. Governance factors include independence of the board, executive compensation, board diversity, capital allocation, etc..

# employee relations, remuneration of staff and tax compliance.

**Good governance** 

sound management

practices include

structures,



### What is the asset allocation planned for this financial product?

The Investment Manager employs a binding proprietary ESG methodology which is applied to at least 90% of the Fund's portfolio, which is aligned with the Environmental and/or Social characteristics promoted by the Fund.

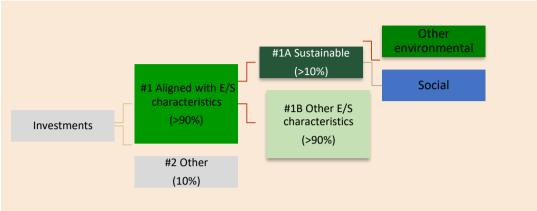
The remaining portion (<10%) of the portfolio is not aligned with the promoted characteristics and consists primarly of liquid assets.

Asset allocation describes the share of investments in specific assets.

Taxonomy-aligned activities are expressed as a share of: turnover reflecting the share of revenue from green activities of investee companies capital expenditure (CapEx) showing the green investments made by investee companies, e.g. for a transition to a green economy. operational expenditure (OpEx) reflecting green operational activities of investee

companies.

Out of the Fund's portfolio segment which is aligned with the promoted environmental and/or social characteristics, the Fund undertakes a further commitment to invest a minimum of 10% of its portfolio to sustainable investments, with the portion of investments aligned with environmental and/or social characteristics



- **#1** Aligned with E/S characteristics includes the investments of the financial product used to attain the environmental or social characteristics promoted by the financial product.
- **#2** Other includes the remaining investments of the financial product which are neither aligned with the environmental or social characteristics, nor are qualified as sustainable investments.

The category #1 Aligned with E/S characteristics covers:

- The sub-category **#1A Sustainable** covers sustainable investments with environmental or social objectives.

How does the use of derivatives attain the environmental or social characteristics promoted by the financial product?

The Fund may invest in certain types of derivatives for investment purposes or efficient portfolio management purposes, but these do not attain the environmental or social characteristics of the Fund.



To what minimum extent are sustainable investments with an environmental objective aligned with the EU Taxonomy?

The Fund does not invest in sustainable investments with an environmental objective aligned with the EU Taxonomy.

Does the financial product invest in fossil gas and/or nuclear energy related activities that comply with the EU Taxonomy<sup>203</sup>?



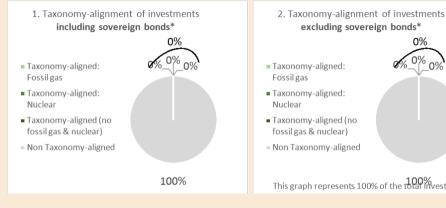
<sup>&</sup>lt;sup>203</sup> Fossil gas and/or nuclear related activities will only comply with the EU Taxonomy where they contribute to limiting climate change ("climate change mitigation") and do not significantly harm any EU Taxonomy objective - see explanatory note in the left hand margin. The full criteria for fossil gas and nuclear energy economic activities that comply with the EU Taxonomy are laid down in Commission Delegated Regulation (EU) 2022/1214.

To comply with the EU Taxonomy, the criteria for fossil gas include limitations on emissions and switching to renewable power or low-carbon fuels by the end of 2035. For nuclear energy, the criteria include comprehensive safety and waste management rules.

**Enabling activities** directly enable other activities to make a substantial contribution to an environmental objective.

**Transitional** activities are activities for which low-carbon alternatives are not yet available and among others have greenhouse gas emission levels corresponding to the hest performance.

The two graphs below show in green the minimum percentage of investments that are aligned with the EU Taxonomy. As there is no appropriate methodology to determine the Taxonomy-alignment of sovereign bonds\*, the first graph shows the Taxonomy alignment in relation to all the investments of the financial product including sovereign bonds, while the second graph shows the Taxonomy alignment only in relation to the investments of the financial product other than sovereign bonds.



excluding sovereign bonds\* Taxonomy-aligned: Fossil gas ■ Taxonomy-aligned: Nuclear Taxonomy-aligned (no fossil gas & nuclear) Non Taxonomy-aligned This graph represents 100% of the total investments.

- \* For the purpose of these graphs, 'sovereign bonds' consist of all sovereign exposures
- What is the minimum share of investments in transitional and enabling activities? The Fund does not invest in transitional and enabling activities.



sustainable investments with an environmental objective that do not take into account the criteria for environmentally sustainable economic activities under the EU Taxonomy.



### What is the minimum share of sustainable investments with an environmental objective that are not aligned with the EU Taxonomy?

1%. The minimum commitment to sustainable investments is 10% which can be achieved by a range of permutations, for example 1% in sustainable investments with an environmental objective not aligned with the EU Taxonomy and 9% in socially sustainable investments or vice versa.



### What is the minimum share of socially sustainable investments?

1%. The minimum commitment to sustainable investments is 10% which can be achieved by a range of permutations, for example 1% in sustainable investments with an environmental objective not aligned with the EU Taxonomy and 9% in socially sustainable investments or vice versa.



### What investments are included under "#2 Other", what is their purpose and are there any minimum environmental or social safeguards?

#2 "Other" includes cash and other liquidity instruments for which there are no minimum environmental or social safeguards



Reference benchmarks are indexes to measure whether the financial product attains the environmental or social characteristics that they promote. Is a specific index designated as a reference benchmark to determine whether this financial product is aligned with the environmental and/or social characteristics that it promotes?

No

How is the reference benchmark continuously aligned with each of the environmental or social characteristics promoted by the financial product?

N/A

How is the alignment of the investment strategy with the methodology of the index ensured on a continuous basis?

N/A

How does the designated index differ from a relevant broad market index?

N/A

Where can the methodology used for the calculation of the designated index be found?

N/A



Where can I find more product specific information online?

More product-specific information can be found on the website: <a href="https://www.franklintempleton.ie/38501">www.franklintempleton.ie/38501</a>

## Fund Supplement for the FTGF ClearBridge Global Infrastructure Income Fund

This Supplement is dated 28 April 2023.

This Supplement contains information specific to the FTGF ClearBridge Global Infrastructure Income Fund (the "Fund"), a sub-fund of Franklin Templeton Global Funds plc. The Company is an umbrella fund with segregated liability between sub-funds. This Supplement forms part of and should be read in conjunction with the latest Base Prospectus.

Prospective investors should refer to the annex to this Supplement regarding the Fund's environmental and / or social characteristics.

**INVESTMENT OBJECTIVE AND POLICIES:** The Fund's investment objective is to provide income comprised of dividends and interest whilst also achieving long-term capital growth.

The Fund will invest at least 80% of its Net Asset Value in infrastructure companies via equity and equity-related securities listed or traded on Regulated Markets in the G7 countries of the United States, United Kingdom, Japan, Germany, France, Italy and Canada, and equity and equity-related securities listed or traded on Regulated Markets of other developed countries and Emerging Market Countries (the latter up to 20% of the Fund's Net Asset Value). The equity and equity-related securities in which the Fund may invest includes common stock, preferred stock, depositary receipts, rights, warrants and participation notes of infrastructure companies. Participation notes typically will be used only where direct access to equities in a particular market is limited or delayed, which may include, for example, India.

The Fund will invest in infrastructure assets that possess common investment features. Generally this will result in investment in the following sectors:

- utilities (which may include electric, gas and water utilities and companies with similar characteristics);
- transport (which may include toll roads, bridges, tunnels, rail infrastructure, airports, ports and companies with similar characteristics);
- communications (satellite, wireless tower and other communication network related companies); and
- community and social infrastructure (which may include education, public housing, prison, stadia and related facilities and infrastructure).

The Investment Manager will seek to achieve the investment objective by constructing an investable universe of approximately 175 infrastructure companies that: (1) have a long life span (generally infrastructure assets are built and expected to last 40 years or more); (2) offer predictable cash flows because of the long-term nature of their contracts and the fact that fees or rents payable to such companies are typically dictated or constrained by regulation; (3) have low earnings volatility; (4) benefit from inflation protection of cash flows or assets; and (5) operate in the infrastructure sector where competition is limited due to high barriers to entry. The Investment Manager researches these companies and the specific business environments in which they operate. An important part of the research is meeting with the management of the companies and making contact with governments, regulators, suppliers, competitors and other industry stakeholders. The Investment Manager uses a bottom-up approach in selecting investments and performs financial modelling of each company, which analyses how the company is likely to perform in different economic scenarios. The Investment Manager also forecasts macroeconomic development, and this helps identify sectors and regions that may be more attractive for investment. Such macroeconomic forecasts may also result in the Investment Manager deciding to keep companies in the Fund's portfolio that are less attractive fundamentally but are located in a region or sector where the macroeconomic forecast is positive.

**ENVIRONMENTAL, SOCIAL AND GOVERNANCE FACTORS:** For this Fund, environmental, social and governance ("ESG") risks and opportunities, to the extent possible, are considered in two major ways. Firstly, in the assessment of cash flows forecasted by the Investment Manager in respect of eligible investee companies as part of a fundamental security valuation, that is to say, based on ESG factors, the forecasted cash flows are adjusted higher or lower. Secondly, if the ESG factors cannot be captured in these forecasted cash flows they are instead captured through an adjustment to the required return, or hurdle rate, of the investment. In these circumstances, the relevant ESG factors, and company management of those factors, are assessed via a proprietary scorecard by the relevant analyst which in turn leads to an adjustment made to the required return, or hurdle rate, applied to each prospective investment.

As a result of the integrated approach to ESG, the Investment Manager applies its ESG process to at least 90% of the portfolio of the Fund. The Fund will maintain a portfolio ESG rating higher than that of the Fund's investment universe.

The Investment Manager applies a sustainability research process in considering ESG factors, including:

- Environmental factors such as a company's environmental practices, greenhouse gas emissions and energy efficiency initiatives
- Social factors such as a company's approach to community relations, occupational safety and health, and reliability and pricing of services
- Governance factors such as the governance structure of the company, management incentives, and our alignment (as a minority shareholder) with the management, board and other major shareholders of the company

Consistent with the Fund's valuation approach, which assumes a holding period of five years, sustainability is scored using an ESG score both at the present time, based on current processes, policies and behaviour, and in terms of an expected ESG score in five years, based on management targets and policies. This enables the team to identify companies whose sustainability practices are expected to improve.

The ESG scores are compared on a relative basis for the companies. The companies in the top quartile of are rewarded with a reduction in the required return, or hurdle rate, on a sliding scale. The bottom three-quartiles, based on the ESG scores, are penalised through an increase to the required return, or hurdle rate, on a sliding scale.

When constructing the Investment Manager's proprietary universes, approximately 600 companies are scored for liquidity, infrastructure exposure and infrastructure quality. Once the liquidity analysis has reduced this universe by around 50%, approximately 10% of the remaining companies are excluded due to a low infrastructure exposure where companies with unacceptable exposure to non-infrastructure activities (for example mining, tobacco, gambling, explosives and alcohol) are excluded. A further 20% of companies are excluded due to weak infrastructure quality. The causes of low infrastructure quality are varied, but include a range of factors relating to business model, market structure, as well as ESG factors. Examples would include the exclusion of companies with direct commodity dependence or those which scored poorly regarding legal, political and regulatory environments or specific weather dependence.

In addition, the Fund will not invest in:

- Companies that derive more than 10% of their revenue from the extraction or production of fossil fuels.
- Companies that generate 10% or more of their turnover from the production and/or distribution
  of weapons and companies that generate any turnover from (a) banned weapons according to
  (i) The Convention of the Prohibition of the Use, Stockpiling, Production and Transfer of AntiPersonnel Mines and on their Destruction and (ii) The Convention on the Prohibition of Cluster
  Munitions and (b) weapons classed as either B- or C- weapons pursuant to the United Nations
  Biological Weapons Convention and the United Nations Chemical Weapons Convention
  respectively.
- Companies that generate 5% or more of their revenues from tobacco.

On a best effort basis, the Investment Manager proceeds with a formal review of alleged violations of UN Global Compact Principles<sup>204</sup>, international norms on human rights, labour rights, environment standards and anti-corruption statutes. The severity of the violation, response, frequency and nature of the involvement are considered when deciding appropriate action.

TAXONOMY REGULATION: The Fund promotes environmental characteristics and is classified as an Article 8 pursuant to the Sustainable Finance Disclosure Regulation ((EU) 2019/2088).

The investments underlying the Fund do not take into account the EU criteria for environmentally sustainable economic activities, including enabling or transitional activities, within the meaning of the Taxonomy Regulation at this time and, therefore, there may be zero investments whose economic activities qualify as environmentally sustainable economic activities under the Taxonomy Regulation. However, in line with its ESG methodology, the Fund may hold investments that seek to contribute to climate change mitigation and climate change adaptation.

Investors should note that the "do no significant harm" principle under Taxonomy Regulation applies only to those investments underlying the Fund that take into account the EU criteria for environmentally sustainable economic activities. The investments underlying the remaining portion of the Fund do not take into account the EU criteria for environmentally sustainable economic activities under the Taxonomy Regulation.

To pursue its investment objective and policies, the Fund invests in those companies that the Investment Manager deems to offer over a 5-year holding period the most attractive returns, comprised of regular and consistent income from dividends and interest, plus capital growth, against those companies' specific risks. As a guideline, the Fund will usually hold between 30 and 60 different investments.

The Fund may invest in American and global depositary receipts (ADRs / GDRs) of companies which are listed or traded on a Regulated Market as set out in Schedule III of the Base Prospectus.

The Fund may invest up to 20% of its Net Asset Value in REITs. Any REIT in which the Fund will invest shall be listed or traded on a Regulated Market. The Fund may invest up to 10% of its Net Asset Value in units or shares of other open-ended UCITS or other collective investment schemes within the meaning of Regulation 68(1)(e) of the UCITS Regulations, provided the investment policies and liquidity provisions of these collective investment schemes are consistent with those of the Fund.

The Fund may use certain types of financial derivative instruments as described in the "Investment Techniques and Instruments and Financial Derivative Instruments" section of this Prospectus, whether for investment purposes or efficient portfolio management purposes, including futures providing exposure to equity and equity-related securities and financial indices meeting the eligibility requirements of the Central Bank and providing exposure to infrastructure assets, currency swaps, rights and warrants, participation notes and forward currency exchange contracts. The Fund may be leveraged to up to 100% of its Net Asset Value as a result of its use of derivative instruments. The Investment Manager will use the commitment approach to measure the Fund's leverage. The Fund will not hold short positions on individual securities. The participation notes in which the Fund may invest may contain embedded derivatives and/or leverage. The Fund may be leveraged as a result, subject to the overall leverage limits set forth above. Financial derivative instruments may be used to gain or hedge exposure to assets more quickly, or for a shorter time period, than if the asset were purchased or sold directly, and sometimes financial derivative instruments provide a more cost-effective way to access certain assets in a particular jurisdiction.

Assets of the Fund may be denominated in currencies other than the Base Currency. As a result, the Fund may be exposed to currency risk due to fluctuations in the exchange rate between such currencies and the Base Currency. The Investment Manager may or may not seek to mitigate this risk through the

sustainability and stakeholders can view it on a participating company's profile page.

<sup>&</sup>lt;sup>204</sup> The UN Global Compact is a corporate sustainability initiative and requires participating companies to produce an annual Communication on Progress ("COP") that details their work to embed the Ten Principles (the Ten following link: https://www.unglobalcompact.org/what-ismay be accessed using the gc/mission/principles) into their strategies and operations, as well as efforts to support the societal priorities of labour, environment, human rights and anti-corruption. The COP is a visible expression of commitment to

use of various hedging strategies using financial derivative instruments. More information concerning such currency hedging strategies and the risks associated therewith are set forth in the "Investment Techniques and Instruments and Financial Derivative Instruments" and "Risk Factors" sections in the Base Prospectus.

The Fund may use defensive measures, on a temporary and exceptional basis, when the Investment Manager deems it to be in the best interests of Shareholders. When using defensive measures, the Fund may not adhere to the investment policies set out above. For more information, please refer to the "Use of Temporary Defensive Measures" section of the Base Prospectus.

Investors' attention is drawn to the section entitled "Further Information on the Securities in Which the Funds May Invest" in the Base Prospectus.

The Fund is not a complete investment programme, and there can be no assurances it will achieve its objective.

**BENCHMARK:** The Fund's benchmark index is the OECD G7 Inflation Index +5.5% (the "Benchmark"). The Fund is actively managed. The Investment Manager uses the Benchmark as its target return for the Fund – over the long term the Investment Manager seeks to provide an average annual return of the OECD G7 Inflation Index (which return will vary over time) plus 5.5% (gross of fees). "OECD G7" refers to the following countries: Canada, France, Germany, Italy, Japan, the UK and the US. There is no guarantee that the Investment Manager will meet its target, and the target does not take into account the fees charged, which will reduce the Fund's return. The Benchmark does not constrain the Investment Manager's management of the Fund.

**FUND CATEGORY:** Equity Income Fund

**PROFILE OF A TYPICAL INVESTOR:** The Fund may suit investors who are seeking income comprised of dividends and interest, as well as long-term capital growth, and who are willing to accept fluctuations (sometimes significant) in the Net Asset Value per share during the short term.

### **PRIMARY RISKS:** The Fund's primary risks are:

- Equity Risks
- Risks of Emerging Markets
- Concentration Risk
- Currency Risks
- Derivatives Risks
- · Custody and Settlement Risks
- Infrastructure Risks
- Sustainability Risk

**DERIVATIVE RISK MEASUREMENT METHODOLOGY:** Commitment approach.

INVESTMENT MANAGER: ClearBridge Investments (North America) Pty Limited.

BASE CURRENCY OF FUND: US Dollar.

### KEY INFORMATION FOR BUYING, SELLING AND EXCHANGING SHARES: 205

Dealing Deadline: 4.00 pm in New York (Eastern Time) in the United States on the relevant

Dealing Day.

**Valuation Point:** 4.00 pm in New York (Eastern Time) in the United States.

**Settlement:** Three Business Days after the relevant Dealing Day for Share subscriptions.

Three Business Days from receipt by the Administrator of correct redemption

documentation for Share redemptions.

Business Day: A day on which the New York Stock Exchange is open for normal business or

any such other day as the Directors may determine and notify in advance to

Shareholders.

**Share Class Types:** See Summary of Shares table on the following page.

**Fees & Expenses:** See Summary of Shares table on the following page.

<sup>205</sup> See the Base Prospectus for more detailed information.

### **SUMMARY OF SHARES:**

|  | Class A   | Class B   | Class C      | Class E     | Class F    | Class R      | Class T      | Class U     | Class X                   | Premier Class | S Class                 | LM Clas |
|--|---|---|--------------|-------------|------------|--------------|--------------|-------------|---------------------------|---------------|-------------------------|---------|
| Accumulating<br>Share Classes                                    | Yes   | Yes   | Yes          | Yes         | Yes        | Yes          | Yes          | Yes         | Yes                       | Yes           | Yes                     | Yes     |
| Distributing<br>Share Classes<br>(other than Plus<br>€ and Plus) | Yes   | Yes   | Yes          | Yes         | Yes        | Yes          | Yes          | Yes         | Yes                       | Yes           | Yes                     | Yes     |
| Frequency of Dividend Declarations                               | Daily, monthly, quarterly, semi-annually and annually.  |   |              |             |            |              |              |             |                           |               |                         |         |
| Distributing Plus<br>(e) Share<br>Classes                        | Yes   | No  | No           | Yes         | Yes        | Yes          | Yes          | Yes         | Yes                       | Yes           | Yes                     | Yes     |
| Distributing Plus<br>Share Classes                               | Yes   | No  | No           | Yes         | Yes        | Yes          | Yes          | Yes         | Yes                       | Yes           | Yes                     | Yes     |
| Frequency of Dividend Declarations                               |   | Monthly, quarterly, semi-annually and annually. |              |             |            |              |              |             |                           |               |                         |         |
| FEES & EXPENSE   | ES  |   |              |             |            |              |              |             |                           |               |                         |         |
| Initial Sales<br>Charge  | 5.00%   | None  | None         | 2.50%       | None       | None         | None         | None        | None                      | None          | None                    | None    |
| Contingent<br>Deferred Sales<br>Charges                          | None  | 5.00%   | 1.00%        | None        | None       | None         | 3.00%        | None        | None                      | None          | None                    | None    |
| Annual<br>Management<br>Fee                                      | 1.50%   | 2.00%   | 2.00%        | 2.25%       | 1.25%      | 1.00%        | 1.50%        | 0.60%       | 0.75%                     | 0.75%         | 0.40%                   | None    |
| Annual<br>Shareholder<br>Services Fee                            | 0.35%   | 0.35%   | 0.35%        | 0.35%       | None       | 0.35%        | 0.35%        | None        | 0.35%                     | None          | None                    | None    |
| Annual<br>Supplemental<br>Distribution Fee                       | None  | None  | None         | None        | None       | None         | 1.00%        | None        | None                      | None          | None                    | None    |
| Annual<br>Administration<br>and Depositary<br>Fee                | 0.15%   | 0.15%   | 0.15%        | 0.15%       | 0.15%      | 0.15%        | 0.15%        | 0.15%       | 0.15%                     | 0.15%         | 0.15%                   | 0.15%   |
| OTHER INFORMA  | TION  |   |              |             |            |              |              |             |                           |               |                         | l<br>I  |
| Currency<br>Denominations  | US Dollars (US\$); Euro (€); Pound Sterling (GBP); Singapore Dollars (SGD); Australian Dollars (AUD); Swiss Francs (CHF) Japanese Yen (JPY); Norwegian Kroner (NOK); Swedish Kronor (SEK); Hong Kong Dollars (HKD); Canadian Dollars (CAD) offshore Chinese renminbi (CNH); Brazilian Real (BRL); New Zealand Dollars (NZD); Korean Won (KRW); Polish Zloty (PLN) Hungarian Forint (HUF); Czech Koruna (CZK).  Share classes in the currencies other than the Base Currency are available in unhedged or hedged versions. Some share class letter types are not available in every currency variation – see Schedule IX of the Base Prospectus for details. |   |              |             |            |              |              |             |                           |               | rs (CAD);<br>oty (PLN); |         |
| Minimum<br>Subscription<br>Amounts                               | Please re   | efer to Sche                                    | edule IX of  | the Base P  | rospectus. |              |              |             |                           |               |                         |         |
| Share Class<br>Eligibility &<br>Restrictions                     | Please re   | efer to Sche                                    | edule V of t | he Base Pr  | ospectus.  |              |              |             |                           |               |                         |         |
| Initial Offer<br>Period  | shall end   |   | m New Yo     | rk (Easterr | n Time) on | 21 August    |              |             | 0 am (Irish<br>date as th |               |                         |         |
| Initial Offer<br>Price   |   | efer to the s                                   |              | he Base Pr  | ospectus e | entitled "Ad | ministration | n of the Co | mpany – N                 | linimum Su    | ubscription             | Amounts |

Product name: FTGF ClearBridge Global Infrastructure Income Fund

Legal entity identifier: 54930016JDVIT9OWQK33

### Environmental and/or social characteristics

| investment means   |  |   |    |  |  |  |  |  |  |
|--|--|---|----|--|--|--|--|--|--|
| an investment in an  | Does this financial product have a sustainable investment objective? |   |    |  |  |  |  |  |  |
| economic activity that contributes to  | ••   | Yes   | •• | <b>≭</b> No  |  |  |  |  |  |
| an environmental or social objective, provided that the envestment does not significantly harm any environmental or social objective and that the envestee companies follow good governance practices. | sust   | ill make a minimum of cainable investments with an ironmental objective:%  in economic activities that qualify as environmentally sustainable under the EU Taxonomy | X  | It promotes Environmental/Social (E/S) characteristics and while it does not have as its objective a sustainable investment, it will have a minimum proportion of 15% of sustainable investments  with an environmental objective in economic activities that qualify as environmentally sustainable under |  |  |  |  |  |
| The EU Taxonomy is a classification system laid down in Regulation (EU) 2020/852, establishing a list of environmentally sustainable   |  | in economic activities that<br>do not qualify as<br>environmentally<br>sustainable under the EU<br>Taxonomy   |    | with an environmental objective in economic activities that do not qualify as environmentally sustainable under the EU Taxonomy with a social objective  |  |  |  |  |  |
| economic activities.   | It w   | ill make a minimum of   |    | It promotes E/S characteristics, but will not  |  |  |  |  |  |

### What environmental and/or social characteristics are promoted by this financial product?

make any sustainable investments

The Fund promotes positive impact with respect to:

Climate change mitigation;

sustainable investments with a

social objective: %

- Climate change adaptation; and/or
- Social impact.

The promotion of a positive impact in these areas results in the Fund promoting the following environmental and/or social characteristics:

- investments that support the transition to a low carbon economy, either through direct reduction in emissions, enabling of lower emission alternatives or the provision of lower emissions substitute products or services such as rail transport versus air or road alternatives;
- infrastructure investments supporting adaptation to climate change;
- infrastructure that supports social impact, such as provision of fair access to essential services, for example access to water, energy and communications; and
- compliance with the UN Global Compact (UNGC) principles.

That Regulation does

not lay down a list of

socially sustainable economic activities.

investments with an environmental

objective might be aligned with the

Taxonomy or not.

Sustainable

Sustainable



Sustainability indicators measure how the environmental or social characteristics promoted by the financial product are attained.

No reference benchmark has been designated for the purpose of attaining the environmental or social characteristics promoted by the Fund.

What sustainability indicators are used to measure the attainment of each of the environmental or social characteristics promoted by this financial product?

The sustainability indicators used to measure the attainment of each environmental or social characteristic promoted by the Fund are:

- o the proportion of the Fund held in sustainable investments as defined by the Investment Manager's proprietary sustainable investments methodology; and
- the Fund's portfolio Environmental, Social and Governance (ESG) rating compared to the ESG rating of the investment universe;

The Fund's investment universe consists in the "investable universe", which includes approximately 160 stocks, reviewed quarterly and generally called the "Income Universe".

What are the objectives of the sustainable investments that the financial product partially intends to make and how does the sustainable investment contribute to such objectives?

Given the Fund's infrastructure mandate to invest in core infrastructure assets and the important role infrastructure plays in both the provision of essential services and energy transition, the Fund will hold investments that contribute to sustainable objectives relating to climate change mitigation and/or adaptation objectives, as well as making a positive social contribution.

In practice, this is likely to result in the inclusion of companies with activities in, but not limited to, renewable energy and electricity grids that support the integration of renewable electricity, water utilities, rail transportation and communications. In general, these investments support climate change mitigation via the transition to a lower carbon economy as well as positive impacts to climate change adaptation and social objectives via fair access to essential services, with renewable energy being a well-known example. Additionally, other non-generation activities, such as rail transportation, can facilitate lower carbon emissions when compared to traditional truck or air transportation alternatives.

To achieve these objectives, the Investment Manager targets improving greenhouse gas (GHG) intensity and emissions reduction targets, engaging with companies where necessary to encourage them to align their business models, set emission reduction targets and disclose their climate change strategies.

How do the sustainable investments that the financial product partially intends to make, not cause significant harm to any environmental or social sustainable investment objective?

During the process of integration of ESG analysis into its investment decision making as further detailed below, including the **construction** and the management of the portfolio, the Investment Manager utilises ESG ratings, proprietary ESG scores and other data, including all mandatory PAIs, to review if investments cause significant harm to any sustainable investment objective. The Investment Manager augments PAIs with a combination of third-party data and assessments to evaluate potential significant harm.

Further, the Investment Manager supplements this information with insights on a company's latest plans to mitigate any future potential harm. Finally, the Investment Manager excludes investment in certain sectors as outlined further below as part of its PAI consideration and ensure no significant harm.

How have the indicators for adverse impacts on sustainability factors been taken into account?

The Investment Manager's investment process integrates ESG via a bottom-up research-driven approach that utilises many data sources, including PAIs. The manner in which PAIs are considered and taken into account is set out in further detail below.

Principal adverse impacts are the most significant negative impacts of investment decisions on sustainability factors relating to environmental, social and employee matters, respect for human rights, anticorruption and antibribery matters.

How are the sustainable investments aligned with the OECD Guidelines for Multinational Enterprises and the UN Guiding Principles on Business and Human Rights? Details:

The Investment Manager supports the principles of the UNGC and so the Fund does not invest in companies that violate the ten principles in each of the four areas (human rights, labor, environment, and anti-corruption) of the UNGC.

The Investment Manager uses a third-party data provider for UNGC compliance monitoring, but in instances where there are discrepancies or disagreements between the Investment Manager and the provider's assessment on a specific controversy, the Investment Manager, along with the compliance team and members of the ESG team will engage the company on the issue. If the Investment Manager reaches consensus that the company has taken the necessary steps to address the controversy, or has effectively remediated the issue, the Investment Manager must provide a detailed explanation for why the company can continue to be owned.

To ensure sustainable investments are aligned with the OECD guidelines, the Investment Manager uses a third-party provider to monitor compliance and potential violations.

The EU Taxonomy sets out a "do not significant harm" principle by which Taxonomy-aligned investments should not significantly harm EU Taxonomy objectives and is accompanied by specific EU criteria.

The "do no significant harm" principle applies only to those investments underlying the financial product that take into account the EU criteria for environmentally sustainable economic activities. The investments underlying the remaining portion of this financial product do not take into account the EU criteria for environmentally sustainable economic activities.

Any other sustainable investments must also not significantly harm any environmental or social objectives.



## Does this financial product consider principal adverse impacts on sustainability factors?

Yes, PAIs are considered as part of the Investment Manager's broad ESG process as well as the consideration of the do no significant harm principle. The ESG processes as part of which PAIs are considered are: (i) the proprietary ESG score; (ii) controversy monitoring and ongoing engagement; and (iii) qualitative ESG considerations.

The following PAIs are considered:

### PAI #1 (GHG Emissions), PAI #2 (Carbon Footprint), PAI #3 (GHG Intensity) -

The Investment Manager assesses the specific climate-related risks and opportunities faced by individual companies as part of its bottom-up stock selection process, which integrates these, among other environmental, social and governance considerations. Each infrastructure sub-sector is assessed against a weighting of factors relevant to its business operations. Company management of GHG emissions, including credible reduction plans, is also considered as part of this process.

### PAI #5 (Share of non-renewable energy production)

The Investment Manager assesses energy generation mix as part of its bottom-up research assessment, particularly as it pertains to climate change and Net Zero goals.

### PAI #10 (Violations of UNGC / OECD Guidelines)

Please refer to "How are the sustainable investments aligned with the OECD Guidelines for Multinational Enterprises and the UN Guiding Principles on Business and Human Rights?".

### PAI #14 (Exposure to controversial weapons)

The Fund does not invest in companies companies that generate any turnover from (a) banned weapons according to (i) The Convention of the Prohibition of the Use, Stockpiling, Production and Transfer of Anti-Personnel Mines and on their Destruction and (ii) The Convention on the Prohibition of Cluster Munitions and (b) weapons classed as either B- or C- weapons pursuant to the United Nations Biological Weapons Convention and the United Nations Chemical Weapons Convention respectively.

### What investment strategy does this financial product follow?

The Fund's investment objective is to provide an income comprised of dividends and interest whilst also achieving long-term capital growth, from a portfolio of global infrastructure securities. Based on the key characteristics of infrastructure, the Investment Manager creates a proprietary investible universe from which companies are selected for investment by the Fund. Fundamental to the investment process is a strong understanding of risk, asset quality and expected returns. ESG is integrated and considered in all key elements of the investments process.

The specialist infrastructure investment team within the Investment Manager considers ESG factors to be important and understands that they have the potential to, at times, materially affect long-term performance. The Investment Manager's process involves promoting strong ESG integration via a 'Three Pillar Framework' approach and proprietary scorecard (from which the ESG score referred to below are derived). These processes combines input from the Investment Manager's in-depth sectors knowledge, communications with company management and non-executive directors as well as our network of industry experts, and various third-party sources, such as ESG risk provider Sustainalytics.

In this context, ESG risks and opportunities are considered in two ways:

- 3. in the assessment of cash flows forecasted by the Investment Manager in respect of eligible investee companies as part of a fundamental security valuation; that is to say, based on ESG factors, the forecasted cash flows are adjusted higher or lower; and
- 4. if the forecasted cash flows cannot capture the ESG factors they are instead captured through an adjustment to the investment's required return, or hurdle rate. In these circumstances, the relevant ESG factors, and company management of those factors, are assessed via a proprietary scorecard, which in turn leads to an adjustment to the required return, or hurdle rate, applied to each prospective investment.

As a result of the integrated approach to ESG, the Investment Manager applies its ESG process to all portfolio holdings. Further, the Investment Manager applies a sustainability research process in considering ESG factors including:

- Environmental factors such as a company's environmental practices, GHG emissions and energy efficiency initiatives;
- Social factors such as a company's approach to community relations, occupational safety and health and management of its human capital; and
- Governance factors such as the governance structure of the company, our alignment (as a minority shareholder) with the management, board and other major shareholders of the company and management and board quality including operating excellence, diversity and remuneration practices, amongst others.

Consistent with the Fund's valuation approach, which assumes a holding period of five years, sustainability is scored using an ESG score both at the present time, based on current processes, policies and behaviour, and in terms of an expected ESG score in five years, based on management targets and policies. This enables the team to identify companies whose sustainability practices are expected to improve. The ESG score is derived from the Investment Manager's proprietary ESG scorecard which details the ESG factors of each company which are assigned a score from 1-5 and which are used to produce an overall ESG score for each company.

The ESG scores are compared on a relative basis for the companies. The companies in the top quartile are rewarded with a reduction in the required return, or hurdle rate, on a sliding scale. Based on the ESG scores, on a sliding scale, the bottom three quartiles are penalised through an increase to the required return, or hurdle rate.

The investment strategy guides investment decisions based on factors such as investment objectives and risk tolerance. Furthermore, analyst recommendations can include other qualitative ESG considerations when considering investment into a company.

What are the binding elements of the investment strategy used to select the investments to attain each of the environmental or social characteristics promoted by this financial product?

The Fund will maintain a portfolio ESG rating higher than that of the Fund's investment universe.

The Fund commits to apply its ESG methodology to at least 90% of its portfolio.

The Fund will maintain a proportion of sustainable investment above the minimum specified (15%).

The Fund will not invest in:

- o companies that derive more than 10% of their revenue from the extraction or production of fossil fuels;
- o companies which generate more than 5% of revenue from tobacco;
- companies that generate 10% or more of their turnover from the production and/or distribution of weapons;
- companies that generate any turnover from (a) banned weapons according to (i) The Convention of the Prohibition of the Use, Stockpiling, Production and Transfer of Anti-Personnel Mines and on their Destruction and (ii) The Convention on the Prohibition of Cluster Munitions and (b) weapons classed as either B- or C- weapons pursuant to the United Nations Biological Weapons Convention and the United Nations Chemical Weapons Convention respectively; and
- o companies assessed as "Fail" under the UNGC.
- What is the committed minimum rate to reduce the scope of the investments considered prior to the application of that investment strategy?

There is no committed minimum rate to reduce the scope of the investments considered prior to the application of the investment strategy.

What is the policy to assess good governance practices of the investee companies? The Investment Manager reviews if companies exhibit good governance practices in their analysis and as part of the proprietary ESG scorecard. The Investment Manager does not invest in companies that exhibit poor governance practices. Scorecard factors with relevance to good governance practices, amongst others, include: (i) management quality; (ii) board effectiveness; (iii) operating excellence and risk control; and (iv) employee management. Additionally, the Investment Manager engages with company management, monitors changes in ESG ratings/data from external providers and monitors controversies (including relevant governance controversies) to ensure that the latest information is available and to assess that governance practices remain current.

Good governance practices include sound management structures, employee relations, remuneration of staff and tax compliance.



### What is the asset allocation planned for this financial product?

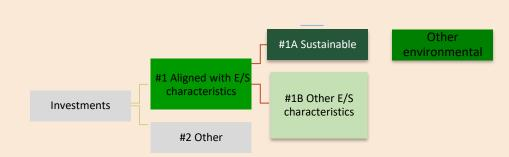
The Investment Manager employs a binding proprietary ESG methodology which is applied to at least 90% of the Fund's portfolio. The remaining portion (<10%) of the portfolio is not aligned with the promoted characteristics and consists of liquid assets (ancillary liquid assets, bank deposits, money market instruments and money market funds).

Out of the Fund's portfolio segment which is aligned with the promoted environmental and/or social characteristics, the Fund undertakes a further commitment to invest a minimum of 15% of its portfolio to sustainable investments, with the portion of investments aligned with environmental and/or social characteristics.

Asset allocation describes the share of investments in specific assets.

Taxonomy-aligned activities are expressed as a share of:

- turnover reflecting the share of revenue from green activities of investee companies
- capital
   expenditure
   (CapEx) showing
   the green
   investments made
   by investee
   companies, e.g. for
   a transition to a
   green economy.
- operational expenditure (OpEx) reflecting green operational activities of investee companies.



**#1** Aligned with E/S characteristics includes the investments of the financial product used to attain the environmental or social characteristics promoted by the financial product.

**#20ther** includes the remaining investments of the financial product which are neither aligned with the environmental or social characteristics, nor are qualified as sustainable investments.

The category #1 Aligned with E/S characteristics covers:

- The sub-category **#1A Sustainable** covers sustainable investments with environmental or social objectives.
- The sub-category **#1B Other E/S characteristics** covers investments aligned with the environmental or social characteristics that do not qualify as sustainable investments.
- How does the use of derivatives attain the environmental or social characteristics promoted by the financial product?

The Fund may invest in certain types of derivatives for investment purposes or efficient portfolio management purposes, but these are not used to promote environmental or social characteristics.



To what minimum extent are sustainable investments with an environmental objective aligned with the EU Taxonomy?

0%

|   | es the financial produc<br>t comply with the EU 1 | invest in fossil gas and/or nuclear energy related activities axonomy $^{206}$ ? |
|---|---|--|
|   | Yes:  |  |
|   | In fossil gas                                     | In nuclear energy  |
| X | No  |  |

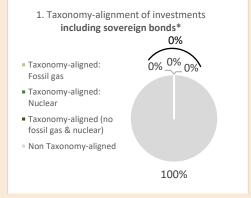
<sup>&</sup>lt;sup>206</sup> Fossil gas and/or nuclear related activities will only comply with the EU Taxonomy where they contribute to limiting climate change ("climate change mitigation") and do not significantly harm any EU Taxonomy objective - see explanatory note in the left hand margin. The full criteria for fossil gas and nuclear energy economic activities that comply with the EU Taxonomy are laid down in Commission Delegated Regulation (EU) 2022/1214.

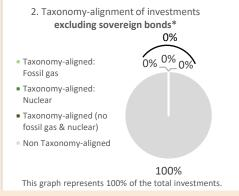
To comply with the EU Taxonomy, the criteria for fossil gas include limitations on emissions and switching to renewable power or low-carbon fuels by the end of 2035. For nuclear energy, the criteria include comprehensive safety and waste management rules. **Enabling activities** directly enable other activities to make a substantial contribution to an environmental objective. **Transitional** activities are activities for which low-carbon alternatives are not yet available and among others have greenhouse gas emission levels

corresponding to

the best performance.

The two graphs below show in green the minimum percentage of investments that are aligned with the EU Taxonomy. As there is no appropriate methodology to determine the Taxonomy-alignment of sovereign bonds\*, the first graph shows the Taxonomy alignment in relation to all the investments of the financial product including sovereign bonds, while the second graph shows the Taxonomy alignment only in relation to the investments of the financial product other than sovereign bonds.





\* For the purpose of these graphs, 'sovereign bonds' consist of all sovereign exposures

What is the minimum share of investments in transitional and enabling activities?



What is the minimum share of sustainable investments with an environmental objective that are not aligned with the EU Taxonomy?

15%



What is the minimum share of socially sustainable investments?



What investments are included under "#2 Other", what is their purpose and are there any minimum environmental or social safeguards?

'#2 Other' may include cash [and derivatives] for which there are no minimum environmental or social safeguards



Is a specific index designated as a reference benchmark to determine whether this financial product is aligned with the environmental and/or social characteristics that it promotes?

No.

are
sustainable
investments with an
environmental
objective that do
not take into
account the criteria
for environmentally
sustainable
economic activities
under the EU
Taxonomy.

Reference benchmarks are indexes to measure whether the financial product attains the environmental or social characteristics that they promote. How is the reference benchmark continuously aligned with each of the environmental or social characteristics promoted by the financial product?

N/A

How is the alignment of the investment strategy with the methodology of the index ensured on a continuous basis?

N/A

How does the designated index differ from a relevant broad market index?

N/A

Where can the methodology used for the calculation of the designated index be found?
N/A



Where can I find more product specific information online?

More product-specific information can be found on the website:

http://www.franklintempleton.ie/96333

## Fund Supplement for the FTGF ClearBridge Tactical Dividend Income Fund

This Supplement is dated 21 February 2023.

This Supplement contains information specific to the FTGF ClearBridge Tactical Dividend Income Fund (the "Fund"), a sub-fund of Franklin Templeton Global Funds plc. The Company is an umbrella fund with segregated liability between sub-funds. This Supplement forms part of and should be read in conjunction with the latest Base Prospectus.

INVESTMENT OBJECTIVE AND POLICIES: Investors should note that an investment in the Fund should not constitute a substantial proportion of an investment portfolio and may not be appropriate for all investors.

The Fund's primary investment objective is to provide a high level of income. Long-term capital appreciation is a secondary objective.

The Fund invests at least 80% of its Net Asset Value in equity and equity-related securities that are expected to provide investment income, dividend payments or other distributions, which are listed or traded on Regulated Markets listed in Schedule III of the Base Prospectus and from issuers located anywhere in the world. The Fund may invest in equity and equity-related securities of issuers with any market capitalisation. In selecting securities, the Investment Manager uses a combined fundamental and macroeconomic approach to identify assets that have attractive dividends and future earnings prospects. In assessing portfolio investments, the Investment Manager will consider company dividend yield levels with a view to having a portfolio with a dividend yield equal to the dividend yield of the Dow Jones U.S. Select Dividends Index (the "Benchmark"), plus 0.75%. There is no guarantee that this will be achieved. Whilst the Fund focuses on investments which are intended to provide a high level of income, it is not necessary for each individual security comprising the Fund's portfolio of investments to have a dividend yield in excess of the target dividend yield for the Fund, which is the yield of the Benchmark plus 0.75%. The Investment Manager is not constrained by the Benchmark in the selection of securities. The Investment Manager expects that some investments intended to provide a high level of income (such as equity securities) may deliver capital appreciation in furtherance of the Fund's secondary objective.

The Fund invests in a diversified portfolio of equity and equity-related securities, including (i) common stocks, (ii) preferred stocks, (iii) convertible preferred stocks and other securities convertible into equity securities (e.g. convertible bonds), (iv) publicly traded units of MLPs (up to 60% of the Fund's Net Asset Value), (v) REITs (up to 35% of the Fund's Net Asset Value) and other closed-end funds that invest in any of the foregoing securities under (i) through (v) and are traded on a Regulated Market (up to 10% of the Fund's Net Asset Value). The Fund will invest at least 50% of its Net Asset Value in securities of US Issuers. Thus, the Fund may invest up to 50% of its Net Asset Value in securities of non-US Issuers, including securities of issuers in Emerging Market Countries. The Fund may have significant investments (up to 100% of the Fund's Net Asset Value) in mid- and small-cap companies with market capitalisations of less than US\$5 billion. A maximum of 10% of the Fund's Net Asset Value may be invested in units or shares of other collective investment schemes within the meaning of Regulation 68(1)(e) of the UCITS Regulations.

The Fund may from time to time invest in debt securities, when the Investment Manager believes such securities provide a compelling yield opportunity while keeping with the Fund's overall objective of total return. The total amount invested in such assets will not exceed 20% of the Fund's Net Asset Value. The debt securities in which the Fund invests may include securities that are not rated or are rated below Investment Grade, and may be issued by corporate or government issuers. However, the Fund does not intend to invest more than 10% of its Net Asset Value in debt securities issued or guaranteed by any single sovereign issuer (including its government, public or local authority) which is rated below Investment Grade or unrated. The Fund does not intend to invest in mortgage-backed securities or asset-backed securities.

The Fund may use certain types of derivatives, as described in the "Investments Techniques and Instruments and Financial Derivative Instruments" section of the Base Prospectus, for hedging purposes including, but not limited to, options, futures, options on futures and forward currency exchange contracts.

Investors' attention is drawn to the section entitled "Further Information on the Securities in Which the Funds May Invest" in the Base Prospectus.

**BENCHMARK:** As disclosed above, the Benchmark is the Dow Jones U.S. Select Dividends Index. The Fund is actively managed. The Investment Manager has discretion in selecting investments within the Fund's objective and investment policies. The Benchmark is used for performance comparison purposes. While many of the Fund's securities will be components of the Benchmark, the weightings of the holdings may differ materially from the weightings in the Benchmark. The Fund may also invest in securities that are not included in the Benchmark. The Fund's percentage exposures to sectors and industries may differ materially from those of the Benchmark. The Benchmark is relevant in determining the target dividend rate for the Fund's portfolio, as discussed above.

FUND CATEGORY: Equity Income Fund.

**PROFILE OF A TYPICAL INVESTOR:** The Fund could be a suitable investment for investors who are looking to invest in a fund that is seeking a high level of current income, as well as capital appreciation, and who are willing to accept fluctuations (sometimes significant) in the Net Asset Value per Share of the Fund. The Fund is suitable for long-term investors.

PRIMARY RISKS: The Fund's primary risks are:

- Equity Risks
- · Risks of Micro, Small and Mid-Sized Companies
- Risks of Emerging Markets
- Risks of Master-Limited Partnerships and Royalty Trusts
- Risks of Securities of Other Investment Companies and Exchange-Traded Funds
- · Risks of REITs
- Currency Risks
- · Custody and Settlement Risks

**DERIVATIVE RISK MEASUREMENT METHODOLOGY:** Commitment approach.

**INVESTMENT MANAGER:** ClearBridge Investments, LLC.

BASE CURRENCY OF FUND: US Dollar.

KEY INFORMATION FOR BUYING, SELLING AND EXCHANGING SHARES: 207

Dealing Deadline: 4.00 pm in New York (Eastern Time) in the United States on the relevant

Dealing Day.

**Valuation Point:** 4.00 pm in New York (Eastern Time) in the United States.

**Settlement:** Three Business Days after the relevant Dealing Day for Share subscriptions.

Three Business Days from receipt by the Administrator of correct redemption

documentation for Share redemptions.

Business Day: A day on which the New York Stock Exchange is open for normal business or

any such other day as the Directors may determine and notify in advance to

Shareholders.

**Share Class Types:** See Summary of Shares table on the following page.

**Fees & Expenses:** See Summary of Shares table on the following page.

<sup>&</sup>lt;sup>207</sup> See the Base Prospectus for more detailed information.

### **SUMMARY OF SHARES:**

| SHARE CLASSES AVAI   | LABLE  |  |                          |            |            |            |             |               |   |            |             |
|--|--|--|--------------------------|------------|------------|------------|-------------|---------------|---|------------|-------------|
|  | Class<br>A   | Class<br>B   | Class<br>C               | Class<br>E | Class<br>F | Class<br>R | Class<br>T  | Class<br>X    | Premier<br>Class                            | S<br>Class | LM<br>Class |
| Accumulating Share Classes   | Yes  | Yes  | Yes                      | Yes        | Yes        | Yes        | Yes         | Yes           | Yes   | No         | Yes         |
| Distributing Share<br>Classes<br>(other than Plus (e) and<br>Plus) | Yes  | Yes  | Yes                      | Yes        | Yes        | Yes        | Yes         | Yes           | Yes   | No         | Yes         |
| Frequency of Dividend Declarations                                 | Daily, mo  | Daily, monthly, quarterly, semi-annually and annually. |                          |            |            |            |             |               |   |            |             |
| Distributing Plus (e)<br>Share Classes                             | Yes  | No   | No                       | Yes        | Yes        | Yes        | Yes         | Yes           | Yes   | No         | Yes         |
| Distributing Plus Share Classes                                    | Yes  | No   | No                       | Yes        | Yes        | Yes        | Yes         | Yes           | Yes   | No         | Yes         |
| Frequency of Dividend Declarations                                 | Monthly,   | quarterly,   | semi-ann                 | ually and  | annually.  | 1          |             |               |   |            |             |
| FEES & EXPENSES  | •  |  |                          |            |            |            |             |               |   |            |             |
| Initial Sales Charge   | 5.00%  | None   | None                     | 2.50%      | None       | None       | None        | None          | None  | N/A        | None        |
| Contingent Deferred Sales Charges                                  | None   | 5.00%  | 1.00%                    | None       | None       | None       | 3.00%       | None          | None  | N/A        | None        |
| Annual Management<br>Fee   | 1.25%  | 1.75%  | 1.75%                    | 2.00%      | 1.00%      | 0.80%      | 1.25%       | 0.625%        | 0.625%                                      | N/A        | None        |
| Annual Shareholder<br>Services Fee                                 | 0.35%  | 0.35%  | 0.35%                    | 0.35%      | None       | 0.35%      | 0.35%       | 0.35%         | None  | N/A        | None        |
| Annual Supplemental Distribution Fee                               | None   | None   | None                     | None       | None       | None       | 1.00%       | None          | None  | N/A        | None        |
| Annual Administration and Depositary Fee                           | 0.15%  | 0.15%  | 0.15%                    | 0.15%      | 0.15%      | 0.15%      | 0.15%       | 0.15%         | 0.15%                                       | N/A        | 0.15%       |
| OTHER INFORMATION  |  |  |                          |            |            |            |             |               |   |            |             |
| Currency<br>Denominations  | US Dollars (US\$); Euro (€); Pound Sterling (GBP); Singapore Dollars (SGD); Australian Dollars (AUD); Swiss Francs (CHF); Japanese Yen (JPY); Norwegian Kroner (NOK); Swedish Kronor (SEK); Hong Kong Dollars (HKD); Canadian Dollars (CAD); offshore Chinese renminbi (CNH); New Zealand Dollars (NZD); Korean Wor (KRW); Polish Zloty (PLN); Hungarian Forint (HUF); Czech Koruna (CZK).  Share classes in the currencies other than the Base Currency are available in unhedged or hedged versions. Some share class letter types are not available in every currency variation – see Schedule IX of the Base Prospectus for details. |  |                          |            |            |            |             |               |   |            |             |
| Minimum Subscription<br>Amounts                                    | Please i   | refer to Sc  | hedule IX                | of the Ba  | se Prospe  | ectus.     |             |               |   |            |             |
| Share Class Eligibility & Restrictions                             | Please i   | efer to So   | chedule V                | of the Bas | se Prospe  | ctus.      |             |               |   |            |             |
| Initial Offer Period   | 22 Febr  | uary 2023  | and shall                | end at 4.  | 00 pm Ne   | w York (E  | astern Tir  | me) on 21 A   | egin at 9.00<br>August 2023<br>entral Bank. | or such of |             |
| Initial Offer Price  |  |  | ne section<br>unts and l |            |            | pectus en  | ititled "Ad | Iministratior | of the Cor                                  | mpany – I  | Minimum     |